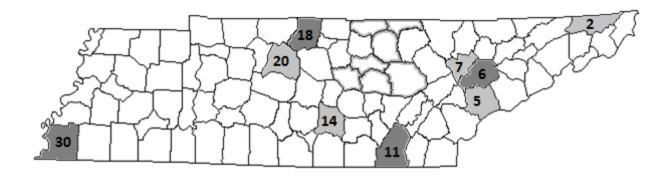
Judicial Resources: Judge Need, Filings and Population Projections

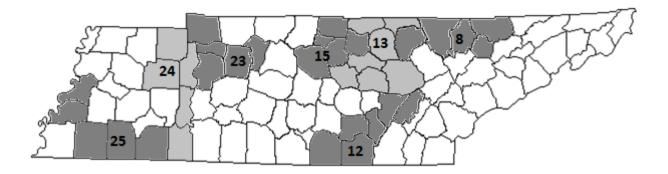
Single County Districts

 Nine Single County Districts: Sullivan (2), Blount (5), Knox (6), Anderson (7), Hamilton (11), Coffee (14), Sumner (18), Davidson (20), Shelby (30)

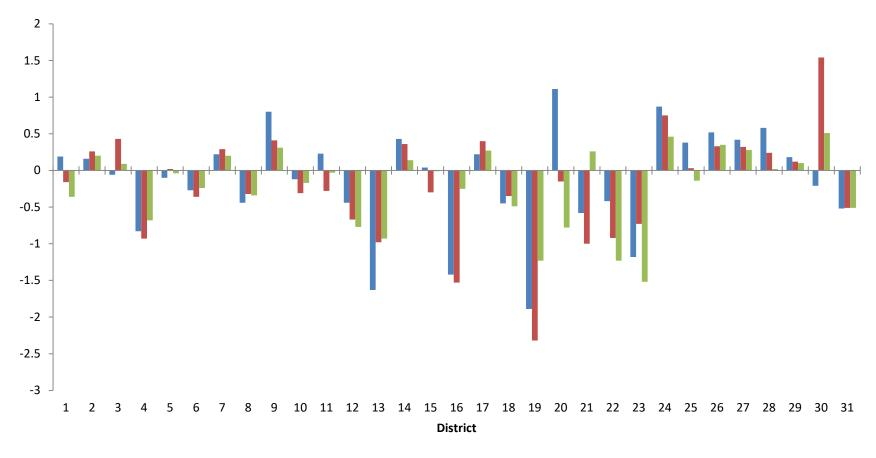


Districts with 5 or more Counties

• Seven Districts with 5 or more counties: Districts 8, 12, 13, 15, 23, 24, 25

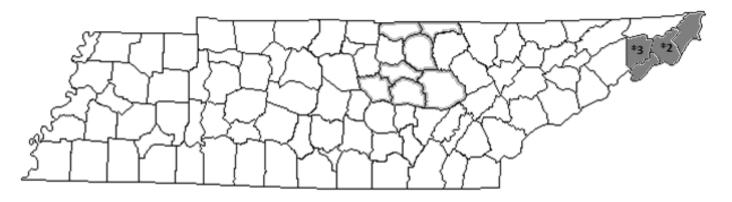


Net Excess or Deficit in Full-Time Equivalent Judicial Resources



2016 2017 2018

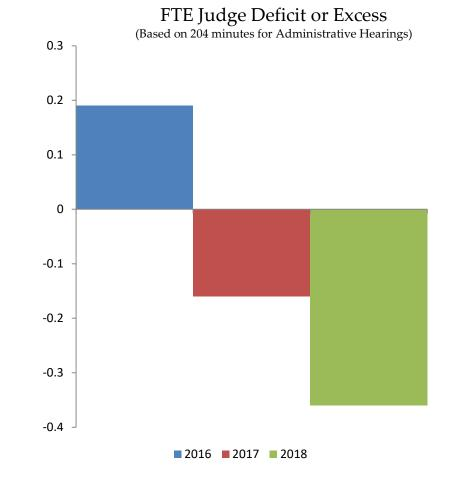
District 1 (Carter, Johnson, Unicoi, Washington)



- Washington County
 - Chancellor Rambo
 - Judge Lauderback
 - Judge Stanley

- Carter County
 - Judge Rice
 - Judge Street

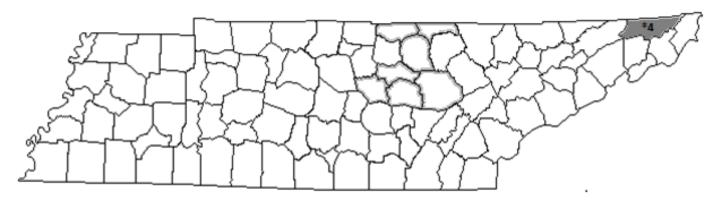
- 5 Judges Currently
- Per 2017-18 Weighted Caseload Study 204 minutes used for Administrative Hearings
 - Estimated Total Judge Need 5.36
 - Estimated Deficit 0.36
 - 318 minutes used for Administrative Hearings
 - Estimated Total Judge Need 5.39
 - Estimated Deficit 0.39
- Projected Population
 - 2020 223,742
 - 2030 230,979
- Estimated Judge Need Per Population (1/38,000)
 - 2020 5.89
 - 2030 6.08
- Filings FY2018
 - Criminal 3,831
 - Civil 4,020



- Carter
 - 2020 55,912
 - 1.47 Judge Need
 - 2030 53,586
 - 1.41 Judge Need
 - Filings 2017-18
 - Criminal 1020
 - Civil 978
 - Judge Need
 - Criminal 0.54
 - Civil 0.64 (204 Admin Hearings)
 - Civil 0.65 (318 Admin Hearings)
- Johnson
 - 2020 17,757
 - 0.47 Judge Need
 - 2030 17,530
 - 0.46 Judge Need
 - Filings 2017-18
 - Criminal 276
 - Civil 299
 - Judge Need
 - Criminal 0.12
 - Civil 0.21 (204 Admin Hearings)
 - Civil 0.22 (318 Admin Hearings)

- Unicoi
 - 2020 17,805
 - 0.47 Judge Need
 - 2030 17,696
 - 0.47 Judge Need
 - Filings 2017-18
 - Criminal 395
 - Civil 243
 - Judge Need
 - Criminal 0.23
 - Civil 0.18 (204 Admin Hearings)
 - Civil 0.18 (318 Admin Hearings)
- Washington
 - 2020 132,269
 - 3.48 Judge Need
 - 2030 142,166
 - 3.74 Judge Need
 - Filings 2017-18
 - Criminal 2,141
 - Civil 2,500
 - Judge Need
 - Criminal 1.15
 - Civil 2.28 (204 Admin Hearings)
 - Civil 2.29 (318 Admin Hearings)

District 2 (Sullivan)



- Sullivan County
 - Chancellor Moody
 - Judge McLellan III
 - Judge Rogers
 - Judge Goodwin

FTE Judge Deficit or Excess 4 Judges Currently 0.3 (Based on 204 minutes for Administrative Hearings) Per 2017-18 Weighted Caseload Study 204 minutes used for Administrative Hearings 0.25 Estimated Total Judge Need – 3.80 Estimated Excess -0.20318 minutes used for Administrative Hearings 0.2 Estimated Total Judge Need – 3.82 Estimated Excess – 0.18 0.15 **Projected Population** 2020 - 156,573 2030 - 154,2790.1 Estimated Judge Need Per Population • (1/38,000)0.05 2020 - 4.122030 - 4.06Filings FY2018 0

2016 2017 2018

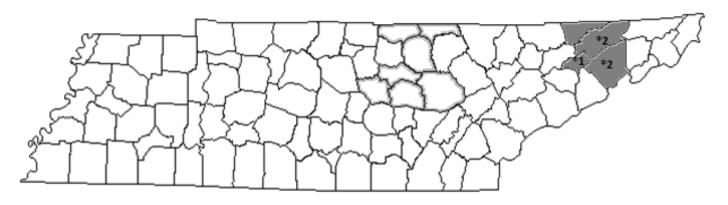
- Criminal 3,610
- Civil 2,782

Population Projections, Filings and Judge Need by County*

• Sullivan

- 2020 156,573
 - 4.12 Judge Need
- 2030 154,279
 - 4.06 Judge Need
- Filings 2017-18
 - Criminal 3,610
 - Civil 2,782
- Judge Need
 - Criminal 1.75
 - Civil 2.05 (204 Admin Hearings)
 - Civil 2.06 (318 Admin Hearings)

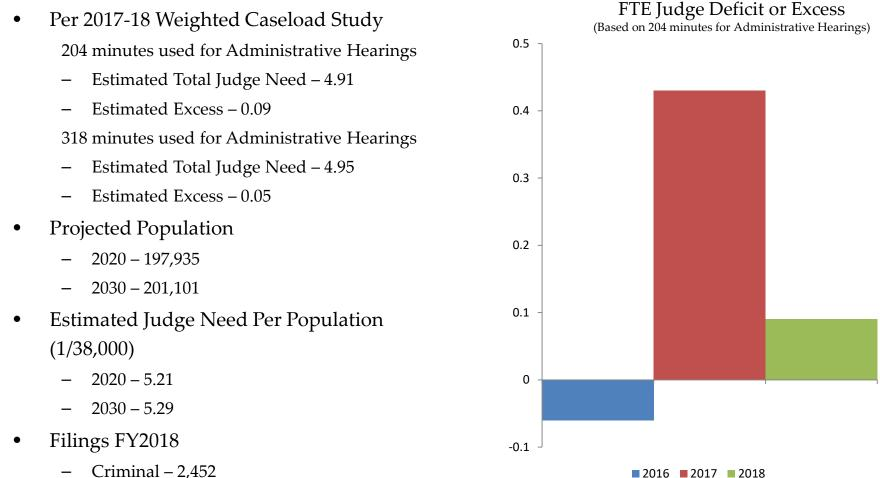
District 3 (Greene, Hamblen, Hancock, Hawkins)



- Greene County
 - Judge Wright
 - Judge Dugger, Jr.
- Hamblen County
 - Judge Boniface

- Hawkins County
 - Chancellor Jenkins
 - Judge Pearson

• 5 Judges Currently

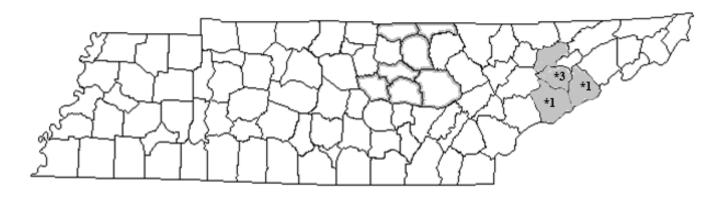


– Civil – 4,876

- Greene
 - 2020 69,598
 - 1.83 Judge Need
 - 2030 70,853
 - 1.86 Judge Need
 - Filings 2017-18
 - Criminal 1131
 - Civil 1,801
 - Judge Need
 - Criminal 0.65
 - Civil 1.16 (204 Admin Hearings)
 - Civil 1.17 (318 Admin Hearings)
- Hamblen
 - 2020 65,264
 - 1.72 Judge Need
 - 2030 68,635
 - 1.81 Judge Need
 - Filings 2017-18
 - Criminal 895
 - Civil 1,721
 - Judge Need
 - Criminal 0.64
 - Civil 1.16 (204 Admin Hearings)
 - Civil 1.17 (318 Admin Hearings)

- Hancock
 - 2020 6,468
 - 0.17 Judge Need
 - 2030 6,089
 - 0.16 Judge Need
 - Filings 2017-18
 - Criminal 102
 - Civil 102
 - Judge Need
 - Criminal 0.06
 - Civil 0.08 (204 Admin Hearings)
 - Civil 0.08 (318 Admin Hearings)
- Hawkins
 - 2020 56,606
 - 1.49 Judge Need
 - 2030 55,523
 - 1.46 Judge Need
 - Filings 2017-18
 - Criminal 326
 - Civil 1,252
 - Judge Need
 - Criminal 0.24
 - Civil 0.79 (204 Admin Hearings)
 - Civil 0.79 (318 Admin Hearings)

District 4 (Cocke, Grainger, Jefferson, Sevier)

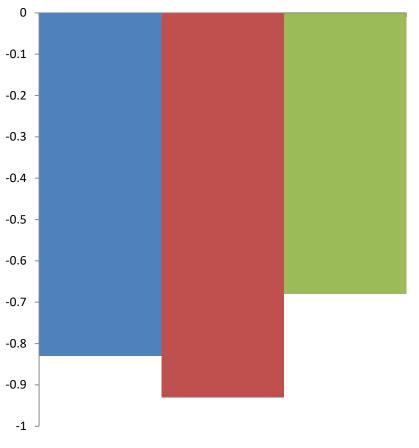


- Cocke County
 - Judge Moore
- Jefferson County
 - Chancellor Forgety, Jr.
 - Judge Slone
 - Judge Gass

- Sevier County
 - Judge Ogle

- 5 Judges Currently
- Per 2017-18 Weighted Caseload Study 204 minutes used for Administrative Hearings
 - Estimated Total Judge Need 5.68
 - Estimated Deficit 0.68
 - 318 minutes used for Administrative Hearings
 - Estimated Total Judge Need 5.70
 - Estimated Deficit 0.70
- Projected Population
 - 2020 216,233
 - 2030 231,625
- Estimated Judge Need Per Population (1/38,000)
 - 2020 5.69
 - 2030 6.10
- Filings FY2018
 - Criminal 4,777
 - Civil 3,939

FTE Judge Deficit or Excess (Based on 204 minutes for Administrative Hearings)

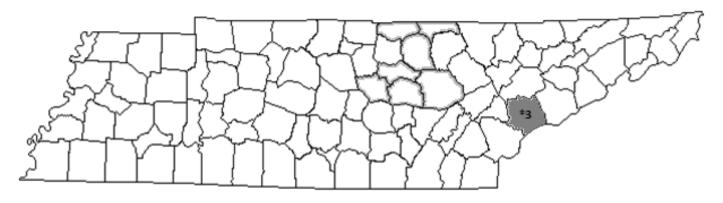


2016 2017 2018

- Cocke
 - 2020 35,310
 - 0.93 Judge Need
 - 2030 34,821
 - 0.92 Judge Need
 - Filings 2017-18
 - Criminal 942
 - Civil 652
 - Judge Need
 - Criminal 0.52
 - Civil 0.47 (204 Admin Hearings)
 - Civil 0.48 (318 Admin Hearings)
- Grainger
 - 2020 23,443
 - 0.62 Judge Need
 - 2030 23,835
 - 0.63 Judge Need
 - Filings 2017-18
 - Criminal 404
 - Civil 305
 - Judge Need
 - Criminal 0.22
 - Civil 0.22 (204 Admin Hearings)
 - Civil 0.22 (318 Admin Hearings)

- Jefferson
 - 2020 55,178
 - 1.45 Judge Need
 - 2030 58,145
 - 1.53 Judge Need
 - Filings 2017-18
 - Criminal 1022
 - Civil 812
 - Judge Need
 - Criminal 0.50
 - Civil 0.62 (204 Admin Hearings)
 - Civil 0.62 (318 Admin Hearings)
- Sevier
 - 2020 102,302
 - 2.69 Judge Need
 - 2030 114,824
 - 3.02 Judge Need
 - Filings 2017-18
 - Criminal 2,408
 - Civil 2,170
 - Judge Need
 - Criminal 1.40
 - Civil 1.74 (204 Admin Hearings)
 - Civil 1.74 (318 Admin Hearings)

District 5 (Blount)



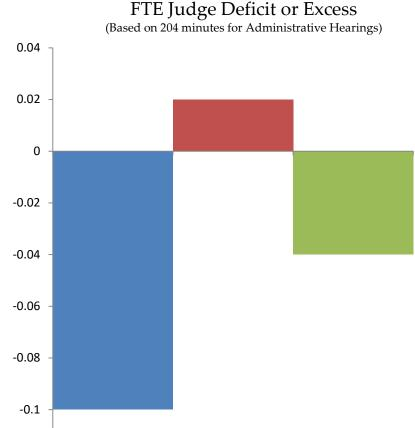
Current Judges and Counties of Residence

- Blount County
 - Judge Harrington
 - Judge Duggan
 - Chancellor Forgety, Jr.*

 $\ensuremath{^*}$ presides over district 4 and 5 , resides in Jefferson County

-0.12

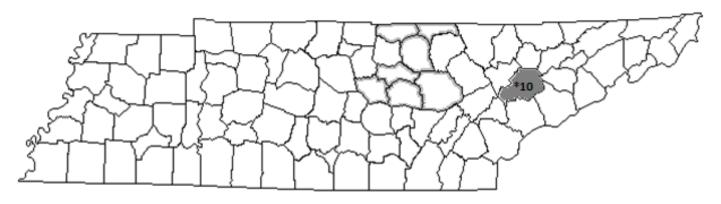
- 2 Judges Currently
- Per 2017-18 Weighted Caseload Study 204 minutes used for Administrative Hearings
 - Estimated Total Judge Need 2.04
 - Estimated Deficit 0.04
 - 318 minutes used for Administrative Hearings
 - Estimated Total Judge Need 2.04
 - Estimated Deficit 0.04
- Projected Population
 - 2020 134,265
 - 2030 146,031
- Estimated Judge Need Per Population (1/38,000)
 - 2020 3.53
 - 2030 3.84
- Filings FY2018
 - Criminal 1,650
 - Civil 1,449



2016 2017 2018

- Blount
 - 2020 134,265
 - 3.53 Judge Need
 - 2030 146,031
 - 3.84 Judge Need
 - Filings 2017-18
 - Criminal 1,650
 - Civil 1,449
 - Judge Need
 - Criminal 0.84
 - Civil 1.20 (204 Admin Hearings)
 - Civil 1.21 (318 Admin Hearings)

District 6 (Knox)



Current Judges and Counties of Residence

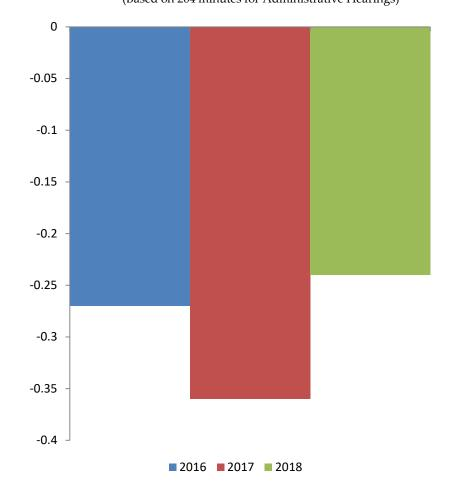
• Knox County

- Chancellor Weaver
- Chancellor Pridemore, Jr.
- Chancellor Moyers
- Judge Davis
- Judge Ailor

- Judge Stevens
- Judge McMillan
- Judge Sword
- Judge McGee
- Judge Green

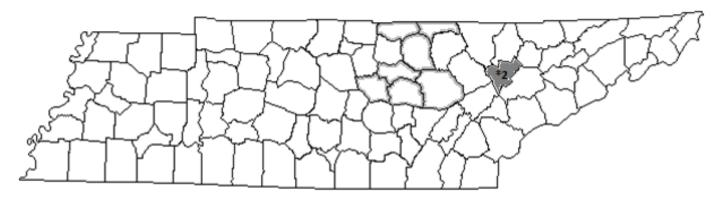
- 10 Judges Currently
- Per 2017-18 Weighted Caseload Study 204 minutes used for Administrative Hearings
 - Estimated Total Judge Need 10.24
 - Estimated Deficit 0.24
 - 318 minutes used for Administrative Hearings
 - Estimated Total Judge Need 10.28
 - Estimated Deficit 0.28
- Projected Population
 - 2020 472,696
 - 2030 509,363
- Estimated Judge Need Per Population (1/38,000)
 - 2020 12.44
 - 2030 13.40
- Filings FY2018
 - Criminal 3,891
 - Civil 9,901

FTE Judge Deficit or Excess (Based on 204 minutes for Administrative Hearings)



- Knox
 - 2020 472,696
 - 12.44 Judge Need
 - 2030 509,363
 - 13.40 Judge Need
 - Filings 2017-18
 - Criminal 3,892
 - Civil 9,901
 - Judge Need
 - Criminal 2.48
 - Civil 7.76 (204 Admin Hearings)
 - Civil 7.79 (318 Admin Hearings)





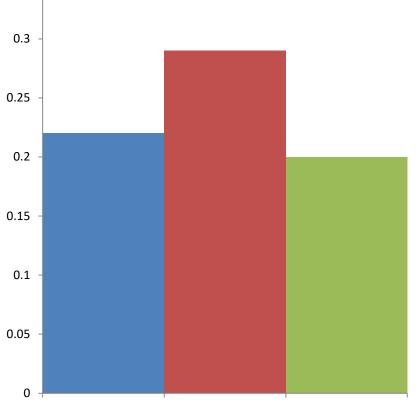
- Anderson County
 - Chancellor Cantrell
 - Judge Elledge

0.35

- 2 Judges Currently
- Per 2017-18 Weighted Caseload Study
 204 minutes used for Administrative Hearings
 - Estimated Total Judge Need 1.80
 - Estimated Excess 0.20
 - 318 minutes used for Administrative Hearings
 - Estimated Total Judge Need 1.82
 - Estimated Excess 0.18
- Projected Population
 - 2020 77,227
 - 2030 79,329
- Estimated Judge Need Per Population (1/38,000)
 - 2020 2.03
 - 2030 2.09
- Filings FY2018
 - Criminal 1,082
 - Civil 2,073

FTE Judge Deficit or Excess

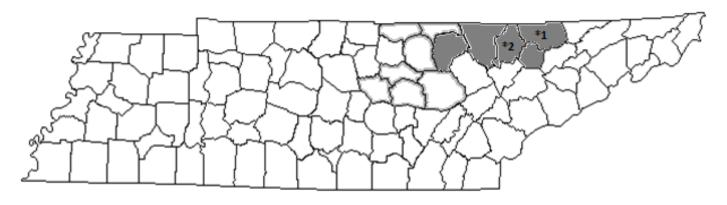
(Based on 204 minutes for Administrative Hearings)



2016 2017 2018

- Anderson
 - 2020 77,227
 - 2.03 Judge Need
 - 2030 79,329
 - 2.09 Judge Need
 - Filings 2017-18
 - Criminal 1,082
 - Civil 2,073
 - Judge Need
 - Criminal 0.53
 - Civil 1.27 (204 Admin Hearings)
 - Civil 1.29 (318 Admin Hearings)

District 8 (Campbell, Claiborne, Fentress, Scott, Union)



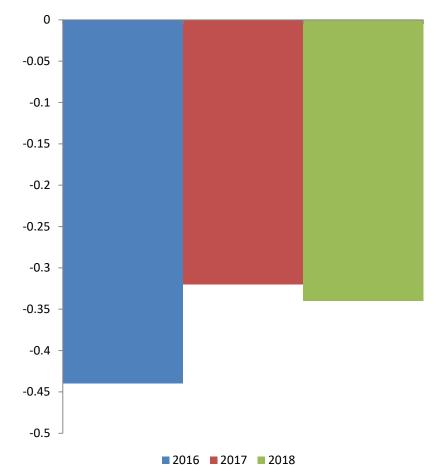
- Campbell County
 - Chancellor Asbury
 - Judge Sexton

- Claiborne County
 - Judge McAfee

- 3 Judges Currently
- Per 2017-18 Weighted Caseload Study 204 minutes used for Administrative Hearings
 - Estimated Total Judge Need 3.34
 - Estimated Deficit 0.34
 - 318 minutes used for Administrative Hearings
 - Estimated Total Judge Need 3.38
 - Estimated Deficit 0.38
- Projected Population
 - 2020 131,462
 - 2030 130,978
- Estimated Judge Need Per Population (1/38,000)
 - 2020 3.46
 - 2030 3.45
- Filings FY2018
 - Criminal 2,329
 - Civil 1,942

FTE Judge Deficit or Excess

(Based on 204 minutes for Administrative Hearings)

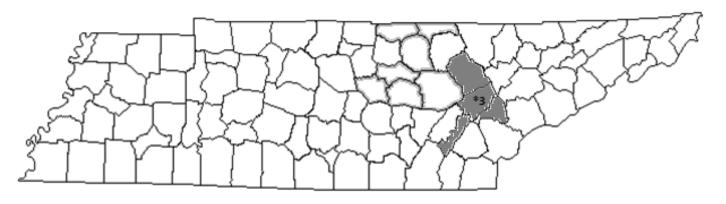


- Campbell
 - 2020 39,867
 - 1.05 Judge Need
 - 2030 39,449
 - 1.04 Judge Need
 - Filings 2017-18
 - Criminal 715
 - Civil 659
 - Judge Need
 - Criminal 0.42
 - Civil 0.66 (204 Admin Hearings)
 - Civil 0.68 (318 Admin Hearings)
- Claiborne
 - 2020 31,890
 - 0.84 Judge Need
 - 2030 31,639
 - 0.83 Judge Need
 - Filings 2017-18
 - Criminal 572
 - Civil 615
 - Judge Need
 - Criminal 0.37
 - Civil 0.50 (204 Admin Hearings)
 - Civil 0.50 (318 Admin Hearings)

- Fentress
 - 2020 18,286
 - 0.48 Judge Need
 - 2030 18,441
 - 0.49 Judge Need
 - Filings 2017-18
 - Criminal 288
 - Civil 161
 - Judge Need
 - Criminal 0.18
 - Civil 0.18 (204 Admin Hearings)
 - Civil 0.18 (318 Admin Hearings)
- Scott
 - 2020 22,044
 - 0.58 Judge Need
 - 2030 21,954
 - 0.58 Judge Need
 - Filings 2017-18
 - Criminal 418
 - Civil 225
 - Judge Need
 - Criminal 0.27
 - Civil 0.30 (204 Admin Hearings)
 - Civil 0.31 (318 Admin Hearings)

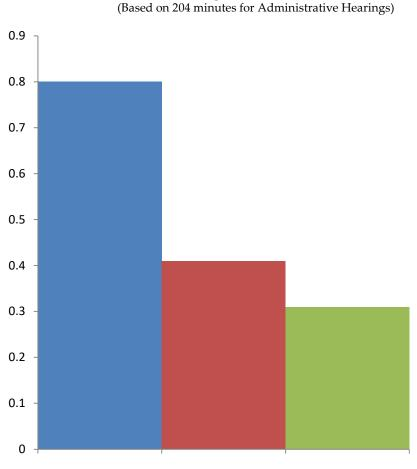
- Union
 - 2020 19,375
 - 0.51 Judge Need
 - 2030 19,495
 - 0.51 Judge Need
 - Filings 2017-18
 - Criminal 337
 - Civil 282
 - Judge Need
 - Criminal 0.21
 - Civil 0.25 (204 Admin Hearings)
 - Civil 0.26 (318 Admin Hearings)

District 9 (Loudon, Meigs, Morgan, Roane)



- Roane County
 - Chancellor Williams III
 - Judge Pemberton
 - Judge Wicks

- 3 Judges Currently
- Per 2017-18 Weighted Caseload Study 204 minutes used for Administrative Hearings
 - Estimated Total Judge Need 2.69
 - Estimated Excess 0.31
 - 318 minutes used for Administrative Hearings
 - Estimated Total Judge Need 2.71
 - Estimated Excess 0.29
- Projected Population
 - 2020 141,000
 - 2030 145,851
- Estimated Judge Need Per Population (1/38,000)
 - 2020 3.71
 - 2030 3.84
- Filings FY2018
 - Criminal 1,694
 - Civil 1,445



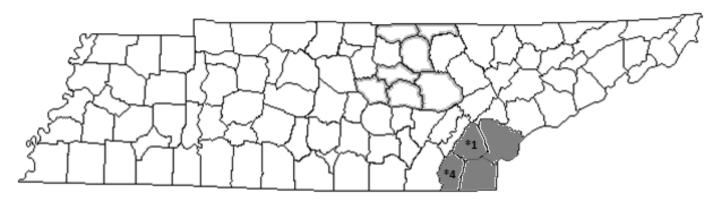
FTE Judge Deficit or Excess

2016 2017 2018

- Loudon
 - 2020 54*,*039
 - 1.42 Judge Need
 - 2030 59,231
 - 1.56 Judge Need
 - Filings 2017-18
 - Criminal 550
 - Civil 318
 - Judge Need
 - Criminal 0.49
 - Civil 0.37 (204 Admin Hearings)
 - Civil 0.38 (318 Admin Hearings)
- Meigs
 - 2020 12,238
 - 0.32 Judge Need
 - 2030 12,531
 - 0.33 Judge Need
 - Filings 2017-18
 - Criminal 149
 - Civil 233
 - Judge Need
 - Criminal 0.11
 - Civil 0.17 (204 Admin Hearings)
 - Civil 0.17 (318 Admin Hearings)

- Morgan
 - 2020 21,904
 - 0.58 Judge Need
 - 2030 22,377
 - 0.59 Judge Need
 - Filings 2017-18
 - Criminal 118
 - Civil 214
 - Judge Need
 - Criminal 0.09
 - Civil 0.18 (204 Admin Hearings)
 - Civil 0.18 (318 Admin Hearings)
- Roane
 - 2020 52,819
 - 1.39 Judge Need
 - 2030 51,713
 - 1.36 Judge Need
 - Filings 2017-18
 - Criminal 879
 - Civil 680
 - Judge Need
 - Criminal 0.59
 - Civil 0.67 (204 Admin Hearings)
 - Civil 0.67 (318 Admin Hearings)

District 10 (Bradley, McMinn, Monroe, Polk)



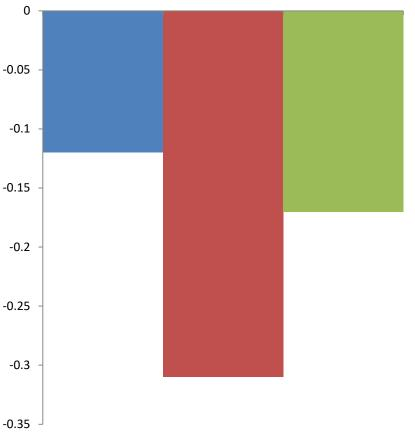
- Bradley County
 - Judge Puckett
 - Judge Sharp
 - Judge Freiberg
 - Judge Donaghy

- McMinn County
 - Chancellor Bryant

- 5 Judges Currently
- Per 2017-18 Weighted Caseload Study 204 minutes used for Administrative Hearings
 - Estimated Total Judge Need 5.17
 - Estimated Deficit 0.17
 - 318 minutes used for Administrative Hearings
 - Estimated Total Judge Need 5.21
 - Estimated Deficit 0.21
- Projected Population
 - 2020 225,781
 - 2030 237,106
- Estimated Judge Need Per Population (1/38,000)
 - 2020 5.94
 - 2030 6.24
- Filings FY2018
 - Criminal 2,532
 - Civil 4,286

FTE Judge Deficit or Excess

(Based on 204 minutes for Administrative Hearings)

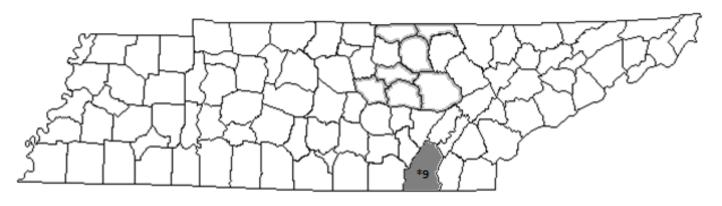


2016 2017 2018

- Bradley
 - 2020 108,080
 - 2.84 Judge Need
 - 2030 116,185
 - 3.06 Judge Need
 - Filings 2017-18
 - Criminal 1,034
 - Civil 1,776
 - Judge Need
 - Criminal 0.65
 - Civil 1.66 (204 Admin Hearings)
 - Civil 1.69 (318 Admin Hearings)
- McMinn
 - 2020 53,640
 - 1.41 Judge Need
 - 2030 54,930
 - 1.45 Judge Need
 - Filings 2017-18
 - Criminal 653
 - Civil 1255
 - Judge Need
 - Criminal 0.36
 - Civil 0.92 (204 Admin Hearings)
 - Civil 0.93 (318 Admin Hearings)

- Monroe
 - 2020 47,087
 - 1.24 Judge Need
 - 2030 48,795
 - 1.28 Judge Need
 - Filings 2017-18
 - Criminal 631
 - Civil 994
 - Judge Need
 - Criminal 0.39
 - Civil 0.75 (204 Admin Hearings)
 - Civil 0.75 (318 Admin Hearings)
- Polk
 - 2020 16,973
 - 0.45 Judge Need
 - 2030 17,197
 - 0.45 Judge Need
 - Filings 2017-18
 - Criminal 214
 - Civil 261
 - Judge Need
 - Criminal 0.20
 - Civil 0.23 (204 Admin Hearings)
 - Civil 0.23 (318 Admin Hearings)

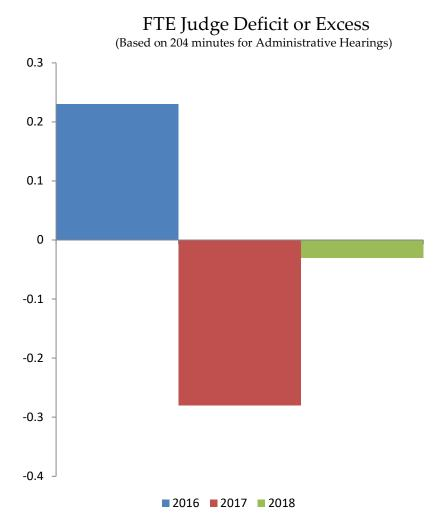
District 11 (Hamilton)



- Hamilton County
 - Chancellor Fleenor
 - Chancellor Atherton
 - Judge Bennett
 - Judge Hollingsworth
 - Judge Williams

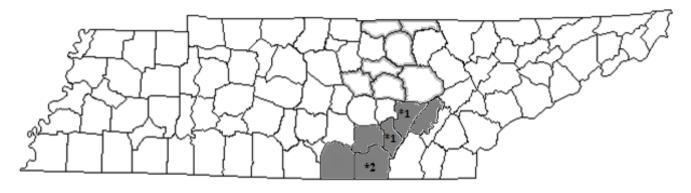
- Judge Hedrick
- Judge Steelman
- Judge Greenholtz
- Judge Poole

- 9 Judges Currently
- Per 2017-18 Weighted Caseload Study 204 minutes used for Administrative Hearings
 - Estimated Total Judge Need 9.03
 - Estimated Deficit 0.03
 - 318 minutes used for Administrative Hearings
 - Estimated Total Judge Need 9.08
 - Estimated Deficit 0.08
- Projected Population
 - 2020 369,758
 - 2030 396,019
- Estimated Judge Need Per Population (1/38,000)
 - 2020 9.73
 - 2030 10.42
- Filings FY2018
 - Criminal 4,579
 - Civil 7,908



- Hamilton
 - 2020 369,758
 - 9.73 Judge Need
 - 2030 396,019
 - 10.42 Judge Need
 - Filings 2017-18
 - Criminal 4,579
 - Civil 7,908
 - Judge Need
 - Criminal 3.05
 - Civil 5.98 (204 Admin Hearings)
 - Civil 6.03 (318 Admin Hearings)

(Bledsoe, Franklin, Grundy, Marion, Rhea, Sequatchie)



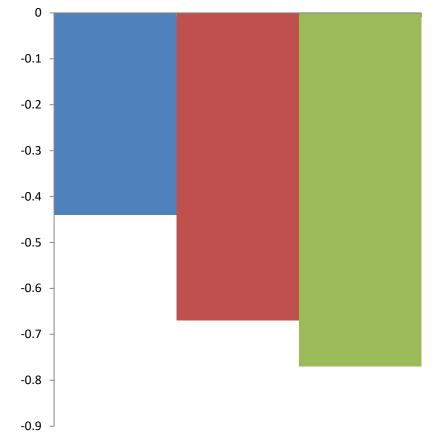
- Bledsoe County
 - Judge Angel
- Marion County
 - Chancellor Blevins
 - Judge Graham

- Sequatchie County
 - Judge Smith

- 4 Judges Currently
- Per 2017-18 Weighted Caseload Study 204 minutes used for Administrative Hearings
 - Estimated Total Judge Need 4.77
 - Estimated Deficit 0.77
 - 318 minutes used for Administrative Hearings
 - Estimated Total Judge Need 4.79
 - Estimated Deficit 0.79
- Projected Population
 - 2020 147,999
 - 2030 151,882
- Estimated Judge Need Per Population (1/38,000)
 - 2020 3.89
 - 2030 4.00
- Filings FY2018
 - Criminal 2,893
 - Civil 3,040

FTE Judge Deficit or Excess

(Based on 204 minutes for Administrative Hearings)



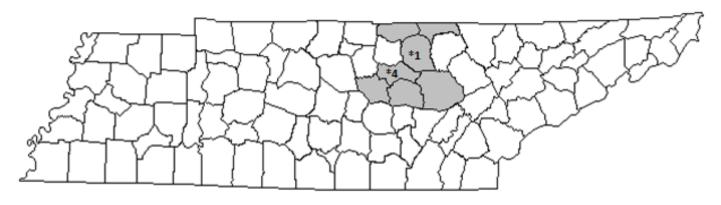
- Bledsoe
 - 2020 15,102
 - 0.40 Judge Need
 - 2030 15,822
 - 0.42 Judge Need
 - Filings 2017-18
 - Criminal 140
 - Civil 137
 - Judge Need
 - Criminal 0.14
 - Civil 0.12 (204 Admin Hearings)
 - Civil 0.12 (318 Admin Hearings)
- Franklin
 - 2020 41,998
 - 1.11 Judge Need
 - 2030 42,282
 - 1.11 Judge Need
 - Filings 2017-18
 - Criminal 900
 - Civil 883
 - Judge Need
 - Criminal 0.67
 - Civil 0.80 (204 Admin Hearings)
 - Civil 0.81 (318 Admin Hearings)

- Grundy
 - 2020 13,098
 - 0.34 Judge Need
 - 2030 12,194
 - 0.32 Judge Need
 - Filings 2017-18
 - Criminal 374
 - Civil 199
 - Judge Need
 - Criminal 0.32
 - Civil 0.19 (204 Admin Hearings)
 - Civil 0.19 (318 Admin Hearings)
- Marion
 - 2020 28,988
 - 0.76 Judge Need
 - 2030 29,831
 - 0.79 Judge Need
 - Filings 2017-18
 - Criminal 547
 - Civil 783
 - Judge Need
 - Criminal 0.44
 - Civil 0.57 (204 Admin Hearings)
 - Civil 0.57 (318 Admin Hearings)

- Rhea
 - 2020 33,185
 - 0.87 Judge Need
 - 2030 34,646
 - 0.91 Judge Need
 - Filings 2017-18
 - Criminal 629
 - Civil 806
 - Judge Need
 - Criminal 0.48
 - Civil 0.55 (204 Admin Hearings)
 - Civil 0.55 (318 Admin Hearings)

- Sequatchie
 - 2020 15,629
 - 0.41 Judge Need
 - 2030 17,107
 - 0.45 Judge Need
 - Filings 2017-18
 - Criminal 303
 - Civil 232
 - Judge Need
 - Criminal 0.22
 - Civil 0.25 (204 Admin Hearings)
 - Civil 0.25 (318 Admin Hearings)

(Clay, Cumberland, DeKalb, Overton, Pickett, Putnam, White)



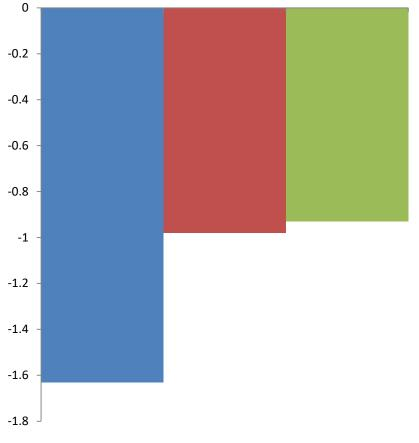
- Putnam County
 - Chancellor Thurman
 - Judge Young
 - Judge McKenzie
 - Judge Patterson

- Overton County
 - Judge Hollars

- 5 Judges Currently
- Per 2017-18 Weighted Caseload Study 204 minutes used for Administrative Hearings
 - Estimated Total Judge Need 5.93
 - Estimated Deficit 0.93
 - 318 minutes used for Administrative Hearings
 - Estimated Total Judge Need 5.95
 - Estimated Deficit 0.95
- Projected Population
 - 2020 222,023
 - 2030 234,243
- Estimated Judge Need Per Population (1/38,000)
 - 2020 5.84
 - 2030 6.16
- Filings FY2018
 - Criminal 4,095
 - Civil 2,692

FTE Judge Deficit or Excess

(Based on 204 minutes for Administrative Hearings)



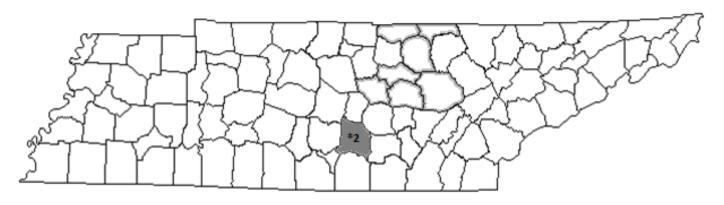
- Clay
 - 2020 7,617
 - 0.20 Judge Need
 - 2030 7,168
 - 0.19 Judge Need
 - Filings 2017-18
 - Criminal 134
 - Civil 96
 - Judge Need
 - Criminal 0.07
 - Civil 0.10 (204 Admin Hearings)
 - Civil 0.10 (318 Admin Hearings)
- Cumberland
 - 2020 61,043
 - 1.61 Judge Need
 - 2030 65,393
 - 1.72 Judge Need
 - Filings 2017-18
 - Criminal 678
 - Civil –1,024
 - Judge Need
 - Criminal 0.48
 - Civil 1.12 (204 Admin Hearings)
 - Civil 1.13 (318 Admin Hearings)

- DeKalb
 - 2020 19,716
 - 0.52 Judge Need
 - 2030 20,302
 - 0.53 Judge Need
 - Filings 2017-18
 - Criminal 347
 - Civil 317
 - Judge Need
 - Criminal 0.20
 - Civil 0.27 (204 Admin Hearings)
 - Civil 0.28 (318 Admin Hearings)
- Overton
 - 2020 22,425
 - 0.59 Judge Need
 - 2030 22,997
 - 0.61 Judge Need
 - Filings 2017-18
 - Criminal 328
 - Civil 276
 - Judge Need
 - Criminal 0.21
 - Civil 0.27 (204 Admin Hearings)
 - Civil 0.28 (318 Admin Hearings)

- Pickett
 - 2020 5,116
 - 0.13 Judge Need
 - 2030 4,980
 - 0.13 Judge Need
 - Filings 2017-18
 - Criminal 77
 - Civil 42
 - Judge Need
 - Criminal 0.05
 - Civil 0.06 (204 Admin Hearings)
 - Civil 0.06 (318 Admin Hearings)
- Putnam
 - 2020 78,839
 - 2.07 Judge Need
 - 2030 85,043
 - 2.24 Judge Need
 - Filings 2017-18
 - Criminal 1,615
 - Civil 643
 - Judge Need
 - Criminal 1.36
 - Civil 0.76 (204 Admin Hearings)
 - Civil 0.77 (318 Admin Hearings)

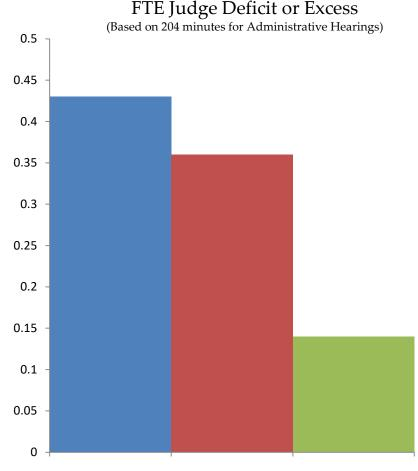
- White
 - 2020 27,267
 - 0.72 Judge Need
 - 2030 28,360
 - 0.75 Judge Need
 - Filings 2017-18
 - Criminal 916
 - Civil 294
 - Judge Need
 - Criminal 0.59
 - Civil 0.32 (204 Admin Hearings)
 - Civil 0.33 (318 Admin Hearings)

District 14 (Coffee)



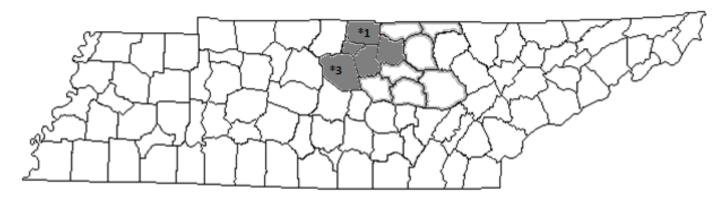
- Coffee County
 - Judge Johnson
 - Judge Jackson

- 2 Judges Currently
- Per 2017-18 Weighted Caseload Study 204 minutes used for Administrative Hearings
 - Estimated Total Judge Need 1.86
 - Estimated Excess 0.14
 - 318 minutes used for Administrative Hearings
 - Estimated Total Judge Need 1.87
 - Estimated Excess 0.13
- Projected Population
 - 2020 56,374
 - 2030 60,210
- Estimated Judge Need Per Population (1/38,000)
 - 2020 1.48
 - 2030 1.58
- Filings FY2018
 - Criminal 1,322
 - Civil 1,124



- Coffee
 - 2020 56,374
 - 1.48 Judge Need
 - 2030 60,210
 - 1.58 Judge Need
 - Filings 2017-18
 - Criminal 1,322
 - Civil 1,124
 - Judge Need
 - Criminal 0.94
 - Civil 0.93 (204 Admin Hearings)
 - Civil 0.93 (318 Admin Hearings)

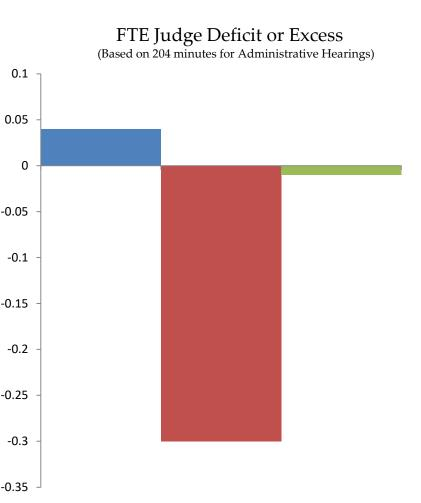
District 15 (Jackson, Macon, Smith, Trousdale, Wilson)



- Macon County
 - Judge Wootten, Jr.

- Wilson County
 - Chancellor Smith
 - Judge Byrd
 - Judge Kane

- 4 Judges Currently
- Per 2017-18 Weighted Caseload Study 204 minutes used for Administrative Hearings
 - Estimated Total Judge Need 4.01
 - Estimated Deficit 0.01
 - 318 minutes used for Administrative Hearings
 - Estimated Total Judge Need 4.02
 - Estimated Deficit 0.02
- Projected Population
 - 2020 207,860
 - 2030 235,723
- Estimated Judge Need Per Population (1/38,000)
 - 2020 5.47
 - 2030 6.20
- Filings FY2018
 - Criminal 2,799
 - Civil 2,489

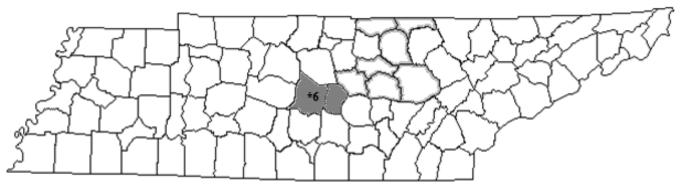


- Jackson
 - 2020 11,779
 - 0.31 Judge Need
 - 2030 11,992
 - 0.32 Judge Need
 - Filings 2017-18
 - Criminal 30
 - Civil 92
 - Judge Need
 - Criminal 0.02
 - Civil 0.07 (204 Admin Hearings)
 - Civil 0.07 (318 Admin Hearings)
- Macon
 - 2020 24,455
 - 0.64 Judge Need
 - 2030 26,593
 - 0.70 Judge Need
 - Filings 2017-18
 - Criminal 387
 - Civil 311
 - Judge Need
 - Criminal 0.25
 - Civil 0.25 (204 Admin Hearings)
 - Civil 0.25 (318 Admin Hearings)

- Smith
 - 2020 19,964
 - 0.53 Judge Need
 - 2030 20,853
 - 0.55 Judge Need
 - Filings 2017-18
 - Criminal 325
 - Civil 324
 - Judge Need
 - Criminal 0.21
 - Civil 0.29 (204 Admin Hearings)
 - Civil 0.30 (318 Admin Hearings)
- Trousdale
 - 2020 8,655
 - 0.23 Judge Need
 - 2030 9,503
 - 0.25 Judge Need
 - Filings 2017-18
 - Criminal 161
 - Civil 176
 - Judge Need
 - Criminal 0.09
 - Civil 0.17 (204 Admin Hearings)
 - Civil 0.17 (318 Admin Hearings)

- Wilson
 - 2020 143,007
 - 3.76 Judge Need
 - 2030 166,782
 - 4.39 Judge Need
 - Filings 2017-18
 - Criminal 1,875
 - Civil 1,586
 - Judge Need
 - Criminal 1.19
 - Civil 1.44 (204 Admin Hearings)
 - Civil 1.45 (318 Admin Hearings)

District 16 (Cannon, Rutherford)

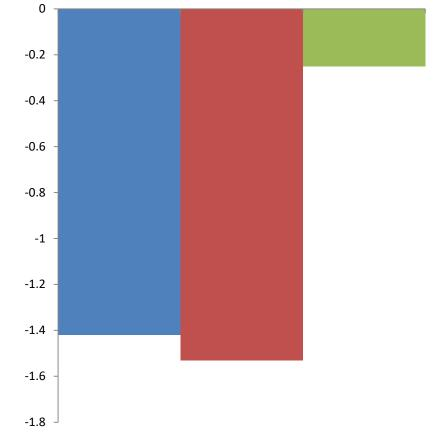


- Rutherford County
 - Chancellor Wilson
 - Judge Rogers
 - Judge Bragg
 - Judge Tidwell
 - Judge Taylor
 - Judge Scarlett

- 6 Judges Currently
- Per 2017-18 Weighted Caseload Study 204 minutes used for Administrative Hearings
 - Estimated Total Judge Need 6.25
 - Estimated Deficit 0.25
 - 318 minutes used for Administrative Hearings
 - Estimated Total Judge Need 6.27
 - Estimated Deficit 0.27
- Projected Population
 - 2020 352,598
 - 2030 428,464
- Estimated Judge Need Per Population (1/38,000)
 - 2020 9.28
 - 2030 11.28
- Filings FY2018
 - Criminal 3,356
 - Civil 5,233

FTE Judge Deficit or Excess

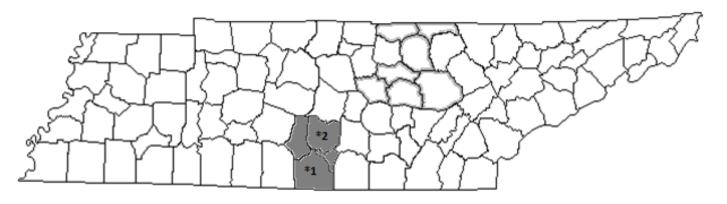
(Based on 204 minutes for Administrative Hearings)



- Cannon
 - 2020 14,193
 - 0.37 Judge Need
 - 2030 14,345
 - 0.38 Judge Need
 - Filings 2017-18
 - Criminal 223
 - Civil 389
 - Judge Need
 - Criminal 0.10
 - Civil 0.18 (204 Admin Hearings)
 - Civil 0.19 (318 Admin Hearings)

- Rutherford
 - 2020 338,405
 - 8.91 Judge Need
 - 2030 414,119
 - 10.90 Judge Need
 - Filings 2017-18
 - Criminal 3,133
 - Civil 4,844
 - Judge Need
 - Criminal 2.21
 - Civil 3.76 (204 Admin Hearings)
 - Civil 3.78 (318 Admin Hearings)

District 17 (Bedford, Lincoln, Marshall, Moore)



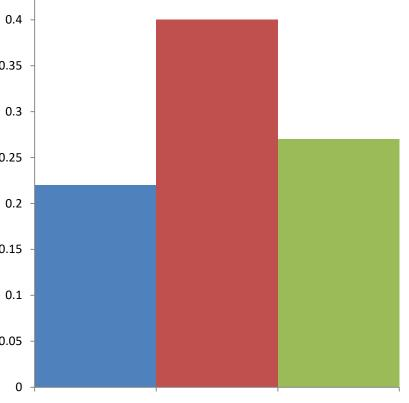
- Bedford County
 - Judge Durard, Jr.
 - Judge Burk

- Lincoln County
 - Chancellor Cox

- **3 Judges Currently** 0.45 Per 2017-18 Weighted Caseload Study 204 minutes used for Administrative Hearings 0.4 Estimated Total Judge Need – 2.73 _ Estimated Excess -0.270.35 318 minutes used for Administrative Hearings Estimated Total Judge Need – 2.75 _ 0.3 Estimated Excess – 0.25 **Projected Population** 0.25 2020 - 123,642 0.2 2030 - 132,849Estimated Judge Need Per Population 0.15 (1/38,000)2020 - 3.250.1 2030 - 3.50Filings FY2018 0.05
 - Criminal 1,045
 - Civil 2,524

FTE Judge Deficit or Excess

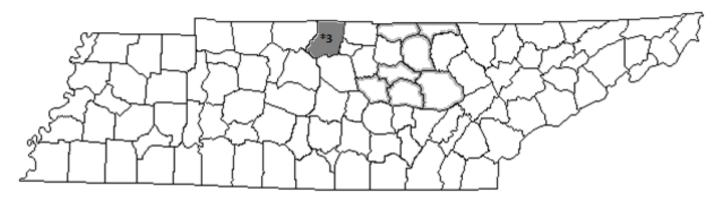
(Based on 204 minutes for Administrative Hearings)



- Bedford
 - 2020 50,143
 - 1.32 Judge Need
 - 2030 56,367
 - 1.48 Judge Need
 - Filings 2017-18
 - Criminal 408
 - Civil 935
 - Judge Need
 - Criminal 0.34
 - Civil 0.70 (204 Admin Hearings)
 - Civil 0.71 (318 Admin Hearings)
- Lincoln
 - 2020 33,960
 - 0.89 Judge Need
 - 2030 34,325
 - 0.90 Judge Need
 - Filings 2017-18
 - Criminal 285
 - Civil 724
 - Judge Need
 - Criminal 0.23
 - Civil 0.52 (204 Admin Hearings)
 - Civil 0.53 (318 Admin Hearings)

- Marshall
 - 2020 33,131
 - 0.87 Judge Need
 - 2030 35,611
 - 0.94 Judge Need
 - Filings 2017-18
 - Criminal 309
 - Civil 746
 - Judge Need
 - Criminal 0.30
 - Civil 0.53 (204 Admin Hearings)
 - Civil 0.54 (318 Admin Hearings)
- Moore
 - 2020 6,408
 - 0.17 Judge Need
 - 2030 6,546
 - 0.17 Judge Need
 - Filings 2017-18
 - Criminal 43
 - Civil 119
 - Judge Need
 - Criminal 0.03
 - Civil 0.08 (204 Admin Hearings)
 - Civil 0.08 (318 Admin Hearings)

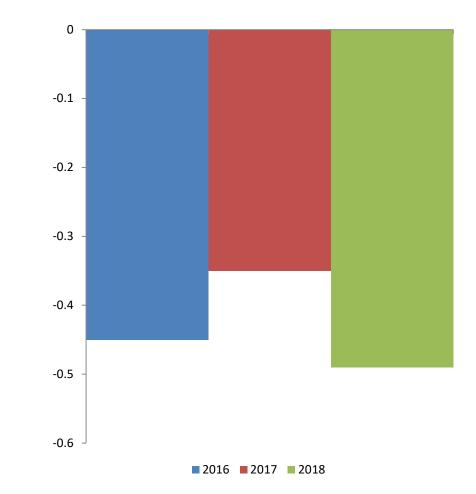
District 18 (Sumner)



- Sumner County
 - Chancellor Oliver III
 - Judge Thompson
 - Judge Gay

FTE Judge Deficit or Excess

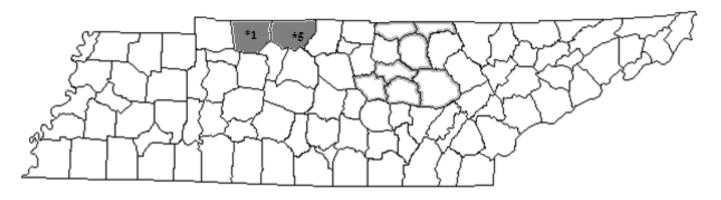
(Based on 204 minutes for Administrative Hearings)



- 3 Judges Currently
- Per 2017-18 Weighted Caseload Study 204 minutes used for Administrative Hearings
 - Estimated Total Judge Need 3.49
 - Estimated Deficit 0.49
 - 318 minutes used for Administrative Hearings
 - Estimated Total Judge Need 3.50
 - Estimated Deficit 0.50
- Projected Population
 - 2020 191,743
 - 2030 219,175
- Estimated Judge Need Per Population (1/38,000)
 - 2020 5.05
 - 2030 5.77
- Filings FY2018
 - Criminal 2,043
 - Civil 3,106

- Sumner
 - 2020 191,743
 - 5.05 Judge Need
 - 2030 219,175
 - 5.77 Judge Need
 - Filings 2017-18
 - Criminal 2,043
 - Civil 4,029
 - Judge Need
 - Criminal 1.28
 - Civil 2.21 (204 Admin Hearings)
 - Civil 2.22 (318 Admin Hearings)

District 19 (Montgomery, Robertson)



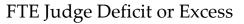
- Montgomery County
 - Chancellor McMillan, Jr.
 - Judge Hicks
 - Judge Crozier, Jr.
 - Judge Ayers
 - Judge Olita

- Robertson County
 - Judge Goodman

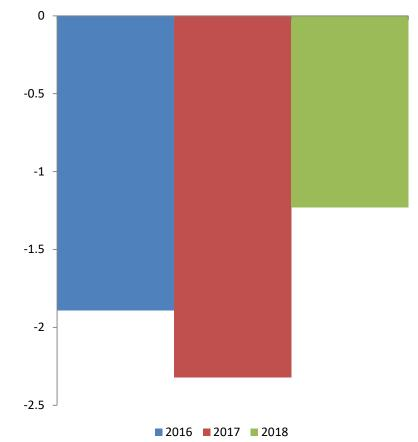
- 6 Judges Currently
- Per 2017-18 Weighted Caseload Study 204 minutes used for Administrative Hearings
 - Estimated Total Judge Need 7.23
 - Estimated Deficit 1.23

318 minutes used for Administrative Hearings

- Estimated Total Judge Need 7.26
- Estimated Deficit 1.26
- Projected Population
 - 2020 285,228
 - 2030 334,679
- Estimated Judge Need Per Population (1/38,000)
 - 2020 7.51
 - 2030 8.81
- Filings FY2018
 - Criminal 3,750
 - Civil 5,372

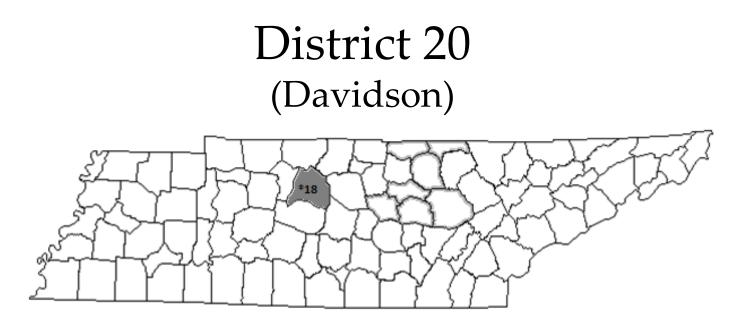


(Based on 204 minutes for Administrative Hearings)



- Montgomery
 - 2020 212,678
 - 5.60 Judge Need
 - 2030 254,640
 - 6.70 Judge Need
 - Filings 2017-18
 - Criminal 2,378
 - Civil 4,029
 - Judge Need
 - Criminal 1.70
 - Civil 3.54 (204 Admin Hearings)
 - Civil 3.56 (318 Admin Hearings)

- Robertson
 - 2020 72,550
 - 1.91 Judge Need
 - 2030 80,039
 - 2.11 Judge Need
 - Filings 2017-18
 - Criminal 1,372
 - Civil 1,343
 - Judge Need
 - Criminal 0.98
 - Civil 1.01 (204 Admin Hearings)
 - Civil 1.02 (318 Admin Hearings)



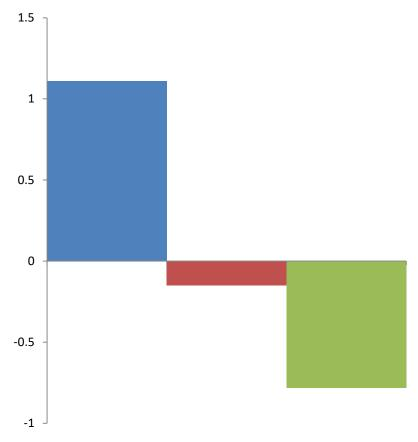
- Davidson County
 - Chancellor Martin
 - Chancellor Lyle
 - Chancellor Perkins
 - Chancellor Moskal
 - Judge Gayden, Jr.
 - Judge McClendon
 - Judge Robinson
 - Judge P. Smith
 - Judge Binkley, Jr.

- Davidson County
 - Judge Brothers
 - Judge Kennedy
 - Judge Jones
 - Judge Dozier
 - Judge Dalton
 - Judge Blackburn
 - Judge Watkins
 - Judge Fishburn
 - Judge J. Smith

- 18 Judges Currently
- Per 2017-18 Weighted Caseload Study 496 minutes used for Administrative Hearings
 - Estimated Total Judge Need 18.78
 - Estimated Deficit 0.78
 - 318 minutes used for Administrative Hearings
 - Estimated Total Judge Need 17.89
 - Estimated Excess 0.11
- Projected Population
 - 2020 715,491
 - 2030 783,345
- Estimated Judge Need Per Population (1/38,000)
 - 2020 18.83
 - 2030 20.61
- Filings FY2018
 - Criminal 7,920
 - Civil 11,775

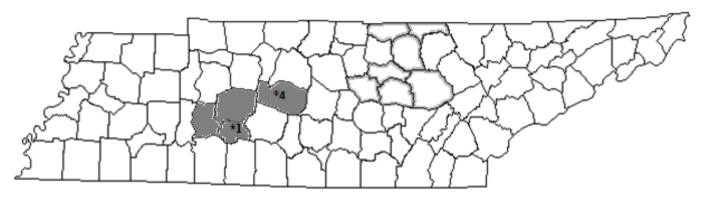
FTE Judge Deficit or Excess

(Based on 496 minutes for Administrative Hearings)



- Davidson
 - 2020 715,491
 - 18.83 Judge Need
 - 2030 783,345
 - 20.61 Judge Need
 - Filings 2017-18
 - Criminal 7,723
 - Civil 11,775
 - Judge Need
 - Criminal 5.89
 - Civil 11.21 (496 Admin Hearings)
 - Civil 11.18 (318 Admin Hearings)

District 21 (Hickman, Lewis, Perry, Williamson)

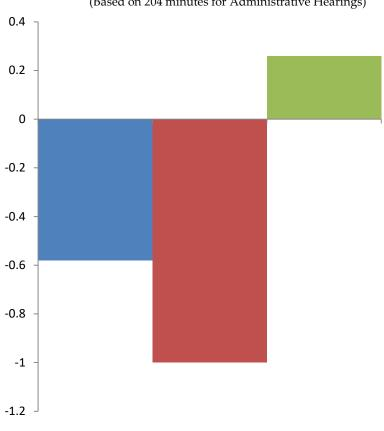


Current Judges and Counties of Residence

- Williamson County
 - Judge Woodruff
 - Judge Martin III
 - Judge Binkley
 - Judge Johnson

Lewis County •Judge Spitzer

- **5** Judges Currently
- Per 2017-18 Weighted Caseload Study 204 minutes used for Administrative Hearings
 - Estimated Total Judge Need 4.74 _
 - Estimated Excess -0.26
 - 318 minutes used for Administrative Hearings
 - Estimated Total Judge Need 4.79 _
 - Estimated Excess 0.21
- **Projected Population**
 - 2020 285,505
 - 2030 339,787
- Estimated Judge Need Per Population • (1/38,000)
 - 2020 7.51
 - 2030 8.94
- Filings FY2018
 - Criminal 2,260
 - Civil 3,877



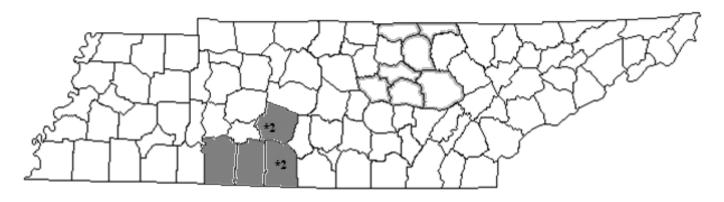
FTE Judge Deficit or Excess

(Based on 204 minutes for Administrative Hearings)

- Hickman
 - 2020 24,567
 - 0.65 Judge Need
 - 2030 24,876
 - 0.65 Judge Need
 - Filings 2017-18
 - Criminal 463
 - Civil 553
 - Judge Need
 - Criminal 0.33
 - Civil 0.36 (204 Admin Hearings)
 - Civil 0.37 (318 Admin Hearings)
- Lewis
 - 2020 11,881
 - 0.31 Judge Need
 - 2030 11,603
 - 0.31 Judge Need
 - Filings 2017-18
 - Criminal 239
 - Civil 338
 - Judge Need
 - Criminal 0.11
 - Civil 0.18 (204 Admin Hearings)
 - Civil 0.18 (318 Admin Hearings)

- Perry
 - 2020 8,022
 - 0.21 Judge Need
 - 2030 8,072
 - 0.21 Judge Need
 - Filings 2017-18
 - Criminal 165
 - Civil 131
 - Judge Need
 - Criminal 0.12
 - Civil 0.08 (204 Admin Hearings)
 - Civil 0.08 (318 Admin Hearings)
- Williamson
 - 2020 241,035
 - 6.34 Judge Need
 - 2030 295,235
 - 7.77 Judge Need
 - Filings 2017-18
 - Criminal 1,394
 - Civil 2,855
 - Judge Need
 - Criminal 0.90
 - Civil 2.59 (204 Admin Hearings)
 - Civil 2.64 (318 Admin Hearings)

District 22 (Giles, Lawrence, Maury, Wayne)

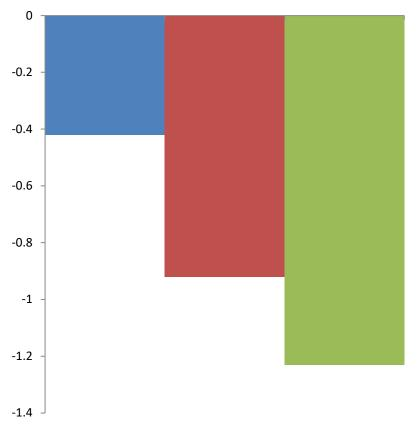


- Lawrence County
 - Judge Allen
 - Judge Sockwell

- Maury County
 - Judge Parkes
 - Judge Hargrove

- 4 Judges Currently
- Per 2017-18 Weighted Caseload Study 204 minutes used for Administrative Hearings
 - Estimated Total Judge Need 5.23
 - Estimated Deficit 1.23
 - 318 minutes used for Administrative Hearings
 - Estimated Total Judge Need 5.25
 - Estimated Deficit 1.25
- Projected Population
 - 2020 184,036
 - 2030 193,935
- Estimated Judge Need Per Population (1/38,000)
 - 2020 4.84
 - 2030 5.10
- Filings FY2018
 - Criminal 4,084
 - Civil 3,077

FTE Judge Deficit or Excess (Based on 204 minutes for Administrative Hearings)

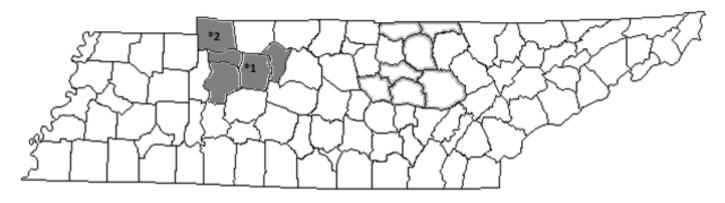


2016 2017 2018

- Giles
 - 2020 29,129
 - 0.77 Judge Need
 - 2030 28,361
 - 0.75 Judge Need
 - Filings 2017-18
 - Criminal 1,055
 - Civil 551
 - Judge Need
 - Criminal 0.69
 - Civil 0.42 (204 Admin Hearings)
 - Civil 0.42 (318 Admin Hearings)
- Lawrence
 - 2020 43,607
 - 1.15 Judge Need
 - 2030 44,257
 - 1.16 Judge Need
 - Filings 2017-18
 - Criminal 1,321
 - Civil 797
 - Judge Need
 - Criminal 0.71
 - Civil 0.63 (204 Admin Hearings)
 - Civil 0.64 (318 Admin Hearings)

- Maury
 - 2020 94,683
 - 2.49 Judge Need
 - 2030 105,166
 - 2.77 Judge Need
 - Filings 2017-18
 - Criminal 1400
 - Civil 1507
 - Judge Need
 - Criminal 1.03
 - Civil 1.28 (204 Admin Hearings)
 - Civil 1.29 (318 Admin Hearings)
- Wayne
 - 2020 16,617
 - 0.44 Judge Need
 - 2030 16,151
 - 0.43 Judge Need
 - Filings 2017-18
 - Criminal 308
 - Civil 222
 - Judge Need
 - Criminal 0.21
 - Civil 0.16 (204 Admin Hearings)
 - Civil 0.17 (318 Admin Hearings)

(Cheatham, Dickson, Houston, Humphreys, Stewart)



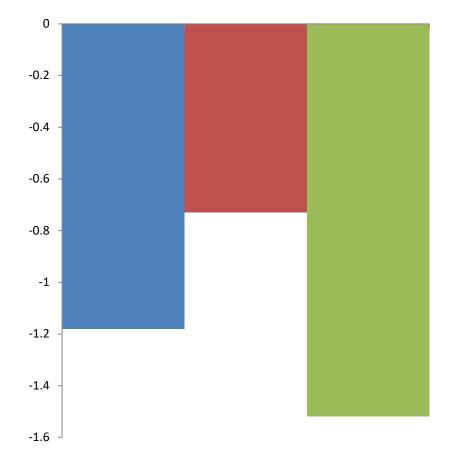
- Dickson County
 - Judge Wolfe

- Stewart County
 - Judge Wallace
 - Judge Lockert-Mash

- 3 Judges Currently
- Per 2017-18 Weighted Caseload Study 204 minutes used for Administrative Hearings
 - Estimated Total Judge Need 4.52
 - Estimated Deficit 1.52
 - 318 minutes used for Administrative Hearings
 - Estimated Total Judge Need 4.55
 - Estimated Deficit 1.55
- Projected Population
 - 2020 134,880
 - 2030 140,535
- Estimated Judge Need Per Population (1/38,000)
 - 2020 3.55
 - 2030 3.70
- Filings FY2018
 - Criminal 2,914
 - Civil 2,446

FTE Judge Deficit or Excess

(Based on 204 minutes for Administrative Hearings)

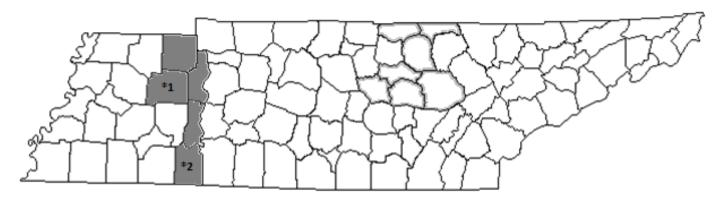


- Cheatham
 - 2020 40,536
 - 1.07 Judge Need
 - 2030 41,358
 - 1.09 Judge Need
 - Filings 2017-18
 - Criminal 647
 - Civil 701
 - Judge Need
 - Criminal 0.53
 - Civil 0.57 (204 Admin Hearings)
 - Civil 0.58 (318 Admin Hearings)
- Dickson
 - 2020 54,556
 - 1.44 Judge Need
 - 2030 59,555
 - 1.57 Judge Need
 - Filings 2017-18
 - Criminal 1,246
 - Civil 926
 - Judge Need
 - Criminal 1.02
 - Civil 0.86 (204 Admin Hearings)
 - Civil 0.88 (318 Admin Hearings)

- Houston
 - 2020 8,146
 - 0.21 Judge Need
 - 2030 8,113
 - 0.21 Judge Need
 - Filings 2017-18
 - Criminal 129
 - Civil 181
 - Judge Need
 - Criminal 0.07
 - Civil 0.15 (204 Admin Hearings)
 - Civil 0.15 (318 Admin Hearings)
- Humphreys
 - 2020 18,372
 - 0.48 Judge Need
 - 2030 18,215
 - 0.48 Judge Need
 - Filings 2017-18
 - Criminal 454
 - Civil 414
 - Judge Need
 - Criminal 0.39
 - Civil 0.34 (204 Admin Hearings)
 - Civil 0.34 (318 Admin Hearings)

- Stewart
 - 2020 13,270
 - 0.35 Judge Need
 - 2030 13,295
 - 0.35 Judge Need
 - Filings 2017-18
 - Criminal 430
 - Civil 224
 - Judge Need
 - Criminal 0.42
 - Civil 0.18 (204 Admin Hearings)
 - Civil 0.18 (318 Admin Hearings)

District 24 (Benton, Carroll, Decatur, Hardin, Henry)



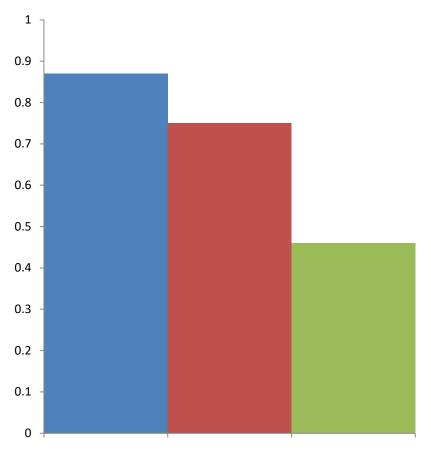
- Carroll County
 - Judge Parish

- Hardin County
 - Vacant
 - Judge McGinley

- 3 Judges Currently
- Per 2017-18 Weighted Caseload Study 204 minutes used for Administrative Hearings
 - Estimated Total Judge Need 2.54
 - Estimated Excess 0.46
 - 318 minutes used for Administrative Hearings
 - Estimated Total Judge Need 2.55
 - Estimated Excess 0.45
- Projected Population
 - 2020 113,524
 - 2030 111,100
- Estimated Judge Need Per Population (1/38,000)
 - 2020 2.99
 - 2030 2.92
- Filings FY2018
 - Criminal 1,667
 - Civil 1,351

FTE Judge Deficit or Excess

(Based on 204 minutes for Administrative Hearings)

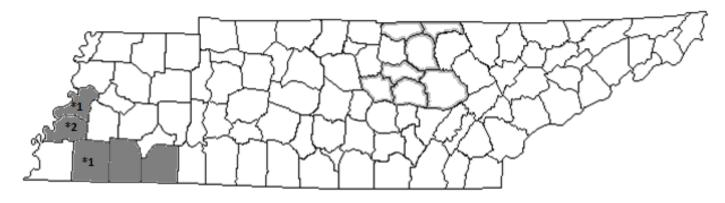


- Benton
 - 2020 15,887
 - 0.42 Judge Need
 - 2030 15,393
 - 0.41 Judge Need
 - Filings 2017-18
 - Criminal 192
 - Civil 298
 - Judge Need
 - Criminal 0.20
 - Civil 0.27 (204 Admin Hearings)
 - Civil 0.27 (318 Admin Hearings)
- Carroll
 - 2020 27,742
 - 0.73 Judge Need
 - 2030 26,664
 - 0.70 Judge Need
 - Filings 2017-18
 - Criminal 406
 - Civil 321
 - Judge Need
 - Criminal 0.35
 - Civil 0.29 (204 Admin Hearings)
 - Civil 0.29 (318 Admin Hearings)

- Decatur
 - 2020 11,742
 - 0.31 Judge Need
 - 2030 11,473
 - 0.30 Judge Need
 - Filings 2017-18
 - Criminal 124
 - Civil 132
 - Judge Need
 - Criminal 0.11
 - Civil 0.13 (204 Admin Hearings)
 - Civil 0.13 (318 Admin Hearings)
- Hardin
 - 2020 25,615
 - 0.67 Judge Need
 - 2030 25*,*057
 - 0.66 Judge Need
 - Filings 2017-18
 - Criminal 452
 - Civil 177
 - Judge Need
 - Criminal 0.39
 - Civil 0.18 (204 Admin Hearings)
 - Civil 0.19 (318 Admin Hearings)

- Henry
 - 2020 32,538
 - 0.86 Judge Need
 - 2030 32,513
 - 0.86 Judge Need
 - Filings 2017-18
 - Criminal 450
 - Civil 423
 - Judge Need
 - Criminal 0.30
 - Civil 0.34 (204 Admin Hearings)
 - Civil 0.34 (318 Admin Hearings)

(Fayette, Hardeman, Lauderdale, McNairy, Tipton)



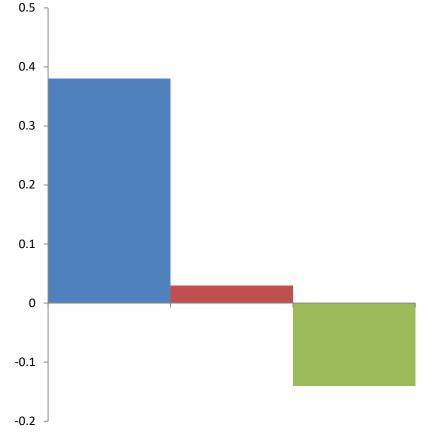
- Fayette County
 - Judge McCraw
- Lauderdale County
 - Judge Walker III

- Tipton County
 - Chancellor Cole
 - Chancellor Brasfield

- 4 Judges Currently
- Per 2017-18 Weighted Caseload Study 204 minutes used for Administrative Hearings
 - Estimated Total Judge Need 4.14
 - Estimated Deficit 0.14
 - 318 minutes for Administrative Hearings
 - Estimated Total Judge Need 4.18
 - Estimated Deficit 0.18
- Projected Population
 - 2020 183,407
 - 2030 191,779
- Estimated Judge Need Per Population (1/38,000)
 - 2020 4.83
 - 2030 5.05
- Filings FY2018
 - Criminal 2,574
 - Civil 2,456



(Based on 204 minutes for Administrative Hearings)

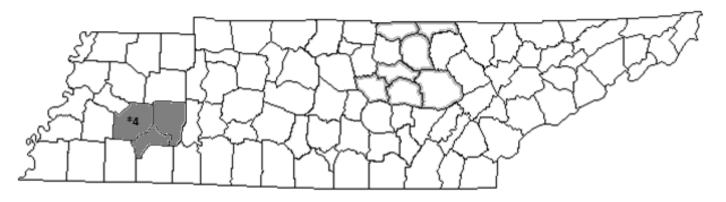


- Fayette
 - 2020 41,852
 - 1.10 Judge Need
 - 2030 46,520
 - 1.22 Judge Need
 - Filings 2017-18
 - Criminal 511
 - Civil 401
 - Judge Need
 - Criminal 0.39
 - Civil 0.37 (204 Admin Hearings)
 - Civil 0.37 (318 Admin Hearings)
- Hardeman
 - 2020 24,965
 - 0.66 Judge Need
 - 2030 23,590
 - 0.62 Judge Need
 - Filings 2017-18
 - Criminal 363
 - Civil 462
 - Judge Need
 - Criminal 0.25
 - Civil 0.36 (204 Admin Hearings)
 - Civil 0.37 (318 Admin Hearings)

- Lauderdale
 - 2020 26,783
 - 0.70 Judge Need
 - 2030 26,476
 - 0.70 Judge Need
 - Filings 2017-18
 - Criminal 607
 - Civil 276
 - Judge Need
 - Criminal 0.49
 - Civil 0.24 (204 Admin Hearings)
 - Civil 0.24 (318 Admin Hearings)
- McNairy
 - 2020 26,118
 - 0.69 Judge Need
 - 2030 26,283
 - 0.69 Judge Need
 - Filings 2017-18
 - Criminal 403
 - Civil 211
 - Judge Need
 - Criminal 0.34
 - Civil 0.23 (204 Admin Hearings)
 - Civil 0.23 (318 Admin Hearings)

- Tipton
 - 2020 63,690
 - 1.68 Judge Need
 - 2030 68,910
 - 1.81 Judge Need
 - Filings 2017-18
 - Criminal 689
 - Civil 1,106
 - Judge Need
 - Criminal 0.56
 - Civil 0.91 (204 Admin Hearings)
 - Civil 0.92 (318 Admin Hearings)

District 26 (Chester, Henderson, Madison)

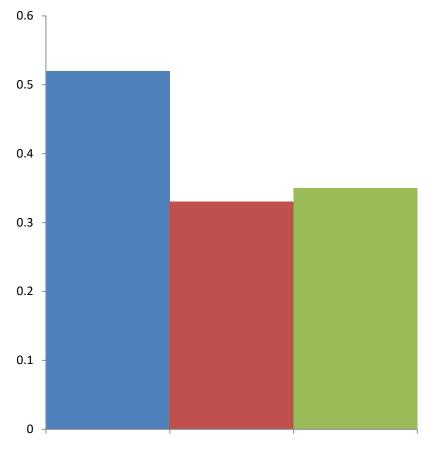


- Madison County
 - Chancellor Butler
 - Judge Morgan, Jr.
 - Judge Allen
 - Judge Atkins

- 4 Judges Currently
- Per 2017-18 Weighted Caseload Study 204 minutes used for Administrative Hearings
 - Estimated Total Judge Need 3.65
 - Estimated Excess 0.35
 - 318 minutes used for Administrative Hearings
 - Estimated Total Judge Need 3.66
 - Estimated Excess 0.34
- Projected Population
 - 2020 144,987
 - 2030 149,074
- Estimated Judge Need Per Population (1/38,000)
 - 2020 3.82
 - 2030 3.92
- Filings FY2018
 - Criminal 2,082
 - Civil 2,362

FTE Judge Deficit or Excess

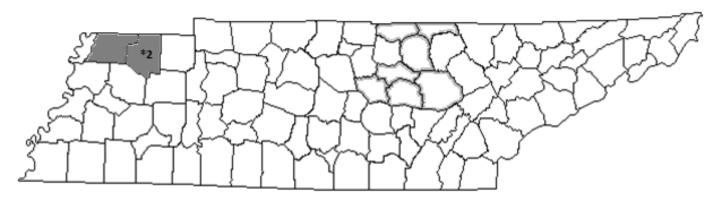
(Based on 204 minutes for Administrative Hearings)



- Chester
 - 2020 17,851
 - 0.47 Judge Need
 - 2030 18,654
 - 0.49 Judge Need
 - Filings 2017-18
 - Criminal 126
 - Civil 193
 - Judge Need
 - Criminal 0.09
 - Civil 0.14 (204 Admin Hearings)
 - Civil 0.14 (318 Admin Hearings)
- Henderson
 - 2020 28,336
 - 0.75 Judge Need
 - 2030 29,234
 - 0.77 Judge Need
 - Filings 2017-18
 - Criminal 325
 - Civil 399
 - Judge Need
 - Criminal 0.26
 - Civil 0.32 (204 Admin Hearings)
 - Civil 0.33 (318 Admin Hearings)

- Madison
 - 2020 98,801
 - 2.60 Judge Need
 - 2030 101,186
 - 2.66 Judge Need
 - Filings 2017-18
 - Criminal 1,631
 - Civil 1,770
 - Judge Need
 - Criminal 1.16
 - Civil 1.68 (204 Admin Hearings)
 - Civil 1.69 (318 Admin Hearings)

District 27 (Obion, Weakley)

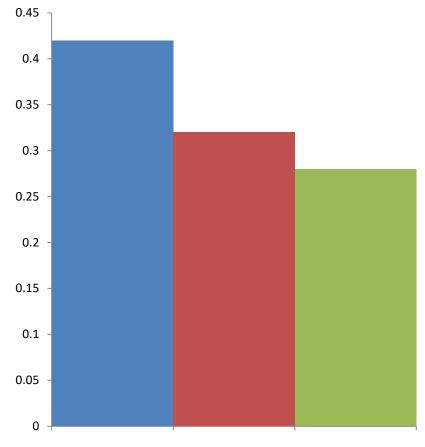


- Weakley County
 - Chancellor Maloan
 - Judge Parham

- 2 Judges Currently
- Per 2017-18 Weighted Caseload Study
 204 minutes used for Administrative Hearings
 - Estimated Total Judge Need 1.72
 - Estimated Excess 0.28
 - 318 minutes used for Administrative Hearings
 - Estimated Total Judge Need 1.72
 - Estimated Excess 0.28
- Projected Population
 - 2020 63,163
 - 2030 60,473
- Estimated Judge Need Per Population (1/38,000)
 - 2020 1.66
 - 2030 1.59
- Filings FY2018
 - Criminal 861
 - Civil 1,421

FTE Judge Deficit or Excess

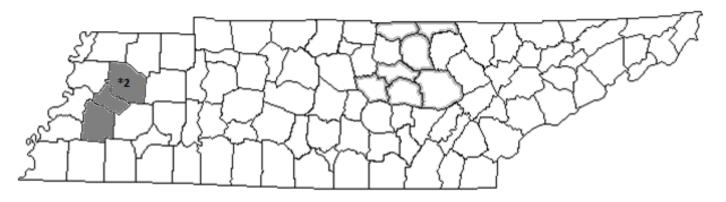
(Based on 204 minutes for Administrative Hearings)



- Obion
 - 2020 30,110
 - 0.79 Judge Need
 - 2030 28,620
 - 0.75 Judge Need
 - Filings 2017-18
 - Criminal 515
 - Civil 812
 - Judge Need
 - Criminal 0.46
 - Civil 0.53 (204 Admin Hearings)
 - Civil 0.54 (318 Admin Hearings)

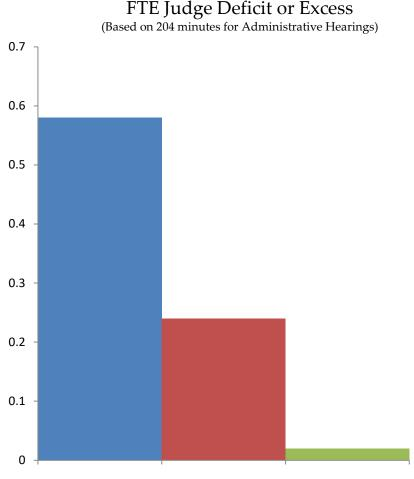
- Weakley
 - 2020 33,052
 - 0.87 Judge Need
 - 2030 31,853
 - 0.84 Judge Need
 - Filings 2017-18
 - Criminal 346
 - Civil 609
 - Judge Need
 - Criminal 0.27
 - Civil 0.45 (204 Admin Hearings)
 - Civil 0.46 (318 Admin Hearings)

District 28 (Crockett, Gibson, Haywood)



- Gibson County
 - Chancellor Ellis
 - Judge Peeples

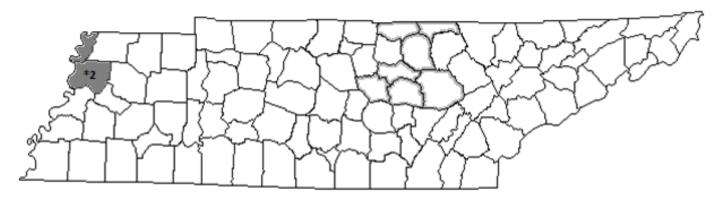
- 2 Judges Currently
- Per 2017-18 Weighted Caseload Study 204 minutes used for Administrative Hearings
 - Estimated Total Judge Need 1.98
 - Estimated Excess 0.02
 - 318 minutes used for Administrative Hearings
 - Estimated Total Judge Need 1.98
 - Estimated Excess 0.02
- Projected Population
 - 2020 81,991
 - 2030 82,186
- Estimated Judge Need Per Population (1/38,000)
 - 2020 2.16
 - 2030 2.16
- Filings FY2018
 - Criminal 1,103
 - Civil 1,094



- Crockett
 - 2020 14,481
 - 0.38 Judge Need
 - 2030 14,545
 - 0.38 Judge Need
 - Filings 2017-18
 - Criminal 123
 - Civil 163
 - Judge Need
 - Criminal 0.11
 - Civil 0.12 (204 Admin Hearings)
 - Civil 0.12 (318 Admin Hearings)
- Gibson
 - 2020 50,179
 - 1.32 Judge Need
 - 2030 51,736
 - 1.36 Judge Need
 - Filings 2017-18
 - Criminal 737
 - Civil 701
 - Judge Need
 - Criminal 0.77
 - Civil 0.54 (204 Admin Hearings)
 - Civil 0.55 (318 Admin Hearings)

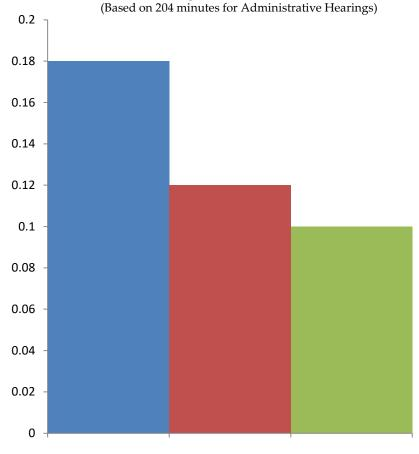
- Haywood
 - 2020 17,331
 - 0.46 Judge Need
 - 2030 15,906
 - 0.42 Judge Need
 - Filings 2017-18
 - Criminal 243
 - Civil 230
 - Judge Need
 - Criminal 0.27
 - Civil 0.17 (204 Admin Hearings)
 - Civil 0.17 (318 Admin Hearings)

District 29 (Dyer, Lake)



- Dyer County
 - Chancellor Childress
 - Judge Moore, Jr.

- 2 Judges Currently
- Per 2017-18 Weighted Caseload Study 204 minutes used for Administrative Hearings
 - Estimated Total Judge Need 1.90
 - Estimated Excess 0.10
 - 318 minutes used for Administrative Hearings
 - Estimated Total Judge Need 1.91
 - Estimated Excess 0.09
- Projected Population
 - 2020 45,471
 - 2030 45,497
- Estimated Judge Need Per Population (1/38,000)
 - 2020 1.20
 - 2030 1.20
- Filings FY2018
 - Criminal 934
 - Civil 1,355

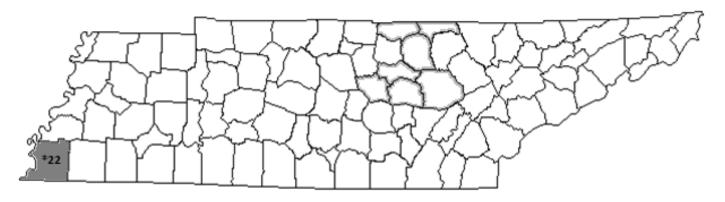


FTE Judge Deficit or Excess

- Dyer
 - 2020 37,833
 - 1.00 Judge Need
 - 2030 37,736
 - 0.99 Judge Need
 - Filings 2017-18
 - Criminal 752
 - Civil 1,151
 - Judge Need
 - Criminal 0.55
 - Civil 1.03 (204 Admin Hearings)
 - Civil 1.03 (318 Admin Hearings)

- Lake
 - 2020 7,639
 - 0.20 Judge Need
 - 2030 7,761
 - 0.20 Judge Need
 - Filings 2017-18
 - Criminal 182
 - Civil 204
 - Judge Need
 - Criminal 0.14
 - Civil 0.17 (204 Admin Hearings)
 - Civil 0.18 (318 Admin Hearings)

District 30 (Shelby)



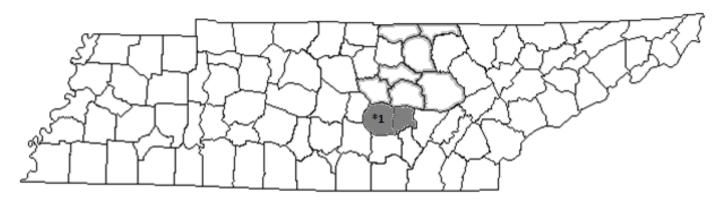
- Shelby County
 - Chancellor Evans
 - Chancellor Kyle
 - Chancellor Jenkins
 - Judge Corbin-Johnson
 - Judge Russell
 - Judge Smith
 - Judge Higgins
 - Judge Hurd
 - Judge Stokes
 - Judge Wagner
 - Judge Weiss
 - Judge Kight

- Shelby County
 - Judge Skahan
 - Judge Wright
 - Judge Carter, Jr.
 - Judge Blackett
 - Judge Lammey, Jr.
 - Judge Campbell
 - Judge Coffee
 - Judge Craft
 - Judge Ward
 - Judge Mitchell
 - Judge Gomes *
 - Judge Webster *

FTE Judge Deficit or Excess 22 Judges Currently (Based on 204 minutes for Administrative Hearings) 1.8 Per 2017-18 Weighted Caseload Study 204 minutes used for Administrative Hearings 1.6 Estimated Total Judge Need – 21.49 1.4 Estimated Excess – 0.51 318 minutes used for Administrative Hearings 1.2 Estimated Total Judge Need – 21.59 _ 1 Estimated Excess – 0.41 **Projected Population** 0.8 2020 - 950,325 0.6 2030 - 986,447 Estimated Judge Need Per Population 0.4 • (1/38,000)0.2 2020 - 25.012030 - 25.960 Filings FY2018 -0.2 Criminal – 11,105 -0.4 Civil – 7,998 2016 2017 2018

- Shelby
 - 2020 950,325
 - 25.01 Judge Need
 - 2030 986,447
 - 25.96 Judge Need
 - Filings 2017-18
 - Criminal 11,105
 - Civil 7,998
 - Judge Need
 - Criminal 9.93
 - Civil 10.92 (204 Admin Hearings)
 - Civil 11.02 (318 Admin Hearings)

District 31 (Van Buren, Warren)



- Warren County
 - Chancellor/Judge Stanley, Jr.

- 1 Judge Currently
- Per 2017-18 Weighted Caseload Study 204 minutes used for Administrative Hearings

 Estimated Total Judge Need – 1.51
 Estimated Deficit – 0.51

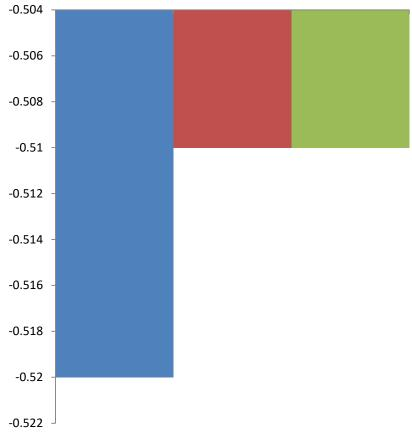
 318 minutes used for Administrative Hearings

 Estimated Total Judge Need – 1.52
 Estimated Deficit – 0.52

 Projected Population

 2020 – 46,426
 2030 – 46,492

 Estimated Judge Need Per Population (1/38,000)
 - 2020 1.22
 - 2030 1.22
- Filings FY2018
 - Criminal 1,196
 - Civil 1,055



FTE Judge Deficit or Excess

(Based on 204 minutes for Administrative Hearings)

- Van Buren
 - 2020 5,653
 - 0.15 Judge Need
 - 2030 5,425
 - 0.14 Judge Need
 - Filings 2017-18
 - Criminal 237
 - Civil 57
 - Judge Need
 - Criminal 0.14
 - Civil 0.05 (204 Admin Hearings)
 - Civil 0.05 (318 Admin Hearings)

- Warren
 - 2020 40,773
 - 1.07 Judge Need
 - 2030 41,068
 - 1.08 Judge Need
 - Filings 2017-18
 - Criminal 959
 - Civil 998
 - Judge Need
 - Criminal 0.71
 - Civil 0.61 (204 Admin Hearings)
 - Civil 0.62 (318 Admin Hearings)

Sources

**Filings and Judicial Officer Need* - Tennessee Comptroller of the Treasury, FY2018 Tennessee Judicial Weighted Caseload Study

Population Projections - University of Tennessee, Knoxville. Boyd Center for Business and Economic Research. "Annual Projections: Tennessee Population Projections: 2018-2070"