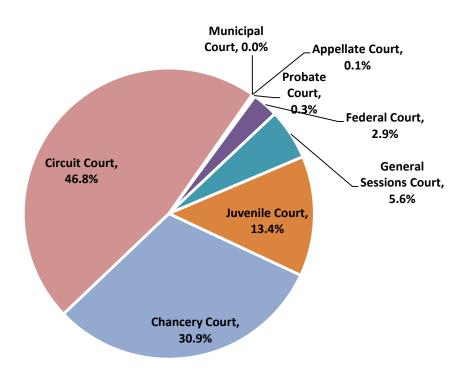
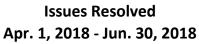
Court Type Apr. 1, 2018 - Jun. 30, 2018

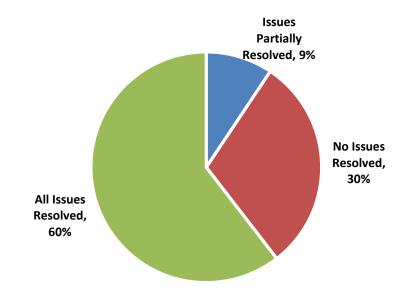
Court Type	%	No. of Mediations		
Municipal Court	0.0%	0		
Appellate Court	0.1%	1		
Probate Court	0.3%	6		
Federal Court	2.9%	54		
General Sessions Court	5.6%	106		
Juvenile Court	13.4%	251		
Chancery Court	30.9%	581		
Circuit Court	46.8%	880		
Total		1,879		





Updated: 7/13/2018

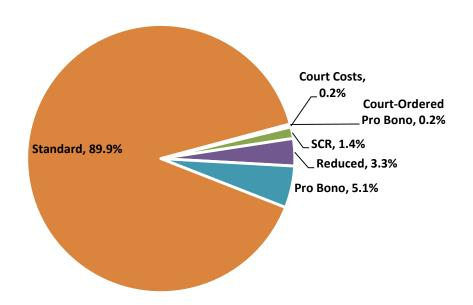
Issues Resolved	%	No. of Mediations			
Issues Partially Resolved	9%	176			
No Issues Resolved	30%	567			
All Issues Resolved	60%	1,136			
Total		1,879			



Fee Type Apr. 1, 2018 - Jun. 30, 2018

Updated: 7/13/2018

Fee Type	%	No. of Mediations
Court-Ordered Pro Bono	0.2%	3
Court Costs	0.2%	4
SCR	1.4%	26
Reduced	3.3%	62
Pro Bono	5.1%	95
Standard	89.9%	1,689
Total		1,879



Dispute Type Apr. 1, 2018 - Jun. 30, 2018

Dispute Type	%	No. of Mediations
Adoption/Surrender	0.0%	0
Appeal from Administrative Hearing	0.1%	1
Conservatorship/Guardianship	0.2%	3
Contract/Debt/Specific Performance	3.7%	70
Damages/Torts Other Than Personal Injury	1.2%	23
Domestic Relations - Child Custody/Visitation Only	18.1%	340
Domestic Relations - Child Support Only	0.4%	7
Domestic Relations - Divorce with Children	22.8%	429
Domestic Relations - Divorce without Children	12.4%	233
Domestic Relations - Post Divorce Issue	5.2%	98
Juvenile Appeal	0.0%	0
Landlord/Tenant	2.1%	40
Legitimation/Paternity	0.5%	10
Medical Malpractice	2.0%	37
Other	7.3%	137
Personal Injury	22.4%	420
Probate/Trust	0.5%	10
Product Liability	0.1%	2
Real Property	0.4%	8
Workers Compensation	0.3%	5
Wrongful Death	0.3%	6
Total		1,879



Updated: 7/13/2018

		No. of			No. of			No. of
County	%	Mediations	County	%	Mediations	County	%	Mediations
Anderson	1.2%	23	Hamilton	6.5%	121	Morgan	0.1%	2
Bedford	0.5%	9	Hancock	0.2%	4	Obion	0.3%	5
Benton	0.9%	17	Hardeman	0.2%	3	Overton	0.3%	5
Bledsoe	0.2%	4	Hardin	0.5%	9	Perry	0.1%	1
Blount	2.8%	51	Hawkins	1.0%	18	Pickett	0.0%	0
Bradley	0.4%	7	Haywood	0.2%	3	Polk	0.1%	1
Campbell	0.6%	12	Henderson	0.3%	5	Pre-Suit	2.9%	54
Cannon	0.0%	0	Henry	0.9%	17	Putnam	1.6%	29
Carroll	0.4%	7	Hickman	0.1%	1	Rhea	0.4%	7
Carter	0.7%	13	Houston	0.0%	0	Roane	0.6%	12
Cheatham	0.5%	10	Humphreys	0.3%	6	Robertson	1.6%	29
Chester	0.1%	2	Jackson	0.1%	2	Rutherford	2.4%	44
Claiborne	0.1%	1	Jefferson	0.6%	12	Scott	0.1%	2
Clay	0.0%	0	Johnson	0.1%	1	Sequatchie	0.2%	3
Cocke	0.1%	2	Knox	13.8%	256	Sevier	1.1%	21
Coffee	0.1%	2	Lake	0.2%	4	Shelby	10.1%	187
Crockett	0.2%	4	Lauderdale	0.1%	2	Smith	0.2%	4
Cumberland	0.8%	14	Lawrence	0.3%	5	Stewart	0.3%	6
Davidson	14.1%	260	Lewis	0.1%	2	Sullivan	2.8%	52
DeKalb	0.2%	4	Lincoln	0.3%	5	Sumner	2.2%	40
Decatur	0.0%	0	Loudon	1.0%	19	Tipton	0.2%	3
Dickson	0.5%	9	Macon	0.2%	3	Trousdale	0.1%	1
Dyer	1.1%	20	Madison	1.9%	36	Unicoi	0.3%	5
Fayette	0.1%	1	Marion	0.2%	4	Union	0.3%	5
Fentress	0.0%	0	Marshall	0.8%	14	Van Buren	0.0%	0
Franklin	0.3%	5	Maury	1.5%	28	Warren	0.5%	9
Gibson	0.3%	5	McMinn	0.2%	3	Washington	3.5%	64
Giles	0.1%	2	McNairy	0.4%	8	Wayne	0.0%	0
Grainger	0.2%	3	Meigs	0.0%	0	Weakley	0.2%	3
Greene	1.0%	19	Monroe	0.1%	2	White	0.4%	7
Grundy	0.1%	1	Montgomery	2.6%	48	Williamson	4.7%	87
Hamblen	0.8%	14	Moore	0.0%	0	Wilson	1.6%	29

Total No. of Mediations: 1879