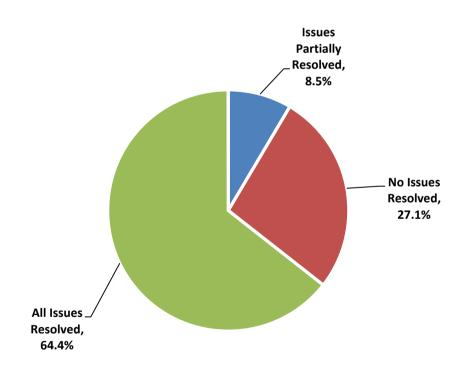
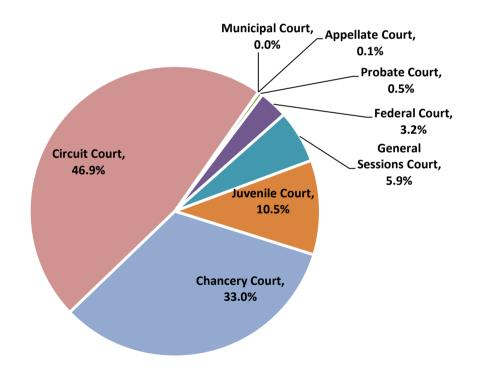


Issues Resolved	%	No. of Mediations		
Issues Partially Resolved	8.5%	125		
No Issues Resolved	27.1%	397		
All Issues Resolved	64.4%	945		
Total		1,467		



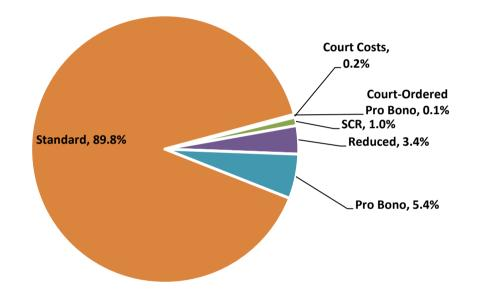


Court Type	%	No. of Mediations		
Municipal Court	0.0%	0		
Appellate Court	0.1%	1		
Probate Court	0.5%	7		
Federal Court	3.2%	47		
General Sessions Court	5.9%	86		
Juvenile Court	10.5%	154		
Chancery Court	33.0%	484		
Circuit Court	46.9%	688		
Total		1,467		





Fee Type	%	No. of Mediations
Court-Ordered Pro Bono	0.1%	2
Court Costs	0.2%	3
SCR	1.0%	15
Reduced	3.4%	50
Pro Bono	5.4%	79
Standard	89.8%	1,318
Total		1,467





Dispute Type July 1, 2019 - Sept. 30, 2019

Dispute Type	%	No. of Mediations
Appeal from Administrative Hearing	0.0%	0
Conservatorship/Guardianship	0.1%	1
Juvenile Appeal	0.1%	1
Workers Compensation	0.1%	1
Adoption/Surrender	0.3%	4
Product Liability	0.3%	5
Wrongful Death	0.4%	6
Damages/Torts Other Than Personal Injury	0.6%	9
Domestic Relations - Child Support Only	0.6%	9
Probate/Trust	0.7%	11
Real Property	0.9%	13
Legitimation/Paternity	1.1%	16
Medical Malpractice	1.9%	28
Landlord/Tenant	2.8%	41
Contract/Debt/Specific Performance	3.3%	48
Other	7.8%	115
Domestic Relations - Post Divorce Issue	8.0%	118
Domestic Relations - Divorce without Children	10.1%	148
Domestic Relations - Child Custody/Visitation Only	15.5%	227
Domestic Relations - Divorce with Children	18.1%	265
Personal Injury	27.3%	401
Total		1,467



		No. of			No. of			No. of
County	%	Mediations	County	%	Mediations	County	%	Mediations
Anderson	1.0%	15	Hamilton	4.8%	69	Morgan	0.0%	0
Bedford	1.0%	14	Hancock	0.0%	0	Obion	0.2%	3
Benton	0.5%	7	Hardeman	0.0%	0	Overton	0.5%	7
Bledsoe	0.1%	2	Hardin	0.3%	5	Perry	0.1%	1
Blount	2.4%	34	Hawkins	0.8%	12	Pickett	0.1%	2
Bradley	0.6%	9	Haywood	0.0%	0	Polk	0.1%	1
Campbell	0.3%	5	Henderson	0.1%	1	Pre-Suit	3.0%	44
Cannon	0.1%	1	Henry	0.5%	7	Putnam	1.7%	24
Carroll	0.4%	6	Hickman	0.1%	2	Rhea	0.3%	4
Carter	2.1%	31	Houston	0.1%	1	Roane	0.7%	10
Cheatham	0.5%	7	Humphreys	0.1%	1	Robertson	0.6%	9
Chester	0.1%	1	Jackson	0.3%	5	Rutherford	7.3%	105
Claiborne	0.1%	2	Jefferson	0.8%	12	Scott	0.1%	2
Clay	0.0%	0	Johnson	0.1%	1	Sequatchie	0.1%	2
Cocke	0.1%	1	Knox	9.0%	130	Sevier	1.2%	18
Coffee	0.1%	2	Lake	0.2%	3	Shelby	9.1%	131
Crockett	0.0%	0	Lauderdale	0.1%	2	Smith	0.1%	2
Cumberland	0.3%	4	Lawrence	0.4%	6	Stewart	0.3%	5
Davidson	12.9%	186	Lewis	0.1%	1	Sullivan	3.5%	51
DeKalb	0.4%	6	Lincoln	0.3%	5	Sumner	1.5%	22
Decatur	0.1%	2	Loudon	0.8%	11	Tipton	0.2%	3
Dickson	0.3%	5	Macon	0.0%	0	Trousdale	0.1%	1
Dyer	1.1%	16	Madison	2.3%	33	Unicoi	0.4%	6
Fayette	0.1%	2	Marion	0.3%	4	Union	0.1%	1
Fentress	0.0%	0	Marshall	0.3%	4	Van Buren	0.1%	1
Franklin	0.0%	0	Maury	1.9%	28	Warren	0.5%	7
Gibson	0.4%	6	McMinn	0.2%	3	Washington	4.6%	67
Giles	0.3%	4	McNairy	0.2%	3	Wayne	0.0%	0
Grainger	0.1%	1	Meigs	0.2%	3	Weakley	0.3%	5
Greene	2.1%	30	Monroe	0.1%	1	White	0.1%	2
Grundy	0.1%	1	Montgomery	2.9%	42	Williamson	6.1%	88
Hamblen	1.5%	22	Moore	0.3%	5	Wilson	1.5%	21

Total No. of Mediations: 1,467