

2008

State of Tennessee

Annual Juvenile Court Statistical Report

Bledsoe County Breakdown

TABLE OF CONTENTS

Report Numbers Listed Below are shown at the Bottom of each Report, followed by the Report Page Number

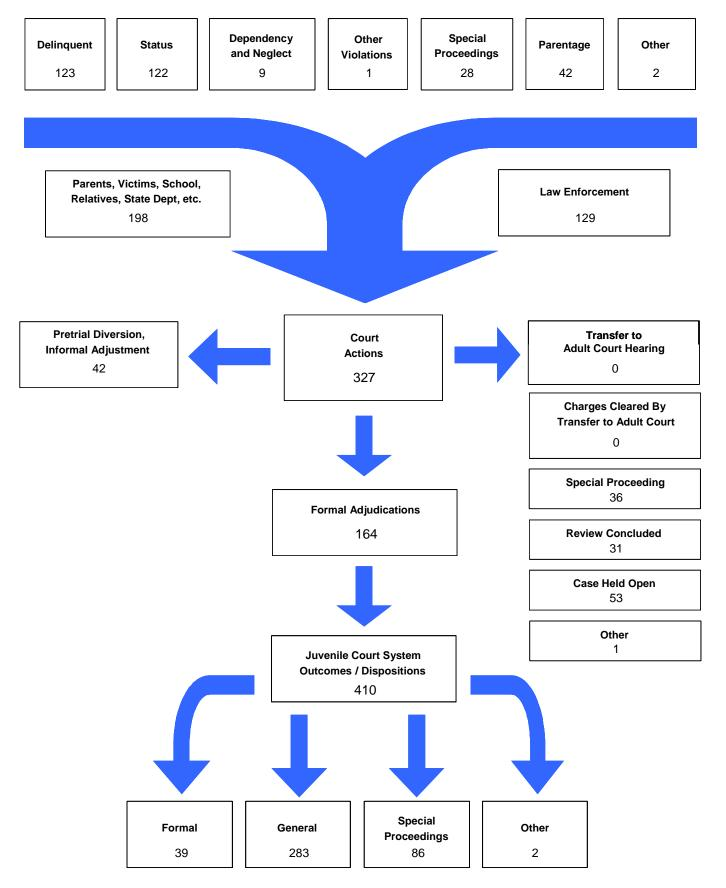
	Number
Juvenile Court Referral Process	
Chart – The Juvenile Court Referral Process	1
Chart – Delinquent, Dependent/Neglect/Abuse, and Status/Unruly Referrals	2
Chart – Referrals by Type of Offense	3
Chart – Referrals for Status/Unruly Offenses	4
Children and Referral Counts by Race and Sex	
Table – Children with Delinquent Referrals by Race and Sex	5
Table - Children with Status/Unruly Referrals by Race and Sex	5
Table – Children with Dependency/Neglect/Abuse Allegations by Race and Sex	5
Table – Referrals Delinquent Referrals by Race and Sex	6
Table – Referrals Status/Unruly Referrals by Race and Sex	6
Table – Referrals Dependency/Neglect/Abuse Allegations by Race and Sex	6
Table/Chart – Referrals by Age Group, Race and Sex	7
Table/Chart - Children Referred by Age, Race and Sex	8
Table/Chart - Children Referred by Race and Sex	9
Table/Chart – Children of Hispanic Origin by Race and Sex	10
Table – Referrals by Type of Offense, Age Group, Race and Sex	11
Living Arrangement of the Child at Time of Referral	
Table/Chart – Living Arrangement at Time of Referral by Race and Sex	12
School Status of Individual Children at Time of Referral to Juvenile Court	
Table – Last Grade Completed by Children by Race and Sex	13
Table – Children Enrolled in School	13
Table – Children Enrolled in Special Education	13
Referral Information by Race, Sex and Class of Referral/Offense	
Table/Chart – Class of Referrals by Race and Sex	14
Table - Referrals by Class and Type of Offense by Race and Sex	15
Referral Reasons by Type, Race and Sex	
Table – Referral Reasons by Type of Offense, Race and Sex	16
Table – Top 4 Referral Reasons by Sex and Race	17
Table – Top 4 Referral Reasons by Sex, Race and Type of Offense	18
Source of Referrals to the Juvenile Court	
Table – Source of Referrals by Race and Sex	19
Table – Six Most Frequent Referral Reasons by Source, Race and Sex	20
Table – Source of Referrals by Type of Offense, Race and Sex	21
Children Referred with Weapons Charges	
Table/Chart - Children Referred for Unlawful Carrying/Possession of a Weapon by Age, Race and Sex	22
Table/Chart – Children Referred for Carrying Weapons on School Property	23
ntake Actions at Referral	
Table/Chart – Intake Actions at Referral by Race and Sex	24
Table/Chart – Intake Actions of Referrals by Class of Offense, Race and Sex	25

TABLE OF CONTENTS

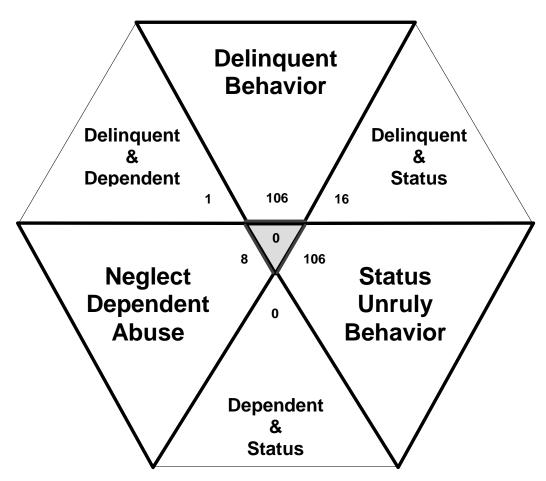
Report Numbers Listed Below are shown at the Bottom of each Report, followed by the Report Page Number

	Report Number
Detention Statistics at Referral	
Table – Detention Statistics at Referral by Individual Child by Race and Sex	26
Table – Detention Statistics at Referral by Individual Case	26
Table – Placement After Secure Detention Hearing by Individual Child by Race and Sex	27
Table – Placement After Secure Detention Hearing by Individual Case	27
Dispositional Procedures	
Table – Procedures used to Dispose or Adjust All Referrals	28
Table – Referrals Disposed by Formal Adjudicatory Proceedings	28
Table – Referrals Disposed by Other Actions	28
Formal and Informal Actions	
Table/Chart – Formal and Informal Actions by Race and Sex	29
Table – Formal and Informal Actions by Type of Offense, Race and Sex	30
Table – Formal and Informal Actions by Class of Referral, Race and Sex	31
Children Transferred to Adult Court	
Table/Chart - Children Transferred to Adult Court by Age, Race and Sex	32
Outcomes by Type of Disposition	
Table – Outcomes by Type of Disposition, Race and Sex	33
Juvenile Court Referrals Disposed County-Wide Based on Number of Referrals	
Table/Chart – Breakdown of Referrals by Court Personnel Executing the Action	34

The Juvenile Court Referral Process for CY 2008



Delinquent, Dependent/Neglect/Abuse, and Status/Unruly Referrals for CY 2008 Total = 237



The remaining referrals are for: Custody, Visitation, Paternity/Legitimation, Child Support, Special Procedures and Other Referrals

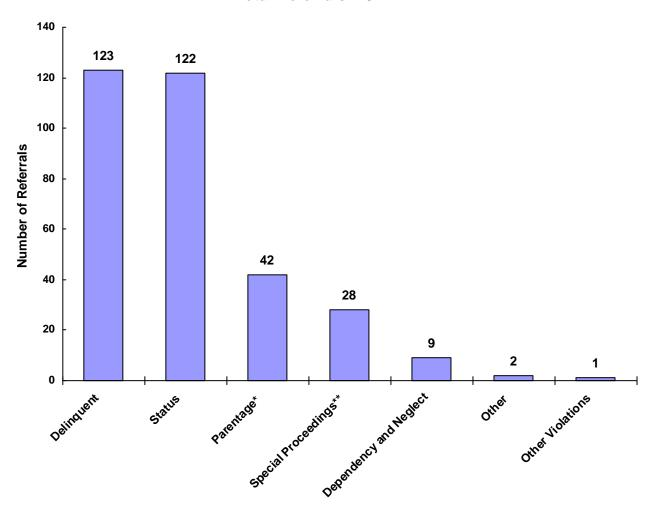
Each child may be counted in more than one category

Total number of individual children for ALL referrals disposed by juvenile courts during CY 2008 equals 173

Children can have referrals in multiple categories. The drawing above shows that in the year 2008 there were 106 referrals to Bledsoe County Juvenile Court for children with only delinquent offenses, 106 for those with only status/unruly behavior, and 8 for children with neglect, dependent or abuse referrals during the calendar year. There were 16 referrals for children that had a delinquent AND a status/unruly referral. There were 1 referrals for children with both delinquent behavior AND a neglect, dependent or abuse allegation. There were 0 referrals for children that had both a status/unruly referral AND a neglect, dependent or abuse allegation. Also, there were 0 referrals for children that had a delinquent referral, a status/unruly referral AND a neglect, dependent or abuse allegation.

Referrals by Type of Offense in CY 2008





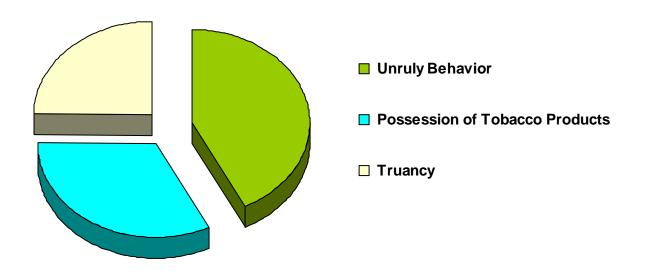
^{*} Parentage includes: Custody, Visitation, Paternity/Legitimation and Child Support

Information from the Juvenile Court represents a total of 173 children and 247 cases that were reported to the TCJFCJ.

A Status offense is an offense committed by a child that if committed by an adult, would not be considered an offense or unlawful act. An example of this is smoking when not legally an adult.

^{**}Special Proceedings include: Judicial Review, Administrative Review, Foster Care Review, Request for Medical Treatment and Consent to Marry

Referrals for Status/Unruly Offenses in CY 2008 Total Status/Unruly Referrals = 122



Referral Reason	Count	Percent
Unruly Behavior	52	42.62%
Possession of Tobacco Products	40	32.79%
Truancy	30	24.59%
Violation of Curfew	0	0.00%
Violation of a Valid Court Order	0	0.00%
Out-of-State Runaway	0	0.00%
In-State Runaway	0	0.00%
Total	122	

Children* with Delinquent Referrals by Race and Sex for CY 2008

	White	African American	Native American	Asian	Mixed Race	Unknown Race	Total
Male	31	5	0	0	1	0	37
Female	15	1	0	0	0	0	16
Unknown Sex	0	0	0	0	0	0	
Totals	46	6	0	0	1	0	53

Children* with Status/Unruly Referrals by Race and Sex for CY 2008

	White	African American	Native American	Asian	Mixed Race	Unknown Race	Total
Male	48	3	0	0	3	0	54
Female	33	0	0	0	2	0	35
Unknown Sex	0	0	0	0	0	0	
Totals	81	3	0	0	5	0	89

Children* with Dependency/Neglect/Abuse Allegations by Race and Sex for CY 2008

		African	Native		Mixed	Unknown	
	White	American	American	Asian	Race	Race	Total
Male	5	0	0	0	0	0	5
Female	3	0	0	0	0	0	3
Unknown Sex	0	0	0	0	0	0	
Totals	8	0	0	0	0	0	8

^{*} A child may be counted in more than one category

Delinquent Referrals by Race and Sex for CY 2008

	White	African American	Native American	Asian	Mixed Race	Unknown Race	Total
Male	75	12	0	0	3	0	90
Female	30	3	0	0	0	0	33
Unknown Sex	0	0	0	0	0	0	0
Totals	105	15	0	0	3	0	123

Status/Unruly Referrals by Race and Sex for CY 2008

	White	African American	Native American	Asian	Mixed Race	Unknown Race	Total
Male	55	5	0	0	4	0	64
Female	53	0	0	0	5	0	58
Unknown Sex	0	0	0	0	0	0	0
Totals	108	5	0	0	9	0	122

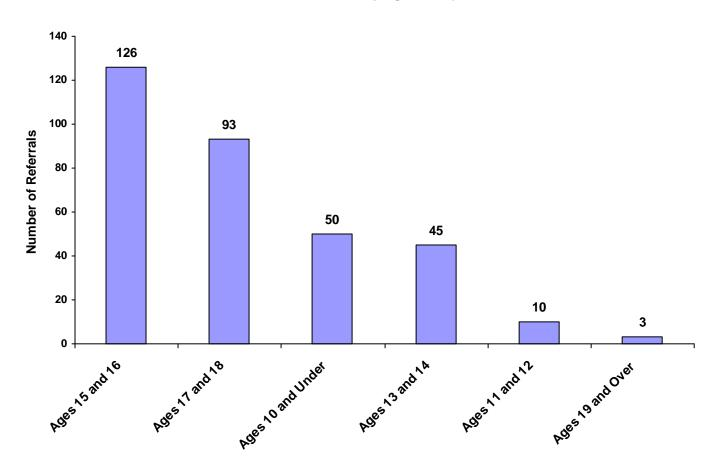
Dependency/Neglect/Abuse Allegations by Race and Sex for CY 2008

	White	African American	Native American	Asian	Mixed Race	Unknown Race	Total
Male	6	0	0	0	0	0	6
Female	3	0	0	0	0	0	3
Unknown Sex	0	0	0	0	0	0	0
Totals	9	0	0	0	0	0	9

Referrals by Age Group, Race and Sex for CY 2008

	White Male	African American Male	Other Race Male	White Female	African American Female	Other Race Female	Unknown Race or Sex	Total	% of Total Referrals
Birth through Age 10	29	1	0	16	0	4	0	50	15.29%
Ages 11 and 12	8	0	0	2	0	0	0	10	3.06%
Ages 13 and 14	21	0	0	23	0	1	0	45	13.76%
Ages 15 and 16	52	8	6	60	0	0	0	126	38.53%
Ages 17 and 18	57	10	1	22	3	0	0	93	28.44%
Ages 19 and Over	1	0	0	2	0	0	0	3	0.92%
Unknown Age	0	0	0	0	0	0	0	0	0.00%
All Age Group Totals	168	19	7	125	3	5	0	327	

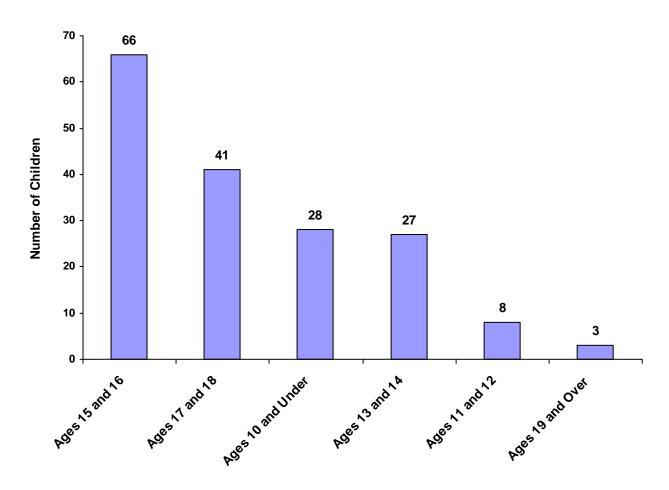
Total Referrals by Age Group



Children Referred by Age Group, Race and Sex for CY 2008

	White Male	African American Male	Other Race Male	White Female	African American Female	Other Race Female	Unknown Race or Sex	Total	% of All Children Referred
Ages 10 and Under	17	1	0	9	0	1	0	28	16.18%
Ages 11 through 12	6	0	0	2	0	0	0	8	4.62%
Ages 13 through 14	13	0	0	13	0	1	0	27	15.61%
Ages 15 through 16	33	5	2	26	0	0	0	66	38.15%
Ages 17 through 18	23	4	1	12	1	0	0	41	23.70%
Ages 19 and Over	1	0	0	2	0	0	0	3	1.73%
Total	93	10	3	64	1	2	0	173	

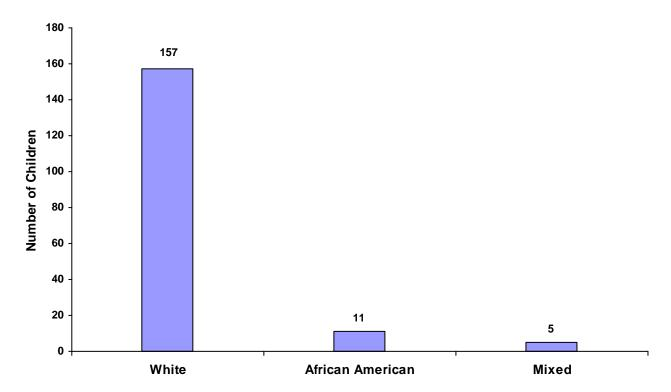
Total Children by Age Group



Children Referred by Race and Sex for CY 2008

Race		Male	Female	Unknown	Total
White		93	64	0	157
African American		10	1	0	11
Native American		0	0	0	0
Asian		0	0	0	0
Mixed		3	2	0	5
Unknown		0	0	0	0
	Total	106	67	0	173

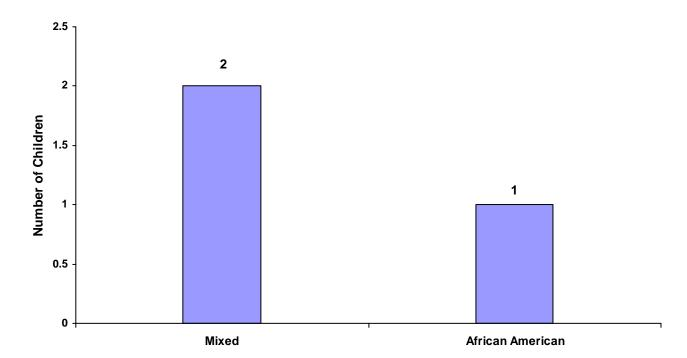
Total Children by Race



Children of Hispanic Origin by Race and Sex for CY 2008

Race	Male	Female	Unknown	Total
White	0	0	0	0
African American	1	0	0	1
Native American	0	0	0	0
Asian	0	0	0	0
Mixed	2	0	0	2
Unknown	0	0	0	0
Total	3	0	0	3

Total Children of Hispanic Origin by Race



Referrals by Type of Offense, Age Group, Race and Sex for CY 2008

		White Male	African American Male	Other Race Male	White Female	African American Female	Other Race Female	Unknown Race or Sex	Tota
Delinquent									
Ages 10 and Under		0	0	0	0	0	0	0	(
Ages 11 through 12		1	0	0	0	0	0	0	
Ages 13 through 14		9	0	0	4	0	0	0	1:
Ages 15 through 16		25	3	3	22	0	0	0	5
Ages 17 through 18		39	9	0	4	3	0	0	5
Ages 19 and Over		1	0	0	0	0	0	0	
	Total	75	12	3	30	3	0	0	12
Status									
Ages 10 and Under		6	0	0	1	0	4	0	1
Ages 11 through 12		5	0	0	1	0	0	0	
Ages 13 through 14		12	0	0	14	0	1	0	2
Ages 15 through 16		19	5	3	23	0	0	0	5
Ages 17 through 18		13	0	1	12	0	0	0	2
Ages 19 and Over		0	0	0	2	0	0	0	
	Total	55	5	4	53	0	5	0	12:
Dependency and Negle	ect								
Ages 10 and Under		5	0	0	1	0	0	0	
Ages 11 through 12		0	0	0	0	0	0	0	
Ages 13 through 14		0	0	0	0	0	0	0	
Ages 15 through 16		0	0	0	1	0	0	0	
Ages 17 through 18		1	0	0	1	0	0	0	
Ages 19 and Over		0	0	0	0	0	0	0	
	Total	6	0	0	3	0	0	0	,
Other Violations									
Ages 10 and Under		1	0	0	0	0	0	0	
Ages 11 through 12		0	0	0	0	0	0	0	
Ages 13 through 14		0	0	0	0	0	0	0	
Ages 15 through 16		0	0	0	0	0	0	0	
Ages 17 through 18		0	0	0	0	0	0	0	
Ages 19 and Over		0	0	0	0	0	0	0	
	Total	1	0	0	0	0	0	0	

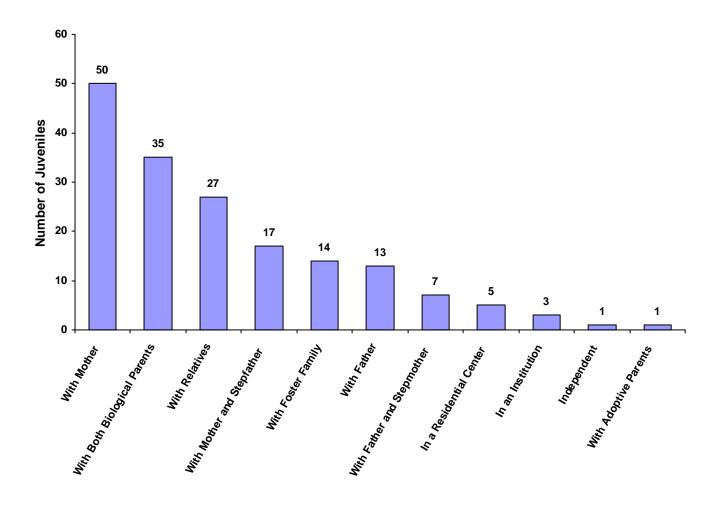
Referrals by Type of Offense, Age Group, Race and Sex for CY 2008

			. •						
		White Male	African American Male	Other Race Male	White Female	African American Female	Other Race Female	Unknown Race or Sex	Total
Special Proceedings									
Ages 10 and Under		17	1	0	14	0	0	0	32
Ages 11 through 12		2	0	0	1	0	0	0	3
Ages 13 through 14		0	0	0	4	0	0	0	4
Ages 15 through 16		8	0	0	14	0	0	0	22
Ages 17 through 18		4	1	0	4	0	0	0	9
Ages 19 and Over		0	0	0	0	0	0	0	(
	Total	31	2	0	37	0	0	0	70
Other									
Ages 10 and Under		0	0	0	0	0	0	0	C
Ages 11 through 12		0	0	0	0	0	0	0	(
Ages 13 through 14		0	0	0	1	0	0	0	1
Ages 15 through 16		0	0	0	0	0	0	0	C
Ages 17 through 18		0	0	0	1	0	0	0	1
Ages 19 and Over		0	0	0	0	0	0	0	C
	Total	0	0	0	2	0	0	0	2
	Grand Total	168	19	7	125	3	5	0	327

Living Arrangement of Juveniles by Race and Sex for CY 2008

	White Male	African American Male	Other Race Male	White Female	African American Female	Other Race Female	Unknown Race or Sex	Total	% of All Children Referred
With Both Biological Parents	19	1	0	15	0	0	0	35	20.23%
With Father and Stepmother	2	1	1	3	0	0	0	7	4.05%
With Mother and Stepfather	14	1	0	2	0	0	0	17	9.83%
With Mother	23	0	0	26	0	1	0	50	28.90%
With Father	7	2	0	4	0	0	0	13	7.51%
With Relatives	17	0	2	8	0	0	0	27	15.61%
With Adoptive Parents	0	0	0	0	0	1	0	1	0.58%
With Foster Family	9	0	0	5	0	0	0	14	8.09%
In a Group Home	0	0	0	0	0	0	0	0	0.00%
In a Residential Center	0	4	0	0	1	0	0	5	2.89%
In an Institution	2	1	0	0	0	0	0	3	1.73%
Independent	0	0	0	1	0	0	0	1	0.58%
Unknown	0	0	0	0	0	0	0	0	0.00%
Other	0	0	0	0	0	0	0	0	0.00%
Totals	93	10	3	64	1	2	0	173	

Living Arrangement of Juveniles



Last Grade Completed by Children by Race and Sex for CY 2008

	White Male	African American Male	Other Race Male	White Female	African American Female	Other Race Female	Unknown Race or Sex	Total	% of All Children Referred
Too Young for School	7	0	0	7	0	0	0	14	8.09%
Preschool	0	1	0	1	0	0	0	2	1.16%
Kindergarten	0	0	0	0	0	0	0	0	0.00%
1st Grade	0	0	0	0	0	0	0	0	0.00%
2nd Grade	4	0	0	1	0	0	0	5	2.89%
3rd Grade	2	0	0	0	0	0	0	2	1.16%
4th Grade	2	0	0	1	0	0	0	3	1.73%
5th Grade	2	0	0	0	0	0	0	2	1.16%
6th Grade	4	0	0	2	0	0	0	6	3.47%
7th Grade	6	0	0	5	0	1	0	12	6.94%
8th Grade	16	0	1	12	0	0	0	29	16.76%
9th Grade	20	2	1	16	0	1	0	40	23.12%
10th Grade	15	0	0	10	0	0	0	25	14.45%
11th Grade	8	1	1	3	0	0	0	13	7.51%
12th Grade	0	0	0	0	0	0	0	0	0.00%
Non-Graded Special Ed	2	0	0	1	0	0	0	3	1.73%
GED	3	1	0	5	0	0	0	9	5.20%
Graduated	0	0	0	0	0	0	0	0	0.00%
Never Attended School	0	0	0	0	0	0	0	0	0.00%
Unknown	2	5	0	0	1	0	0	8	4.62%
Other	0	0	0	0	0	0	0	0	0.00%
Totals	93	10	3	64	1	2	0	173	

Children Enrolled in School

	Children	% of All Children
Enrolled	150	86.71%
Not Enrolled	22	12.72%
Unknown	1	0.58%

173

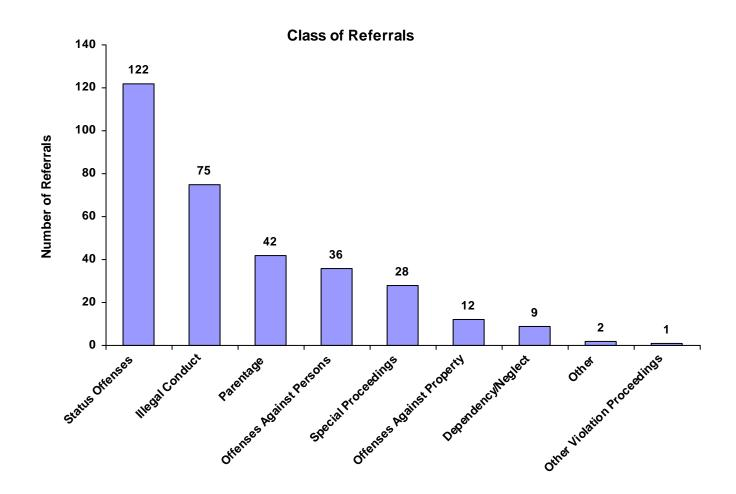
Children Enrolled in Special Education

	Children	% of All Children
Enrolled	22	12.72%
Not Enrolled	148	85.55%
Unknown	3	1.73%

173

Class of Referrals by Race and Sex for CY 2008

	White Male	African American Male	Other Race Male	White Female	African American Female	Other Race Female	Unknown Race or Sex	Total	% of Total Referrals
Offenses Against Persons	15	12	0	6	3	0	0	36	11.01%
Offenses Against Property	4	0	0	8	0	0	0	12	3.67%
Illegal Conduct	56	0	3	16	0	0	0	75	22.94%
Status Offenses	55	5	4	53	0	5	0	122	37.31%
Dependency/Neglect	6	0	0	3	0	0	0	9	2.75%
Other Violation Proceedings	1	0	0	0	0	0	0	1	0.31%
Parentage	20	2	0	20	0	0	0	42	12.84%
Special Proceedings	11	0	0	17	0	0	0	28	8.56%
Other	0	0	0	2	0	0	0	2	0.61%
Totals	168	19	7	125	3	5	0	327	



Referrals by Class and Type Of Offense by Race and Sex for CY 2008

	White Male	African American Male	Other Race Male	White Female	African American Female	Other Race Female	Unknown Race or Sex	Total
Offenses Against Persons								
Assault	12	11	0	5	3	0	0	31
Criminal Homicide	1	1	0	0	0	0	0	2
Rape of a Child	2	0	0	0	0	0	0	2
Attempted Crime Against a Person	0	0	0	1	0	0	0	1
1st Degree Murder	0	0	0	0	0	0	0	0
2nd Degree Murder	0	0	0	0	0	0	0	0
Aggravated Rape	0	0	0	0	0	0	0	0
Aggravated Vehicular Homicide	0	0	0	0	0	0	0	0
Esp. Aggravated Robbery	0	0	0	0	0	0	0	0
Esp. Aggravated Kidnapping	0	0	0	0	0	0	0	0
Aggravated Robbery	0	0	0	0	0	0	0	0
Aggravated Kidnapping	0	0	0	0	0	0	0	0
Aggravated Child Abuse / Neglect	0	0	0	0	0	0	0	0
Aggravated Sexual Battery	0	0	0	0	0	0	0	0
Rape	0	0	0	0	0	0	0	0
Voluntary Manslaughter	0	0	0	0	0	0	0	0
Vehicular Homicide	0	0	0	0	0	0	0	0
Sexual Abuse of a Child	0	0	0	0	0	0	0	0
Other Sexual Offenses	0	0	0	0	0	0	0	0
Aggravated Assault	0	0	0	0	0	0	0	0
Robbery	0	0	0	0	0	0	0	0
Criminally Negligent Homicide	0	0	0	0	0	0	0	0
Reckless Endangerment	0	0	0	0	0	0	0	0
Totals	15	12	0	6	3	0	0	36
Offenses Against Property								
Theft of Property	3	0	0	3	0	0	0	6
Vandalism	0	0	0	3	0	0	0	3
Aggravated Burglary	1	0	0	1	0	0	0	2
Burglary	0	0	0	1	0	0	0	1
Aggravated Arson	0	0	0	0	0	0	0	0
Arson	0	0	0	0	0	0	0	0
Forgery	0	0	0	0	0	0	0	0
Worthless Checks	0	0	0	0	0	0	0	0
Illegal Poss/Use of Credit/Debit Cards	0	0	0	0	0	0	0	0
Unauthorized Use of a Vehicle	0	0	0	0	0	0	0	0
Cruelty to Animals	0	0	0	0	0	0	0	0
Totals	4	0	0	8	0	0	0	12

Referrals by Class and Type Of Offense by Race and Sex for CY 2008

	White Male	African American Male	Other Race Male	White Female	African American Female	Other Race Female	Unknown Race or Sex	Total
Illegal Conduct								
Traffic	29	0	0	12	0	0	0	41
Possession of Controlled Substances	12	0	0	0	0	0	0	12
Violation of Probation	1	0	2	3	0	0	0	6
Driving Under Influence (DUI)	3	0	0	0	0	0	0	3
Possession/Consumption of Alcohol	3	0	0	0	0	0	0	3
Contempt of Court	1	0	1	1	0	0	0	3
Sale of Controlled Substances	2	0	0	0	0	0	0	2
Disorderly Conduct	2	0	0	0	0	0	0	2
Criminal Attempt	1	0	0	0	0	0	0	1
Resist Stop/Frisk/Halt/Arrest/Search	1	0	0	0	0	0	0	1
Public Intoxication	1	0	0	0	0	0	0	1
Other Drug Offenses	0	0	0	0	0	0	0	0
Carrying Weapons on School Property	0	0	0	0	0	0	0	0
Unlawful Carrying / Poss of a Weapon	0	0	0	0	0	0	0	0
Evading Arrest	0	0	0	0	0	0	0	0
Escape	0	0	0	0	0	0	0	0
Aggravated Criminal Trespass	0	0	0	0	0	0	0	0
Harassment	0	0	0	0	0	0	0	0
Failure to Appear	0	0	0	0	0	0	0	0
Filing a False Police Report	0	0	0	0	0	0	0	0
Criminal Impersonation	0	0	0	0	0	0	0	0
Criminal Trespass	0	0	0	0	0	0	0	0
Gambling	0	0	0	0	0	0	0	0
Local Ordinances	0	0	0	0	0	0	0	0
Violation of Wildlife Regulations	0	0	0	0	0	0	0	0
Violation of Aftercare	0	0	0	0	0	0	0	0
Totals	56	0	3	16	0	0	0	75
Status Offenses		_						
Unruly Behavior	27	2	3	17	0	3	0	52
Possession of Tobacco Products	20	2	0	17	0	1	0	40
Truancy	8	1	1	19	0	1	0	30
In-State Runaway	0	0	0	0	0	0	0	0
Out-of-State Runaway	0	0	0	0	0	0	0	0
Violation of a Valid Court Order	0	0	0	0	0	0	0	0
Violation of Curfew Totals	5 5	5	0 4	53	0	<u> </u>	0	122
	55		4	<u> </u>	U	<u> </u>	U	122
Dependency/Neglect								
Dependency / Neglect	5	0	0	1	0	0	0	6
Physically Abused Child	1	0	0	2	0	0	0	3
Sexually Abused Child	0	0	0	0	0	0	0	0
Termination of Parental Rights	0	0	0	0	0	0	0	0
Totals	6	0	0	3	0	0	0	9

Referrals by Class and Type Of Offense by Race and Sex for CY 2008

	White Male	African American Male	Other Race Male	White Female	African American Female	Other Race Female	Unknown Race or Sex	Total
Other Violation Proceedings								
Violation of Informal Adjustment	1	0	0	0	0	0	0	1
Violation of Pretrial Diversion	0	0	0	0	0	0	0	0
Totals	1	0	0	0	0	0	0	1
<u>Parentage</u>								
Custody	14	1	0	15	0	0	0	30
Visitation	3	0	0	2	0	0	0	5
Child Support	2	0	0	2	0	0	0	4
Paternity / Legitimation	1	1	0	1	0	0	0	3
Totals	20	2	0	20	0	0	0	42
Special Proceedings								
Judicial Review	11	0	0	12	0	0	0	23
Administrative Review	0	0	0	3	0	0	0	3
Foster Care Review	0	0	0	2	0	0	0	2
Request for Medical Treatment	0	0	0	0	0	0	0	0
Consent to Marry	0	0	0	0	0	0	0	0
Totals	11	0	0	17	0	0	0	28
<u>Other</u>								
Other	0	0	0	2	0	0	0	2
Totals	0	0	0	2	0	0	0	2
All Referral Totals	168	19	7	125	3	5	0	327

Referral Reasons by Type of Offense, Race and Sex for CY 2008

	White Male	African American Male	Other Race Male	White Female	African American Female	Other Race Female	Unknown Race or Sex	Tota
<u>Delinguent</u>								
Traffic	29	0	0	12	0	0	0	4
Assault	12	11	0	5	3	0	0	3
Possession of Controlled Substances	12	0	0	0	0	0	0	1
Theft of Property	3	0	0	3	0	0	0	
Violation of Probation	1	0	2	3	0	0	0	
Vandalism	0	0	0	3	0	0	0	
Driving Under Influence (DUI)	3	0	0	0	0	0	0	
Possession/Consumption of Alcohol	3	0	0	0	0	0	0	
Contempt of Court	1	0	1	1	0	0	0	
Criminal Homicide	1	1	0	0	0	0	0	
Rape of a Child	2	0	0	0	0	0	0	
Aggravated Burglary	1	0	0	1	0	0	0	
Sale of Controlled Substances	2	0	0	0	0	0	0	
Disorderly Conduct	2	0	0	0	0	0	0	
Attempted Crime Against a Person	0	0	0	1	0	0	0	
Burglary	0	0	0	1	0	0	0	
Criminal Attempt	1	0	0	0	0	0	0	
Resist Stop/Frisk/Halt/Arrest/Search	1	0	0	0	0	0	0	
Public Intoxication	1	0	0	0	0	0	0	
st Degree Murder	0	0	0	0	0	0	0	
2nd Degree Murder	0	0	0	0	0	0	0	
-	0	0	0	0	0	0	0	
Aggravated Rape								
Aggravated Vehicular Homicide	0	0	0	0	0	0	0	
Esp. Aggravated Robbery	0	0	0	0	0	0	0	
Esp. Aggravated Kidnapping	0	0	0	0	0	0	0	
Aggravated Robbery	0	0	0	0	0	0	0	
Aggravated Kidnapping	0	0	0	0	0	0	0	
Aggravated Child Abuse / Neglect	0	0	0	0	0	0	0	
Aggravated Sexual Battery	0	0	0	0	0	0	0	
Rape	0	0	0	0	0	0	0	
/oluntary Manslaughter	0	0	0	0	0	0	0	
/ehicular Homicide	0	0	0	0	0	0	0	
Sexual Abuse of a Child	0	0	0	0	0	0	0	
Other Sexual Offenses	0	0	0	0	0	0	0	
Aggravated Assault	0	0	0	0	0	0	0	
Robbery	0	0	0	0	0	0	0	
Criminally Negligent Homicide	0	0	0	0	0	0	0	
Reckless Endangerment	0	0	0	0	0	0	0	
Aggravated Arson	0	0	0	0	0	0	0	
Arson	0	0	0	0	0	0	0	
orgery	0	0	0	0	0	0	0	
Vorthless Checks	0	0	0	0	0	0	0	
legal Poss/Use of Credit/Debit Cards	0	0	0	0	0	0	0	
Inauthorized Use of a Vehicle	0	0	0	0	0	0	0	
Cruelty to Animals	0	0	0	0	0	0	0	
Other Drug Offenses	0	0	0	0	0	0	0	
Carrying Weapons on School Property	0	0	0	0	0	0	0	
Inlawful Carrying / Poss of a Weapon	0	0	0	0	0	0	0	
Evading Arrest	0	0	0	0	0	0	0	
Escape	0	0	0	0	0	0	0	
Aggravated Criminal Trespass	0	0	0	0	0	0	0	
Harassment	0	0	0	0	0	0	0	

Referral Reasons by Type of Offense, Race and Sex for CY 2008

			•	•					
		White Male	African American Male	Other Race Male	White Female	African American Female	Other Race Female	Unknown Race or Sex	Total
<u>Delinguent</u>									
Failure to Appear		0	0	0	0	0	0	0	C
Filing a False Police Report		0	0	0	0	0	0	0	(
Criminal Impersonation		0	0	0	0	0	0	0	
Criminal Trespass		0	0	0	0	0	0	0	·
Gambling			0	0	0		0		
Local Ordinances		0	0		0	0	0	0	
			-	0	-	0	_	0	
Violation of Wildlife Regulations		0	0	0	0	0	0	0	
Violation of Aftercare		0	0	0	0	0	0	0	
	Totals	75	12	3	30	3	0	0	12
Status									
Unruly Behavior		27	2	3	17	0	3	0	52
Possession of Tobacco Products		20	2	0	17	0	1	0	4
Truancy		8	1	1	19	0	1	0	3
In-State Runaway		0	0	0	0	0	0	0	
Out-of-State Runaway		0	0	0	0	0	0	0	
Violation of a Valid Court Order		0	0	0	0	0	0	0	
Violation of Curfew		0	0	0	0	0	0	0	
violation of ourion	Totals	55	5	4	53	0	5	0	12
		33	3	7	33	U	3	O	12.
Dependency and Neglect									
Dependency / Neglect		5	0	0	1	0	0	0	
Physically Abused Child		1	0	0	2	0	0	0	;
Sexually Abused Child		0	0	0	0	0	0	0	(
Termination of Parental Rights		0	0	0	0	0	0	0	
	Totals	6	0	0	3	0	0	0	9
Other Violations									
Violation of Informal Adjustment		4	0	0	0	0	0	0	
Violation of Pretrial Diversion		1	0	0	0	0	0	0	
Violation of Frethal Diversion			0	0	0	0	0	0	
	Totals	1	0	0	0	0	0	0	
Special Proceedings									
Custody		14	1	0	15	0	0	0	3
Judicial Review		11	0	0	12	0	0	0	2
Visitation		3	0	0	2	0	0	0	
Child Support		2	0	0	2	0	0	0	
Administrative Review		0	0	0	3	0	0	0	;
Paternity / Legitimation		1	1	0	1	0	0	0	
Foster Care Review		0	0	0	2	0	0	0	
Request for Medical Treatment		0	0	0	0	0	0	0	
Consent to Marry		0	0	0	0	0	0	0	
	Totals	31	2	0	37	0	0	0	7
	ividis	31	2	U	31	U	U	U	′
<u>Other</u>									
Other		0	0	0	2	0	0	0	
	Totals	0	0	0	2	0	0	0	2
All Referra	II Totals	168	19	7	125	3	5	0	32

Top 4 Referral Reasons by Race and Sex for CY 2008

Sex	Race	Referral Reason	Total
Male			
	White	1. Traffic	29
		2. Unruly Behavior	27
		3. Possession of Tobacco Products	20
		4. Custody	14
	African American	1. Assault	11
		2. Possession of Tobacco Products	2
		Unruly Behavior	2
		4. Criminal Homicide	1
	Other Race	Unruly Behavior	3
		2. Violation of Probation	2
		Contempt of Court	1
		4. Truancy	1
Female			
	White	1. Truancy	19
		2. Unruly Behavior	17
		Possession of Tobacco Products	17
		4. Custody	15
	African American	1. Assault	3
	Other Race	Unruly Behavior	3
		2. Possession of Tobacco Products	1
		3. Truancy	1

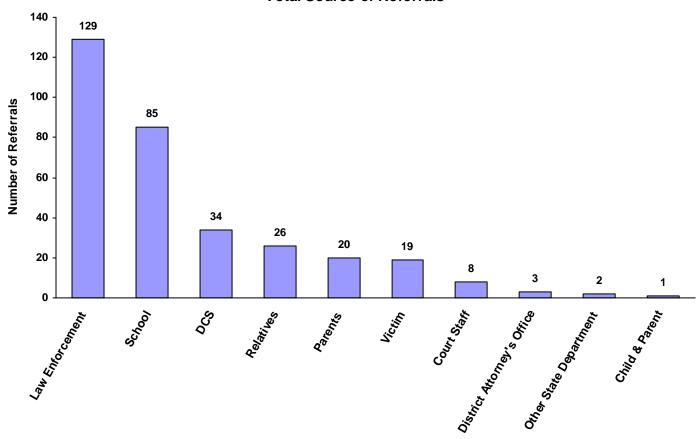
Top 4 Referral Reasons by Race and Sex and by Type of Offense for CY 2008

Sex	Race	Referral Type	Referral Reason	Tota
Male	White	Delinquent	1. Traffic	2
			Possession of Controlled Substance	es 1
			3. Assault	1
			Theft of Property	
		Status	Unruly Behavior	2
			Possession of Tobacco Products	2
			3. Truancy	
		Dependency and Neglect	 Dependency / Neglect 	
			Physically Abused Child	
		Other Violations	 Violation of Informal Adjustment 	
		Special Proceedings	1. Custody	1
			2. Judicial Review	1
			3. Visitation	
			4. Child Support	
Male	African American	Delinquent	1. Assault	1
			Criminal Homicide	
		Status	 Possession of Tobacco Products 	
			Unruly Behavior	
			3. Truancy	
		Special Proceedings	 Paternity / Legitimation 	
			2. Custody	
Male	Other Race	Delinquent	Violation of Probation	
			Contempt of Court	
		Status	Unruly Behavior	
			2. Truancy	
Famala	\\/hito	Delinguent	1. Traffic	4
Female	White	Delinquent		1
			2. Assault	
			Violation of Probation	
		Otatus	4. Vandalism	,
		Status	1. Truancy	1
			2. Unruly Behavior	1
		Denomination of Albertant	Possession of Tobacco Products Physically Abyzad Child	1
		Dependency and Neglect	Physically Abused Child Physically Abused	
		Charles Dragger diagram	Dependency / Neglect Custody	
		Special Proceedings	1. Custody	1
			2. Judicial Review	1
			Administrative Review	
		0:1	4. Visitation	
		Other	1. Other	
Female	African American	Delinquent	1. Assault	
Female	Other Race	Status	Unruly Behavior	
			Possession of Tobacco Products	
			3. Truancy	

Source of Referrals by Race and Sex for CY 2008

	White Male	African American Male	Other Race Male	White Female	African American Female	Other Race Female	Unknown Race or Sex	Total	% of Total Referrals
Law Enforcement	74	12	1	36	3	3	0	129	39.45%
Parents	10	2	0	8	0	0	0	20	6.12%
Relatives	13	0	2	11	0	0	0	26	7.95%
Self	0	0	0	0	0	0	0	0	0.00%
School	42	4	2	35	0	2	0	85	25.99%
CSA	0	0	0	0	0	0	0	0	0.00%
DCS	17	1	0	16	0	0	0	34	10.40%
Other State Department	0	0	0	2	0	0	0	2	0.61%
District Attorney's Office	1	0	0	2	0	0	0	3	0.92%
Court Staff	1	0	2	5	0	0	0	8	2.45%
Social Agency	0	0	0	0	0	0	0	0	0.00%
Other Court	0	0	0	0	0	0	0	0	0.00%
Victim	9	0	0	10	0	0	0	19	5.81%
Child & Parent	1	0	0	0	0	0	0	1	0.31%
Hospital	0	0	0	0	0	0	0	0	0.00%
Unknown	0	0	0	0	0	0	0	0	0.00%
Other	0	0	0	0	0	0	0	0	0.00%
Totals	168	19	7	125	3	5	0	327	

Total Source of Referrals



Six Most Frequent Referral Reasons by Source, Race and Sex for CY 2008

	White Male	African American Male	Other Race Male	White Female	African American Female	Other Race Female	Unknown Race or Sex	Total
Law Enforcement								
1 . Traffic	29	0	0	12	0	0	0	41
2 . Unruly Behavior	10	0	0	9	0	2	0	21
3 . Assault	2	10	0	0	3	0	0	15
4 . Possession of Tobacco Products	3	10	0	10	0	1	0	15
5 . Possession of Controlled Substances	12	0	0	0	0	0	0	12
6. Driving Under Influence (DUI)	3	0	0	0	0	0	0	3
<u>Parents</u>								
1 . Custody	4	1	0	4	0	0	0	ç
2. Visitation	2	0	0	2	0	0	0	2
3 . Paternity / Legitimation	1	1	0	1	0	0	0	;
4 . Assault	2	0	0	0	0	0	0	2
5 . Child Support	1	0	0	0	0	0	0	1
6 . Unruly Behavior	0	0	0	1	0	0	0	1
Relatives								
1 . Custody	10	0	0	11	0	0	0	2′
2 . Unruly Behavior	0	0	2	0	0	0	0	- 2
3 . Dependency / Neglect	1	0	0	0	0	0	0	
4. Violation of Informal Adjustment	1	0	0	0	0	0	0	
5. Visitation	1	0	0	0	0	0	0	1
6. NO REFERRAL SUBMITTED	0	0	0	0	0	0	0	C
<u>Self</u>								
1. NO REFERRAL SUBMITTED	0	0	0	0	0	0	0	(
<u>School</u>								
1 . Truancy	8	1	1	18	0	1	0	29
2 . Unruly Behavior	16	2	1	7	0	1	0	27
3 . Possession of Tobacco Products	17	1	0	7	0	0	0	25
4 . Vandalism	0	0	0	2	0	0	0	2
5 . Administrative Review	0	0	0	1	0	0	0	1
6 . Criminal Homicide	1	0	0	0	0	0	0	1
Community Service Agencies								
1. NO REFERRAL SUBMITTED	0	0	0	0	0	0	0	(
Department of Children's Services								
1. Judicial Review	11	0	0	12	0	0	0	23
2 . Dependency / Neglect	4	0	0	1	0	0	0	
3. Assault	1	1	0	0	0	0	0	2
4 . Foster Care Review	0	0	0	2	0	0	0	2
5 . Administrative Review	0	0	0	1	0	0	0	1
6. Violation of Probation	1	0	0	0	0	0	0	1

Six Most Frequent Referral Reasons by Source, Race and Sex for CY 2008

	White Male	African American Male	Other Race Male	White Female	African American Female	Other Race Female	Unknown Race or Sex	Total
Other State Department								
1. Other	0	0	0	2	0	0	0	2
2. NO REFERRAL SUBMITTED	0	0	0	0	0	0	0	0
District Attorney's Office								
1. Child Support	1	0	0	2	0	0	0	3
2. NO REFERRAL SUBMITTED	0	0	0	0	0	0	0	0
Court Staff								
1. Contempt of Court	1	0	1	1	0	0	0	3
2 . Violation of Probation	0	0	1	2	0	0	0	3
3 . Administrative Review	0	0	0	1	0	0	0	1
4 . Physically Abused Child	0	0	0	1	0	0	0	1
5 . NO REFERRAL SUBMITTED	0	0	0	0	0	0	0	0
Social Agency								
1. NO REFERRAL SUBMITTED	0	0	0	0	0	0	0	0
Other Court								
1 . NO REFERRAL SUBMITTED	0	0	0	0	0	0	0	0
Victim								
1 . Assault	6	0	0	5	0	0	0	11
2. Theft of Property	2	0	0	2	0	0	0	4
3 . Aggravated Burglary	0	0	0	1	0	0	0	1
4 . Attempt to Commit a Crime Against Per	0	0	0	1	0	0	0	1
5 . Burglary	0	0	0	1	0	0	0	1
6 . Unruly Behavior	1	0	0	0	0	0	0	1
Child & Parent								
1. Assault	1	0	0	0	0	0	0	1
2 . NO REFERRAL SUBMITTED	0	0	0	0	0	0	0	0
<u>Hospital</u>								
1. NO REFERRAL SUBMITTED	0	0	0	0	0	0	0	0
<u>Unknown</u>								
1. NO REFERRAL SUBMITTED	0	0	0	0	0	0	0	0
<u>Other</u>								
1 . NO REFERRAL SUBMITTED	0	0	0	0	0	0	0	0

Source of Referrals by Type of Offense, Race and Sex for CY 2008

		White Male	African American Male	Other Race Male	White Female	African American Female	Other Race Female	Unknown Race or Sex	Total
Delinquent									
Law Enforcement		60	11	1	15	3	0	0	90
Victim		8	0	0	10	0	0	0	18
Court Staff		1	0	2	3	0	0	0	6
DCS		2	1	0	0	0	0	0	3
School		1	0	0	2	0	0	0	3
Parents		2	0	0	0	0	0	0	2
Child & Parent		1	0	0	0	0	0	0	1
CSA		0	0	0	0	0	0	0	0
District Attorney's Office		0	0	0	0	0	0	0	0
Hospital		0	0	0	0	0	0	0	0
Other		0	0	0	0	0	0	0	0
Other Court		0	0	0	0	0	0	0	0
Other State Department		0	0	0	0	0	0	0	0
Relatives		0	0	0	0	0	0	0	0
Self		0	0	0	0	0	0	0	0
Social Agency		0	0	0	0	0	0	0	0
Unknown		0	0	0	0	0	0	0	0
	Totals	75	12	3	30	3	0	0	123
Status/Unruly School		44	4	2	20	0	2	0	04
Law Enforcement		41	4	2	32	0	2	0	81
Relatives		13	1	0	20	0	3	0	37
Parents		0	0	2	0	0	0	0	2
Victim		0	0	0	1	0	0	0	1
Child & Parent		1	0	0	0	0	0	0	1
Court Staff		0	0	0	0	0	0	0	0
CSA		0	0	0	0	0	0	0	0
DCS		0	0	0		0	0		0
District Attorney's Office		0	0	0	0	0	0	0	0
•		0	0	0	0	0	0	0	0
Hospital Other		0	0	0	0	0	0	0	0
Other Court		0	0	0	0	0	0	0	0
Other State Department									0
Self		0	0	0	0	0	0	0	0
Social Agency		0	0	0	0	0	0	0	0
Unknown		0	0		0	0	0	0	0
UTIKHOWIT	T-1-1-	0	0	0	0	0	0	0	0
	Totals	55	5	4	53	0	5	0	122

Source of Referrals by Type of Offense, Race and Sex for CY 2008

	White Male	African American Male	Other Race Male	White Female	African American Female	Other Race Female	Unknown Race or Sex	Total
Dependency and Neglect								
DCS	4	0	0	1	0	0	0	5
Law Enforcement	1	0	0	1	0	0	0	2
Court Staff	0	0	0	1	0	0	0	1
Relatives	1	0	0	0	0	0	0	1
Child & Parent	0	0	0	0	0	0	0	0
CSA	0	0	0	0	0	0	0	0
District Attorney's Office	0	0	0	0	0	0	0	0
Hospital	0	0	0	0	0	0	0	0
Other	0	0	0	0	0	0	0	0
Other Court	0	0	0	0	0	0	0	0
Other State Department	0	0	0	0	0	0	0	0
Parents	0	0	0	0	0	0	0	0
School	0	0	0	0	0	0	0	0
Self	0	0	0	0	0	0	0	0
Social Agency	0	0	0	0	0	0	0	0
Unknown	0	0	0	0	0	0	0	0
Victim	0	0	0	0	0	0	0	0
Totals	6	0	0	3	0	0	0	9
Other Violations Relatives	1	0	0	0	0	0	0	1
Child & Parent	0	0	0	0	0	0	0	0
Court Staff	0	0	0	0	0	0	0	0
CSA	0	0	0	0	0	0	0	0
DCS	0	0	0	0	0	0	0	0
District Attorney's Office	0	0	0	0	0	0	0	0
Hospital	0	0	0	0	0	0	0	0
Law Enforcement	0	0	0	0	0	0	0	0
Other	0	0	0	0	0	0	0	0
Other Court	0	0	0	0	0	0	0	0
Other State Department	0	0	0	0	0	0	0	0
Parents	0	0	0	0	0	0	0	0
School	0	0	0	0	0	0	0	0
Self	0	0	0	0	0	0	0	0
Social Agency	0	0	0	0	0	0	0	0
Unknown	0	0	0	0	0	0	0	0
Victim	0	0	0	0	0	0	0	0
Totals	1	0	0	0	0	0	0	1

Source of Referrals by Type of Offense, Race and Sex for CY 2008

Special Proceedings DCS Relatives Parents District Attorney's Office Court Staff		11						Sex	
Relatives Parents District Attorney's Office		11							
Parents District Attorney's Office			0	0	15	0	0	0	26
District Attorney's Office		11	0	0	11	0	0	0	22
•		8	2	0	7	0	0	0	17
Court Staff		1	0	0	2	0	0	0	3
oourt otan		0	0	0	1	0	0	0	1
School		0	0	0	1	0	0	0	•
Child & Parent		0	0	0	0	0	0	0	
CSA		0	0	0	0	0	0	0	(
Hospital		0	0	0	0	0	0	0	
Law Enforcement		0	0	0	0	0	0	0	(
Other		0	0	0	0	0	0	0	(
Other Court		0	0	0	0	0	0	0	(
Other State Department		0	0	0	0	0	0	0	(
Self		0	0	0	0	0	0	0	
Social Agency		0	0	0	0	0	0	0	(
Unknown		0	0	0	0	0	0	0	
Victim		0	0	0	0	0	0	0	
	Totals	31	2	0	37	0	0	0	7
<u>Other</u>									
		0	0	•	•	•	0	•	
Other State Department Child & Parent		0	0	0	2	0	0	0	:
		0	0	0	0	0	0	0	
Court Staff		0	0	0	0	0	0	0	
CSA DCS		0	0	0	0	0	0	0	
		0	0	0	0	0	0	0	
District Attorney's Office		0	0	0	0	0	0	0	
Hospital		0	0	0	0	0	0	0	
Law Enforcement		0	0	0	0	0	0	0	
Other Court		0	0	0	0	0	0	0	
Other Court		0	0	0	0	0	0	0	
Parents		0	0	0	0	0	0	0	
Relatives		0	0	0	0	0	0	0	
School		0	0	0	0	0	0	0	
Self		0	0	0	0	0	0	0	
Social Agency		0	0	0	0	0	0	0	
Unknown		0	0	0	0	0	0	0	
Victim		0	0	0	0	0	0	0	-
	Totals	0	0	0	2	0	0	0	
All Referral Source	- Tat-I-	168	19	7	125	3	5	0	32

Children Referred for Unlawful Carrying/Possession of a Weapon for CY 2008 Total Children = 173

	White Male	African American Male	Other Race Male	White Female	African American Female	Other Race Female	Unknown Race or Sex	Total	% of All Children Referred
Age Under 1	0	0	0	0	0	0	0	0	0.00%
Age 1	0	0	0	0	0	0	0	0	0.00%
Age 2	0	0	0	0	0	0	0	0	0.00%
Age 3	0	0	0	0	0	0	0	0	0.00%
Age 4	0	0	0	0	0	0	0	0	0.00%
Age 5	0	0	0	0	0	0	0	0	0.00%
Age 6	0	0	0	0	0	0	0	0	0.00%
Age 7	0	0	0	0	0	0	0	0	0.00%
Age 8	0	0	0	0	0	0	0	0	0.00%
Age 9	0	0	0	0	0	0	0	0	0.00%
Age 10	0	0	0	0	0	0	0	0	0.00%
Age 11	0	0	0	0	0	0	0	0	0.00%
Age 12	0	0	0	0	0	0	0	0	0.00%
Age 13	0	0	0	0	0	0	0	0	0.00%
Age 14	0	0	0	0	0	0	0	0	0.00%
Age 15	0	0	0	0	0	0	0	0	0.00%
Age 16	0	0	0	0	0	0	0	0	0.00%
Age 17	0	0	0	0	0	0	0	0	0.00%
Age 18	0	0	0	0	0	0	0	0	0.00%
Age 19 and Over	0	0	0	0	0	0	0	0	0.00%
Totals	0	0	0	0	0	0	0	0	

Total Children Referred for Unlawfully Carrying/Possessing Weapons

Children Referred for Carrying Weapons on School Property for CY 2008 Total Children = 173

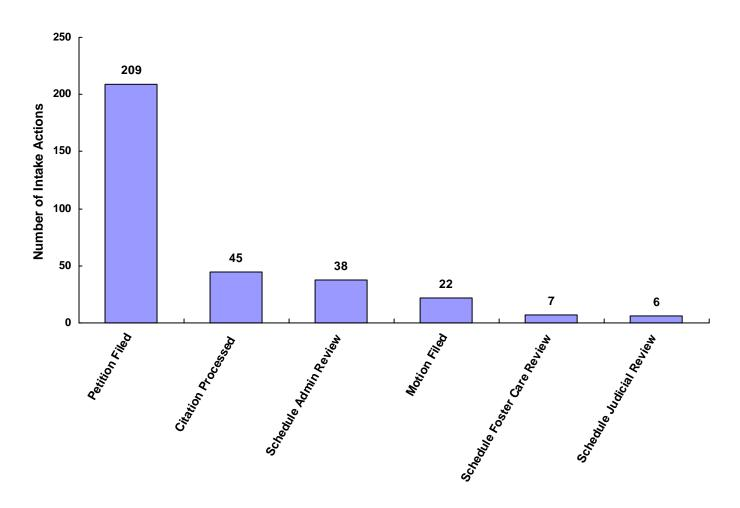
	White Male	/ tillollouii	Other Race Male	White Female	African American Female	Other Race Female	Unknown Race or Sex	Total	% of Children Referred
Age Under 1	0	0	0	0	0	0	0	0	0.00%
Age 1	0	0	0	0	0	0	0	0	0.00%
Age 2	0	0	0	0	0	0	0	0	0.00%
Age 3	0	0	0	0	0	0	0	0	0.00%
Age 4	0	0	0	0	0	0	0	0	0.00%
Age 5	0	0	0	0	0	0	0	0	0.00%
Age 6	0	0	0	0	0	0	0	0	0.00%
Age 7	0	0	0	0	0	0	0	0	0.00%
Age 8	0	0	0	0	0	0	0	0	0.00%
Age 9	0	0	0	0	0	0	0	0	0.00%
Age 10	0	0	0	0	0	0	0	0	0.00%
Age 11	0	0	0	0	0	0	0	0	0.00%
Age 12	0	0	0	0	0	0	0	0	0.00%
Age 13	0	0	0	0	0	0	0	0	0.00%
Age 14	0	0	0	0	0	0	0	0	0.00%
Age 15	0	0	0	0	0	0	0	0	0.00%
Age 16	0	0	0	0	0	0	0	0	0.00%
Age 17	0	0	0	0	0	0	0	0	0.00%
Age 18	0	0	0	0	0	0	0	0	0.00%
Age 19 and Over	0	0	0	0	0	0	0	0	0.00%
7	Totals 0	0	0	0	0	0	0	0	

Total Children Referred for Carrying Weapons on School Property

Intake Actions at Referral by Race and Sex for CY 2008

	White Male	African American Male	Other Race Male	White Female	African American Female	Other Race Female	Unknown Race or Sex	Total	% of Total Referrals
Petition Filed	95	17	6	84	3	4	0	209	63.91%
Motion Filed	9	0	0	13	0	0	0	22	6.73%
Citation Processed	33	0	0	12	0	0	0	45	13.76%
Paternity Processed Notice	0	0	0	0	0	0	0	0	0.00%
Schedule Judicial Review	3	0	0	3	0	0	0	6	1.83%
Schedule Admin Review	24	2	1	10	0	1	0	38	11.62%
Schedule Foster Care Review	4	0	0	3	0	0	0	7	2.14%
Unknown	0	0	0	0	0	0	0	0	0.00%
Does Not Apply	0	0	0	0	0	0	0	0	0.00%
Other	0	0	0	0	0	0	0	0	0.00%
Totals	168	19	7	125	3	5	0	327	

Total Intake Actions at Referral



Intake Actions of Referrals by Class of Offense, Race and Sex for CY 2008

Offenses Against Persons		Male	Male	Female	Female	Race Female	Race or Sex	Tota
Petition Filed	15	12	0	6	3	0	0	36
Motion Filed	0	0	0	0	0	0	0	(
Citation Processed	0	0	0	0	0	0	0	(
Notification of Paternity Processed	0	0	0	0	0	0	0	(
Scheduling of Judicial Review	0	0	0	0	0	0	0	
Scheduling of Administrative Review	0	0	0	0	0	0	0	(
Scheduling of Foster Care Review	0	0	0	0	0	0	0	
Unknown	0	0	0	0	0	0	0	(
Does Not Apply	0	0	0	0	0	0	0	(
Other	0	0	0	0	0	0	0	
Totals	15	12	0	6	3	0	0	3
Motion Filed Citation Processed Notification of Paternity Processed Scheduling of Judicial Review Scheduling of Administrative Review Scheduling of Foster Care Review Unknown Does Not Apply Other Totals	0 0 0 0 0 0 0 0	1						
Illegal Conduct				10				
Citation Processed	33	0	0	12	0	0	0	4
Petition Filed	23	0	3	4	0	0	0	3
Motion Filed	0	0	0	0	0	0	0	
Notification of Paternity Processed	0	0	0	0	0	0	0	
Scheduling of Judicial Review	0	0	0	0	0	0	0	
Scheduling of Administrative Review	0	0	0	0	0	0	0	
Scheduling of Foster Care Review	0	0	0	0	0	0	0	
Unknown Does Not Apply	0	0	0	0	0	0	0	
LINDS MOT ANNIV	0	0	0	0	0	0	0	
Other	0	0	0	0	0	0	0	

Intake Actions of Referrals by Class of Offense, Race and Sex for CY 2008

	White Male	African American Male	Other Race Male	White Female	African American Female	Other Race Female	Unknown Race or Sex	Total
Status Offenses								
Petition Filed	31	3	3	45	0	4	0	86
Scheduling of Administrative Review	24	2	1	8	0	1	0	36
Motion Filed	0	0	0	0	0	0	0	C
Citation Processed	0	0	0	0	0	0	0	C
Notification of Paternity Processed	0	0	0	0	0	0	0	(
Scheduling of Judicial Review	0	0	0	0	0	0	0	(
Scheduling of Foster Care Review	0	0	0	0	0	0	0	(
Unknown	0	0	0	0	0	0	0	(
Does Not Apply	0	0	0	0	0	0	0	(
Other	0	0	0	0	0	0	0	(
Totals	55	5	4	53	0	5	0	122
Dependency/Neglect Petition Filed	6	0	0	3	0	0	0	9
Motion Filed	0	0	0	0	0	0	0	(
Citation Processed	0	0	0	0	0	0	0	(
Notification of Paternity Processed	0	0	0	0	0	0	0	(
Scheduling of Judicial Review	0	0	0	0	0	0	0	(
Scheduling of Administrative Review	0	0	0	0	0	0	0	(
Scheduling of Foster Care Review	0	0	0	0	0	0	0	
Unknown	0	0	0	0	0	0	0	(
Does Not Apply	0	0	0	0	0	0	0	(
Other	0	0	0	0	0	0	0	(
Totals	6	0	0	3	0	0	0	Ç
Other Violation Proceedings Petition Filed	1	0	0	0	0	0	0	
Motion Filed	0	0	0	0	0	0	0	(
Citation Processed	0	0	0	0	0	0	0	,
Notification of Paternity Processed	0	0	0	0	0	0	0	
Scheduling of Judicial Review	0	0	0	0	0	0	0	(
Scheduling of Administrative Review	0	0	0	0	0	0	0	
Scheduling of Foster Care Review	0	0	0	0	0	0	0	(
Unknown	0	0	0	0	0	0	0	
Does Not Apply	0	0	0	0	0	0	0	,
Other	0	0	0	0	0	0	0	
Totals	1	0	0	0	0	0	0	

Intake Actions of Referrals by Class of Offense, Race and Sex for CY 2008

	White Male	African American Male	Other Race Male	White Female	African American Female	Other Race Female	Unknown Race or Sex	Total
<u>Parentage</u>								
Petition Filed	14	2	0	16	0	0	0	32
Motion Filed	6	0	0	4	0	0	0	10
Citation Processed	0	0	0	0	0	0	0	0
Notification of Paternity Processed	0	0	0	0	0	0	0	0
Scheduling of Judicial Review	0	0	0	0	0	0	0	0
Scheduling of Administrative Review	0	0	0	0	0	0	0	0
Scheduling of Foster Care Review	0	0	0	0	0	0	0	0
Unknown	0	0	0	0	0	0	0	0
Does Not Apply	0	0	0	0	0	0	0	0
Other	0	0	0	0	0	0	0	0
Totals	20	2	0	20	0	0	0	42
Special Proceedings Motion Filed	2	0	0	9	0	0	0	12
Scheduling of Foster Care Review	3 4	0	0	3	0	0	0	7
Scheduling of Judicial Review	3	0	0	3	0	0	0	6
Scheduling of Administrative Review	0	0	0	2	0	0	0	2
Petition Filed	1	0	0	0	0	0	0	1
Citation Processed	0	0	0	0	0	0	0	0
Notification of Paternity Processed	0	0	0	0	0	0	0	0
Unknown	0	0	0	0	0	0	0	0
Does Not Apply	0	0	0	0	0	0	0	0
Other	0	0	0	0	0	0	0	0
Totals	11	0	0	17	0	0	0	28
Other College	•							
Petition Filed	0	0	0	2	0	0	0	2
Motion Filed	0	0	0	0	0	0	0	0
Citation Processed	0	0	0	0	0	0	0	0
Notification of Paternity Processed	0	0	0	0	0	0	U	0
Scheduling of Judicial Review Scheduling of Administrative Review	0	0	0	0	0	0	0	0
Scheduling of Foster Care Review	0	0	0	0	0	0	0	0
Unknown	0	0	0	0	0	0	0	0
Does Not Apply	0	0	0		0	0	0	0
Other	0	0	0	0	0	0	0	0
	0	0	0	2	0	0	0	2
Totals	-							

Detention Statistics at Referral by Individual Child by Race and Sex for CY 2008

	White Male	African American Male	Other Race Male	White Female	African American Female	Other Race Female	Unknown Race or Sex	Total	% of Total Children
Does Not Apply	87	5	2	61	0	2	0	157	90.75%
Juvenile Detention Facility	5	5	1	2	1	0	0	14	8.09%
Non-Secure Placement	1	0	0	0	0	0	0	1	0.58%
Psychiatric Hospital	0	0	0	1	0	0	0	1	0.58%
Jail - Complete Separation	0	0	0	0	0	0	0	0	0.00%
Jail - Partial Separation	0	0	0	0	0	0	0	0	0.00%
Jail - No Separation	0	0	0	0	0	0	0	0	0.00%
Unknown	0	0	0	0	0	0	0	0	0.00%
Other	0	0	0	0	0	0	0	0	0.00%
Totals	93	10	3	64	1	2	0	173	

Detention Statistics at Referral by Individual Case for CY 2008

	Cases	% of Total Cases
Does Not Apply	220	89.07%
Juvenile Detention Facility	22	8.91%
Non-Secure Placement	4	1.62%
Psychiatric Hospital	1	0.41%
Jail - Complete Separation	0	0.00%
Jail - Partial Separation	0	0.00%
Jail - No Separation	0	0.00%
Unknown	0	0.00%
Other	0	0.00%
	247	100.00%

Detention Statistics above are reported separately by Child and by Case. One child may have multiple cases.

Does Not Apply: Refers to cases not eligible for detention due to the type of Referral or the decision not to detain.

Placement after Secure Detention Hearing by Individual Child by Race and Sex for CY 2008

	White Male	African American Male	Other Race Male	White Female	African American Female	Other Race Female	Unknown Race or Sex	Total	% of Total Children
Does Not Apply	87	5	2	62	0	2	0	158	91.33%
Returned to Prior Living Arr	4	0	0	2	0	0	0	6	3.47%
Shelter / Group Home	0	4	0	0	1	0	0	5	2.89%
Juvenile Detention Facility	1	1	0	0	0	0	0	2	1.16%
Foster Family Home	1	0	1	0	0	0	0	2	1.16%
Jail	0	0	0	0	0	0	0	0	0.00%
Psychiatric Hospital	0	0	0	0	0	0	0	0	0.00%
Unknown	0	0	0	0	0	0	0	0	0.00%
Other	0	0	0	0	0	0	0	0	0.00%
Totals	93	10	3	64	1	2	0	173	

Placement after Secure Detention Hearing by Individual Case for CY 2008

	Cases	% of Total Cases
Does Not Apply	221	89.47%
Returned to Prior Living Arrangement	13	5.26%
Shelter / Group Home	5	2.02%
Foster Family Home	4	1.62%
Juvenile Detention Facility	3	1.22%
Unknown	1	0.41%
Jail	0	0.00%
Psychiatric Hospital	0	0.00%
Other	0	0.00%
	247	100.00%

Detention Statistics above are reported separately by Child and by Case. One child may have multiple cases.

Does Not Apply: Refers to cases not eligible for detention due to the type of Referral or the decision not to detain.

Dispositional Procedures for CY 2008

Procedures used to Dispose or Adjust all Referrals

	Number	% of All Referrals
Formally Adjudicated	164	50.15%
Informally Adjusted	36	11.01%
Transfer to Adult Court Hearings and Charges Cleared	0	0.00%
Otherwise Handled	127	38.84%
	327	100.00%

Referrals Disposed by Formal Adjudicatory Proceedings

	Number	% of All Referrals
Dismissed	103	31.50%
Retired / Nolle Prosequi	0	0.00%
Complaint Substantiated Delinquent	37	11.31%
Complaint Substantiated Status Offender	19	5.81%
Complaint Substantiated Dependent/Neglect	5	1.53%
Complaint Substantiated Abused	0	0.00%
Complaint Substantiated Mentally III	0	0.00%
	164	50.15%

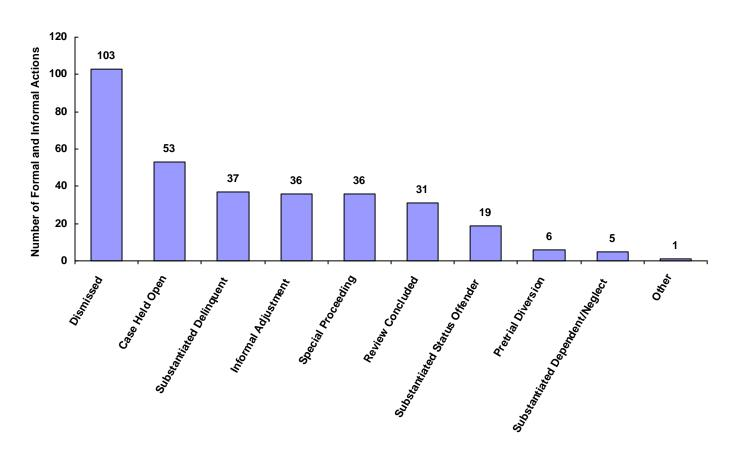
Referrals Disposed by Other Actions

	Number	% of All Referrals
Informal Adjustment	36	11.01%
Transfer to Adult Court Hearing	0	0.00%
Charges Cleared by Transfer to Adult Court	0	0.00%
Pretrial Diversion	6	1.83%
Special Proceeding	36	11.01%
Review Concluded	31	9.48%
Case Held Open	53	16.21%
Other	1	0.31%
Unknown	0	0.00%
	163	49.85%

Formal and Informal Actions by Race and Sex for CY 2008

	White Male	African American Male	Other Race Male	White Female	African American Female	Other Race Female	Unknown Race or Sex	Total	% of Total Referrals
Dismissed	50	3	0	48	0	2	0	103	31.50%
Retired / Nolle Prosequi	0	0	0	0	0	0	0	0	0.00%
Substantiated Delinquent	15	12	2	5	3	0	0	37	11.31%
Substantiated Status Offender	3	0	2	12	0	2	0	19	5.81%
Substantiated Dependent/Neglect	4	0	0	1	0	0	0	5	1.53%
Substantiated Abused	0	0	0	0	0	0	0	0	0.00%
Substantiated Mentally III	0	0	0	0	0	0	0	0	0.00%
Informal Adjustment	24	2	1	8	0	1	0	36	11.01%
Pretrial Diversion	4	0	0	2	0	0	0	6	1.83%
Transfer to Adult Court Hearing	0	0	0	0	0	0	0	0	0.00%
Cleared by Transfer to Adult Court	0	0	0	0	0	0	0	0	0.00%
Special Proceeding	14	2	0	20	0	0	0	36	11.01%
Review Concluded	15	0	0	16	0	0	0	31	9.48%
Case Held Open	39	0	2	12	0	0	0	53	16.21%
Unknown	0	0	0	0	0	0	0	0	0.00%
Other	0	0	0	1	0	0	0	1	0.31%
Totals	168	19	7	125	3	5	0	327	

Total Formal and Informal Actions



Formal and Informal Actions by Type of Offense, Race and Sex for CY 2008

	White Male	African American Male	Other Race Male	White Female	African American Female	Other Race Female	Unknown Race or Sex	Total
<u>Delinquent</u>								
Dismissed	29	0	0	17	0	0	0	46
Complaint Substantiated Delinquent	15	12	2	5	3	0	0	37
Case Held Open	24	0	1	5	0	0	0	30
Pretrial Diversion	4	0	0	2	0	0	0	6
Review Concluded	3	0	0	0	0	0	0	3
Complaint Substantiated Status Offender	0	0	0	1	0	0	0	1
Retired / Nolle Prosequi	0	0	0	0	0	0	0	0
Complaint Substantiated Dependent/Neglect	0	0	0	0	0	0	0	0
Complaint Substantiated Abused	0	0	0	0	0	0	0	0
Complaint Substantiated Mentally III	0	0	0	0	0	0	0	0
Informal Adjustment	0	0	0	0	0	0	0	0
Transfer to Adult Court Hearing	0	0	0	0	0	0	0	0
Charges Cleared by Transfer to Adult Court	0	0	0	0	0	0	0	0
Special Proceeding	0	0	0	0	0	0	0	0
Unknown	0	0	0	0	0	0	0	0
Other	0	0	0	0	0	0	0	0
Totals	75	12	3	30	3	0	0	123
		·-						
<u>Status</u>								
Dismissed	18	3	0	28	0	2	0	51
Informal Adjustment	24	2	1	8	0	1	0	36
Complaint Substantiated Status Offender	3	0	2	11	0	2	0	18
Case Held Open	10	0	1	5	0	0	0	16
Other	0	0	0	1	0	0	0	1
Retired / Nolle Prosequi	0	0	0	0	0	0	0	0
Complaint Substantiated Delinquent	0	0	0	0	0	0	0	0
Complaint Substantiated Dependent/Neglect	0	0	0	0	0	0	0	0
Complaint Substantiated Abused	0	0	0	0	0	0	0	0
Complaint Substantiated Mentally III	0	0	0	0	0	0	0	0
Pretrial Diversion	0	0	0	0	0	0	0	0
Transfer to Adult Court Hearing	0	0	0	0	0	0	0	0
Charges Cleared by Transfer to Adult Court	0	0	0	0	0	0	0	0
Special Proceeding	0	0	0	0	0	0	0	0
Review Concluded	0	0	0	0	0	0	0	0
Unknown	0	0	0	0	0	0	0	0
Totals	55	5	4	53	0	5	0	122

Formal and Informal Actions by Type of Offense, Race and Sex for CY 2008

	White Male	African American Male	Other Race Male	White Female	African American Female	Other Race Female	Unknown Race or Sex	Total
Dependency and Neglect								
Complaint Substantiated Dependent/Neglect	3	0	0	1	0	0	0	4
Dismissed	2	0	0	1	0	0	0	3
Special Proceeding	1	0	0	0	0	0	0	1
Case Held Open	0	0	0	1	0	0	0	1
Retired / Nolle Prosequi	0	0	0	0	0	0	0	0
Complaint Substantiated Delinquent	0	0	0	0	0	0	0	0
Complaint Substantiated Status Offender	0	0	0	0	0	0	0	0
Complaint Substantiated Abused	0	0	0	0	0	0	0	0
Complaint Substantiated Mentally III	0	0	0	0	0	0	0	0
Informal Adjustment	0	0	0	0	0	0	0	0
Pretrial Diversion	0	0	0	0	0	0	0	0
Transfer to Adult Court Hearing	0	0	0	0	0	0	0	0
Charges Cleared by Transfer to Adult Court	0	0	0	0	0	0	0	0
Review Concluded	0	0	0	0	0	0	0	0
Unknown	0	0	0	0	0	0	0	0
Other	0	0	0	0	0	0	0	0
Totals	6	0	0	3	0	0	0	
Totals	•	U	U	<u> </u>	U	U	U	9
Other Violations								
Special Proceeding	1	0	0	0	0	0	0	1
Dismissed	0	0	0	0	0	0	0	0
Retired / Nolle Prosequi	0	0	0	0	0	0	0	0
Complaint Substantiated Delinquent	0	0	0	0	0	0	0	0
Complaint Substantiated Status Offender	0	0	0	0	0	0	0	0
Complaint Substantiated States Sherider Complaint Substantiated Dependent/Neglect	0	0	0	0	0	0	0	0
Complaint Substantiated Abused	0	0	0	0	0	0	0	0
Complaint Substantiated Mentally III	0	0	0	0	0	0	0	0
Informal Adjustment	0	0	0	0	0	0	0	0
Pretrial Diversion	0	0	0	0	0	0	0	0
Transfer to Adult Court Hearing	0	0	0	0	0	0	0	0
Charges Cleared by Transfer to Adult Court	0	0	0	0	0	0	0	0
Review Concluded	0	0	0	0	0	0	0	0
Case Held Open	0	0	0	0	0	0	0	0
Unknown	0	0	0	0	0	0	0	0
Other	0	0	0	0	0	0	0	0
Totals	1	0	0	0	0	0	0	1

Formal and Informal Actions by Type of Offense, Race and Sex for CY 2008

	White Male	African American Male	Other Race Male	White Female	African American Female	Other Race Female	Unknown Race or Sex	Total
Special Proceedings								
Special Proceeding	12	2	0	18	0	0	0	32
Review Concluded	12	0	0	16	0	0	0	28
Case Held Open	5	0	0	1	0	0	0	6
Dismissed	1	0	0	2	0	0	0	3
Complaint Substantiated Dependent/Neglect	1	0	0	0	0	0	0	1
Retired / Nolle Prosequi	0	0	0	0	0	0	0	0
Complaint Substantiated Delinquent	0	0	0	0	0	0	0	0
Complaint Substantiated Status Offender	0	0	0	0	0	0	0	0
Complaint Substantiated Abused	0	0	0	0	0	0	0	0
Complaint Substantiated Mentally III	0	0	0	0	0	0	0	0
Informal Adjustment	0	0	0	0	0	0	0	0
Pretrial Diversion	0	0	0	0	0	0	0	0
Transfer to Adult Court Hearing	0	0	0	0	0	0	0	0
Charges Cleared by Transfer to Adult Court	0	0	0	0	0	0	0	0
Unknown	0	0	0	0	0	0	0	0
Other	0	0	0	0	0	0	0	0
Totals	31	2	0	37	0	0	0	70
Other Special Proceeding	0	0	0	2	0	0	0	2
Dismissed	0	0	0	0	0	0	0	0
Retired / Nolle Prosequi	0	0	0	0	0	0	0	0
Complaint Substantiated Delinquent	0	0	0	0	0	0	0	0
Complaint Substantiated Status Offender	0	0	0	0	0	0	0	0
Complaint Substantiated Dependent/Neglect	0	0	0	0	0	0	0	0
Complaint Substantiated Abused	0	0	0	0	0	0	0	0
Complaint Substantiated Mentally III	0	0	0	0	0	0	0	0
Informal Adjustment	0	0	0	0	0	0	0	0
Pretrial Diversion	0	0	0	0	0	0	0	0
Transfer to Adult Court Hearing	0	0	0	0	0	0	0	0
		^	0	0	0	0	0	0
Charges Cleared by Transfer to Adult Court	0	0						0
Charges Cleared by Transfer to Adult Court Review Concluded	0	0	0	0	0	0	0	
Charges Cleared by Transfer to Adult Court Review Concluded Case Held Open	0 0	0 0	0 0	0	0	0	0	0
Charges Cleared by Transfer to Adult Court Review Concluded Case Held Open Unknown	0 0 0	0 0 0	0 0 0	0	0	0 0	0	0 0
Charges Cleared by Transfer to Adult Court Review Concluded Case Held Open Unknown	0 0	0 0	0 0	0	0	0	0	0
Charges Cleared by Transfer to Adult Court Review Concluded	0 0 0	0 0 0	0 0 0	0	0	0 0	0	

	White Male	African American Male	Other Race Male	White Female	African American Female	Other Race Female	Unknown Race or Sex	Total
Offenses Against Persons								
Complaint Substantiated Delinquent	5	12	0	1	3	0	0	21
Dismissed	5	0	0	5	0	0	0	10
Case Held Open	4	0	0	0	0	0	0	4
Review Concluded	1	0	0	0	0	0	0	1
Retired / Nolle Prosequi	0	0	0	0	0	0	0	0
Complaint Substantiated Status Offender	0	0	0	0	0	0	0	0
Complaint Substantiated Dependent/Neglect	0	0	0	0	0	0	0	0
Complaint Substantiated Abused	0	0	0	0	0	0	0	0
Complaint Substantiated Mentally III	0	0	0	0	0	0	0	0
Informal Adjustment	0	0	0	0	0	0	0	0
Pretrial Diversion	0	0	0	0	0	0	0	0
Transfer to Adult Court Hearing	0	0	0	0	0	0	0	0
Charges Cleared by Transfer to Adult Court	0	0	0	0	0	0	0	0
Special Proceeding	0	0	0	0	0	0	0	0
Unknown	0	0	0	0	0	0	0	0
Other	0	0	0	0	0	0	0	0
Totals	15	12	0	6	3	0	0	36
Offenses Against Property Case Held Open	2							
Dismissed		0	0	3	0	0	0	
'	1	0	0	3	0	0	0	4
Dismissed Pretrial Diversion		0 0	0 0	3 2	0 0	0		2
Dismissed Pretrial Diversion Complaint Substantiated Delinquent	1 0	0	0 0 0	3 2 0	0	0 0 0	0 0	4 2 1
Dismissed Pretrial Diversion Complaint Substantiated Delinquent Retired / Nolle Prosequi	1 0 1	0 0 0	0 0 0 0	3 2 0 0	0 0 0 0	0	0 0 0	4 2 1 0
Dismissed Pretrial Diversion Complaint Substantiated Delinquent Retired / Nolle Prosequi Complaint Substantiated Status Offender	1 0 1 0	0 0 0	0 0 0	3 2 0	0 0 0 0	0 0 0 0	0 0 0 0	4 2 1 0 0
Dismissed Pretrial Diversion	1 0 1 0	0 0 0 0	0 0 0 0	3 2 0 0	0 0 0 0	0 0 0 0	0 0 0 0	4 2 1 0 0
Dismissed Pretrial Diversion Complaint Substantiated Delinquent Retired / Nolle Prosequi Complaint Substantiated Status Offender Complaint Substantiated Dependent/Neglect Complaint Substantiated Abused	1 0 1 0 0	0 0 0 0 0	0 0 0 0 0	3 2 0 0 0 0	0 0 0 0 0	0 0 0 0 0	0 0 0 0 0	4 2 1 0 0 0
Dismissed Pretrial Diversion Complaint Substantiated Delinquent Retired / Nolle Prosequi Complaint Substantiated Status Offender Complaint Substantiated Dependent/Neglect Complaint Substantiated Abused Complaint Substantiated Mentally III	1 0 1 0 0 0	0 0 0 0 0 0	0 0 0 0 0	3 2 0 0 0 0	0 0 0 0 0 0	0 0 0 0 0 0	0 0 0 0 0 0	4 2 1 0 0 0
Dismissed Pretrial Diversion Complaint Substantiated Delinquent Retired / Nolle Prosequi Complaint Substantiated Status Offender Complaint Substantiated Dependent/Neglect Complaint Substantiated Abused Complaint Substantiated Mentally III Informal Adjustment	1 0 1 0 0 0 0	0 0 0 0 0 0 0	0 0 0 0 0 0	3 2 0 0 0 0 0 0	0 0 0 0 0 0 0	0 0 0 0 0 0	0 0 0 0 0 0	4 2 1 0 0 0 0 0
Dismissed Pretrial Diversion Complaint Substantiated Delinquent Retired / Nolle Prosequi Complaint Substantiated Status Offender Complaint Substantiated Dependent/Neglect	1 0 1 0 0 0 0 0	0 0 0 0 0 0 0	0 0 0 0 0 0 0	3 2 0 0 0 0 0 0 0	0 0 0 0 0 0 0 0	0 0 0 0 0 0 0	0 0 0 0 0 0 0	4 2 1 0 0 0 0 0
Dismissed Pretrial Diversion Complaint Substantiated Delinquent Retired / Nolle Prosequi Complaint Substantiated Status Offender Complaint Substantiated Dependent/Neglect Complaint Substantiated Abused Complaint Substantiated Mentally III Informal Adjustment Transfer to Adult Court Hearing Charges Cleared by Transfer to Adult Court	1 0 1 0 0 0 0 0 0	0 0 0 0 0 0 0	0 0 0 0 0 0 0 0	3 2 0 0 0 0 0 0 0	0 0 0 0 0 0 0 0	0 0 0 0 0 0 0 0	0 0 0 0 0 0 0	44 22 11 00 00 00 00 00 00
Dismissed Pretrial Diversion Complaint Substantiated Delinquent Retired / Nolle Prosequi Complaint Substantiated Status Offender Complaint Substantiated Dependent/Neglect Complaint Substantiated Abused Complaint Substantiated Mentally III Informal Adjustment Transfer to Adult Court Hearing Charges Cleared by Transfer to Adult Court Special Proceeding	1 0 1 0 0 0 0 0 0 0	0 0 0 0 0 0 0 0	0 0 0 0 0 0 0 0	3 2 0 0 0 0 0 0 0 0	0 0 0 0 0 0 0 0	0 0 0 0 0 0 0 0	0 0 0 0 0 0 0 0	4 2 1 0 0 0 0 0 0 0 0 0 0 0 0 0 0 0 0 0 0
Dismissed Pretrial Diversion Complaint Substantiated Delinquent Retired / Nolle Prosequi Complaint Substantiated Status Offender Complaint Substantiated Dependent/Neglect Complaint Substantiated Abused Complaint Substantiated Mentally III Informal Adjustment Transfer to Adult Court Hearing	1 0 1 0 0 0 0 0 0 0	0 0 0 0 0 0 0 0	0 0 0 0 0 0 0 0 0	3 2 0 0 0 0 0 0 0 0 0	0 0 0 0 0 0 0 0 0	0 0 0 0 0 0 0 0 0	0 0 0 0 0 0 0 0 0	5 4 2 1 0 0 0 0 0 0 0 0 0 0 0 0 0 0 0 0 0 0
Dismissed Pretrial Diversion Complaint Substantiated Delinquent Retired / Nolle Prosequi Complaint Substantiated Status Offender Complaint Substantiated Dependent/Neglect Complaint Substantiated Abused Complaint Substantiated Mentally III Informal Adjustment Transfer to Adult Court Hearing Charges Cleared by Transfer to Adult Court Special Proceeding Review Concluded	1 0 1 0 0 0 0 0 0 0 0	0 0 0 0 0 0 0 0 0	0 0 0 0 0 0 0 0 0	3 2 0 0 0 0 0 0 0 0 0 0	0 0 0 0 0 0 0 0 0 0	0 0 0 0 0 0 0 0 0	0 0 0 0 0 0 0 0 0	4 2 1 0 0 0 0 0 0 0 0 0 0 0 0 0 0 0 0 0 0

	White Male	African American Male	Other Race Male	White Female	African American Female	Other Race Female	Unknown Race or Sex	Total
Illegal Conduct								
Dismissed	23	0	0	9	0	0	0	32
Case Held Open	18	0	1	2	0	0	0	21
Complaint Substantiated Delinquent	9	0	2	4	0	0	0	15
Pretrial Diversion	4	0	0	0	0	0	0	4
Review Concluded	2	0	0	0	0	0	0	2
Complaint Substantiated Status Offender	0	0	0	1	0	0	0	1
Retired / Nolle Prosequi	0	0	0	0	0	0	0	0
Complaint Substantiated Dependent/Neglect	0	0	0	0	0	0	0	0
Complaint Substantiated Abused	0	0	0	0	0	0	0	0
Complaint Substantiated Mentally III	0	0	0	0	0	0	0	0
Informal Adjustment	0	0	0	0	0	0	0	0
Transfer to Adult Court Hearing	0	0	0	0	0	0	0	0
Charges Cleared by Transfer to Adult Court	0	0	0	0	0	0	0	0
Special Proceeding	0	0	0	0	0	0	0	0
Unknown	0	0	0	0	0	0	0	0
Other	0	0	0	0	0	0	0	0
Totals	56	0	3	16	0	0	0	75
Status Offenses Dismissed Informal Adjustment	18 24	3	0	28 8	0	2 1	0	51 36
Complaint Substantiated Status Offender	3	0	2	11	0	2	0	18
Case Held Open	10	0	1	5	0	0	0	16
Other	0	0	0	1	0	0	0	1
		· ·	U		0	0	0	•
Retired / Nolle Prosequi	0	0	0	Ω				0
Retired / Nolle Prosequi Complaint Substantiated Delinquent	0	0	0	0				
Complaint Substantiated Delinquent	0	0	0	0	0	0	0	0
Complaint Substantiated Delinquent Complaint Substantiated Dependent/Neglect	0	0 0	0 0	0	0 0	0	0	0
Complaint Substantiated Delinquent Complaint Substantiated Dependent/Neglect Complaint Substantiated Abused	0 0 0	0 0 0	0 0 0	0 0 0	0 0 0	0 0 0	0 0	0
Complaint Substantiated Delinquent Complaint Substantiated Dependent/Neglect Complaint Substantiated Abused	0 0 0 0	0 0 0 0	0 0 0 0	0 0 0 0	0 0 0 0	0 0 0 0	0 0 0 0	0 0 0
Complaint Substantiated Delinquent Complaint Substantiated Dependent/Neglect Complaint Substantiated Abused Complaint Substantiated Mentally III Pretrial Diversion	0 0 0	0 0 0 0	0 0 0 0	0 0 0 0	0 0 0 0	0 0 0 0	0 0 0 0	0 0 0
Complaint Substantiated Delinquent Complaint Substantiated Dependent/Neglect Complaint Substantiated Abused Complaint Substantiated Mentally III Pretrial Diversion Transfer to Adult Court Hearing	0 0 0 0 0	0 0 0 0 0	0 0 0 0 0	0 0 0 0 0	0 0 0 0 0	0 0 0 0 0	0 0 0 0 0	000000000000000000000000000000000000000
Complaint Substantiated Delinquent Complaint Substantiated Dependent/Neglect Complaint Substantiated Abused Complaint Substantiated Mentally III Pretrial Diversion Transfer to Adult Court Hearing Charges Cleared by Transfer to Adult Court	0 0 0 0 0 0	0 0 0 0 0 0	0 0 0 0 0 0	0 0 0 0 0 0	0 0 0 0 0 0	0 0 0 0 0 0	0 0 0 0 0	0 0 0 0 0
Complaint Substantiated Delinquent Complaint Substantiated Dependent/Neglect Complaint Substantiated Abused Complaint Substantiated Mentally III Pretrial Diversion Transfer to Adult Court Hearing Charges Cleared by Transfer to Adult Court Special Proceeding	0 0 0 0 0 0	0 0 0 0 0 0 0	0 0 0 0 0 0	0 0 0 0 0 0 0	0 0 0 0 0 0 0	0 0 0 0 0 0	0 0 0 0 0 0	0 0 0 0 0 0
Complaint Substantiated Delinquent Complaint Substantiated Dependent/Neglect Complaint Substantiated Abused Complaint Substantiated Mentally III Pretrial Diversion Transfer to Adult Court Hearing Charges Cleared by Transfer to Adult Court	0 0 0 0 0 0	0 0 0 0 0 0	0 0 0 0 0 0	0 0 0 0 0 0	0 0 0 0 0 0	0 0 0 0 0 0	0 0 0 0 0	0 0 0 0 0 0 0 0

	White Male	African American Male	Other Race Male	White Female	African American Female	Other Race Female	Unknown Race or Sex	Total
Dependency/Neglect								
Complaint Substantiated Dependent/Neglect	3	0	0	1	0	0	0	4
Dismissed	2	0	0	1	0	0	0	3
Special Proceeding	1	0	0	0	0	0	0	1
Case Held Open	0	0	0	1	0	0	0	1
Retired / Nolle Prosequi	0	0	0	0	0	0	0	0
Complaint Substantiated Delinquent	0	0	0	0	0	0	0	0
Complaint Substantiated Status Offender	0	0	0	0	0	0	0	0
Complaint Substantiated Abused	0	0	0	0	0	0	0	0
Complaint Substantiated Mentally III	0	0	0	0	0	0	0	0
Informal Adjustment	0	0	0	0	0	0	0	0
Pretrial Diversion	0	0	0	0	0	0	0	0
Transfer to Adult Court Hearing	0	0	0	0	0	0	0	0
Charges Cleared by Transfer to Adult Court	0	0	0	0	0	0	0	0
Review Concluded	0	0	0	0	0	0	0	0
Unknown	0	0	0	0	0	0	0	0
Other	0	0	0	0	0	0	0	0
Totals	6	0	0	3	0	0	0	9
Other Violation Proceedings								
Special Proceeding Dismissed Retired / Nolle Prosequi	1 0	0	0	0	0	0	0	0
Dismissed Retired / Nolle Prosequi	0	0 0	0 0	0 0	0 0	0	0	0
Dismissed Retired / Nolle Prosequi Complaint Substantiated Delinquent	0 0 0	0 0 0	0 0 0	0 0 0	0 0 0	0 0 0	0 0	0
Dismissed Retired / Nolle Prosequi Complaint Substantiated Delinquent Complaint Substantiated Status Offender	0 0 0 0	0 0 0	0 0 0 0	0 0 0 0	0 0 0 0	0 0 0 0	0 0 0 0	0 0 0
Dismissed Retired / Nolle Prosequi Complaint Substantiated Delinquent Complaint Substantiated Status Offender Complaint Substantiated Dependent/Neglect	0 0 0 0	0 0 0 0	0 0 0 0	0 0 0 0	0 0 0 0	0 0 0 0	0 0 0 0	0 0 0 0
Dismissed Retired / Nolle Prosequi Complaint Substantiated Delinquent Complaint Substantiated Status Offender Complaint Substantiated Dependent/Neglect Complaint Substantiated Abused	0 0 0 0 0	0 0 0 0 0	0 0 0 0 0	0 0 0 0 0	0 0 0 0 0	0 0 0 0 0	0 0 0 0 0	0 0 0 0
Dismissed Retired / Nolle Prosequi Complaint Substantiated Delinquent Complaint Substantiated Status Offender Complaint Substantiated Dependent/Neglect	0 0 0 0	0 0 0 0	0 0 0 0	0 0 0 0	0 0 0 0	0 0 0 0	0 0 0 0	0 0 0 0
Dismissed Retired / Nolle Prosequi Complaint Substantiated Delinquent Complaint Substantiated Status Offender Complaint Substantiated Dependent/Neglect Complaint Substantiated Abused Complaint Substantiated Mentally III	0 0 0 0 0 0	0 0 0 0 0	0 0 0 0 0	0 0 0 0 0 0	0 0 0 0 0 0	0 0 0 0 0 0	0 0 0 0 0 0	0 0 0 0 0
Dismissed Retired / Nolle Prosequi Complaint Substantiated Delinquent Complaint Substantiated Status Offender Complaint Substantiated Dependent/Neglect Complaint Substantiated Abused Complaint Substantiated Mentally III Informal Adjustment	0 0 0 0 0 0 0	0 0 0 0 0 0 0	0 0 0 0 0 0	0 0 0 0 0 0	0 0 0 0 0 0 0	0 0 0 0 0 0	0 0 0 0 0 0 0	0 0 0 0 0 0
Dismissed Retired / Nolle Prosequi Complaint Substantiated Delinquent Complaint Substantiated Status Offender Complaint Substantiated Dependent/Neglect Complaint Substantiated Abused Complaint Substantiated Mentally III Informal Adjustment Pretrial Diversion	0 0 0 0 0 0 0	0 0 0 0 0 0 0	0 0 0 0 0 0 0	0 0 0 0 0 0 0	0 0 0 0 0 0 0 0	0 0 0 0 0 0 0	0 0 0 0 0 0 0	0 0 0 0 0 0
Dismissed Retired / Nolle Prosequi Complaint Substantiated Delinquent Complaint Substantiated Status Offender Complaint Substantiated Dependent/Neglect Complaint Substantiated Abused Complaint Substantiated Mentally III Informal Adjustment Pretrial Diversion Transfer to Adult Court Hearing	0 0 0 0 0 0 0 0	0 0 0 0 0 0 0 0	0 0 0 0 0 0 0 0	0 0 0 0 0 0 0 0	0 0 0 0 0 0 0 0	0 0 0 0 0 0 0 0	0 0 0 0 0 0 0	0 0 0 0 0 0 0
Dismissed Retired / Nolle Prosequi Complaint Substantiated Delinquent Complaint Substantiated Status Offender Complaint Substantiated Dependent/Neglect Complaint Substantiated Abused Complaint Substantiated Mentally III Informal Adjustment Pretrial Diversion Transfer to Adult Court Hearing Charges Cleared by Transfer to Adult Court	0 0 0 0 0 0 0 0 0	0 0 0 0 0 0 0 0	0 0 0 0 0 0 0 0 0	0 0 0 0 0 0 0 0 0	0 0 0 0 0 0 0 0 0	0 0 0 0 0 0 0 0	0 0 0 0 0 0 0 0	0 0 0 0 0 0 0 0
Dismissed Retired / Nolle Prosequi Complaint Substantiated Delinquent Complaint Substantiated Status Offender Complaint Substantiated Dependent/Neglect Complaint Substantiated Abused Complaint Substantiated Mentally III Informal Adjustment Pretrial Diversion Transfer to Adult Court Hearing Charges Cleared by Transfer to Adult Court Review Concluded	0 0 0 0 0 0 0 0 0	0 0 0 0 0 0 0 0 0	0 0 0 0 0 0 0 0 0	0 0 0 0 0 0 0 0 0	0 0 0 0 0 0 0 0 0	0 0 0 0 0 0 0 0 0	0 0 0 0 0 0 0 0	0 0 0 0 0 0 0 0
Dismissed Retired / Nolle Prosequi Complaint Substantiated Delinquent Complaint Substantiated Status Offender Complaint Substantiated Dependent/Neglect Complaint Substantiated Abused Complaint Substantiated Mentally III Informal Adjustment Pretrial Diversion Transfer to Adult Court Hearing Charges Cleared by Transfer to Adult Court Review Concluded Case Held Open	0 0 0 0 0 0 0 0 0 0	0 0 0 0 0 0 0 0 0	0 0 0 0 0 0 0 0 0	0 0 0 0 0 0 0 0 0 0	0 0 0 0 0 0 0 0 0 0	0 0 0 0 0 0 0 0 0	0 0 0 0 0 0 0 0 0	0 0 0 0 0 0 0 0

	White Male	African American Male	Other Race Male	White Female	African American Female	Other Race Female	Unknown Race or Sex	Total
<u>Parentage</u>								
Special Proceeding	11	2	0	18	0	0	0	31
Case Held Open	5	0	0	0	0	0	0	5
Review Concluded	3	0	0	1	0	0	0	4
Dismissed	1	0	0	1	0	0	0	2
Retired / Nolle Prosequi	0	0	0	0	0	0	0	0
Complaint Substantiated Delinquent	0	0	0	0	0	0	0	0
Complaint Substantiated Status Offender	0	0	0	0	0	0	0	0
Complaint Substantiated Dependent/Neglect	0	0	0	0	0	0	0	0
Complaint Substantiated Abused	0	0	0	0	0	0	0	0
Complaint Substantiated Mentally III	0	0	0	0	0	0	0	0
Informal Adjustment	0	0	0	0	0	0	0	0
Pretrial Diversion	0	0	0	0	0	0	0	0
Transfer to Adult Court Hearing	0	0	0	0	0	0	0	0
Charges Cleared by Transfer to Adult Court	0	0	0	0	0	0	0	0
Unknown	0	0	0	0	0	0	0	0
Other	0	0	0	0	0	0	0	0
Totals	20	2	0	20	0	0	0	42
Special Proceedings Review Concluded	9	0	0	15	0	0	0	24
Dismissed	0	0	0	1	0	0	0	1
Complaint Substantiated Dependent/Neglect	1	0	0	0	0	0	0	1
Special Proceeding	1	0	0	0	0	0	0	1
Case Held Open	0	0	0	1	0	0	0	1
Retired / Nolle Prosequi Complaint Substantiated Delinquent	0	0	0	0	0	0	0	0
·	0	0	0	0	0	0	0	0
Complaint Substantiated Status Offender Complaint Substantiated Abused	0	0	0	0	0	0	0	0
•	0	0	0	0	0	0	0	0
Complaint Substantiated Mentally III	0	0	0	0	0	0	0	0
Informal Adjustment	0	0	0	0	0	0	0	0
Pretrial Diversion Transfer to Adult Court Hearing	0	0	0	0	0	0	0	0
Transfer to Adult Court Hearing	0	0	0	0	0	0	0	0
Charges Cleared by Transfer to Adult Court	0	0	0	0	0	0	0	0
		0	^	^			^	^
Charges Cleared by Transfer to Adult Court Unknown	0	0	0	0	0	0	0	0
		0 0	0 0	0 0 17	0 0 0	0 0	0 0	28

	White Male	African American Male	Other Race Male	White Female	African American Female	Other Race Female	Unknown Race or Sex	Total
<u>Other</u>								
Special Proceeding	0	0	0	2	0	0	0	2
Dismissed	0	0	0	0	0	0	0	0
Retired / Nolle Prosequi	0	0	0	0	0	0	0	0
Complaint Substantiated Delinquent	0	0	0	0	0	0	0	0
Complaint Substantiated Status Offender	0	0	0	0	0	0	0	0
Complaint Substantiated Dependent/Neglect	0	0	0	0	0	0	0	0
Complaint Substantiated Abused	0	0	0	0	0	0	0	0
Complaint Substantiated Mentally III	0	0	0	0	0	0	0	0
Informal Adjustment	0	0	0	0	0	0	0	0
Pretrial Diversion	0	0	0	0	0	0	0	0
Transfer to Adult Court Hearing	0	0	0	0	0	0	0	0
Charges Cleared by Transfer to Adult Court	0	0	0	0	0	0	0	0
Review Concluded	0	0	0	0	0	0	0	0
Case Held Open	0	0	0	0	0	0	0	0
Unknown	0	0	0	0	0	0	0	0
Other	0	0	0	0	0	0	0	0
Totals	0	0	0	2	0	0	0	2
All Action Totals	168	19	7	125	3	5	0	327

Children Transferred to Adult Court by Age at Disposition Date, Race and Sex for CY 2008 Total Children = 173

	White Male	African American Male	Other Race Male	White Female	African American Female	Other Race Female	Unknown Race or Sex	Total	% of All Children Referred
Age Under 1	0	0	0	0	0	0	0	0	0.00%
Age 1	0	0	0	0	0	0	0	0	0.00%
Age 2	0	0	0	0	0	0	0	0	0.00%
Age 3	0	0	0	0	0	0	0	0	0.00%
Age 4	0	0	0	0	0	0	0	0	0.00%
Age 5	0	0	0	0	0	0	0	0	0.00%
Age 6	0	0	0	0	0	0	0	0	0.00%
Age 7	0	0	0	0	0	0	0	0	0.00%
Age 8	0	0	0	0	0	0	0	0	0.00%
Age 9	0	0	0	0	0	0	0	0	0.00%
Age 10	0	0	0	0	0	0	0	0	0.00%
Age 11	0	0	0	0	0	0	0	0	0.00%
Age 12	0	0	0	0	0	0	0	0	0.00%
Age 13	0	0	0	0	0	0	0	0	0.00%
Age 14	0	0	0	0	0	0	0	0	0.00%
Age 15	0	0	0	0	0	0	0	0	0.00%
Age 16	0	0	0	0	0	0	0	0	0.00%
Age 17	0	0	0	0	0	0	0	0	0.00%
Age 18	0	0	0	0	0	0	0	0	0.00%
Age 19 and Over	0	0	0	0	0	0	0	0	0.00%
Totals	0	0	0	0	0	0	0	0	

Total Children Transferred to Adult Court

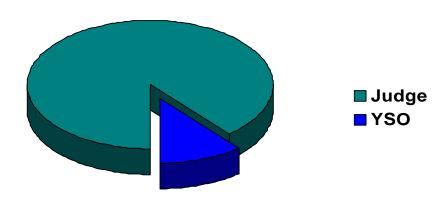
Outcomes by Type Of Disposition, Race and Sex for CY 2008

	White Male	African American Male	Other Race Male	White Female	African American Female	Other Race Female	Unknown Race or Sex	Tota
General Action Codes								
Case Dismissed	34	2	0	29	0	1	0	66
Public Service	29	1	1	18	0	1	0	50
Referral to Juvenile Court Educ-Based Pgm	17	1	2	20	0	2	0	42
Held Open For Review	18	0	0	13	0	0	0	3
Warned / Counseled	19	1	1	7	0	1	0	29
Court Defined Curfew	7	0	0	5	0	0	0	12
Referred for Alcohol and Drug Counseling	7	0	0	2	0	0	0	,
Referred to Defensive Driving School	7	0	0	2	0	0	0	9
Referred for Mental Health Counseling	7	0	1	0	0	0	0	;
No Contact Order	4	0	1	2	0	0	0	
Restitution	2	0	0	3	0	0	0	
House Arrest	1	0	1	1	0	0	0	
Referral to Another Entity for Superv/Servc	2	0	0	0	0	0	0	
Driver's License Held Informally	2	0	0	0	0	0	0	
Placement with Relative / Other Individual	1	0	0	1	0	0	0	
Fine	2	0	0	0	0	0	0	;
Referred to Alternative School	1	0	0	0	0	0	0	
Referred to Alcohol Safety School	1	0	0	0	0	0	0	
Injunction Other than No Contact Order	0	0	0	1	0	0	0	
Dismissed from Pretrial Diversion	1	0	0	0	0	0	0	
Case Retired or Nolle Prosequi	0	0	0	0	0	0	0	
Supervision / Probation to Juvenile Court	0	0	0	0	0	0	0	
Probation to Parents	0	0	0	0	0	0	0	
Referred to Private Child Agency	0	0	0	0	0	0	0	
Voluntary Placement with DMHMR	0	0	0	0	0	0	0	(
Private Mental Health Placement	0	0	0	0	0	0	0	
Private MR Placement	0	0	0	0	0	0	0	
Placement with City/Cnty Agcy/Facility	0	0	0	0	0	0	0	(
Runaway Returned	0	0	0	0	0	0	0	(
Dismissed from Informal Adjustment	0	0	0	0	0	0	0	
Released from Probation	0	0	0	0	0	0	0	
Totals	162	5	7	104	0	5	0	28

Outcomes by Type Of Disposition, Race and Sex for CY 2008

	White Male	African American Male	Other Race Male	White Female	African American Female	Other Race Female	Unknown Race or Sex	Total
Formal Action Codes								
Other Intensive Probation	11	0	2	4	0	1	0	18
DCS Commitment - Custody	3	5	1	2	1	0	0	12
DCS Commitment - Suspended	1	0	0	2	0	0	0	3
Transfer to Another Juvenile Court for Dispo	1	0	0	2	0	0	0	3
DCS Commitment - Determinate	0	0	1	0	0	0	0	1
Supervision by DCS	0	0	0	1	0	0	0	1
Parental Rights Terminated	1	0	0	0	0	0	0	1
Transferred to Adult Court	0	0	0	0	0	0	0	(
DMHMR Involuntary Commitment	0	0	0	0	0	0	0	(
DCS Intensive Probation	0	0	0	0	0	0	0	C
DCS Probation	0	0	0	0	0	0	0	C
Placed Under a Valid Court Order	0	0	0	0	0	0	0	C
Parental Rights Not Terminated	0	0	0	0	0	0	0	(
Totals	17	5	4	11	1	1	0	39
Custody Changed	16 9	0 1	1 0	12 9	0	0 0	0	2 1
Court Costs	16	0	1	12	0	0	0	29
Foster Care Continued								
Visitation Changed	8 5	0	0	6 7	0	0	0	14 12
Child Support Granted	1	0	0	3	0	0	0	14
Custody Unchanged	1	0	0	1	0	0	0	2
Voluntary Acknowledgement of Paternity	1	0	0	1	0		0	
Paternity Determined / Child Legitimated	0	1	0	1	0	0	0	2
Child Support Amended	1	0	0	0	0	0	0	1
Consent to Marry Granted	0	0	0	1	0	0	0	-
Order of Reference to DCS	0	0	0	0	0	0	0	(
Foster Care Terminated	0	0	0	0	0	0	0	(
Visitation Unchanged	0	0	0	0	0	0	0	(
Paternity Not Determ/Child Not Legitimated	_	•	_	•	_	_	_	
Child Support Denied	0	0	0	0	0	0	0	(
Child Support Terminated	0	0	0	0	0	0	0	(
Request for Medical Treatment Granted	0	0	0	0	0	0	0	(
Request for Medical Treatment Denied	0	0	0	0	0	0	0	Ò
Consent to Marry Denied	0	0	0	0	0	0	0	(
<u> </u>	42			41	0	0		
Totals	42	2	1	41	U	U	0	86

Breakdown of Referrals by Court Personnel Executing the Action in CY 2008



	Referrals	% of Referrals
Judge	291	88.99%
Referee	0	0.00%
YSO	36	11.01%
Other	0	0.00%
Total	327	100.00%