

2008

State of Tennessee

Annual Juvenile Court Statistical Report

Dickson County Breakdown

TABLE OF CONTENTS

Report Numbers Listed Below are shown at the Bottom of each Report, followed by the Report Page Number

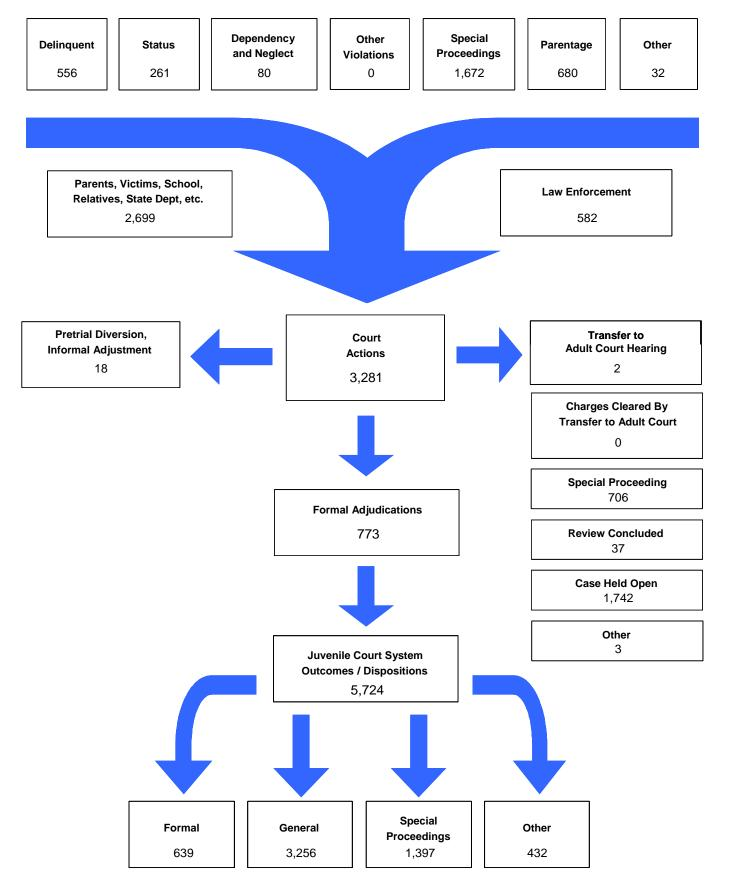
	Number
Juvenile Court Referral Process	
Chart – The Juvenile Court Referral Process	1
Chart – Delinquent, Dependent/Neglect/Abuse, and Status/Unruly Referrals	2
Chart – Referrals by Type of Offense	3
Chart – Referrals for Status/Unruly Offenses	4
Children and Referral Counts by Race and Sex	
Table – Children with Delinquent Referrals by Race and Sex	5
Table - Children with Status/Unruly Referrals by Race and Sex	5
Table – Children with Dependency/Neglect/Abuse Allegations by Race and Sex	5
Table – Referrals Delinquent Referrals by Race and Sex	6
Table – Referrals Status/Unruly Referrals by Race and Sex	6
Table – Referrals Dependency/Neglect/Abuse Allegations by Race and Sex	6
Table/Chart – Referrals by Age Group, Race and Sex	7
Table/Chart - Children Referred by Age, Race and Sex	8
Table/Chart - Children Referred by Race and Sex	9
Table/Chart – Children of Hispanic Origin by Race and Sex	10
Table – Referrals by Type of Offense, Age Group, Race and Sex	11
Living Arrangement of the Child at Time of Referral	
Table/Chart – Living Arrangement at Time of Referral by Race and Sex	12
School Status of Individual Children at Time of Referral to Juvenile Court	
Table – Last Grade Completed by Children by Race and Sex	13
Table – Children Enrolled in School	13
Table – Children Enrolled in Special Education	13
Referral Information by Race, Sex and Class of Referral/Offense	
Table/Chart – Class of Referrals by Race and Sex	14
Table - Referrals by Class and Type of Offense by Race and Sex	15
Referral Reasons by Type, Race and Sex	
Table – Referral Reasons by Type of Offense, Race and Sex	16
Table – Top 4 Referral Reasons by Sex and Race	17
Table – Top 4 Referral Reasons by Sex, Race and Type of Offense	18
Source of Referrals to the Juvenile Court	
Table – Source of Referrals by Race and Sex	19
Table – Six Most Frequent Referral Reasons by Source, Race and Sex	20
Table – Source of Referrals by Type of Offense, Race and Sex	21
Children Referred with Weapons Charges	
Table/Chart - Children Referred for Unlawful Carrying/Possession of a Weapon by Age, Race and Sex	22
Table/Chart – Children Referred for Carrying Weapons on School Property	23
ntake Actions at Referral	
Table/Chart – Intake Actions at Referral by Race and Sex	24
Table/Chart – Intake Actions of Referrals by Class of Offense, Race and Sex	25

TABLE OF CONTENTS

Report Numbers Listed Below are shown at the Bottom of each Report, followed by the Report Page Number

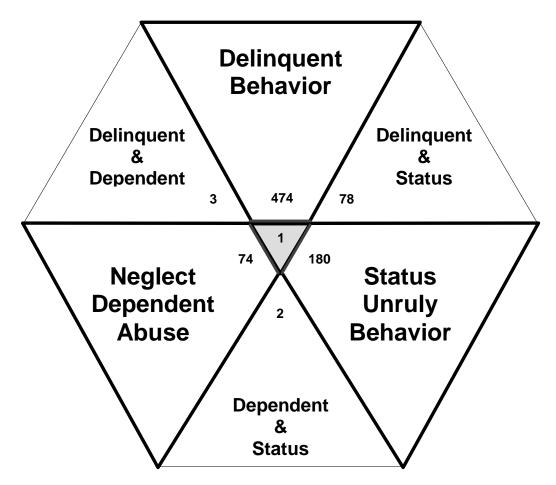
	Report Number
Detention Statistics at Referral	
Table – Detention Statistics at Referral by Individual Child by Race and Sex	26
Table – Detention Statistics at Referral by Individual Case	26
Table – Placement After Secure Detention Hearing by Individual Child by Race and Sex	27
Table – Placement After Secure Detention Hearing by Individual Case	27
Dispositional Procedures	
Table – Procedures used to Dispose or Adjust All Referrals	28
Table – Referrals Disposed by Formal Adjudicatory Proceedings	28
Table – Referrals Disposed by Other Actions	28
Formal and Informal Actions	
Table/Chart – Formal and Informal Actions by Race and Sex	29
Table – Formal and Informal Actions by Type of Offense, Race and Sex	30
Table – Formal and Informal Actions by Class of Referral, Race and Sex	31
Children Transferred to Adult Court	
Table/Chart - Children Transferred to Adult Court by Age, Race and Sex	32
Outcomes by Type of Disposition	
Table – Outcomes by Type of Disposition, Race and Sex	33
Juvenile Court Referrals Disposed County-Wide Based on Number of Referrals	
Table/Chart – Breakdown of Referrals by Court Personnel Executing the Action	34

The Juvenile Court Referral Process for CY 2008



Delinquent, Dependent/Neglect/Abuse, and Status/Unruly Referrals for CY 2008

Total = 812



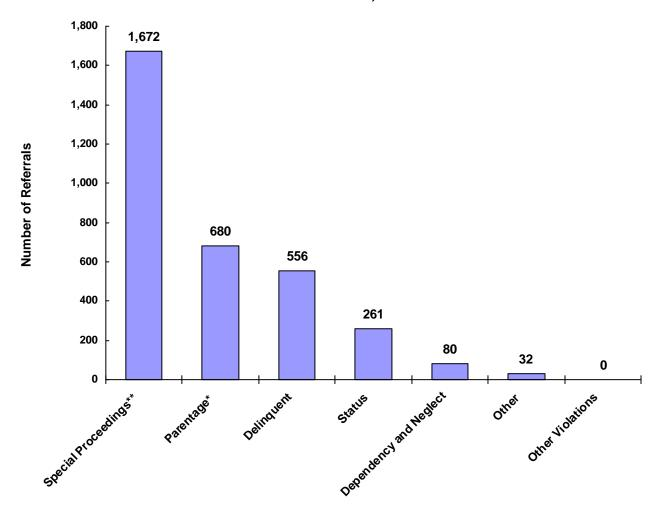
The remaining referrals are for: Custody, Visitation, Paternity/Legitimation, Child Support, Special Procedures and Other Referrals Each child may be counted in more than one category

Total number of individual children for ALL referrals disposed by juvenile courts during CY 2008 equals 1,154

Children can have referrals in multiple categories. The drawing above shows that in the year 2008 there were 474 referrals to Dickson County Juvenile Court for children with only delinquent offenses, 180 for those with only status/unruly behavior, and 74 for children with neglect, dependent or abuse referrals during the calendar year. There were 78 referrals for children that had a delinquent AND a status/unruly referral. There were 3 referrals for children with both delinquent behavior AND a neglect, dependent or abuse allegation. There were 2 referrals for children that had both a status/unruly referral AND a neglect, dependent or abuse allegation. Also, there were 1 referrals for children that had a delinquent referral, a status/unruly referral AND a neglect, dependent or abuse allegation.

Referrals by Type of Offense in CY 2008





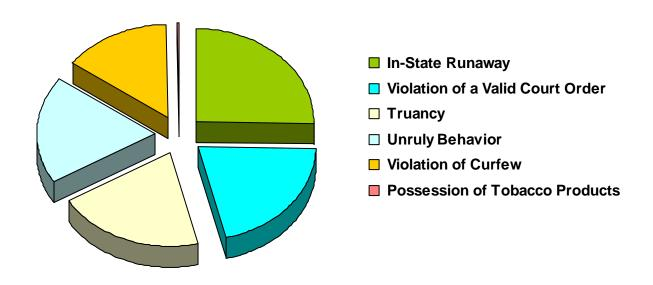
^{*} Parentage includes: Custody, Visitation, Paternity/Legitimation and Child Support

Information from the Juvenile Court represents a total of 1,154 children and 3,151 cases that were reported to the TCJFCJ.

A Status offense is an offense committed by a child that if committed by an adult, would not be considered an offense or unlawful act. An example of this is smoking when not legally an adult.

^{**}Special Proceedings include: Judicial Review, Administrative Review, Foster Care Review, Request for Medical Treatment and Consent to Marry

Referrals for Status/Unruly Offenses in CY 2008 Total Status/Unruly Referrals = 261



Referral Reason	Count	Percent
In-State Runaway	66	25.29%
Violation of a Valid Court Order	54	20.69%
Truancy	53	20.31%
Unruly Behavior	49	18.77%
Violation of Curfew	38	14.56%
Possession of Tobacco Products	1	0.38%
Out-of-State Runaway	0	0.00%
Total	261	

Children* with Delinquent Referrals by Race and Sex for CY 2008

	White	African American	Native American	Asian	Mixed Race	Unknown Race	Total
Male	224	26	0	0	4	4	258
Female	134	5	0	0	0	5	144
Unknown Sex	0	0	0	0	0	0	
Totals	358	31	0	0	4	9	402

Children* with Status/Unruly Referrals by Race and Sex for CY 2008

	White	African American	Native American	Asian	Mixed Race	Unknown Race	Total
Male	93	13	0	1	3	6	116
Female	61	4	1	0	3	4	73
Unknown Sex	0	0	0	0	0	1	1
Totals	154	17	1	1	6	11	190

Children* with Dependency/Neglect/Abuse Allegations by Race and Sex for CY 2008

		African	Native		Mixed	Unknown	
	White	American	American	Asian	Race	Race	Total
Male	29	1	0	0	2	0	32
Female	29	1	0	0	1	5	36
Unknown Sex	0	0	0	0	0	0	
Totals	58	2	0	0	3	5	68

^{*} A child may be counted in more than one category

Delinquent Referrals by Race and Sex for CY 2008

	White	African American	Native American	Asian	Mixed Race	Unknown Race	Total
Male	332	38	0	0	5	8	383
Female	161	5	0	0	0	7	173
Unknown Sex	0	0	0	0	0	0	0
Totals	493	43	0	0	5	15	556

Status/Unruly Referrals by Race and Sex for CY 2008

	White	African American	Native American	Asian	Mixed Race	Unknown Race	Total
Male	131	17	0	1	4	9	162
Female	79	6	1	0	3	9	98
Unknown Sex	0	0	0	0	0	1	1
Totals	210	23	1	1	7	19	261

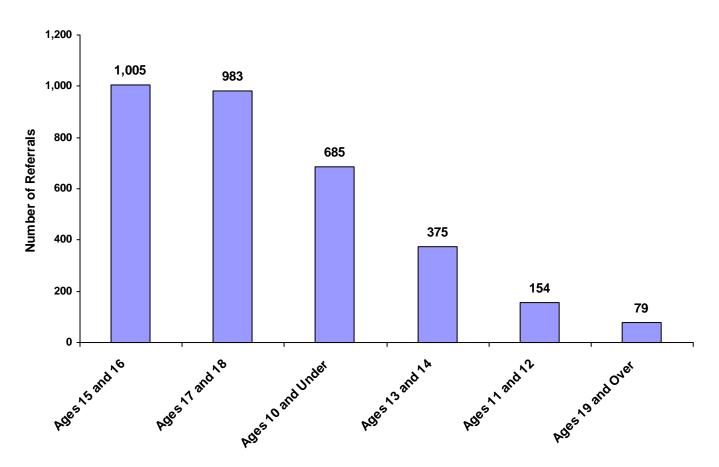
Dependency/Neglect/Abuse Allegations by Race and Sex for CY 2008

		African	Native		Mixed	Unknown	
	White	American	American	Asian	Race	Race	Total
Male	35	1	0	0	2	0	38
Female	34	1	0	0	1	6	42
Unknown Sex	0	0	0	0	0	0	0
Totals	69	2	0	0	3	6	80

Referrals by Age Group, Race and Sex for CY 2008

	White Male	African American Male	Other Race Male	White Female	African American Female	Other Race Female	Unknown Race or Sex	Total	% of Total Referrals
Birth through Age 10	196	23	17	187	12	26	224	685	20.88%
Ages 11 and 12	76	3	0	34	6	0	35	154	4.69%
Ages 13 and 14	155	42	0	119	8	0	51	375	11.43%
Ages 15 and 16	513	55	17	322	15	6	77	1,005	30.63%
Ages 17 and 18	522	70	9	306	13	8	55	983	29.96%
Ages 19 and Over	31	5	0	25	2	0	16	79	2.41%
All Age Group Totals	1,493	198	43	993	56	40	458	3,281	

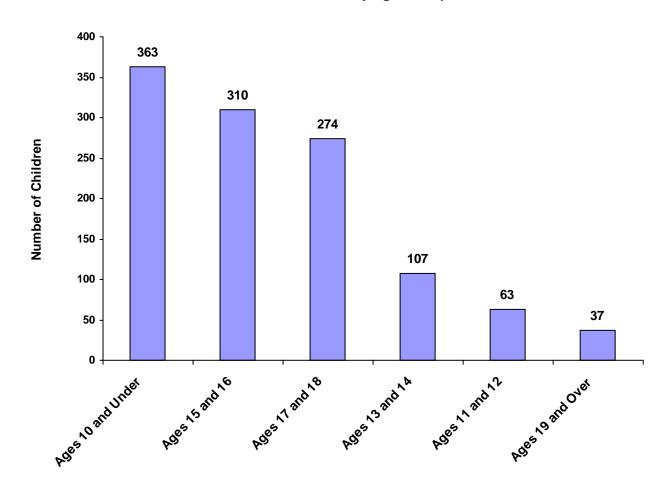
Total Referrals by Age Group



Children Referred by Age Group, Race and Sex for CY 2008

	White Male	African American Male	Other Race Male	White Female	African American Female	Other Race Female	Unknown Race or Sex	Total	% of All Children Referred
Ages 10 and Under	95	13	8	99	7	10	131	363	31.46%
Ages 11 through 12	19	2	0	21	3	0	18	63	5.46%
Ages 13 through 14	43	8	0	31	2	0	23	107	9.27%
Ages 15 through 16	146	16	5	108	5	2	28	310	26.86%
Ages 17 through 18	144	16	2	97	2	2	11	274	23.74%
Ages 19 and Over	12	4	0	10	2	0	9	37	3.21%
Total	459	59	15	366	21	14	220	1,154	

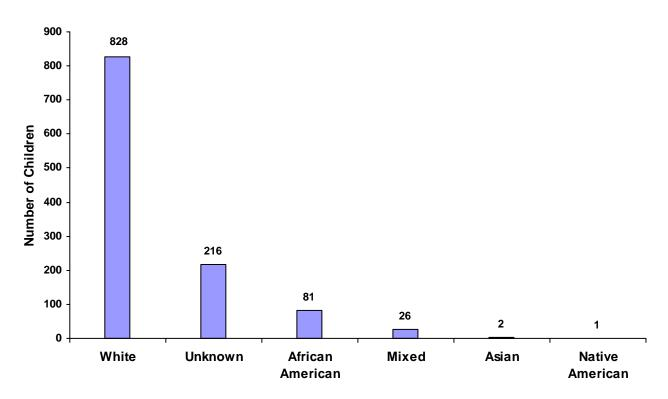
Total Children by Age Group



Children Referred by Race and Sex for CY 2008

Race		Male	Female	Unknown	Total
White		459	366	3	828
African American		59	21	1	81
Native American		0	1	0	1
Asian		1	1	0	2
Mixed		14	12	0	26
Unknown		86	99	31	216
	Total	619	500	35	1,154

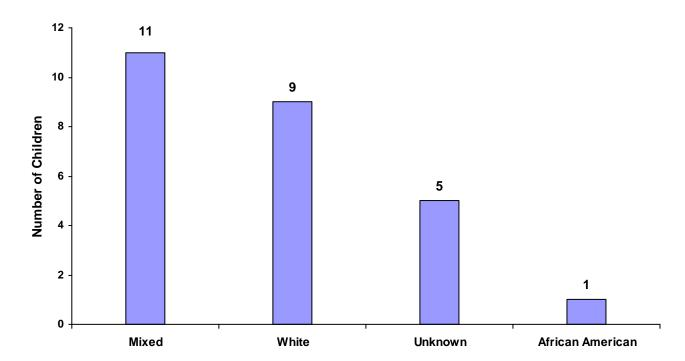
Total Children by Race



Children of Hispanic Origin by Race and Sex for CY 2008

Race	Male	Female	Unknown	Total
White	4	5	0	9
African American	1	0	0	1
Native American	0	0	0	0
Asian	0	0	0	0
Mixed	8	3	0	11
Unknown	3	2	0	5
Total	16	10	0	26

Total Children of Hispanic Origin by Race



Referrals by Type of Offense, Age Group, Race and Sex for CY 2008

		White Male	African American Male	Other Race Male	White Female	African American Female	Other Race Female	Unknown Race or Sex	Total
Delinquent									
Ages 10 and Under		3	1	1	2	0	0	0	7
Ages 11 through 12		7	0	0	2	0	0	0	9
Ages 13 through 14		33	9	0	10	0	0	0	52
Ages 15 through 16		146	14	3	69	3	0	5	240
Ages 17 through 18		141	14	1	78	2	0	10	246
Ages 19 and Over		2	0	0	0	0	0	0	:
	Total	332	38	5	161	5	0	15	550
Status									
Ages 10 and Under		3	2	0	2	1	2	0	10
Ages 11 through 12		7	1	0	1	0	0	0	9
Ages 13 through 14		22	2	0	13	0	0	2	39
Ages 15 through 16		65	7	3	37	4	1	9	120
Ages 17 through 18		34	5	2	26	1	1	8	7
Ages 19 and Over		0	0	0	0	0	0	0	(
	Total	131	17	5	79	6	4	19	26
Dependency and Negle	ect								
Ages 10 and Under		29	0	2	22	1	1	4	59
Ages 11 through 12		1	0	0	2	0	0	1	
Ages 13 through 14		2	1	0	1	0	0	1	,
Ages 15 through 16		2	0	0	9	0	0	0	11
Ages 17 through 18		1	0	0	0	0	0	0	
Ages 19 and Over		0	0	0	0	0	0	0	
	Total	35	1	2	34	1	1	6	80
Other Violations									
Ages 10 and Under		0	0	0	0	0	0	0	
Ages 11 through 12		0	0	0	0	0	0	0	(
Ages 13 through 14		0	0	0	0	0	0	0	
Ages 15 through 16		0	0	0	0	0	0	0	(
Ages 17 through 18		0	0	0	0	0	0	0	(
Ages 19 and Over		0	0	0	0	0	0	0	(
	Total	0	0	0	0	0	0	0	

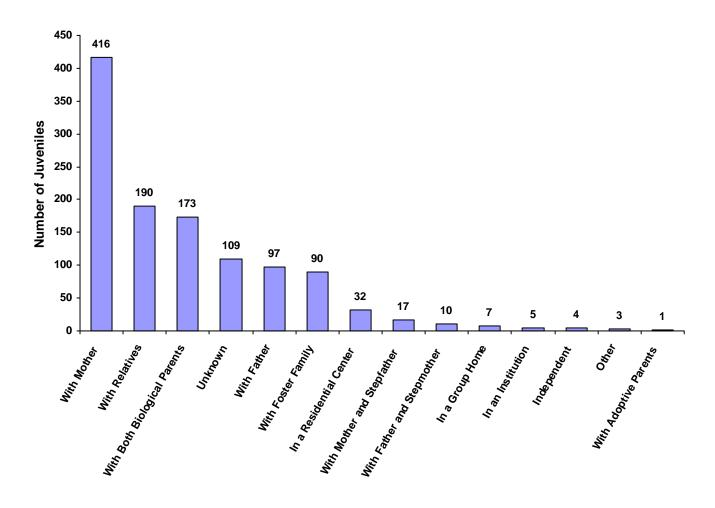
Referrals by Type of Offense, Age Group, Race and Sex for CY 2008

			. •						
		White Male	African American Male	Other Race Male	White Female	African American Female	Other Race Female	Unknown Race or Sex	Total
Special Proceeding	s								
Ages 10 and Under		160	20	14	160	10	23	220	607
Ages 11 through 12		60	2	0	29	6	0	34	131
Ages 13 through 14		97	29	0	95	8	0	48	277
Ages 15 through 16		290	34	11	204	8	5	63	615
Ages 17 through 18		338	50	6	199	9	7	36	645
Ages 19 and Over		29	5	0	25	2	0	16	77
	Total	974	140	31	712	43	35	417	2,352
Other									
Ages 10 and Under		1	0	0	1	0	0	0	2
Ages 11 through 12		1	0	0	0	0	0	0	1
Ages 13 through 14		1	1	0	0	0	0	0	2
Ages 15 through 16		10	0	0	3	0	0	0	13
Ages 17 through 18		8	1	0	3	1	0	1	14
Ages 19 and Over		0	0	0	0	0	0	0	C
	Total	21	2	0	7	1	0	1	32
	Grand Total	1,493	198	43	993	56	40	458	3,281

Living Arrangement of Juveniles by Race and Sex for CY 2008

	White Male	African American Male	Other Race Male	White Female	African American Female	Other Race Female	Unknown Race or Sex	Total	% of All Children Referred
With Both Biological Parents	101	4	2	61	1	1	3	173	14.99%
With Father and Stepmother	2	1	0	3	2	0	2	10	0.87%
With Mother and Stepfather	12	0	0	4	1	0	0	17	1.47%
With Mother	133	24	2	110	10	1	136	416	36.05%
With Father	51	1	2	33	2	1	7	97	8.41%
With Relatives	58	8	7	79	4	5	29	190	16.46%
With Adoptive Parents	0	0	0	0	0	0	1	1	0.09%
With Foster Family	39	4	2	34	0	2	9	90	7.80%
In a Group Home	5	0	0	1	0	1	0	7	0.61%
In a Residential Center	16	7	0	6	0	0	3	32	2.77%
In an Institution	1	0	0	1	0	0	3	5	0.43%
Independent	2	1	0	0	0	0	1	4	0.35%
Unknown	38	7	0	34	1	3	26	109	9.45%
Other	1	2	0	0	0	0	0	3	0.26%
Totals	459	59	15	366	21	14	220	1,154	

Living Arrangement of Juveniles



Last Grade Completed by Children by Race and Sex for CY 2008

	White Male	African American Male	Other Race Male	White Female	African American Female	Other Race Female	Unknown Race or Sex	Total	% of All Children Referred
Too Young for School	0	0	0	1	0	0	0	1	0.09%
Preschool	0	0	0	0	0	0	0	0	0.00%
Kindergarten	6	1	0	4	0	0	0	11	0.95%
1st Grade	6	2	1	8	0	0	9	26	2.25%
2nd Grade	1	0	0	3	1	1	4	10	0.87%
3rd Grade	3	0	0	4	2	0	4	13	1.13%
4th Grade	3	1	0	6	0	1	5	16	1.39%
5th Grade	6	1	0	9	0	0	8	24	2.08%
6th Grade	7	1	0	10	2	0	7	27	2.34%
7th Grade	18	1	0	8	1	0	6	34	2.95%
8th Grade	21	1	0	9	0	0	6	37	3.21%
9th Grade	30	2	1	25	1	1	6	66	5.72%
10th Grade	64	5	2	39	1	0	14	125	10.83%
11th Grade	87	4	3	54	3	0	8	159	13.78%
12th Grade	37	8	0	37	2	0	9	93	8.06%
Non-Graded Special Ed	0	0	0	0	0	0	0	0	0.00%
GED	3	1	0	2	1	0	1	8	0.69%
Graduated	4	0	0	2	0	0	0	6	0.52%
Never Attended School	57	7	6	47	5	5	62	189	16.38%
Unknown	104	24	2	95	2	6	71	304	26.34%
Other	2	0	0	3	0	0	0	5	0.43%
Totals	459	59	15	366	21	14	220	1,154	

Children Enrolled in School

	Children	% of All Children
Enrolled	735	63.69%
Not Enrolled	233	20.19%
Unknown	186	16.12%

1,154

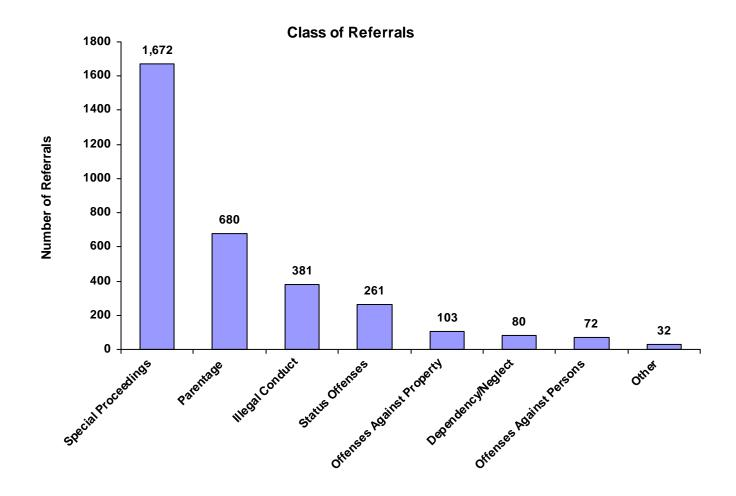
Children Enrolled in Special Education

	Children	% of All Children
Enrolled	36	3.12%
Not Enrolled	770	66.72%
Unknown	348	30.16%

1,154

Class of Referrals by Race and Sex for CY 2008

	White Male	African American Male	Other Race Male	White Female	African American Female	Other Race Female	Unknown Race or Sex	Total	% of Total Referrals
Offenses Against Persons	37	16	1	16	0	0	2	72	2.19%
Offenses Against Property	48	5	0	46	2	0	2	103	3.14%
Illegal Conduct	247	17	4	99	3	0	11	381	11.61%
Status Offenses	131	17	5	79	6	4	19	261	7.95%
Dependency/Neglect	35	1	2	34	1	1	6	80	2.44%
Other Violation Proceedings	0	0	0	0	0	0	0	0	0.00%
Parentage	135	31	6	146	11	9	342	680	20.73%
Special Proceedings	839	109	25	566	32	26	75	1,672	50.96%
Other	21	2	0	7	1	0	1	32	0.98%
Totals	1,493	198	43	993	56	40	458	3,281	



Referrals by Class and Type Of Offense by Race and Sex for CY 2008

	White Male	African American Male	Other Race Male	White Female	African American Female	Other Race Female	Unknown Race or Sex	Total
Offenses Against Persons								
Assault	26	13	0	14	0	0	2	55
Aggravated Assault	4	0	0	2	0	0	0	6
Reckless Endangerment	2	1	0	0	0	0	0	3
1st Degree Murder	1	1	0	0	0	0	0	2
Rape of a Child	2	0	0	0	0	0	0	2
Criminal Homicide	0	0	1	0	0	0	0	1
Aggravated Rape	1	0	0	0	0	0	0	1
Aggravated Sexual Battery	1	0	0	0	0	0	0	1
Other Sexual Offenses	0	1	0	0	0	0	0	1
2nd Degree Murder	0	0	0	0	0	0	0	0
Aggravated Vehicular Homicide	0	0	0	0	0	0	0	0
Esp. Aggravated Robbery	0	0	0	0	0	0	0	0
Esp. Aggravated Kidnapping	0	0	0	0	0	0	0	0
Aggravated Robbery	0	0	0	0	0	0	0	0
Aggravated Kidnapping	0	0	0	0	0	0	0	0
Aggravated Child Abuse / Neglect	0	0	0	0	0	0	0	0
Rape	0	0	0	0	0	0	0	0
Voluntary Manslaughter	0	0	0	0	0	0	0	0
Vehicular Homicide	0	0	0	0	0	0	0	0
Sexual Abuse of a Child	0	0	0	0	0	0	0	0
Robbery	0	0	0	0	0	0	0	0
Criminally Negligent Homicide	0	0	0	0	0	0	0	0
Attempted Crime Against a Person	0	0	0	0	0	0	0	0
Totals	37	16	1	16	0	0	2	72
Offenses Against Property								
Theft of Property	24	2	0	39	2	0	2	69
Vandalism	15	3	0	5	0	0	0	23
Unauthorized Use of a Vehicle	4	0	0	1	0	0	0	5
Burglary	4	0	0	0	0	0	0	4
Arson	0	0	0	1	0	0	0	1
Aggravated Burglary	1	0	0	0	0	0	0	1
Aggravated Arson	0	0	0	0	0	0	0	0
Forgery	0	0	0	0	0	0	0	0
Worthless Checks	0	0	0	0	0	0	0	0
Illegal Poss/Use of Credit/Debit Cards	0	0	0	0	0	0	0	0
Cruelty to Animals	0	0	0	0	0	0	0	0
Totals	48	5	0	46	2	0	2	103

Referrals by Class and Type Of Offense by Race and Sex for CY 2008

	White Male	African American Male	Other Race Male	White Female	African American Female	Other Race Female	Unknown Race or Sex	Total
Illegal Conduct								
Traffic	113	5	2	46	0	0	4	170
Possession/Consumption of Alcohol	24	1	1	16	0	0	1	43
Possession of Controlled Substances	30	5	0	4	0	0	0	39
Disorderly Conduct	21	1	0	4	1	0	3	30
Violation of Probation	15	2	0	12	0	0	1	30
Filing a False Police Report	8	0	0	8	0	0	0	16
Contempt of Court	7	0	0	2	1	0	0	10
Harassment	8	0	0	0	1	0	0	ç
Evading Arrest	4	2	1	0	0	0	0	7
Criminal Trespass	5	0	0	1	0	0	1	7
Public Intoxication	3	0	0	2	0	0	0	
Criminal Attempt	2	0	0	1	0	0	0	3
Resist Stop/Frisk/Halt/Arrest/Search	1	1	0	0	0	0	1	
Other Drug Offenses	2	0	0	0	0	0	0	
Driving Under Influence (DUI)	1	0	0	1	0	0	0	2
Unlawful Carrying / Poss of a Weapon	1	0	0	0	0	0	0	-
Escape	1	0	0	0	0	0	0	
Criminal Impersonation	0	0	0	1	0	0	0	
Local Ordinances	1	0	0	0	0	0	0	•
Violation of Wildlife Regulations	0	0	0	1	0	0	0	
Sale of Controlled Substances	0	0	0	0	0	0	0	
Carrying Weapons on School Property	0	0	0	0	0	0	0	
Aggravated Criminal Trespass	0	0	0	0	0	0	0	
Failure to Appear	0	0	0	0	0	0	0	
Gambling	0	0	0	0	0	0	0	
Violation of Aftercare	0	0	0	0	0	0	0	Ò
Totals	247	17	4	99	3	0	11	381
<u>Status Offenses</u>								
In-State Runaway	37	7	1	16	0	1	4	66
Violation of a Valid Court Order	30	3	0	12	2	1	6	54
Truancy	25	2	1	16	3	2	4	53
Unruly Behavior	24	2	0	19	1	0	3	49
Violation of Curfew	14	3	3	16	0	0	2	38
Possession of Tobacco Products	1	0	0	0	0	0	0	•
Out-of-State Runaway	0	0	0	0	0	0	0	(
Totals	131	17	5	79	6	4	19	26′
Dependency/Neglect								
Dependency / Neglect	29	1	2	29	1	1	5	68
Termination of Parental Rights	6	0	0	5	0	0	1	1:
Sexually Abused Child	0	0	0	0	0	0	0	
			0			-		
Physically Abused Child	0	0	()	0	0	0	0	(

Referrals by Class and Type Of Offense by Race and Sex for CY 2008

	White Male	African American Male	Other Race Male	White Female	African American Female	Other Race Female	Unknown Race or Sex	Total
Other Violation Proceedings								
Violation of Pretrial Diversion	0	0	0	0	0	0	0	0
Violation of Informal Adjustment	0	0	0	0	0	0	0	0
Totals	0	0	0	0	0	0	0	0
<u>Parentage</u>								
Child Support	133	31	6	144	11	9	341	675
Custody	2	0	0	2	0	0	1	5
Visitation	0	0	0	0	0	0	0	0
Paternity / Legitimation	0	0	0	0	0	0	0	0
Totals	135	31	6	146	11	9	342	680
Special Proceedings								
Judicial Review	839	109	25	566	32	26	75	1,672
Administrative Review	0	0	0	0	0	0	0	0
Foster Care Review	0	0	0	0	0	0	0	0
Request for Medical Treatment	0	0	0	0	0	0	0	0
Consent to Marry	0	0	0	0	0	0	0	0
Totals	839	109	25	566	32	26	75	1,672
<u>Other</u>								
Other	21	2	0	7	1	0	1	32
Totals	21	2	0	7	1	0	1	32
All Referral Totals	1,493	198	43	993	56	40	458	3,281

Referral Reasons by Type of Offense, Race and Sex for CY 2008

	White Male	African American Male	Other Race Male	White Female	African American Female	Other Race Female	Unknown Race or Sex	Tota
<u>Delinquent</u>								
Traffic	113	5	2	46	0	0	4	170
Theft of Property	24	2	0	39	2	0	2	69
Assault	26	13	0	14	0	0	2	55
Possession/Consumption of Alcohol	24	1	1	16	0	0	1	43
Possession of Controlled Substances	30	5	0	4	0	0	0	39
Disorderly Conduct	21	1	0	4	1	0	3	30
Violation of Probation	15	2	0	12	0	0	1	30
Vandalism	15	3	0	5	0	0	0	23
Filing a False Police Report	8	0	0	8	0	0	0	16
Contempt of Court	7	0	0	2	1	0	0	10
Harassment	8	0	0	0	1	0	0	ç
Evading Arrest	4	2	1	0	0	0	0	7
Criminal Trespass	5	0	0	1	0	0	1	
Aggravated Assault	4	0	0	2	0	0	0	(
Unauthorized Use of a Vehicle	4	0	0	1	0	0	0	į
Public Intoxication	3	0	0	2	0	0	0	į
Burglary	4	0	0	0	0	0	0	
Reckless Endangerment	2	1	0	0	0	0	0	;
Criminal Attempt	2	0	0	1	0	0	0	
Resist Stop/Frisk/Halt/Arrest/Search	1	1	0	0	0	0	1	
1st Degree Murder	1	1	0	0	0	0	0	
Rape of a Child	2	0	0	0	0	0	0	
Other Drug Offenses	2	0	0	0	0	0	0	
Driving Under Influence (DUI)	1	0	0	1	0	0	0	
Criminal Homicide	0	0	1	0	0	0	0	
Aggravated Rape	1	0	0	0	0	0	0	
Aggravated Sexual Battery	1	0	0	0	0	0	0	
Other Sexual Offenses	0	1	0	0	0	0	0	
Arson	0	0	0	1	0	0	0	
Aggravated Burglary	1	0	0	0	0	0	0	
Jnlawful Carrying / Poss of a Weapon	1	0	0	0	0	0	0	
Escape	1	0	0	0		0	-	
•				1	0		0	
Criminal Impersonation Local Ordinances	0	0	0	•	0	0	0	
/iolation of Wildlife Regulations	1	0	0	0	0	0	0	
	0	0	0	1	0	0	0	
2nd Degree Murder Aggravated Vehicular Homicide	0	0	0	0	0	0	0	
	0	0	0	0	0	0	0	
Esp. Aggravated Robbery	0	0	0	0	0	0	0	
Esp. Aggravated Kidnapping	0	0	0	0	0	0	0	
Aggravated Robbery	0	0	0	0	0	0	0	
Aggravated Kidnapping	0	0	0	0	0	0	0	
Aggravated Child Abuse / Neglect	0	0	0	0	0	0	0	
Rape	0	0	0	0	0	0	0	
/oluntary Manslaughter	0	0	0	0	0	0	0	
/ehicular Homicide	0	0	0	0	0	0	0	
Sexual Abuse of a Child	0	0	0	0	0	0	0	
Robbery	0	0	0	0	0	0	0	
Criminally Negligent Homicide	0	0	0	0	0	0	0	
Attempted Crime Against a Person	0	0	0	0	0	0	0	
Aggravated Arson	0	0	0	0	0	0	0	
orgery	0	0	0	0	0	0	0	
Worthless Checks	0	0	0	0	0	0	0	

Referral Reasons by Type of Offense, Race and Sex for CY 2008

		White Male	African American Male	Other Race Male	White Female	African American Female	Other Race Female	Unknown Race or Sex	Total
<u>Delinguent</u>									
Illegal Poss/Use of Credit/Debit Card	S	0	0	0	0	0	0	0	0
Cruelty to Animals		0	0	0	0	0	0	0	0
Sale of Controlled Substances		0	0	0	0	0	0	0	0
Carrying Weapons on School Propert	tv	0	0	0	0	0	0	0	Ò
Aggravated Criminal Trespass	-,	0	0	0	0	0	0	0	Ò
Failure to Appear		0	0	0	0	0	0	0	Ò
Gambling		0	0	0	0	0	0	0	Ò
Violation of Aftercare		0	0	0	0	0	0	0	Ò
	otals	332	38	5	161	5	0	15	556
<u>Status</u>									
In-State Runaway		37	7	1	16	0	1	4	66
Violation of a Valid Court Order		30	3	0	12	2	1	6	54
Truancy		25	2	1	16	3	2	4	5
Unruly Behavior		24	2	0	19	1	0	3	49
Violation of Curfew		14	3	3	16	0	0	2	38
Possession of Tobacco Products		1	0	0	0	0	0	0	
Out-of-State Runaway		0	0	0	0	0	0	0	
	otals	131	17	5	79	6	4	19	26
Dependency and Neglect									
Dependency / Neglect		29	1	2	29	1	1	5	68
Termination of Parental Rights		6	0	0	5	0	0	1	1:
Sexually Abused Child		0	0	0	0	0	0	0	(
Physically Abused Child		0	0	0	0	0	0	0	(
To	otals	35	1	2	34	1	1	6	8
Other Violations									
Violation of Pretrial Diversion		0	0	0	0	0	0	0	(
Violation of Informal Adjustment		0	0	0	0	0	0	0	
To	otals	0	0	0	0	0	0	0	
Special Proceedings									
Judicial Review		839	109	25	566	32	26	75	1,67
Child Support		133	31	6	144	11	9	341	67
Custody		2	0	0	2	0	0	1	
Administrative Review		0	0	0	0	0	0	0	(
Foster Care Review		0	0	0	0	0	0	0	(
Visitation		0	0	0	0	0	0	0	(
Paternity / Legitimation		0	0	0	0	0	0	0	
Request for Medical Treatment		0	0	0	0	0	0	0	(
Consent to Marry		0	0	0	0	0	0	0	(
·	otals	974	140	31	712	43	35	417	2,35
<u>Other</u>									
Other		21	2	0	7	1	0	1	3
To	otals	21	2	0	7	1	0	1	32
		4 400	400		222		40	4=0	
All Referral To	otais	1,493	198	43	993	56	40	458	3,28

Top 4 Referral Reasons by Race and Sex for CY 2008

Sex	Race	Referral Reason	Total
Male			
	White	Judicial Review	839
		2. Child Support	133
		3. Traffic	113
		4. In-State Runaway	37
	African American	Judicial Review	109
		2. Child Support	31
		3. Assault	13
		4. In-State Runaway	7
	Other Race	Judicial Review	25
		2. Child Support	6
		3. Violation of Curfew	3
		4. Dependency / Neglect	2
Female			
	White	Judicial Review	566
		2. Child Support	144
		3. Traffic	46
		4. Theft of Property	39
	African American	1. Judicial Review	32
		2. Child Support	11
		3. Truancy	3
		Violation of a Valid Court Order	2
	Other Race	1. Judicial Review	26
		2. Child Support	9
		3. Truancy	2
		4. In-State Runaway	1
Unknown			
	Unknown	Child Support	341
		2. Judicial Review	75
		3. Violation of a Valid Court Order	6
		Dependency / Neglect	5

Top 4 Referral Reasons by Race and Sex and by Type of Offense for CY 2008

Sex	Race	Referral Type	Referral Reason	Tota
Male	White	Delinquent	1. Traffic	11
		•	2. Possession of Controlled Substances	3
			3. Assault	2
			4. Theft of Property	2
		Status	1. In-State Runaway	3
			2. Violation of a Valid Court Order	3
			3. Truancy	2
			4. Unruly Behavior	2
		Dependency and Neglect	Dependency / Neglect	2
		, ,	Termination of Parental Rights	
		Special Proceedings	Judicial Review	83
		op committee committee	2. Child Support	13
			3. Custody	
		Other	1. Other	2
Male	African American	Delinquent	1. Assault	1
		·	2. Traffic	
			3. Possession of Controlled Substances	
			4. Vandalism	
		Status	1. In-State Runaway	
			Violation of a Valid Court Order	
			3. Violation of Curfew	
			4. Truancy	
		Dependency and Neglect	Dependency / Neglect	
		Special Proceedings	Judicial Review	10
		Special Freedomings	2. Child Support	3
		Other	1. Other	
Male	Other Race	Delinquent	1. Traffic	
		·	2. Criminal Homicide	
			3. Evading Arrest	
			4. Possession/Consumption of Alcohol	
		Status	Violation of Curfew	
			2. Truancy	
			3. In-State Runaway	
		Dependency and Neglect	Dependency / Neglect	
		Special Proceedings	Judicial Review	2
		, , , , , , , , , , , , , , , , , , , ,	2. Child Support	

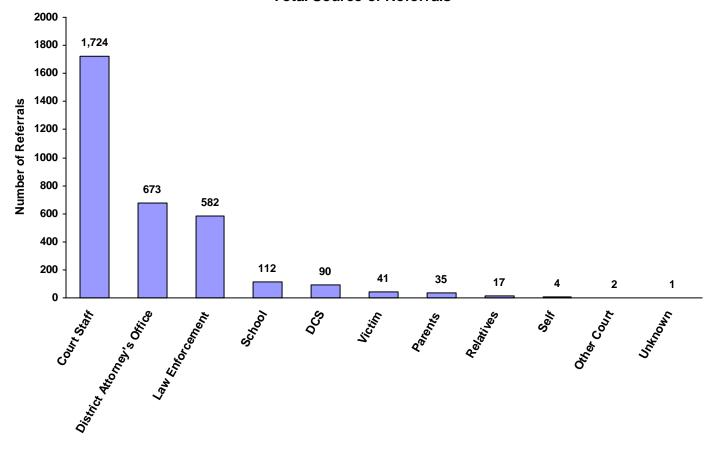
Top 4 Referral Reasons by Race and Sex and by Type of Offense for CY 2008

Sex	Race	Referral Type	Re	ferral Reason	Tota
Female	White	Delinquent	1.	Traffic	4
		·	2.	Theft of Property	3
			3.	Possession/Consumption of Alcohol	1
				Assault	1
		Status	1.	Unruly Behavior	1
			2.	Violation of Curfew	1
			3.	In-State Runaway	1
				Truancy	1
		Dependency and Neglect		Dependency / Neglect	2
				Termination of Parental Rights	
		Special Proceedings	1.	Judicial Review	56
			2.	Child Support	14
			3.	Custody	
		Other	1.	Other	
emale	African American	Delinquent	1.	Theft of Property	
			2.	Contempt of Court	
			3.	Harassment	
			4.	Disorderly Conduct	
		Status	1.	Truancy	
			2.	Violation of a Valid Court Order	
			3.	Unruly Behavior	
		Dependency and Neglect	1.	Dependency / Neglect	
		Special Proceedings	1.	Judicial Review	3
			2.	Child Support	1
		Other	1.	Other	
emale	Other Race	Status	1.	Truancy	
			2.	In-State Runaway	
			3.	Violation of a Valid Court Order	
		Dependency and Neglect	1.	Dependency / Neglect	
		Special Proceedings	1.	Judicial Review	2
			2.	Child Support	
				- "	
nknowr	Unknown	Delinquent		Traffic	
				Disorderly Conduct	
				Theft of Property	
		•		Assault	
		Status		Violation of a Valid Court Order	
				In-State Runaway	
				Truancy	
				Unruly Behavior	
		Dependency and Neglect	1.	, , ,	
				Termination of Parental Rights	
		Special Proceedings	1.		34
			2.		7
				Custody	
		Other	1	Other	

Source of Referrals by Race and Sex for CY 2008

	White Male	African American Male	Other Race Male	White Female	African American Female	Other Race Female	Unknown Race or Sex	Total	% of Total Referrals
Law Enforcement	347	38	7	164	3	1	22	582	17.74%
Parents	15	1	1	17	0	0	1	35	1.07%
Relatives	7	0	0	8	1	0	1	17	0.52%
Self	4	0	0	0	0	0	0	4	0.12%
School	63	8	1	23	5	3	9	112	3.41%
CSA	0	0	0	0	0	0	0	0	0.00%
DCS	36	4	3	40	0	1	6	90	2.74%
Other State Department	0	0	0	0	0	0	0	0	0.00%
District Attorney's Office	133	31	6	144	11	9	339	673	20.51%
Court Staff	873	109	24	579	33	26	80	1,724	52.54%
Social Agency	0	0	0	0	0	0	0	0	0.00%
Other Court	0	0	0	2	0	0	0	2	0.06%
Victim	15	7	0	16	3	0	0	41	1.25%
Child & Parent	0	0	0	0	0	0	0	0	0.00%
Hospital	0	0	0	0	0	0	0	0	0.00%
Unknown	0	0	1	0	0	0	0	1	0.03%
Other	0	0	0	0	0	0	0	0	0.00%
Totals	1,493	198	43	993	56	40	458	3,281	

Total Source of Referrals



Six Most Frequent Referral Reasons by Source, Race and Sex for CY 2008

	White Male	African American Male	Other Race Male	White Female	African American Female	Other Race Female	Unknown Race or Sex	Tota
Law Enforcement								
1 . Traffic	111	5	2	46	0	0	4	168
2 . In-State Runaway	35	7	0	13	0	1	4	60
3 . Theft of Property	23	1	0	30	0	0	2	5(
4 . Possession / Consumption of Alcohol	21	1	1	16	0	0	1	4
5 . Violation of Curfew	14	3	3	16	0	0	1	3
6. Assault	17	5	0	9	0	0	2	3
Parents Parents								
1 . Unruly Behavior	6	1	0	8	0	0	1	1
2. Dependency / Neglect	4	0	0	6	0	0	0	1
3. Assault	1	0	0	1	0	0	0	
1. In-State Runaway	0	0	1	1	0	0	0	
5. Violation of a Valid Court Order	2	0	0	0	0	0	0	
6. Possession of Controlled Substances	1	0	0	0	0	0	0	
Relatives								
I . Dependency / Neglect	7	0	0	6	1	0	1	1
2. Custody	0	0	0	1	0	0	0	
3. Unruly Behavior	0	0	0	1	0	0	0	
4. NO REFERRAL SUBMITTED	0	0	0	0	0	0	0	
<u>Self</u>								
1. Other	3	0	0	0	0	0	0	
2. Traffic	1	0	0	0	0	0	0	
3. NO REFERRAL SUBMITTED	0	0	0	0	0	0	0	
<u>School</u>								
I . Truancy	25	2	1	16	3	2	4	5
2. Violation of a Valid Court Order	10	2	0	4	2	1	3	2
3. Possession of Controlled Substances	9	1	0	1	0	0	0	1
1. Assault	3	3	0	0	0	0	0	
5. Unruly Behavior	3	0	0	1	0	0	1	
6. Disorderly Conduct	3	0	0	0	0	0	1	
Community Service Agencies								
1 . NO REFERRAL SUBMITTED	0	0	0	0	0	0	0	
Department of Children's Services								
. Dependency / Neglect	18	1	2	17	0	1	4	4
2. Judicial Review	2	3	1	11	0	0	0	1
3. Termination of Parental Rights	6	0	0	5	0	0	1	1
L. Violation of a Valid Court Order	1	0	0	4	0	0	0	
5. Custody	2	0	0	1	0	0	1	
6. Violation of Probation	4	0	0	0	0	0	0	
Other State Department								
1. NO REFERRAL SUBMITTED	0	0	0	0	0	0	0	

Six Most Frequent Referral Reasons by Source, Race and Sex for CY 2008

	White Male	African American Male	Other Race Male	White Female	African American Female	Other Race Female	Unknown Race or Sex	Total
District Attorney's Office								
1 . Child Support	133	31	6	144	11	9	339	673
Court Staff								
1. Judicial Review	835	106	24	555	32	26	75	1,653
2. Violation of Probation	9	2	0	12	0	0	1	24
3. Violation of a Valid Court Order	15	1	0	4	0	0	3	23
4. Contempt of Court	6	0	0	2	1	0	0	9
5 . Possession of Controlled Substances	2	0	0	1	0	0	0	3
6 . Disorderly Conduct	2	0	0	0	0	0	0	2
Social Agency								
1. NO REFERRAL SUBMITTED	0	0	0	0	0	0	0	0
Other Court								
1. Arson	0	0	0	1	0	0	0	1
2 . In-State Runaway	0	0	0	1	0	0	0	1
3. NO REFERRAL SUBMITTED	0	0	0	0	0	0	0	0
<u>Victim</u>								
1. Assault	5	5	0	3	0	0	0	13
2. Theft of Property	1	1	0	9	2	0	0	13
3. Filing a False Police Report	0	0	0	4	0	0	0	4
4. Harassment	2	0	0	0	1	0	0	3
5. Vandalism	3	0	0	0	0	0	0	3
6 . Criminal Trespass	1	0	0	0	0	0	0	1
Child & Parent								
1. NO REFERRAL SUBMITTED	0	0	0	0	0	0	0	0
<u>Hospital</u>								
1 . NO REFERRAL SUBMITTED	0	0	0	0	0	0	0	0
<u>Unknown</u>								
1 . Criminal Homicide	0	0	1	0	0	0	0	1
2. NO REFERRAL SUBMITTED	0	0	0	0	0	0	0	0
<u>Other</u>								
1. NO REFERRAL SUBMITTED	0	0	0	0	0	0	0	0

Source of Referrals by Type of Offense, Race and Sex for CY 2008

		White Male	African American Male	Other Race Male	White Female	African American Female	Other Race Female	Unknown Race or Sex	Total
<u>Delinquent</u>									
Law Enforcement		264	25	4	121	1	0	13	428
Court Staff		22	2	0	18	1	0	1	44
Victim		14	7	0	16	3	0	0	40
School		22	4	0	2	0	0	1	29
DCS		6	0	0	1	0	0	0	7
Parents		3	0	0	2	0	0	0	5
Other Court		0	0	0	1	0	0	0	1
Self		1	0	0	0	0	0	0	1
Unknown		0	0	1	0	0	0	0	1
Child & Parent		0	0	0	0	0	0	0	0
CSA		0	0	0	0	0	0	0	0
District Attorney's Office		0	0	0	0	0	0	0	0
Hospital		0	0	0	0	0	0	0	0
Other		0	0	0	0	0	0	0	0
Other State Department		0	0	0	0	0	0	0	0
Relatives		0	0	0	0	0	0	0	0
Social Agency		0	0	0	0	0	0	0	0
	Totals	332	38	5	161	5	0	15	556
Status/Unruly									
Law Enforcement		65	11	3	37	1	1	6	124
School		40	4	1	21	5	3	8	82
Court Staff		16	1	0	6	0	0	4	27
Parents		8	1	1	9	0	0	1	20
DCS		1	0	0	4	0	0	0	5
Other Court		0	0	0	1	0	0	0	1
Relatives		0	0	0	1	0	0	0	1
Victim		1	0	0	0	0	0	0	1
Child & Parent		0	0	0	0	0	0	0	0
CSA		0	0	0	0	0	0	0	0
District Attorney's Office		0	0	0	0	0	0	0	0
Hospital		0	0	0	0	0	0	0	0
Other		0	0	0	0	0	0	0	0
Other State Department		0	0	0	0	0	0	0	0
Self		0	0	0	0	0	0	0	0
Social Agency		0	0	0	0	0	0	0	0
		0	^	0	0	0	0	^	^
Unknown		0	0	U	U	U	U	0	0

Source of Referrals by Type of Offense, Race and Sex for CY 2008

	White Male	/ lilioi loai	Other n Race Male	White Female	African American Female	Other Race Female	Unknown Race or Sex	Total
Dependency and Neglect								
DCS	24	1	2	22	0	1	5	55
Relatives	7	0	0	6	1	0	1	15
Parents	4	0	0	6	0	0	0	10
Child & Parent	C	0	0	0	0	0	0	0
Court Staff	(0	0	0	0	0	0	0
CSA	C	0	0	0	0	0	0	0
District Attorney's Office	(0	0	0	0	0	0	0
Hospital	C	0	0	0	0	0	0	0
Law Enforcement	(0	0	0	0	0	0	0
Other	(0	0	0	0	0	0	0
Other Court	(0	0	0	0	0	0	0
Other State Department	C	0	0	0	0	0	0	0
School	C	0	0	0	0	0	0	0
Self	C	0	0	0	0	0	0	0
Social Agency	(0	0	0	0	0	0	0
Unknown	C	0	0	0	0	0	0	0
Victim	(0	0	0	0	0	0	0
То	tals 35	5 1	2	34	1	1	6	80
Other Violations Child & Parent	(0	0	0	0	0	0	0
Court Staff	(0	0	0	0	0	0	0
CSA	C	0	0	0	0	0	0	0
DCS	C	0	0	0	0	0	0	0
District Attorney's Office	C	0	0	0	0	0	0	0
Hospital	C	0	0	0	0	0	0	0
Law Enforcement	C	0	0	0	0	0	0	0
Other	C	0	0	0	0	0	0	0
Other Court	(0	0	0	0	0	0	0
Other State Department	(0	0	0	0	0	0	0
Parents	C		0	0	0	0	0	0
Relatives	(0	0	0	0	0	0
School	C	0	0	0	0	0	0	0
Self	(0	0	0	0	0	0	0
Social Agency	(0	0	0	0	0	0	0
Unknown	(0	0	0	0	0	0	0
Victim	(0	0	0	0	0	0	0
_	tals (0	0	0	0	0	0	0

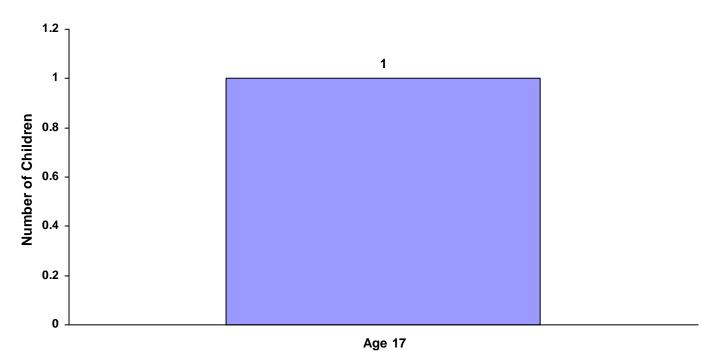
Source of Referrals by Type of Offense, Race and Sex for CY 2008

	White Male	African American Male	Other Race Male	White Female	African American Female	Other Race Female	Unknown Race or Sex	Total
Special Proceedings								
Court Staff	835	106	24	555	32	26	75	1,653
District Attorney's Office	133	31	6	144	11	9	339	673
DCS	4	3	1	12	0	0	1	21
Law Enforcement	1	0	0	0	0	0	2	3
Relatives	0	0	0	1	0	0	0	1
School	1	0	0	0	0	0	0	1
Child & Parent	0	0	0	0	0	0	0	0
CSA	0	0	0	0	0	0	0	0
Hospital	0	0	0	0	0	0	0	0
Other	0	0	0	0	0	0	0	0
Other Court	0	0	0	0	0	0	0	0
Other State Department	0	0	0	0	0	0	0	0
Parents	0	0	0	0	0	0	0	0
Self	0	0	0	0	0	0	0	0
Social Agency	0	0	0	0	0	0	0	0
Unknown	0	0	0	0	0	0	0	0
Victim	0	0	0	0	0	0	0	0
Tot	als 974	140	31	712	43	35	417	2,352
Other Law Enforcement	17	2	0	6	1	0	1	27
Self	3	0	0	0	0	0	0	3
DCS	1	0	0	1	0	0	0	2
Child & Parent	0	0	0	0	0	0	0	0
Court Staff	0	0	0	0	0	0	0	0
CSA	0	0	0	0	0	0	0	0
District Attorney's Office	0	0	0	0	0	0	0	0
Hospital	0	0	0	0	0	0	0	0
Other	0	0	0	0	0	0	0	0
Other Court	0	0	0	0	0	0	0	0
Other State Department	0	0	0	0	0	0	0	0
Parents	0	0	0	0	0	0	0	0
Relatives	0	0	0	0	0	0	0	0
School	0	0	0	0	0	0	0	0
Social Agency	0	0	0	0	0	0	0	0
Unknown	0	0	0	0	0	0	0	0
Victim	0	0	0	0	0	0	0	0
Tot	als 21	2	0	7	1	0	1	32
All Referral Source Tot	als 1,493	198	43	993	56	40	458	3,281

Children Referred for Unlawful Carrying/Possession of a Weapon for CY 2008 Total Children = 1,154

	White Male	African American Male	Other Race Male	White Female	African American Female	Other Race Female	Unknown Race or Sex	Total	% of All Children Referred
Age Under 1	0	0	0	0	0	0	0	0	0.00%
Age 1	0	0	0	0	0	0	0	0	0.00%
Age 2	0	0	0	0	0	0	0	0	0.00%
Age 3	0	0	0	0	0	0	0	0	0.00%
Age 4	0	0	0	0	0	0	0	0	0.00%
Age 5	0	0	0	0	0	0	0	0	0.00%
Age 6	0	0	0	0	0	0	0	0	0.00%
Age 7	0	0	0	0	0	0	0	0	0.00%
Age 8	0	0	0	0	0	0	0	0	0.00%
Age 9	0	0	0	0	0	0	0	0	0.00%
Age 10	0	0	0	0	0	0	0	0	0.00%
Age 11	0	0	0	0	0	0	0	0	0.00%
Age 12	0	0	0	0	0	0	0	0	0.00%
Age 13	0	0	0	0	0	0	0	0	0.00%
Age 14	0	0	0	0	0	0	0	0	0.00%
Age 15	0	0	0	0	0	0	0	0	0.00%
Age 16	0	0	0	0	0	0	0	0	0.00%
Age 17	1	0	0	0	0	0	0	1	0.09%
Age 18	0	0	0	0	0	0	0	0	0.00%
Age 19 and Over	0	0	0	0	0	0	0	0	0.00%
Totals	1	0	0	0	0	0	0	1	

Total Children Referred for Unlawfully Carrying/Possessing Weapons



Children Referred for Carrying Weapons on School Property for CY 2008 Total Children = 1,154

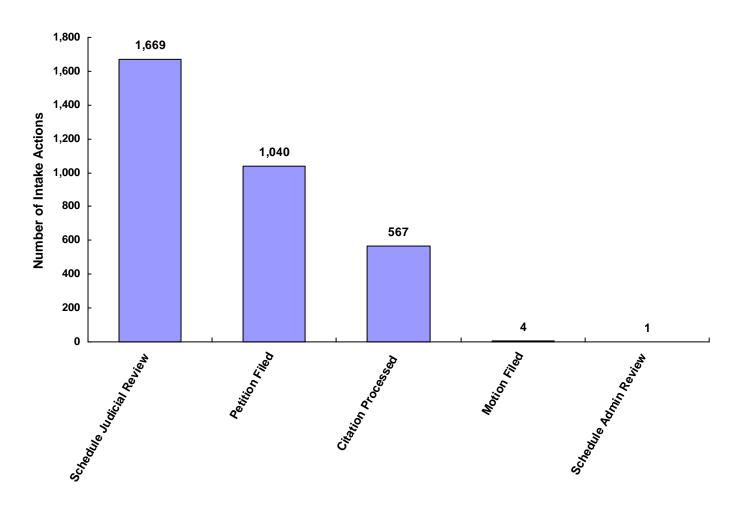
	White Male	/ tillollouii	Other Race Male	White Female	African American Female	Other Race Female	Unknown Race or Sex	Total	% of Children Referred
Age Under 1	0	0	0	0	0	0	0	0	0.00%
Age 1	0	0	0	0	0	0	0	0	0.00%
Age 2	0	0	0	0	0	0	0	0	0.00%
Age 3	0	0	0	0	0	0	0	0	0.00%
Age 4	0	0	0	0	0	0	0	0	0.00%
Age 5	0	0	0	0	0	0	0	0	0.00%
Age 6	0	0	0	0	0	0	0	0	0.00%
Age 7	0	0	0	0	0	0	0	0	0.00%
Age 8	0	0	0	0	0	0	0	0	0.00%
Age 9	0	0	0	0	0	0	0	0	0.00%
Age 10	0	0	0	0	0	0	0	0	0.00%
Age 11	0	0	0	0	0	0	0	0	0.00%
Age 12	0	0	0	0	0	0	0	0	0.00%
Age 13	0	0	0	0	0	0	0	0	0.00%
Age 14	0	0	0	0	0	0	0	0	0.00%
Age 15	0	0	0	0	0	0	0	0	0.00%
Age 16	0	0	0	0	0	0	0	0	0.00%
Age 17	0	0	0	0	0	0	0	0	0.00%
Age 18	0	0	0	0	0	0	0	0	0.00%
Age 19 and Over	0	0	0	0	0	0	0	0	0.00%
7	Totals 0	0	0	0	0	0	0	0	

Total Children Referred for Carrying Weapons on School Property

Intake Actions at Referral by Race and Sex for CY 2008

	White Male	African American Male	Other Race Male	White Female	African American Female	Other Race Female	Unknown Race or Sex	Total	% of Total Referrals
Petition Filed	335	54	10	248	19	13	361	1,040	31.70%
Motion Filed	3	0	0	1	0	0	0	4	0.12%
Citation Processed	315	35	8	181	5	1	22	567	17.28%
Paternity Processed Notice	0	0	0	0	0	0	0	0	0.00%
Schedule Judicial Review	839	109	25	563	32	26	75	1,669	50.87%
Schedule Admin Review	1	0	0	0	0	0	0	1	0.03%
Schedule Foster Care Review	0	0	0	0	0	0	0	0	0.00%
Unknown	0	0	0	0	0	0	0	0	0.00%
Does Not Apply	0	0	0	0	0	0	0	0	0.00%
Other	0	0	0	0	0	0	0	0	0.00%
Totals	1,493	198	43	993	56	40	458	3,281	

Total Intake Actions at Referral



Intake Actions of Referrals by Class of Offense, Race and Sex for CY 2008

	White Male	African American Male	Other Race Male	White Female	African American Female	Other Race Female	Unknown Race or Sex	Tota
Offenses Against Persons								
Citation Processed	23	6	0	13	0	0	2	44
Petition Filed	13	10	1	3	0	0	0	27
Scheduling of Judicial Review	1	0	0	0	0	0	0	•
Motion Filed	0	0	0	0	0	0	0	(
Notification of Paternity Processed	0	0	0	0	0	0	0	
Scheduling of Administrative Review	0	0	0	0	0	0	0	(
Scheduling of Foster Care Review	0	0	0	0	0	0	0	
Unknown	0	0	0	0	0	0	0	(
Does Not Apply	0	0	0	0	0	0	0	(
Other	0	0	0	0	0	0	0	(
Totals	37	16	1	16	0	0	2	72
Offenses Against Property Citation Processed Petition Filed	23 25	5 0	0	40 6	2	0	2	7: 3
Motion Filed	0	0	0	0	0	0	0	(
Notification of Paternity Processed	0	0	0	0	0	0	0	
Scheduling of Judicial Review	0	0	0	0	0	0	0	
Scheduling of Administrative Review	0	0	0	0	0	0	0	(
Scheduling of Foster Care Review	0	0	0	0	0	0	0	
Unknown	0	0	0	0	0	0	0	(
Does Not Apply	0	0	0	0	0	0	0	
Other	0	0	0	0	0	0	0	(
Totals	48	5	0	46	2	0	2	103
Illegal Conduct	404	40				•		•
Citation Processed	184	12	4	77	1	0	9	28
Petition Filed	61	5	0	22	2	0	2	9:
Motion Filed	1	0	0	0	0	0	0	
Scheduling of Judicial Review	1	0	0	0	0	0	0	
Notification of Paternity Processed	0	0	0	0	0	0	0	
Scheduling of Administrative Review Scheduling of Foster Care Review	0	0	0	0	0	0	0	
-	0	0	0	0	0	0	0	
Unknown	0	0	0	0	0	0	0	
Does Not Apply Other	0	0	0	0	0	0	0	
Ollici	0	0	0	0	0	0	0	

Intake Actions of Referrals by Class of Offense, Race and Sex for CY 2008

	White Male	African American Male	Other Race Male	White Female	African American Female	Other Race Female	Unknown Race or Sex	Total
Status Offenses								
Citation Processed	68	11	4	45	1	1	8	138
Petition Filed	63	6	1	34	5	3	11	123
Motion Filed	0	0	0	0	0	0	0	0
Notification of Paternity Processed	0	0	0	0	0	0	0	0
Scheduling of Judicial Review	0	0	0	0	0	0	0	0
Scheduling of Administrative Review	0	0	0	0	0	0	0	0
Scheduling of Foster Care Review	0	0	0	0	0	0	0	0
Unknown	0	0	0	0	0	0	0	0
Does Not Apply	0	0	0	0	0	0	0	0
Other	0	0	0	0	0	0	0	0
Totals	131	17	5	79	6	4	19	261
Petition Filed Motion Filed	35 0	1 0	2	34 0	1 0	1 0	6 0	80
				_				
Citation Processed	0	0	0	0	0	0	0	0
Notification of Paternity Processed	0	0	0	0	0	0	0	0
Scheduling of Judicial Review	0	0	0	0	0	0	0	0
Scheduling of Administrative Review	0	0	0	0	0	0	0	Ċ
Scheduling of Foster Care Review	0	0	0	0	0	0	0	C
Unknown	0	0	0	0	0	0	0	Ć
Does Not Apply	0	0	0	0	0	0	0	(
Other	0	0	0	0	0	0	0	C
Totals	35	1	2	34	1	1	6	80
Other Violation Proceedings Petition Filed	0	0	0	0	0	0	0	
	0	0	0	0	0	0	0	(
Motion Filed Citation Processed	0	0	0	0	0	0	0	(
	0	0	0	0	0	0	0	(
Notification of Paternity Processed	0	0	0	0	0	0	U	
Scheduling of Administrative Review	0	0	0	0	0	0	0	(
Scheduling of Administrative Review	0	0	0	0	0	0	0	(
Scheduling of Foster Care Review	0	0	0	0	0	0	0	(
Unknown	0	0	0	0	0	0	0	(
Does Not Apply	0	0	0	0	0	0	0	(
Other	0	0	0	0	0	0	0	
Totals	0	0	0	0	0	0	0	(

Intake Actions of Referrals by Class of Offense, Race and Sex for CY 2008

	White Male	African American Male	Other Race Male	White Female	African American Female	Other Race Female	Unknown Race or Sex	Tota
<u>Parentage</u>								
Petition Filed	135	31	6	146	11	9	342	680
Motion Filed	0	0	0	0	0	0	0	(
Citation Processed	0	0	0	0	0	0	0	(
Notification of Paternity Processed	0	0	0	0	0	0	0	(
Scheduling of Judicial Review	0	0	0	0	0	0	0	
Scheduling of Administrative Review	0	0	0	0	0	0	0	(
Scheduling of Foster Care Review	0	0	0	0	0	0	0	(
Unknown	0	0	0	0	0	0	0	(
Does Not Apply	0	0	0	0	0	0	0	
Other	0	0	0	0	0	0	0	(
Totals	135	31	6	146	11	9	342	680
Special Proceedings								
Scheduling of Judicial Review	837	109	25	563	32	26	75	1,667
Petition Filed	1	0	0	2	0	0	0	;
Motion Filed	0	0	0	1	0	0	0	,
Scheduling of Administrative Review	1	0	0	0	0	0	0	,
Citation Processed	0	0	0	0	0	0	0	
Notification of Paternity Processed	0	0	0	0	0	0	0	
Scheduling of Foster Care Review	0	0	0	0	0	0	0	
Unknown	0	0	0	0	0	0	0	
Does Not Apply	0	0	0	0	0	0	0	
Other	0	0	0	0	0	0	0	(
Totals	839	109	25	566	32	26	75	1,67
<u>Other</u>								
Citation Processed	17	1	0	6	1	0	1	2
Petition Filed	2	1	0	1	0	0	0	
Motion Filed	2	0	0	0	0	0	0	
Notification of Paternity Processed	0	0	0	0	0	0	0	
Scheduling of Judicial Review	0	0	0	0	0	0	0	
Scheduling of Administrative Review	0	0	0	0	0	0	0	
Scheduling of Foster Care Review	0	0	0	0	0	0	0	
Unknown	0	0	0	0	0	0	0	(
Does Not Apply	0	0	0	0	0	0	0	
Other	0	0	0	0	0	0	0	
Totals	21	2	0	7	1	0	1	32
All Intake Action Totals	1,493	198	43	993	56	40	458	3,28

Detention Statistics at Referral by Individual Child by Race and Sex for CY 2008

	White Male	African American Male	Other Race Male	White Female	African American Female	Other Race Female	Unknown Race or Sex	Total	% of Total Children
Does Not Apply	449	56	15	365	21	13	218	1,137	98.53%
Juvenile Detention Facility	8	2	0	1	0	1	2	14	1.21%
Non-Secure Placement	1	1	0	0	0	0	0	2	0.17%
Other	1	0	0	0	0	0	0	1	0.09%
Jail - Complete Separation	0	0	0	0	0	0	0	0	0.00%
Jail - Partial Separation	0	0	0	0	0	0	0	0	0.00%
Jail - No Separation	0	0	0	0	0	0	0	0	0.00%
Psychiatric Hospital	0	0	0	0	0	0	0	0	0.00%
Unknown	0	0	0	0	0	0	0	0	0.00%
Totals	459	59	15	366	21	14	220	1,154	

Detention Statistics at Referral by Individual Case for CY 2008

	Cases	% of Total Cases
Does Not Apply	3,058	97.05%
Juvenile Detention Facility	78	2.48%
Non-Secure Placement	11	0.35%
Unknown	3	0.10%
Other	1	0.03%
Jail - Complete Separation	0	0.00%
Jail - Partial Separation	0	0.00%
Jail - No Separation	0	0.00%
Psychiatric Hospital	0	0.00%
	3,151	100.00%

Detention Statistics above are reported separately by Child and by Case. One child may have multiple cases.

Does Not Apply: Refers to cases not eligible for detention due to the type of Referral or the decision not to detain.

Placement after Secure Detention Hearing by Individual Child by Race and Sex for CY 2008

	White Male	African American Male	Other Race Male	White Female	African American Female	Other Race Female	Unknown Race or Sex	Total	% of Total Children
Does Not Apply	451	55	14	366	21	14	219	1,140	98.79%
Returned to Prior Living Arr	4	3	1	0	0	0	1	9	0.78%
Juvenile Detention Facility	2	0	0	0	0	0	0	2	0.17%
Unknown	1	1	0	0	0	0	0	2	0.17%
Other	1	0	0	0	0	0	0	1	0.09%
Jail	0	0	0	0	0	0	0	0	0.00%
Shelter / Group Home	0	0	0	0	0	0	0	0	0.00%
Foster Family Home	0	0	0	0	0	0	0	0	0.00%
Psychiatric Hospital	0	0	0	0	0	0	0	0	0.00%
Totals	459	59	15	366	21	14	220	1,154	

Placement after Secure Detention Hearing by Individual Case for CY 2008

	Cases	% of Total Cases
Does Not Apply	3,092	98.13%
Returned to Prior Living Arrangement	28	0.89%
Unknown	15	0.48%
Juvenile Detention Facility	9	0.29%
Shelter / Group Home	6	0.19%
Other	1	0.03%
Jail	0	0.00%
Foster Family Home	0	0.00%
Psychiatric Hospital	0	0.00%
	3,151	100.00%

Detention Statistics above are reported separately by Child and by Case. One child may have multiple cases.

Does Not Apply: Refers to cases not eligible for detention due to the type of Referral or the decision not to detain.

Dispositional Procedures for CY 2008

Procedures used to Dispose or Adjust all Referrals

	Number	% of All Referrals
Formally Adjudicated	773	23.56%
Informally Adjusted	18	0.55%
Transfer to Adult Court Hearings and Charges Cleared	2	0.06%
Otherwise Handled	2,488	75.83%
	3,281	100.00%

Referrals Disposed by Formal Adjudicatory Proceedings

	Number	% of All Referrals
Dismissed	86	2.62%
Retired / Nolle Prosequi	0	0.00%
Complaint Substantiated Delinquent	400	12.19%
Complaint Substantiated Status Offender	286	8.72%
Complaint Substantiated Dependent/Neglect	1	0.03%
Complaint Substantiated Abused	0	0.00%
Complaint Substantiated Mentally III	0	0.00%
	773	23.56%

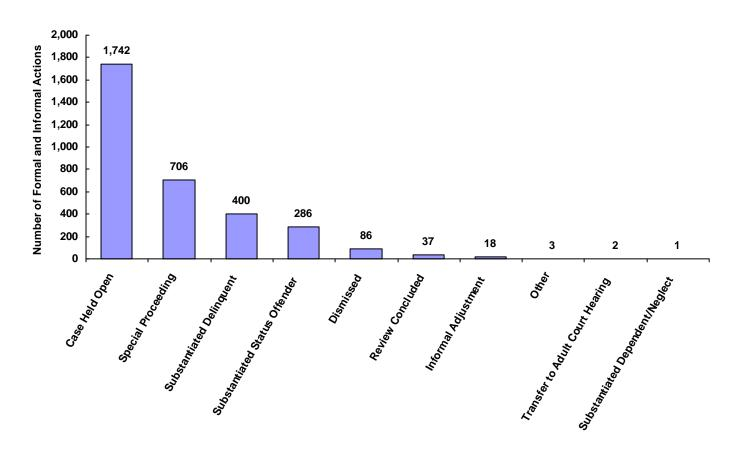
Referrals Disposed by Other Actions

	Number	% of All Referrals
Informal Adjustment	18	0.55%
Transfer to Adult Court Hearing	2	0.06%
Charges Cleared by Transfer to Adult Court	0	0.00%
Pretrial Diversion	0	0.00%
Special Proceeding	706	21.52%
Review Concluded	37	1.13%
Case Held Open	1,742	53.09%
Other	3	0.09%
Unknown	0	0.00%
	2,508	76.44%

Formal and Informal Actions by Race and Sex for CY 2008

	White Male	African American Male	Other Race Male	White Female	African American Female	Other Race Female	Unknown Race or Sex	Total	% of Total Referrals
Dismissed	52	8	1	23	2	0	0	86	2.62%
Retired / Nolle Prosequi	0	0	0	0	0	0	0	0	0.00%
Substantiated Delinquent	229	29	2	116	6	1	17	400	12.19%
Substantiated Status Offender	167	11	5	85	3	2	13	286	8.72%
Substantiated Dependent/Neglect	0	0	0	1	0	0	0	1	0.03%
Substantiated Abused	0	0	0	0	0	0	0	0	0.00%
Substantiated Mentally III	0	0	0	0	0	0	0	0	0.00%
Informal Adjustment	5	1	0	10	0	0	2	18	0.55%
Pretrial Diversion	0	0	0	0	0	0	0	0	0.00%
Transfer to Adult Court Hearing	1	1	0	0	0	0	0	2	0.06%
Cleared by Transfer to Adult Court	0	0	0	0	0	0	0	0	0.00%
Special Proceeding	150	36	6	150	11	10	343	706	21.52%
Review Concluded	23	2	0	12	0	0	0	37	1.13%
Case Held Open	865	110	29	594	34	27	83	1,742	53.09%
Unknown	0	0	0	0	0	0	0	0	0.00%
Other	1	0	0	2	0	0	0	3	0.09%
Totals	1,493	198	43	993	56	40	458	3,281	

Total Formal and Informal Actions



Formal and Informal Actions by Type of Offense, Race and Sex for CY 2008

	White Male	African American Male	Other Race Male	White Female	African American Female	Other Race Female	Unknown Race or Sex	Total
<u>Delinquent</u>								
Complaint Substantiated Delinquent	188	27	2	98	4	0	10	329
Complaint Substantiated Status Offender	94	3	0	45	0	0	3	145
Dismissed	35	5	1	11	1	0	0	53
Case Held Open	14	2	2	6	0	0	2	26
Transfer to Adult Court Hearing	1	1	0	0	0	0	0	2
Complaint Substantiated Dependent/Neglect	0	0	0	1	0	0	0	1
Retired / Nolle Prosequi	0	0	0	0	0	0	0	0
Complaint Substantiated Abused	0	0	0	0	0	0	0	0
Complaint Substantiated Mentally III	0	0	0	0	0	0	0	0
Informal Adjustment	0	0	0	0	0	0	0	0
Pretrial Diversion	0	0	0	0	0	0	0	0
Charges Cleared by Transfer to Adult Court	0	0	0	0	0	0	0	0
Special Proceeding	0	0	0	0	0	0	0	0
Review Concluded	0	0	0	0	0	0	0	0
Unknown	0	0	0	0	0	0	0	0
Other	0	0	0	0	0	0	0	0
Totals	332	38	5	161	5	0	15	556
<u>Status</u>								
Complaint Substantiated Status Offender	67	6	5	40	3	2	10	133
Complaint Substantiated Delinquent	31	2	0	12	1	1	6	53
Dismissed	14	2	0	7	1	0	0	24
Special Proceeding	11	5	0	6	0	1	1	24
Informal Adjustment	5	1	0	10	0	0	2	18
Case Held Open	3	1	0	4	1	0	0	9
Retired / Nolle Prosequi	0	0	0	0	0	0	0	0
Complaint Substantiated Dependent/Neglect	0	0	0	0	0	0	0	0
Complaint Substantiated Abused	0	0	0	0	0	0	0	0
Complaint Substantiated Mentally III	0	0	0	0	0	0	0	0
Pretrial Diversion	0	0	0	0	0	0	0	0
Transfer to Adult Court Hearing	0	0	0	0	0	0	0	0
Charges Cleared by Transfer to Adult Court	0	0	0	0	0	0	0	0
Review Concluded	0	0	0	0	0	0	0	0
Unknown	0	0	0	0	0	0	0	0
	^	0	0	0	0	0	0	0
Other	0	0	0	U	U	U	U	U

Formal and Informal Actions by Type of Offense, Race and Sex for CY 2008

	White Male	African American Male	Other Race Male	White Female	African American Female	Other Race Female	Unknown Race or Sex	Total
Dependency and Neglect								
Case Held Open	29	0	2	28	1	1	5	66
Dismissed	1	0	0	4	0	0	0	5
Special Proceeding	4	0	0	0	0	0	1	5
Other	1	0	0	2	0	0	0	3
Complaint Substantiated Status Offender	0	1	0	0	0	0	0	1
Retired / Nolle Prosegui	0	0	0	0	0	0	0	0
Complaint Substantiated Delinquent	0	0	0	0	0	0	0	0
Complaint Substantiated Dependent/Neglect	0	0	0	0	0	0	0	0
Complaint Substantiated Abused	0	0	0	0	0	0	0	0
Complaint Substantiated Mentally III	0	0	0	0	0	0	0	0
Informal Adjustment	0	0	0	0	0	0	0	0
Pretrial Diversion	0	0	0	0	0	0	0	0
Transfer to Adult Court Hearing	0	0	0	0	0	0	0	0
Charges Cleared by Transfer to Adult Court	0	0	0	0	0	0	0	Ö
Review Concluded	0	0	0	0	0	0	0	0
Unknown	0	0	0	0	0	0	0	0
Tatala	0.5			0.4				00
Totals	35	1	2	34	1	1	6	80
Other Violations								
Dismissed	0	0	0	0	0	0	0	0
Retired / Nolle Prosequi	0	0	0	0	0	0	0	0
Complaint Substantiated Delinquent	0	0	0	0	0	0	0	0
Complaint Substantiated Status Offender	0	0	0	0	0	0	0	0
Complaint Substantiated Status Cherider Complaint Substantiated Dependent/Neglect	0	0	0	0	0	0	0	0
Complaint Substantiated Dependent/Neglect Complaint Substantiated Abused	0	0	0	0	0	0	0	0
Complaint Substantiated Abused Complaint Substantiated Mentally III	0	0	0	0	0	0	0	0
Informal Adjustment	0	0	0	0	0	0	0	0
Pretrial Diversion	0	0	0	0	0	0	0	0
Transfer to Adult Court Hearing	0	0	0	0	0	0	0	0
Charges Cleared by Transfer to Adult Court	0	0	0	0	0	0	0	0
Special Proceeding	0	0	0	0	0	0	0	0
Review Concluded	0	0	0	0	0	0	0	0
Case Held Open	0	0	0	0	0	0	0	0
Unknown	0	0	0	0	0	0	0	0
Other	0	0	0	0	0	0	0	0
Outo	U	U	U	U	U	U	U	U
		0						

Formal and Informal Actions by Type of Offense, Race and Sex for CY 2008

	White Male	African American Male	Other Race Male	White Female	African American Female	Other Race Female	Unknown Race or Sex	Total
Special Proceedings								
Case Held Open	815	107	25	555	32	26	76	1,636
Special Proceeding	133	31	6	144	11	9	341	675
Review Concluded	23	2	0	12	0	0	0	37
Complaint Substantiated Status Offender	3	0	0	0	0	0	0	3
Complaint Substantiated Delinquent	0	0	0	1	0	0	0	1
Dismissed	0	0	0	0	0	0	0	(
Retired / Nolle Prosequi	0	0	0	0	0	0	0	(
Complaint Substantiated Dependent/Neglect	0	0	0	0	0	0	0	(
Complaint Substantiated Abused	0	0	0	0	0	0	0	C
Complaint Substantiated Mentally III	0	0	0	0	0	0	0	C
Informal Adjustment	0	0	0	0	0	0	0	(
Pretrial Diversion	0	0	0	0	0	0	0	(
Transfer to Adult Court Hearing	0	0	0	0	0	0	0	(
Charges Cleared by Transfer to Adult Court	0	0	0	0	0	0	0	(
Unknown	0	0	0	0	0	0	0	
Other	0	0	0	0	0	0	0	(
Totals	974	140	31	712	43	35	417	2,352
Other Complaint Substantiated Delinquent	10	0	0	5	1	0	1	17
Case Held Open	4	0	0	1	0	0	0	
Dismissed	2	1	0	1	0	0	0	
Complaint Substantiated Status Offender	3	1	0	0	0	0	0	-
Special Proceeding	2	0	0	0	0	0	0	2
Retired / Nolle Prosequi	0	0	0	0	0	0	0	
Complaint Substantiated Dependent/Neglect	0	0	0	0	0	0	0	Ò
Complaint Substantiated Abused	0	0	0	0	0	0	0	ì
Complaint Substantiated Mentally III	0	0	0	0	0	0	0	Ò
Informal Adjustment	0	0	0	0	0	0	0	ì
Pretrial Diversion	0	0	0	0	0	0	0	ì
Transfer to Adult Court Hearing	0	0	0	0	0	0	0	ì
Charges Cleared by Transfer to Adult Court	0	0	0	0	0	0	0	ì
Review Concluded	0	0	0	0	0	0	0	Ò
Unknown	0	0	0	0	0	0	0	Ì
Other	0	0	0	0	0	0	0	Ò
		2	0	7	1	0	1	32
Totals	21		U		•		•	

	White Male	African American Male	Other Race Male	White Female	African American Female	Other Race Female	Unknown Race or Sex	Total
Offenses Against Persons								
Complaint Substantiated Delinquent	29	13	0	12	0	0	2	56
Case Held Open	4	1	1	3	0	0	0	9
Dismissed	3	1	0	1	0	0	0	5
Transfer to Adult Court Hearing	1	1	0	0	0	0	0	2
Retired / Nolle Prosequi	0	0	0	0	0	0	0	(
Complaint Substantiated Status Offender	0	0	0	0	0	0	0	C
Complaint Substantiated Dependent/Neglect	0	0	0	0	0	0	0	0
Complaint Substantiated Abused	0	0	0	0	0	0	0	O
Complaint Substantiated Mentally III	0	0	0	0	0	0	0	0
Informal Adjustment	0	0	0	0	0	0	0	0
Pretrial Diversion	0	0	0	0	0	0	0	C
Charges Cleared by Transfer to Adult Court	0	0	0	0	0	0	0	C
Special Proceeding	0	0	0	0	0	0	0	C
Review Concluded	0	0	0	0	0	0	0	Ć
Unknown	0	0	0	0	0	0	0	C
Other	0	0	0	0	0	0	0	C
Totals	37	16	1	46	0	0		70
. 3.410		10	<u>'</u>	16	U	U	2	12
Offenses Against Property Complaint Substantiated Delinquent	40 7	4 1	0	43	2 0	0 0	2 0	91
Offenses Against Property Complaint Substantiated Delinquent Dismissed	40	4	0	43	2	0	2	91
Offenses Against Property Complaint Substantiated Delinquent Dismissed Case Held Open	40 7	4	0	43 0	2 0	0	2 0	91 8 3
Offenses Against Property Complaint Substantiated Delinquent Dismissed Case Held Open Complaint Substantiated Dependent/Neglect	40 7 1	4 1 0	0 0 0	43 0 2	2 0 0	0 0 0	2 0 0	91 8 3
Offenses Against Property Complaint Substantiated Delinquent Dismissed Case Held Open Complaint Substantiated Dependent/Neglect Retired / Nolle Prosequi	40 7 1 0	4 1 0 0	0 0 0	43 0 2 1	2 0 0	0 0 0 0	2 0 0 0	91 8 3 1
Offenses Against Property Complaint Substantiated Delinquent Dismissed Case Held Open Complaint Substantiated Dependent/Neglect Retired / Nolle Prosequi Complaint Substantiated Status Offender	40 7 1 0	4 1 0 0	0 0 0 0	43 0 2 1 0	2 0 0 0	0 0 0 0	2 0 0 0	91 8 3 1 0
Offenses Against Property Complaint Substantiated Delinquent Dismissed Case Held Open Complaint Substantiated Dependent/Neglect Retired / Nolle Prosequi Complaint Substantiated Status Offender Complaint Substantiated Abused	40 7 1 0 0	4 1 0 0 0	0 0 0 0 0	43 0 2 1 0 0	2 0 0 0 0	0 0 0 0 0	2 0 0 0 0	91 8 3 1 0 0
Offenses Against Property Complaint Substantiated Delinquent Dismissed Case Held Open Complaint Substantiated Dependent/Neglect Retired / Nolle Prosequi Complaint Substantiated Status Offender Complaint Substantiated Abused Complaint Substantiated Mentally III	40 7 1 0 0 0	4 1 0 0 0 0 0	0 0 0 0 0	43 0 2 1 0 0	2 0 0 0 0 0	0 0 0 0 0	2 0 0 0 0 0	91 8 3 1 0 0
Offenses Against Property Complaint Substantiated Delinquent Dismissed Case Held Open Complaint Substantiated Dependent/Neglect Retired / Nolle Prosequi Complaint Substantiated Status Offender Complaint Substantiated Abused Complaint Substantiated Mentally III Informal Adjustment	40 7 1 0 0 0 0	4 1 0 0 0 0 0 0	0 0 0 0 0 0	43 0 2 1 0 0 0	2 0 0 0 0 0 0	0 0 0 0 0 0	2 0 0 0 0 0 0	91 8 3 1 0 0 0
Offenses Against Property Complaint Substantiated Delinquent Dismissed Case Held Open Complaint Substantiated Dependent/Neglect Retired / Nolle Prosequi Complaint Substantiated Status Offender Complaint Substantiated Abused Complaint Substantiated Mentally III Informal Adjustment Pretrial Diversion	40 7 1 0 0 0 0 0	4 1 0 0 0 0 0 0 0	0 0 0 0 0 0 0	43 0 2 1 0 0 0 0	2 0 0 0 0 0 0 0	0 0 0 0 0 0 0	2 0 0 0 0 0 0 0	91 8 3 1 0 0
Offenses Against Property Complaint Substantiated Delinquent Dismissed Case Held Open Complaint Substantiated Dependent/Neglect Retired / Nolle Prosequi Complaint Substantiated Status Offender Complaint Substantiated Abused Complaint Substantiated Mentally III Informal Adjustment Pretrial Diversion Transfer to Adult Court Hearing	40 7 1 0 0 0 0 0 0	4 1 0 0 0 0 0 0 0	0 0 0 0 0 0 0	43 0 2 1 0 0 0 0 0	2 0 0 0 0 0 0 0	0 0 0 0 0 0 0	2 0 0 0 0 0 0 0 0	91 8 3 1 0 0 0 0
Offenses Against Property Complaint Substantiated Delinquent Dismissed Case Held Open Complaint Substantiated Dependent/Neglect Retired / Nolle Prosequi Complaint Substantiated Status Offender Complaint Substantiated Abused Complaint Substantiated Mentally III Informal Adjustment Pretrial Diversion Transfer to Adult Court Hearing Charges Cleared by Transfer to Adult Court	40 7 1 0 0 0 0 0 0	4 1 0 0 0 0 0 0 0 0	0 0 0 0 0 0 0 0	43 0 2 1 0 0 0 0 0	2 0 0 0 0 0 0 0 0	0 0 0 0 0 0 0	2 0 0 0 0 0 0 0 0	91 8 3 1 0 0 0 0
Offenses Against Property Complaint Substantiated Delinquent Dismissed Case Held Open Complaint Substantiated Dependent/Neglect Retired / Nolle Prosequi Complaint Substantiated Status Offender Complaint Substantiated Abused Complaint Substantiated Mentally III Informal Adjustment Pretrial Diversion Transfer to Adult Court Hearing Charges Cleared by Transfer to Adult Court Special Proceeding	40 7 1 0 0 0 0 0 0 0 0	4 1 0 0 0 0 0 0 0 0	0 0 0 0 0 0 0 0 0	43 0 2 1 0 0 0 0 0 0 0	2 0 0 0 0 0 0 0 0 0	0 0 0 0 0 0 0 0	2 0 0 0 0 0 0 0 0 0	91 8 3 1 0 0 0 0 0
Offenses Against Property Complaint Substantiated Delinquent Dismissed Case Held Open Complaint Substantiated Dependent/Neglect Retired / Nolle Prosequi Complaint Substantiated Status Offender Complaint Substantiated Abused Complaint Substantiated Mentally III Informal Adjustment Pretrial Diversion Transfer to Adult Court Hearing Charges Cleared by Transfer to Adult Court Special Proceeding Review Concluded	40 7 1 0 0 0 0 0 0 0 0 0	4 1 0 0 0 0 0 0 0 0 0	0 0 0 0 0 0 0 0 0	43 0 2 1 0 0 0 0 0 0 0	2 0 0 0 0 0 0 0 0 0	0 0 0 0 0 0 0 0 0	2 0 0 0 0 0 0 0 0 0	91 8 3 1 0 0 0 0 0 0
Offenses Against Property Complaint Substantiated Delinquent Dismissed Case Held Open Complaint Substantiated Dependent/Neglect Retired / Nolle Prosequi Complaint Substantiated Status Offender Complaint Substantiated Abused Complaint Substantiated Mentally III Informal Adjustment Pretrial Diversion Transfer to Adult Court Hearing Charges Cleared by Transfer to Adult Court Special Proceeding Review Concluded Unknown Other	40 7 1 0 0 0 0 0 0 0 0 0	4 1 0 0 0 0 0 0 0 0 0 0	0 0 0 0 0 0 0 0 0 0	43 0 2 1 0 0 0 0 0 0 0 0	2 0 0 0 0 0 0 0 0 0	0 0 0 0 0 0 0 0 0	2 0 0 0 0 0 0 0 0 0 0	91 8 3 1 0 0 0 0 0 0 0 0 0 0 0 0

	White Male	African American Male	Other Race Male	White Female	African American Female	Other Race Female	Unknown Race or Sex	Total
Illegal Conduct								
Complaint Substantiated Delinquent	119	10	2	43	2	0	6	182
Complaint Substantiated Status Offender	94	3	0	45	0	0	3	145
Dismissed	25	3	1	10	1	0	0	40
Case Held Open	9	1	1	1	0	0	2	14
Retired / Nolle Prosequi	0	0	0	0	0	0	0	0
Complaint Substantiated Dependent/Neglect	0	0	0	0	0	0	0	0
Complaint Substantiated Abused	0	0	0	0	0	0	0	0
Complaint Substantiated Mentally III	0	0	0	0	0	0	0	0
Informal Adjustment	0	0	0	0	0	0	0	0
Pretrial Diversion	0	0	0	0	0	0	0	0
Transfer to Adult Court Hearing	0	0	0	0	0	0	0	0
Charges Cleared by Transfer to Adult Court	0	0	0	0	0	0	0	0
Special Proceeding	0	0	0	0	0	0	0	0
Review Concluded	0	0	0	0	0	0	0	0
Unknown	0	0	0	0	0	0	0	0
Other	0	0	0	0	0	0	0	0
Totals	247	17	4	99	3	0	11	381
Complaint Substantiated Delinquent	67 31	6 2	5 0	40 12	3 1	2 1	10 6	53
Complaint Substantiated Status Offender Complaint Substantiated Delinquent Dismissed	31 14	2 2		12 7				53 24
Complaint Substantiated Status Offender Complaint Substantiated Delinquent Dismissed Special Proceeding	31	2	0	12 7 6	1	1	6	53 24 24
Complaint Substantiated Status Offender Complaint Substantiated Delinquent Dismissed Special Proceeding Informal Adjustment	31 14	2 2	0 0	12 7	1 1	1 0	6 0	53 24 24
Complaint Substantiated Status Offender Complaint Substantiated Delinquent Dismissed Special Proceeding Informal Adjustment Case Held Open	31 14 11	2 2 5	0 0 0	12 7 6	1 1 0	1 0 1	6 0 1	53 24 24 18
Complaint Substantiated Status Offender Complaint Substantiated Delinquent Dismissed Special Proceeding Informal Adjustment Case Held Open Retired / Nolle Prosequi	31 14 11 5	2 2 5 1	0 0 0 0	12 7 6 10	1 1 0 0	1 0 1 0	6 0 1 2	53 24 24 18 9
Complaint Substantiated Status Offender Complaint Substantiated Delinquent Dismissed Special Proceeding Informal Adjustment Case Held Open Retired / Nolle Prosequi Complaint Substantiated Dependent/Neglect	31 14 11 5 3 0	2 2 5 1 1 0	0 0 0 0 0 0	12 7 6 10 4 0	1 1 0 0 1	1 0 1 0 0 0	6 0 1 2 0	53 24 24 18 9
Complaint Substantiated Status Offender Complaint Substantiated Delinquent Dismissed Special Proceeding Informal Adjustment Case Held Open Retired / Nolle Prosequi Complaint Substantiated Dependent/Neglect Complaint Substantiated Abused	31 14 11 5 3	2 2 5 1 1	0 0 0 0 0	12 7 6 10 4 0	1 1 0 0 1	1 0 1 0 0	6 0 1 2 0	53 24 24 18 9 0
Complaint Substantiated Status Offender Complaint Substantiated Delinquent Dismissed Special Proceeding Informal Adjustment Case Held Open Retired / Nolle Prosequi Complaint Substantiated Dependent/Neglect Complaint Substantiated Abused Complaint Substantiated Mentally III	31 14 11 5 3 0	2 2 5 1 1 0	0 0 0 0 0 0 0	12 7 6 10 4 0 0	1 1 0 0 1 0	1 0 1 0 0 0 0	6 0 1 2 0 0	53 24 24 18 9 0
Complaint Substantiated Status Offender Complaint Substantiated Delinquent Dismissed Special Proceeding Informal Adjustment Case Held Open Retired / Nolle Prosequi Complaint Substantiated Dependent/Neglect Complaint Substantiated Abused	31 14 11 5 3 0 0	2 2 5 1 1 0 0	0 0 0 0 0 0	12 7 6 10 4 0 0	1 1 0 0 1 0 0	1 0 1 0 0 0 0	6 0 1 2 0 0 0	53 24 24 18 9 0 0
Complaint Substantiated Status Offender Complaint Substantiated Delinquent Dismissed Special Proceeding Informal Adjustment Case Held Open Retired / Nolle Prosequi Complaint Substantiated Dependent/Neglect Complaint Substantiated Abused Complaint Substantiated Mentally III Pretrial Diversion Transfer to Adult Court Hearing	31 14 11 5 3 0 0	2 2 5 1 1 0 0 0	0 0 0 0 0 0 0	12 7 6 10 4 0 0	1 1 0 0 1 0 0 0 0 0	1 0 1 0 0 0 0	6 0 1 2 0 0 0 0 0 0	53 24 24 18 9 0 0
Complaint Substantiated Status Offender Complaint Substantiated Delinquent Dismissed Special Proceeding Informal Adjustment Case Held Open Retired / Nolle Prosequi Complaint Substantiated Dependent/Neglect Complaint Substantiated Abused Complaint Substantiated Mentally III Pretrial Diversion Transfer to Adult Court Hearing Charges Cleared by Transfer to Adult Court	31 14 11 5 3 0 0 0	2 2 5 1 1 0 0 0	0 0 0 0 0 0 0 0	12 7 6 10 4 0 0 0 0	1 1 0 0 1 0 0 0 0	1 0 1 0 0 0 0 0 0	6 0 1 2 0 0 0 0 0	53 24 24 18 9 0 0 0
Complaint Substantiated Status Offender Complaint Substantiated Delinquent Dismissed Special Proceeding Informal Adjustment Case Held Open Retired / Nolle Prosequi Complaint Substantiated Dependent/Neglect Complaint Substantiated Abused Complaint Substantiated Mentally III Pretrial Diversion Transfer to Adult Court Hearing	31 14 11 5 3 0 0 0 0	2 2 5 1 1 0 0 0 0	0 0 0 0 0 0 0 0 0	12 7 6 10 4 0 0 0 0 0	1 1 0 0 1 0 0 0 0 0	1 0 1 0 0 0 0 0 0	6 0 1 2 0 0 0 0 0 0	53 24 24 18 9 0 0 0 0
Complaint Substantiated Status Offender Complaint Substantiated Delinquent Dismissed Special Proceeding Informal Adjustment Case Held Open Retired / Nolle Prosequi Complaint Substantiated Dependent/Neglect Complaint Substantiated Abused Complaint Substantiated Mentally III Pretrial Diversion Transfer to Adult Court Hearing Charges Cleared by Transfer to Adult Court	31 14 11 5 3 0 0 0 0 0	2 2 5 1 1 0 0 0 0 0	0 0 0 0 0 0 0 0 0	12 7 6 10 4 0 0 0 0 0	1 1 0 0 1 0 0 0 0 0 0	1 0 1 0 0 0 0 0 0 0	6 0 1 2 0 0 0 0 0 0	53 24 24 18 9 0 0 0 0 0
Complaint Substantiated Status Offender Complaint Substantiated Delinquent Dismissed Special Proceeding Informal Adjustment Case Held Open Retired / Nolle Prosequi Complaint Substantiated Dependent/Neglect Complaint Substantiated Abused Complaint Substantiated Mentally III Pretrial Diversion Transfer to Adult Court Hearing Charges Cleared by Transfer to Adult Court Review Concluded	31 14 11 5 3 0 0 0 0 0 0	2 2 5 1 1 0 0 0 0 0 0	0 0 0 0 0 0 0 0 0	12 7 6 10 4 0 0 0 0 0 0	1 1 0 0 1 0 0 0 0 0 0	1 0 1 0 0 0 0 0 0 0 0	6 0 1 2 0 0 0 0 0 0 0	18 9 0 0 0 0

	White Male	African American Male	Other Race Male	White Female	African American Female	Other Race Female	Unknown Race or Sex	Total
Dependency/Neglect								
Case Held Open	29	0	2	28	1	1	5	66
Dismissed	1	0	0	4	0	0	0	5
Special Proceeding	4	0	0	0	0	0	1	5
Other	1	0	0	2	0	0	0	3
Complaint Substantiated Status Offender	0	1	0	0	0	0	0	1
Retired / Nolle Prosequi	0	0	0	0	0	0	0	0
Complaint Substantiated Delinquent	0	0	0	0	0	0	0	C
Complaint Substantiated Dependent/Neglect	0	0	0	0	0	0	0	0
Complaint Substantiated Abused	0	0	0	0	0	0	0	C
Complaint Substantiated Mentally III	0	0	0	0	0	0	0	0
Informal Adjustment	0	0	0	0	0	0	0	C
Pretrial Diversion	0	0	0	0	0	0	0	C
Transfer to Adult Court Hearing	0	0	0	0	0	0	0	0
Charges Cleared by Transfer to Adult Court	0	0	0	0	0	0	0	(
Review Concluded	0	0	0	0	0	0	0	(
Unknown	0	0	0	0	0	0	0	0
- / :		_	_					
Totals	35	1	2	34	1	1	6	80
Other Violation Proceedings Dismissed	0	0	0	0	0	0	0	(
Other Violation Proceedings Dismissed Retired / Nolle Prosequi	0	0	0	0	0	0	0	0
Other Violation Proceedings Dismissed Retired / Nolle Prosequi Complaint Substantiated Delinquent	0 0 0	0 0 0	0 0 0	0 0 0	0 0 0	0 0 0	0 0 0	(
Other Violation Proceedings Dismissed Retired / Nolle Prosequi Complaint Substantiated Delinquent Complaint Substantiated Status Offender	0 0 0 0	0 0 0 0	0 0 0	0 0 0	0 0 0 0	0 0 0 0	0 0 0 0	(
Other Violation Proceedings Dismissed Retired / Nolle Prosequi Complaint Substantiated Delinquent Complaint Substantiated Status Offender Complaint Substantiated Dependent/Neglect	0 0 0 0	0 0 0 0	0 0 0 0	0 0 0 0	0 0 0 0	0 0 0 0	0 0 0 0	(
Other Violation Proceedings Dismissed Retired / Nolle Prosequi Complaint Substantiated Delinquent Complaint Substantiated Status Offender Complaint Substantiated Dependent/Neglect Complaint Substantiated Abused	0 0 0 0 0	0 0 0 0 0	0 0 0 0 0	0 0 0 0 0	0 0 0 0 0	0 0 0 0 0	0 0 0 0 0	()
Other Violation Proceedings Dismissed Retired / Nolle Prosequi Complaint Substantiated Delinquent Complaint Substantiated Status Offender Complaint Substantiated Dependent/Neglect Complaint Substantiated Abused Complaint Substantiated Mentally III	0 0 0 0 0	0 0 0 0 0 0	0 0 0 0 0	0 0 0 0 0	0 0 0 0 0 0	0 0 0 0 0	0 0 0 0 0	
Other Violation Proceedings Dismissed Retired / Nolle Prosequi Complaint Substantiated Delinquent Complaint Substantiated Status Offender Complaint Substantiated Dependent/Neglect Complaint Substantiated Abused Complaint Substantiated Mentally III Informal Adjustment	0 0 0 0 0 0	0 0 0 0 0 0	0 0 0 0 0 0	0 0 0 0 0 0	0 0 0 0 0 0 0	0 0 0 0 0 0	0 0 0 0 0 0	
Other Violation Proceedings Dismissed Retired / Nolle Prosequi Complaint Substantiated Delinquent Complaint Substantiated Status Offender Complaint Substantiated Dependent/Neglect Complaint Substantiated Abused Complaint Substantiated Mentally III Informal Adjustment Pretrial Diversion	0 0 0 0 0 0 0	0 0 0 0 0 0 0	0 0 0 0 0 0 0	0 0 0 0 0 0 0	0 0 0 0 0 0 0	0 0 0 0 0 0 0	0 0 0 0 0 0 0	
Other Violation Proceedings Dismissed Retired / Nolle Prosequi Complaint Substantiated Delinquent Complaint Substantiated Status Offender Complaint Substantiated Dependent/Neglect Complaint Substantiated Abused Complaint Substantiated Mentally III Informal Adjustment Pretrial Diversion Transfer to Adult Court Hearing	0 0 0 0 0 0 0 0	0 0 0 0 0 0 0	0 0 0 0 0 0 0	0 0 0 0 0 0 0	0 0 0 0 0 0 0 0	0 0 0 0 0 0 0	0 0 0 0 0 0 0	
Other Violation Proceedings Dismissed Retired / Nolle Prosequi Complaint Substantiated Delinquent Complaint Substantiated Status Offender Complaint Substantiated Dependent/Neglect Complaint Substantiated Abused Complaint Substantiated Mentally III Informal Adjustment Pretrial Diversion Transfer to Adult Court Hearing Charges Cleared by Transfer to Adult Court	0 0 0 0 0 0 0 0	0 0 0 0 0 0 0 0	0 0 0 0 0 0 0 0	0 0 0 0 0 0 0 0	0 0 0 0 0 0 0 0	0 0 0 0 0 0 0 0	0 0 0 0 0 0 0 0	
Other Violation Proceedings Dismissed Retired / Nolle Prosequi Complaint Substantiated Delinquent Complaint Substantiated Status Offender Complaint Substantiated Dependent/Neglect Complaint Substantiated Abused Complaint Substantiated Mentally III Informal Adjustment Pretrial Diversion Transfer to Adult Court Hearing Charges Cleared by Transfer to Adult Court Special Proceeding	0 0 0 0 0 0 0 0 0	0 0 0 0 0 0 0 0	0 0 0 0 0 0 0 0	0 0 0 0 0 0 0 0 0	0 0 0 0 0 0 0 0 0	0 0 0 0 0 0 0 0	0 0 0 0 0 0 0 0	
Other Violation Proceedings Dismissed Retired / Nolle Prosequi Complaint Substantiated Delinquent Complaint Substantiated Status Offender Complaint Substantiated Dependent/Neglect Complaint Substantiated Abused Complaint Substantiated Mentally III Informal Adjustment Pretrial Diversion Transfer to Adult Court Hearing Charges Cleared by Transfer to Adult Court Special Proceeding Review Concluded	0 0 0 0 0 0 0 0 0	0 0 0 0 0 0 0 0 0	0 0 0 0 0 0 0 0 0	0 0 0 0 0 0 0 0 0	0 0 0 0 0 0 0 0 0	0 0 0 0 0 0 0 0 0	0 0 0 0 0 0 0 0 0	
Other Violation Proceedings Dismissed Retired / Nolle Prosequi Complaint Substantiated Delinquent Complaint Substantiated Status Offender Complaint Substantiated Dependent/Neglect Complaint Substantiated Abused Complaint Substantiated Mentally III Informal Adjustment Pretrial Diversion Transfer to Adult Court Hearing Charges Cleared by Transfer to Adult Court Special Proceeding Review Concluded Case Held Open	0 0 0 0 0 0 0 0 0 0	0 0 0 0 0 0 0 0 0 0	0 0 0 0 0 0 0 0 0 0	0 0 0 0 0 0 0 0 0	0 0 0 0 0 0 0 0 0 0	0 0 0 0 0 0 0 0 0	0 0 0 0 0 0 0 0 0	
Other Violation Proceedings Dismissed Retired / Nolle Prosequi Complaint Substantiated Delinquent Complaint Substantiated Status Offender Complaint Substantiated Dependent/Neglect Complaint Substantiated Dependent/Neglect Complaint Substantiated Mentally III Informal Adjustment Pretrial Diversion Transfer to Adult Court Hearing Charges Cleared by Transfer to Adult Court Special Proceeding Review Concluded Case Held Open Unknown Other	0 0 0 0 0 0 0 0 0	0 0 0 0 0 0 0 0 0	0 0 0 0 0 0 0 0 0	0 0 0 0 0 0 0 0 0	0 0 0 0 0 0 0 0 0	0 0 0 0 0 0 0 0 0	0 0 0 0 0 0 0 0 0	80 0 0 0 0 0 0 0 0 0 0

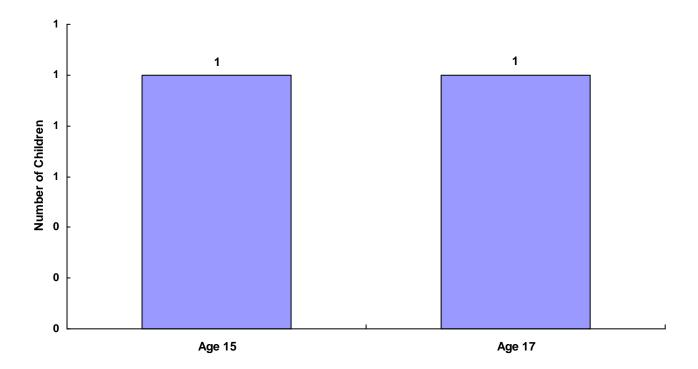
	White Male	African American Male	Other Race Male	White Female	African American Female	Other Race Female	Unknown Race or Sex	Total
<u>Parentage</u>								
Special Proceeding	133	31	6	144	11	9	341	675
Case Held Open	2	0	0	2	0	0	1	5
Dismissed	0	0	0	0	0	0	0	0
Retired / Nolle Prosequi	0	0	0	0	0	0	0	0
Complaint Substantiated Delinquent	0	0	0	0	0	0	0	0
Complaint Substantiated Status Offender	0	0	0	0	0	0	0	0
Complaint Substantiated Dependent/Neglect	0	0	0	0	0	0	0	0
Complaint Substantiated Abused	0	0	0	0	0	0	0	0
Complaint Substantiated Mentally III	0	0	0	0	0	0	0	0
Informal Adjustment	0	0	0	0	0	0	0	0
Pretrial Diversion	0	0	0	0	0	0	0	0
Transfer to Adult Court Hearing	0	0	0	0	0	0	0	0
Charges Cleared by Transfer to Adult Court	0	0	0	0	0	0	0	0
Review Concluded	0	0	0	0	0	0	0	C
Unknown	0	0	0	0	0	0	0	0
Other	0	0	0	0	0	0	0	0
Totals	135	31	6	146	11	9	342	680
Special Proceedings Case Held Open Review Concluded	813 23	107 2	25 0	553 12	32 0	26 0	75 0	1,631 37
Complaint Substantiated Status Offender	3	0	0	0	0	0	0	3
Complaint Substantiated Delinquent	0	0	0	1	0	0	0	1
Dismissed	0	0	0	0	0	0	0	0
Retired / Nolle Prosequi	0	0	0	0	0	0	0	0
Complaint Substantiated Dependent/Neglect	0	0	0	0	0	0	0	0
Complaint Substantiated Abused	0	0	0	0	0	0	0	0
Complaint Substantiated Mentally III	0	0	0	0	0	0	0	0
Informal Adjustment	0	0	0	0	0	0	0	0
Pretrial Diversion	0	0	0	0	0	0	0	0
Transfer to Adult Court Hearing	0	0	0	0	0	0	0	0
Charges Cleared by Transfer to Adult Court	0	0	0	0	0	0	0	0
Special Proceeding	0	0	0	0	0	0	0	0
Unknown	0	0	0	0	0	0	0	0
Other	0	0	0	0	0	0	0	0

	White Male	African American Male	Other Race Male	White Female	African American Female	Other Race Female	Unknown Race or Sex	Total
<u>Other</u>								
Complaint Substantiated Delinquent	10	0	0	5	1	0	1	17
Case Held Open	4	0	0	1	0	0	0	5
Dismissed	2	1	0	1	0	0	0	4
Complaint Substantiated Status Offender	3	1	0	0	0	0	0	4
Special Proceeding	2	0	0	0	0	0	0	2
Retired / Nolle Prosequi	0	0	0	0	0	0	0	0
Complaint Substantiated Dependent/Neglect	0	0	0	0	0	0	0	0
Complaint Substantiated Abused	0	0	0	0	0	0	0	0
Complaint Substantiated Mentally III	0	0	0	0	0	0	0	0
Informal Adjustment	0	0	0	0	0	0	0	0
Pretrial Diversion	0	0	0	0	0	0	0	0
Transfer to Adult Court Hearing	0	0	0	0	0	0	0	0
Charges Cleared by Transfer to Adult Court	0	0	0	0	0	0	0	0
Review Concluded	0	0	0	0	0	0	0	0
Unknown	0	0	0	0	0	0	0	0
Other	0	0	0	0	0	0	0	0
Totals	21	2	0	7	1	0	1	32
All Action Totals	1,493	198	43	993	56	40	458	3,281

Children Transferred to Adult Court by Age at Disposition Date, Race and Sex for CY 2008 Total Children = 1,154

	White Male	African American Male	Other Race Male	White Female	African American Female	Other Race Female	Unknown Race or Sex	Total	% of All Children Referred
Age Under 1	0	0	0	0	0	0	0	0	0.00%
Age 1	0	0	0	0	0	0	0	0	0.00%
Age 2	0	0	0	0	0	0	0	0	0.00%
Age 3	0	0	0	0	0	0	0	0	0.00%
Age 4	0	0	0	0	0	0	0	0	0.00%
Age 5	0	0	0	0	0	0	0	0	0.00%
Age 6	0	0	0	0	0	0	0	0	0.00%
Age 7	0	0	0	0	0	0	0	0	0.00%
Age 8	0	0	0	0	0	0	0	0	0.00%
Age 9	0	0	0	0	0	0	0	0	0.00%
Age 10	0	0	0	0	0	0	0	0	0.00%
Age 11	0	0	0	0	0	0	0	0	0.00%
Age 12	0	0	0	0	0	0	0	0	0.00%
Age 13	0	0	0	0	0	0	0	0	0.00%
Age 14	0	0	0	0	0	0	0	0	0.00%
Age 15	1	0	0	0	0	0	0	1	0.09%
Age 16	0	0	0	0	0	0	0	0	0.00%
Age 17	0	1	0	0	0	0	0	1	0.09%
Age 18	0	0	0	0	0	0	0	0	0.00%
Age 19 and Over	0	0	0	0	0	0	0	0	0.00%
Totals	1	1	0	0	0	0	0	2	

Total Children Transferred to Adult Court



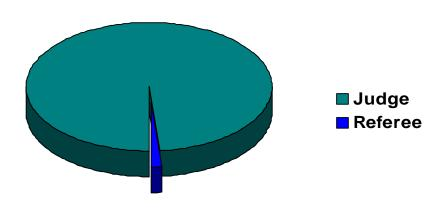
Outcomes by Type Of Disposition, Race and Sex for CY 2008

	White Male	African American Male	Other Race Male	White Female	African American Female	Other Race Female	Unknown Race or Sex	Tota
General Action Codes								
Held Open For Review	956	120	31	660	37	28	88	1,92
Fine	259	30	5	128	6	1	16	44
Public Service	213	26	5	122	5	1	14	38
Supervision / Probation to Juvenile Court	75	9	1	31	0	1	7	12
Case Dismissed	71	9	1	32	2	0	0	11
No Contact Order	36	6	0	36	2	0	4	8
Referred for Alcohol and Drug Counseling	47	1	0	10	0	0	0	5
Restitution	23	2	0	25	1	0	1	5
House Arrest	21	1	0	19	0	0	7	4
Driver's License Held Informally	13	0	0	3	0	0	0	1
Released from Probation	5	0	0	2	0	0	0	
Court Defined Curfew	1	0	0	0	0	0	0	
Case Retired or Nolle Prosequi	0	0	0	0	0	0	0	
Warned / Counseled	0	0	0	0	0	0	0	
Probation to Parents	0	0	0	0	0	0	0	
Referral to Another Entity for Superv/Servc	0	0	0	0	0	0	0	
Referred for Mental Health Counseling	0	0	0	0	0	0	0	
Referred to Alternative School	0	0	0	0	0	0	0	
Referred to Private Child Agency	0	0	0	0	0	0	0	
Referred to Defensive Driving School	0	0	0	0	0	0	0	
Referred to Alcohol Safety School	0	0	0	0	0	0	0	
Referral to Juvenile Court Educ-Based Pgm	0	0	0	0	0	0	0	
Voluntary Placement with DMHMR	0	0	0	0	0	0	0	
Private Mental Health Placement	0	0	0	0	0	0	0	
Private MR Placement	0	0	0	0	0	0	0	
Placement with City/Cnty Agcy/Facility	0	0	0	0	0	0	0	
Placement with Relative / Other Individual	0	0	0	0	0	0	0	
Runaway Returned	0	0	0	0	0	0	0	
Injunction Other than No Contact Order	0	0	0	0	0	0	0	
Dismissed from Informal Adjustment	0	0	0	0	0	0	0	
Dismissed from Pretrial Diversion	0	0	0	0	0	0	0	
Totals	1,720	204	43	1,068	53	31	137	3,25

Outcomes by Type Of Disposition, Race and Sex for CY 2008

	White Male	African American Male	Other Race Male	White Female	African American Female	Other Race Female	Unknown Race or Sex	Total
Formal Action Codes								
Placed Under a Valid Court Order	265	31	6	165	9	3	19	498
DCS Commitment - Custody	37	8	0	24	0	0	5	74
DCS Probation	27	0	0	6	0	0	3	36
Transfer to Another Juvenile Court for Dispo	10	6	0	4	1	0	0	21
Parental Rights Terminated	5	0	0	2	0	0	1	8
Transferred to Adult Court	1	1	0	0	0	0	0	2
DMHMR Involuntary Commitment	0	0	0	0	0	0	0	0
DCS Commitment - Determinate	0	0	0	0	0	0	0	0
DCS Commitment - Suspended	0	0	0	0	0	0	0	0
DCS Intensive Probation	0	0	0	0	0	0	0	0
Other Intensive Probation	0	0	0	0	0	0	0	0
Supervision by DCS	0	0	0	0	0	0	0	0
Parental Rights Not Terminated	0	0	0	0	0	0	0	0
Totals	345	46	6	201	10	3	28	639
Child Support Granted Court Costs	133 336	31 32	6 6	144 192	11 10	9	341 24	675 603
			6			9		
Court Costs Custody Changed								
Order of Reference to DCS	52 9	7 1	2 0	37 4	1 0	1 0	4 0	104 14
Child Support Terminated	0	0	0	1	0	0	0	14
Foster Care Terminated					0			
Foster Care Continued	0	0	0	0		0	0	0
Custody Unchanged	0	0	0	0	0	0	0	0
Visitation Changed	0	0		0	0	0	0	0
Visitation Unchanged	0	0	0	0	0	0	0	0
Voluntary Acknowledgement of Paternity	0				0		0	
Paternity Determined / Child Legitimated	0	0	0	0	0	0	0	0
Paternity Not Determ/Child Not Legitimated	0	0	0	0	0	0	0	0
Child Support Amended	-				-	-	-	_
Child Support Denied	0	0	0	0	0	0	0	0
Request for Medical Treatment Granted	0	0	0	0	0	0	0	C
Request for Medical Treatment Denied	0	0	0	0	0	0	0	0
Consent to Marry Granted	0	0	0	0	0	0	0	0
Consent to Marry Denied	0	0	0	0	0	0	0	0
Totals	530	71	14	378	22	13	369	1,397

Breakdown of Referrals by Court Personnel Executing the Action in CY 2008



	Referrals	% of Referrals
Judge	3,238	98.69%
Referee	43	1.31%
YSO	0	0.00%
Other	0	0.00%
Total	3,281	100.00%