

2008

State of Tennessee

Annual Juvenile Court Statistical Report

Hardeman County Breakdown

TABLE OF CONTENTS

Report Numbers Listed Below are shown at the Bottom of each Report, followed by the Report Page Number

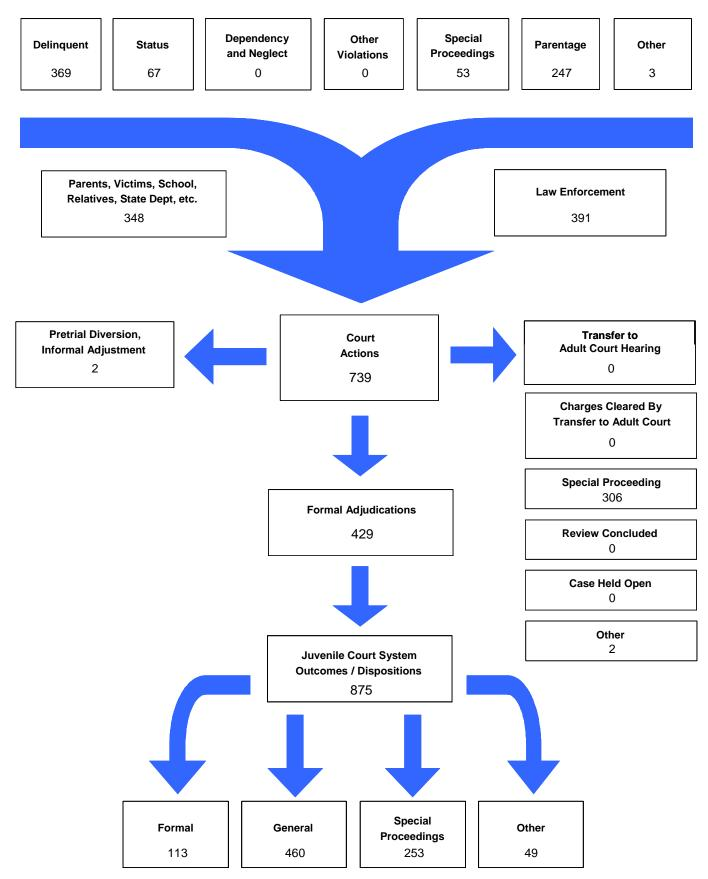
| Juvenile Court Referral Process Chart – The Juvenile Court Referral Process Chart – Referrals by Type of Offense Chart – Referrals by Type of Offense Chart – Referrals by Type of Offense Children and Referral Courts by Race and Sax Table – Children with Delinquent Referrals by Race and Sax Table – Children with Delinquent Referrals by Race and Sax Table – Children with Dependency/Neglect/Abuse Allagations by Race and Sax Table – Children with Dependency/Neglect/Abuse Allagations by Race and Sax Table – Referrals Delinquent Referrals by Race and Sax Table – Referrals Delenquent Referrals by Race and Sax Table – Referrals Delenquent Referrals by Race and Sax Table – Referrals Delenquent Referrals by Race and Sax Table – Referrals Delenquent Referrals by Race and Sax Table – Referrals Delenquent Referrals by Race and Sax Table – Referrals Delenquent Referrals by Race and Sax Table – Children Referred by Race and Sax Table/Chart – Children Referred by Race and Sax Table – Children Enrolled in School Table – Chart – Referrals by Race and Sax Table – Children Enrolled in School Table – Referral Sax Sac Add Sax Table – Referral Sac Add Sax Table – Children Referral Sac Add Sax Table – Children Enrolled in School Table | | Report Number |
|--|---|------------------|
| Chart - Delinquent, Dependent/Neglect/Abuse, and Status/Unruly Referrals 2 Chart - Referrals by Type of Offense 3 Chart - Referrals to Y Status/Unruly Offenses 4 Children and Referral Counts by Race and Sex 5 Table - Children with Dependency/Neglect/Abuse Allegations by Race and Sex 5 Table - Children with Dependency/Neglect/Abuse Allegations by Race and Sex 6 Table - Referrals Delinquent Referrals by Race and Sex 6 Table - Referrals Status/Unruly Referrals by Race and Sex 6 Table - Referrals Dependency/Neglect/Abuse Allegations by Race and Sex 6 Table - Referrals Status/Unruly Referrals by Race and Sex 6 Table/Chart - Children etferred by Age, Race and Sex 7 Table/Chart - Children of Hispanic Origin by Race and Sex 9 Table/Chart - Children of Hispanic Origin by Race and Sex 10 Table/Chart - Children of Hispanic Origin by Race and Sex 10 Table - Referrals by Type of Offense, Age Group, Race and Sex 10 Table - Chart - Living Arrangement at Time of Referral to Juvenile Court 13 Table - Chart - Children etferral by Race and Sex 13 Table - Chart - Envinde in School 13 Table - Children Torolled in School 1 | Juvenile Court Referral Process | |
| Chart - Referrals by Type of Offense3Chart - Referrals for Status/Unruly Offenses4Children and Referral Counts by Race and Sex5Table - Children with Dependency/Neglect/Abuse Allegations by Race and Sex5Table - Children with Dependency/Neglect/Abuse Allegations by Race and Sex6Table - Referrals Status/Unruly Referrals by Race and Sex6Table - Referrals Status/Unruly Referrals by Race and Sex6Table - Referrals Status/Unruly Referrals by Race and Sex6Table - Referrals Dependency/Neglect/Abuse Allegations by Race and Sex6Table/Chart - Referrals by Age Group, Race and Sex7Table/Chart - Children Referred by Age, Race and Sex9Table/Chart - Children Referred by Age, Race and Sex9Table/Chart - Children of Hispanic Origin by Race and Sex9Table/Chart - Living Arrangement at Time of Referral10Table/Chart - Living Arrangement at Time of Referral to Juvenile Court11Evender Enrolled in School13Table/Chart - Children Enrolled in School13Table/Chart - Living Arrangement at Time of Referral/Offense13Table/Chart - Children Sey, Race and Sex16Table/Chart - Children Enrolled in Special Education13Table - Referrals by Type of Offense, Race and Sex16Table - Referral Reasons by Sex and Class of Referral/Offense16Table - Top 4 Referral Reasons by Sex, Race and Sex16Table - Top 4 Referral Reasons by Sex, Race and Sex16Table - Top 4 Referral Reasons by Sex, Race and Sex16 </td <td>Chart – The Juvenile Court Referral Process</td> <td>1</td> | Chart – The Juvenile Court Referral Process | 1 |
| Chart – Referrals for Status/Unruly Offenses 4 Children and Referral Counts by Race and Sex 5 Table – Children with Deinquert Referrals by Race and Sex 5 Table – Children with Deindency/Neglect/Abuse Allegations by Race and Sex 6 Table – Children with Deindency/Neglect/Abuse Allegations by Race and Sex 6 Table – Children with Deindency/Neglect/Abuse Allegations by Race and Sex 6 Table – Children with Deindency/Neglect/Abuse Allegations by Race and Sex 6 Table/Chart – Referrals by Age Group, Race and Sex 6 Table/Chart – Children Referred by Age, Race and Sex 8 Table/Chart – Children Referred by Race and Sex 8 Table/Chart – Children Referred by Race and Sex 9 Table/Chart – Children of Hispanic Origin by Race and Sex 10 Table/Chart – Children of Hispanic Origin by Race and Sex 13 Table – Children of Hispanic Origin by Race and Sex 13 Table – Children Enrolled in Special Education 14 Table – Children Enrolled in Special Education 15 | Chart – Delinquent, Dependent/Neglect/Abuse, and Status/Unruly Referrals | 2 |
| Children and Referral Counts by Race and Sex 5 Table - Children with Delinquent Referrals by Race and Sex 5 Table - Children with Dependency/Neglect/Abuse Allegations by Race and Sex 6 Table - Referrals Delinquent Referrals by Race and Sex 6 Table - Referrals Dependency/Neglect/Abuse Allegations by Race and Sex 6 Table - Referrals Dependency/Neglect/Abuse Allegations by Race and Sex 6 Table/Chart - Referrals by Race and Sex 7 Table/Chart - Children Referred by Age, Race and Sex 9 Table/Chart - Children Referred by Race and Sex 9 Table/Chart - Children of Hispanic Origin by Race and Sex 9 Table/Chart - Children of Offense, Age Group, Race and Sex 10 Table/Chart - Children of Offense, Age Group, Race and Sex 10 Table - Referrals by Type of Offense, Age Group, Race and Sex 10 Table - Children far Itime of Referral by Race and Sex 13 Table - Children Enrolled in School | Chart – Referrals by Type of Offense | 3 |
| Table - Children with Delinquent Referrals by Race and Sex5Table - Children with Status/Unruly Referrals by Race and Sex5Table - Children with Dependency/Neglect/Abuse Allegations by Race and Sex6Table - Referrals Delinquent Referrals by Race and Sex6Table - Referrals Dependency/Neglect/Abuse Allegations by Race and Sex6Table - Referrals Dependency/Neglect/Abuse Allegations by Race and Sex6Table/Chart - Children Referred by Age, Race and Sex7Table/Chart - Children Referred by Age ace and Sex9Table/Chart - Children Referred by Race and Sex9Table/Chart - Children Referred by Race and Sex10Table/Chart - Children Referred by Race and Sex12School Status of Individual Children at Time of Referral by Lace and Sex13Table - Children Enrolled in School13Table - Children Enrolled in School13Table - Children Enrolled in Special Education16Referral Reasons by Type of Offense Race and Sex16Table - Referrals by Race and Sex16Table - Referrals by Race and Sex16Table - Children Enrolled in School13Table - Children Enrolled in Special Education16Referral Reasons by Type of Offense Race and Sex16Table - Referrals by Lace and Sex16Tab | Chart – Referrals for Status/Unruly Offenses | 4 |
| Table - Children with Status/Unruly Referrals by Race and Sex5Table - Children with Dependency/Neglect/Abuse Allegations by Race and Sex6Table - Referrals Delinquent Referrals by Race and Sex6Table - Referrals Status/Unruly Referrals by Race and Sex6Table - Referrals Status/Unruly Referrals by Race and Sex6Table/Chart - Referrals Dependency/Neglect/Abuse Allegations by Race and Sex6Table/Chart - Children Referred by Age, Race and Sex7Table/Chart - Children Referred by Race and Sex8Table/Chart - Children Referred by Race and Sex9Table/Chart - Children of Hispanic Origin by Race and Sex10Table/Chart - Children of Hispanic Origin by Race and Sex11Living Arrangement of the Child at Time of Referral to Juvenile Court12School Status of Individual Children at Time of Referral to Juvenile Court13Table - Children Enrolled in School13Table - Children Enrolled in School13Table - Children Enrolled in School13Table - Referrals by Type of Offense, Race and Sex14Table - Children Enrolled in School13Table - Referrals by Type of Offense, Race and Sex14Table - Children Enrolled in School13Table - Referrals by Type of Offense, Race and Sex16Table - Referral Reasons by Type of Offense, Race and Sex16Table - Referral Reasons by Sex, Race and Sex16Table - Top 4 Referral Reasons by Sex, Race and Sex19Table - Source of Referrals by Race and Sex20Table - Sou | Children and Referral Counts by Race and Sex | |
| Table - Children with Dependency/Neglect/Abuse Allegations by Race and Sex5Table - Referrals Delinquent Referrals by Race and Sex6Table - Referrals Dependency/Neglect/Abuse Allegations by Race and Sex6Table/Chart - Referrals by Age Group, Race and Sex7Table/Chart - Children Referred by Age, Race and Sex8Table/Chart - Children Referred by Race and Sex8Table/Chart - Children Referred by Race and Sex9Table/Chart - Children Referred by Race and Sex9Table/Chart - Children Referred by Race and Sex9Table/Chart - Children Referred by Race and Sex10Living Arrangement of the Child at Time of Referral12School Status of Individual Children at Time of Referral by Race and Sex13Table - Children Enrolled in School13Table - Referral Reasons by Type of Offense, Race and Sex14Table - Referral Reasons by Type of Offense, Race and Sex16Table - Children Enrolled in School16Table - Referral Reasons by Sex, Race and Sex19Table - Referral Reasons by Sex, Race and Sex19Table - Source of Referrals by Race and Sex19Table - Source of Referrals by Race and Sex19Table - Source of Referrals by Race and Sex20Table - Source of Referrals by Sex and Race19Table - Source of Referrals by Race and S | Table – Children with Delinquent Referrals by Race and Sex | 5 |
| Table - Referrals Delinquent Referrals by Race and Sex6Table - Referrals Status/Unruly Referrals by Race and Sex6Table - Referrals Dependency/Neglect/Abuse Allegations by Race and Sex6Table/Chart - Referrals by Age Group, Race and Sex7Table/Chart - Children Referred by Age, Race and Sex8Table/Chart - Children Referred by Age, Race and Sex9Table/Chart - Children Referred by Race and Sex9Table/Chart - Children Referred by Race and Sex10Table/Chart - Children Referred by Race and Sex10Table/Chart - Children Referred by Race and Sex11Living Arrangement of the Child at Time of Referral12School Status of Individual Children by Race and Sex13Table - Last Grade Completed by Children by Race and Sex13Table - Children Enrolled in School13Table - Children Enrolled in School14Table - Children Enrolled in School15Referral Information by Race, Sex and Class of Referral/Offense16Table - Children Enrolled in Special Education18Referral Reasons by Type of Offense, Race and Sex16Table - Children Enrolled in Special Education18Referral Reasons by Type of Offense, Race and Sex16Table - Children Referral Sex Class and Type of Offense, Race and Sex16Table - Top 4 Referral Reasons by Sex and Race17Table - Top 4 Referral | Table – Children with Status/Unruly Referrals by Race and Sex | 5 |
| Table - Referrals Status/Unuly Referrals by Race and Sex6Table - Referrals Dependency/Neglect/Abuse Allegations by Race and Sex6Table/Chart - Referrals by Age Group, Race and Sex7Table/Chart - Children Referred by Age, Race and Sex9Table/Chart - Children Referred by Race and Sex9Table/Chart - Children Referred by Race and Sex9Table/Chart - Children of Hispanic Origin by Race and Sex10Table/Chart - Children of Hispanic Origin by Race and Sex11Living Arrangement of the Child at Time of Referral12School Status of Individual Children at Time of Referral to Juvenile Court13Table - Children Enrolled in School13Table - Children Enrolled in School13Table - Children Enrolled in School13Table - Children Enrolled in Special Education13Referral Information by Race, Sex and Class of Referral/Offense14Table - Referral so y Class and Type of Offense, Race and Sex16Table - Referral Reasons by Type, Race and Sex16Table - Referral Reasons by Type, Race and Sex16Table - Referral Reasons by Sex, Race and Sex16Table - Source of Referral Reasons by Sex, Race and Sex19Table - Source of Referral Reasons by Source, Race and Sex19Table - Source of Referral Reasons by Source, Race and Sex10Table - Source of Referral Reasons by Source, Race and Sex12Table - Source of Referral Reasons by Source, Race and Sex12Table - Source of Referral Sons Charges12Table - Sour | Table – Children with Dependency/Neglect/Abuse Allegations by Race and Sex | 5 |
| Table - Referrals Dependency/Neglect/Abuse Allegations by Race and Sex6Table/Chart - Referrals by Age Group, Race and Sex7Table/Chart - Children Referred by Age, Race and Sex8Table/Chart - Children Referred by Race and Sex9Table/Chart - Children Referred by Race and Sex10Table/Chart - Children Referred by Race and Sex11Living Arrangement of the Child at Time of Referral12School Status of Individual Children at Time of Referral to Juvenile Court13Table - Last Grade Completed by Children by Race and Sex13Table - Children Enrolled in School13Table - Children Enrolled in School13Table - Children Strade Completed by Children by Race and Sex14Table - Children Enrolled in School13Table - Children Enrolled in School13Table - Children Enrolled in Special Education13Referral Reasons by Type, Race and Sex14Table - Referrals by Class and Type of Offense by Race and Sex14Table - Referral Reasons by Type, Race and Sex15Referral Reasons by Type, Race and Sex16Table - Top 4 Referral Reasons by Sex, Race and Sex16Table - Top 4 Referral Reasons by Sex and Race17Table - Source of Referrals by Race and Sex19Table - Source of Referrals by Race and Sex19Table - Source of Referral Reasons by Source, Race and Sex20Table - Source of Referrals by Type of Offense, Race and Sex21Table - Source of Referrals by Type of Offense, Race and Sex21 <t< td=""><td>Table – Referrals Delinquent Referrals by Race and Sex</td><td>6</td></t<> | Table – Referrals Delinquent Referrals by Race and Sex | 6 |
| Table/Chart - Referrals by Age Group, Race and Sex7Table/Chart - Children Referred by Age, Race and Sex8Table/Chart - Children Referred by Race and Sex9Table/Chart - Children Referred by Race and Sex10Table - Referrals by Type of Offense, Age Group, Race and Sex11Living Arrangement of the Child at Time of Referral by Race and Sex12School Status of Individual Children at Time of Referral by Race and Sex13Table - Children Enrolled in School13Table - Children Enrolled in School13Table - Children Enrolled in Special Education13Referral Information by Race, Sex and Class of Referral/Offense14Table - Referrals by Class and Type of Offense, Race and Sex16Table - Referral Reasons by Type of Offense, Race and Sex16Table - Referral Reasons by Sex, Race and Sex16Table - Top 4 Referral Reasons by Sex, Race and Sex19Table - Top 4 Referral Reasons by Sex, Race and Sex19Table - Source of Referrals by Race and Sex19Table - Source of Referral Reasons by Sex, Race and Sex19Table - Source of Referral Reasons by Sex, Race and Sex20Table - Source of Referral Reasons by Sex, Race and Sex21Children Referral Reasons by Sex, Race and Sex20Table - Top 4 Referral Reasons by Sex, Race and Sex20Table - Source of Referrals by Race and Sex20Table - Source of Referrals by Tree of Offense, Race and Sex21Table - Source of Referrals by Tree of Offense, Race and Sex22T | Table – Referrals Status/Unruly Referrals by Race and Sex | 6 |
| Table/Chart - Children Referred by Age, Race and Sex8Table/Chart - Children Referred by Race and Sex9Table/Chart - Children of Hispanic Origin by Race and Sex10Table - Referrals by Type of Offense, Age Group, Race and Sex11Living Arrangement of the Child at Time of Referral12Table/Chart - Living Arrangement at Time of Referral by Race and Sex12School Status of Individual Children at Time of Referral to Juvenile Court13Table - Children Enrolled in School13Table - Children Enrolled in Special Education13Referral Information by Race, Sex and Class of Referral/Offense14Table - Referrals by Class and Type of Offense by Race and Sex16Table - Referral Reasons by Type, Race and Sex16Table - Top 4 Referral Reasons by Sex, Race and Sex16Table - Top 4 Referral Reasons by Sex, Race and Sex19Table - Source of Referrals by Race and Sex19Table - Source of Referral Reasons by Source, Race and Sex20Table - Source of Referral Reasons by Source, Race and Sex21Children Referred for Unlawful Carrying/Possession of a Weapon by Age, Race and Sex22Table/Chart - Children Referred for Carrying Weapons on School Property23Intable - Children Referreal23Intable - Children Referreal for Carrying Weapons on School Property23Intable - Children Referral for Carrying Weapons on School Property23Intable - Source of Referral Strate for Carrying Weapons on School Property23Intable - Children Referreal for Carrying Weapons | Table – Referrals Dependency/Neglect/Abuse Allegations by Race and Sex | 6 |
| Table/Chart - Children Referred by Race and Sex9Table/Chart - Children of Hispanic Origin by Race and Sex10Table - Referrals by Type of Offense, Age Group, Race and Sex11Living Arrangement of the Child at Time of Referral12School Status of Individual Children at Time of Referral by Race and Sex13Table - Last Grade Completed by Children by Race and Sex13Table - Children Enrolled in School13Table - Children Enrolled in School13Referral Information by Race, Sex and Class of Referral/Offense14Table - Referrals by Type of Offense by Race and Sex15Referral Reasons by Type, Race and Sex16Table - Children Enrolled in School13Table - Children Enrolled in Special Education13Referral Information by Race, Sex and Class of Referral/Offense14Table - Children Enrolled in Special Education15Referral Reasons by Type, Race and Sex16Table - Children Enrolled in Special Education16Table - Children Enrolled in Special Education17Table - Children Referral Reasons by Syse, Race and Sex16Table - Children Referral Reasons by Syse, Race and Sex16Table - Top 4 Referral Reasons by Syse, Race and Sex19Table - Source of Referrals by Race and Sex20Table - Source of Referrals by Type of Offense, Race and Sex20Table - Source of Referrals by Type of Offense, Race and Sex20Table - Source of Referrals by Type of Offense, Race and Sex20Table - Source of Referrals by Typ | Table/Chart – Referrals by Age Group, Race and Sex | 7 |
| Table/Chart - Children of Hispanic Origin by Race and Sex10Table - Referrals by Type of Offense, Age Group, Race and Sex11Living Arrangement of the Child at Time of Referral12Table/Chart - Living Arrangement at Time of Referral by Race and Sex12School Status of Individual Children at Time of Referral to Juvenile Court13Table - Last Grade Completed by Children by Race and Sex13Table - Children Enrolled in School13Table - Children Enrolled in Special Education13Referral Information by Race, Sex and Class of Referral/Offense14Table - Referrals by Class and Type of Offense by Race and Sex16Rable - Referral Reasons by Type, Race and Sex16Table - Corp 4 Referral Reasons by Sex and Race17Table - Top 4 Referral Reasons by Sex, Race and Sex18Source of Referrals to the Juvenile Court19Table - Source of Referrals by Race and Sex19Table - Source of Referrals Nace and Sex19Table - Source of Referrals Nace and Sex20Table - Source of Referrals Nace and Sex20Table - Source of Referrals Nace and Sex20Table - Source of Referrals Nace and Sex21Table - Source of Referrals Nace and Sex21Table - Source of Referrals Nace and Sex21Table - Source of Referrals Nace and Sex22Table - Source of Referrals Nace and Sex23Table - Source of Referrals Nace and Sex23Table - Source of Referral Reasons Nace and Sex23Table - Source of Referrals | Table/Chart – Children Referred by Age, Race and Sex | 8 |
| Table - Referrals by Type of Offense, Age Group, Race and Sex11Living Arrangement of the Child at Time of Referral12Table/Chart - Living Arrangement at Time of Referral by Race and Sex12School Status of Individual Children at Time of Referral to Juvenile Court13Table - Last Grade Completed by Children by Race and Sex13Table - Children Enrolled in School13Table - Children Enrolled in Special Education13Referral Information by Race, Sex and Class of Referral/Offense14Table - Referrals by Class and Type of Offense by Race and Sex15Referral Reasons by Type, Race and Sex16Table - Referral Reasons by Type of Offense, Race and Sex16Table - Top 4 Referral Reasons by Sex, Race and Type of Offense18Source of Referrals to the Juvenile Court19Table - Source of Referral Reasons by Source, Race and Sex20Table - Source of Referrals by Type of Offense, Race and Sex20Table - Source of Referrals to the Juvenile Court21Children Referral Reasons by Type of Offense, Race and Sex20Table - Source of Referrals to the Juvenile Court21Table - Source of Referrals to the Juvenile Court21Children Referral Reasons by Type of Offense, Race and Sex20Table - Source of Referrals by Trequent Referral Reasons by Source, Race and Sex21Table - Source of Referrals to the Juvenile Court21Table - Source of Referrals by Type of Offense, Race and Sex22Table - Source of Referrals by Type of Offense, Race and Sex22 </td <td>Table/Chart – Children Referred by Race and Sex</td> <td>9</td> | Table/Chart – Children Referred by Race and Sex | 9 |
| Living Arrangement of the Child at Time of Referral Table/Chart – Living Arrangement at Time of Referral by Race and Sex 12 School Status of Individual Children at Time of Referral to Juvenile Court Table – Last Grade Completed by Children by Race and Sex 13 Table – Children Enrolled in School 13 Table – Children Enrolled in Special Education 13 Referral Information by Race, Sex and Class of Referral/Offense Table/Chart – Class of Referrals by Race and Sex 14 Table – Referrals by Class and Type of Offense by Race and Sex 15 Referral Reasons by Type, Race and Sex 16 Table – Referral Reasons by Type of Offense, Race and Sex 16 Table – Referral Reasons by Sex, and Race 177 Table – Top 4 Referral Reasons by Sex, Race and Sex 16 Table – Top 4 Referral Reasons by Sex, Race and Type of Offense 178 Table – Source of Referrals to the Juvenile Court 178 Table – Source of Referrals by Race and Sex 19 Table – Source of Referrals by Race and Sex 19 Table – Source of Referrals by Race and Sex 19 Table – Source of Referrals by Race and Sex 20 Table – Source of Referrals to the Juvenile Court 20 Table – Source of Referrals to the Juvenile Court 20 Table – Source of Referrals by Type of Offense, Race and Sex 20 Table – Source of Referrals by Type of Offense, Race and Sex 20 Table – Source of Referrals by Type of Offense, Race and Sex 20 Table – Source of Referrals by Type of Offense, Race and Sex 20 Table – Source of Referrals by Type of Offense, Race and Sex 20 Table – Source of Referrals by Type of Offense, Race and Sex 20 Table – Source of Referrals for Unlawful Carrying/Possession of a Weapon by Age, Race and Sex 22 Table/Chart – Children Referred for Carrying Weapons on School Property 23 Intake Actions at Referral Table/Chart – Intake Actions at Referral by Race and Sex 24 | Table/Chart – Children of Hispanic Origin by Race and Sex | 10 |
| Table/Chart - Living Arrangement at Time of Referral by Race and Sex12School Status of Individual Children at Time of Referral to Juvenile Court13Table - Last Grade Completed by Children by Race and Sex13Table - Children Enrolled in School13Table - Children Enrolled in Special Education13Referral Information by Race, Sex and Class of Referral/Offense14Table - Referrals by Class and Type of Offense by Race and Sex14Table - Referral Reasons by Type, Race and Sex15Referral Reasons by Type, Race and Sex16Table - Top 4 Referral Reasons by Sex, Race and Sex16Table - Top 4 Referral Reasons by Sex, Race and Type of Offense18Source of Referrals to the Juvenile Court19Table - Source of Referrals by Race and Sex19Table - Source of Referrals by Type of Offense, Race and Sex20Table - Source of Referrals by Type of Offense, Race and Sex20Table - Source of Referrals by Race and Sex21Children Referred with Weapons Charges21Table/Chart - Children Referred for Unlawful Carrying/Possession of a Weapon by Age, Race and Sex22Table/Chart - Children Referred for Carrying Weapons on School Property23Intake Actions at Referral24 | Table – Referrals by Type of Offense, Age Group, Race and Sex | 11 |
| School Status of Individual Children at Time of Referral to Juvenile Court 13 Table - Last Grade Completed by Children by Race and Sex 13 Table - Children Enrolled in School 13 Table - Children Enrolled in Special Education 13 Referral Information by Race, Sex and Class of Referral/Offense 14 Table - Referrals by Class and Type of Offense by Race and Sex 15 Referral Reasons by Type, Race and Sex 15 Table - Referral Reasons by Type of Offense, Race and Sex 16 Table - Top 4 Referral Reasons by Sex and Race 17 Table - Top 4 Referral Reasons by Sex, Race and Type of Offense 18 Source of Referrals to the Juvenile Court 13 Table - Source of Referrals by Race and Sex 19 Table - Source of Referrals by Race and Sex 19 Table - Source of Referrals by Type of Offense, Race and Sex 20 Table - Source of Referrals by Race and Sex 21 Children Referred with Weapons Charges 21 Table/Chart - Children Referred for Unlawful Carrying/Possession of a Weapon by Age, Race and Sex 22 Table/Chart - Children Referred for Carrying Weapons on School Property 23 Intake Actions at Referral 24 | Living Arrangement of the Child at Time of Referral | |
| Table - Last Grade Completed by Children by Race and Sex13Table - Children Enrolled in School13Table - Children Enrolled in Special Education13Referral Information by Race, Sex and Class of Referral/Offense14Table/Chart - Class of Referrals by Race and Sex14Table - Referrals by Class and Type of Offense by Race and Sex15Referral Reasons by Type, Race and Sex16Table - Referral Reasons by Type of Offense, Race and Sex17Table - Top 4 Referral Reasons by Sex and Race17Table - Top 4 Referral Reasons by Sex, Race and Type of Offense18Source of Referrals to the Juvenile Court19Table - Source of Referrals by Race and Sex19Table - Source of Referrals by Race and Sex20Table - Source of Referrals by Type of Offense, Race and Sex21Children Referred Referral Reasons by Source, Race and Sex22Table - Source of Referrals by Race and Sex21Table - Source of Referrals by Type of Offense, Race and Sex21Table - Source of Referrals by Type of Offense, Race and Sex21Table - Source of Referrals by Type of Offense, Race and Sex21Table/Chart - Children Referred for Unlawful Carrying/Possession of a Weapon by Age, Race and Sex22Table/Chart - Children Referred for Carrying Weapons on School Property23Intake Actions at Referral24 | Table/Chart – Living Arrangement at Time of Referral by Race and Sex | 12 |
| Table - Children Enrolled in School13Table - Children Enrolled in Special Education13Referral Information by Race, Sex and Class of Referral/Offense14Table/Chart - Class of Referrals by Race and Sex14Table - Referrals by Class and Type of Offense by Race and Sex15Referral Reasons by Type, Race and Sex16Table - Referral Reasons by Type of Offense, Race and Sex16Table - Top 4 Referral Reasons by Sex, and Race17Table - Top 4 Referral Reasons by Sex, Race and Type of Offense18Source of Referrals to the Juvenile Court19Table - Source of Referrals by Race and Sex20Table - Source of Referrals by Type of Offense, Race and Sex20Table - Source of Referrals by Type of Offense, Race and Sex20Table - Source of Referrals by Pace and Sex21Children Referred with Weapons Charges21Table/Chart - Children Referred for Unlawful Carrying/Possession of a Weapon by Age, Race and Sex22Table/Chart - Children Referred for Carrying Weapons on School Property23Intake Actions at Referral24 | School Status of Individual Children at Time of Referral to Juvenile Court | |
| Table - Children Enrolled in Special Education13Referral Information by Race, Sex and Class of Referral/Offense14Table/Chart - Class of Referrals by Race and Sex14Table - Referrals by Class and Type of Offense by Race and Sex15Referral Reasons by Type, Race and Sex16Table - Referral Reasons by Type of Offense, Race and Sex16Table - Top 4 Referral Reasons by Sex and Race17Table - Top 4 Referral Reasons by Sex, Race and Type of Offense18Source of Referrals to the Juvenile Court13Table - Source of Referrals by Race and Sex19Table - Source of Referrals by Type of Offense, Race and Sex20Table - Source of Referrals by Type of Offense, Race and Sex20Table - Source of Referrals by Pace and Sex20Table - Source of Referrals by Type of Offense, Race and Sex20Table - Source of Referrals by Type of Offense, Race and Sex20Table - Source of Referrals by Type of Offense, Race and Sex20Table - Source of Referrals by Type of Offense, Race and Sex20Table - Source of Referrals by Type of Offense, Race and Sex20Table - Children Referred for Unlawful Carrying/Possession of a Weapon by Age, Race and Sex22Table/Chart - Children Referred for Carrying Weapons on School Property23Intake Actions at Referral24 | Table – Last Grade Completed by Children by Race and Sex | 13 |
| Referral Information by Race, Sex and Class of Referral/Offense14Table/Chart - Class of Referrals by Race and Sex14Table - Referrals by Class and Type of Offense by Race and Sex15Referral Reasons by Type, Race and Sex16Table - Referral Reasons by Type of Offense, Race and Sex16Table - Top 4 Referral Reasons by Sex and Race17Table - Top 4 Referral Reasons by Sex, Race and Type of Offense18Source of Referrals to the Juvenile Court18Table - Source of Referrals by Race and Sex19Table - Source of Referrals by Race and Sex20Table - Source of Referrals by Type of Offense, Race and Sex20Table - Source of Referrals by Type of Offense, Race and Sex20Table - Source of Referrals by Tope of Offense, Race and Sex20Table - Source of Referrals by Tope of Offense, Race and Sex20Table - Source of Referrals by Tope of Offense, Race and Sex20Table - Source of Referrals by Tope of Offense, Race and Sex20Table - Source of Referrals by Tope of Offense, Race and Sex21Children Referred with Weapons Charges22Table/Chart - Children Referred for Unlawful Carrying/Possession of a Weapon by Age, Race and Sex22Table/Chart - Children Referred for Carrying Weapons on School Property23Intake Actions at Referral24 | Table – Children Enrolled in School | 13 |
| Table/Chart - Class of Referrals by Race and Sex14Table - Referrals by Class and Type of Offense by Race and Sex15Referral Reasons by Type, Race and Sex16Table - Referral Reasons by Type of Offense, Race and Sex16Table - Top 4 Referral Reasons by Sex and Race17Table - Top 4 Referral Reasons by Sex, Race and Type of Offense18Source of Referrals to the Juvenile Court19Table - Source of Referrals by Race and Sex19Table - Source of Referrals by Race and Sex20Table - Source of Referrals by Type of Offense, Race and Sex20Table - Source of Referrals by Type of Offense, Race and Sex20Table - Source of Referrals by Race and Sex21Children Referred with Weapons Charges21Table/Chart - Children Referred for Unlawful Carrying/Possession of a Weapon by Age, Race and Sex22Table/Chart - Children Referred for Carrying Weapons on School Property23Intake Actions at Referral24 | Table – Children Enrolled in Special Education | 13 |
| Table - Referrals by Class and Type of Offense by Race and Sex15Referral Reasons by Type, Race and Sex16Table - Referral Reasons by Type of Offense, Race and Sex16Table - Top 4 Referral Reasons by Sex and Race17Table - Top 4 Referral Reasons by Sex, Race and Type of Offense18Source of Referrals to the Juvenile Court19Table - Source of Referrals by Race and Sex19Table - Source of Referrals by Race and Sex20Table - Source of Referrals by Type of Offense, Race and Sex21Children Referred with Weapons Charges21Table/Chart - Children Referred for Unlawful Carrying/Possession of a Weapon by Age, Race and Sex22Table/Chart - Children Referred for Carrying Weapons on School Property23Intake Actions at Referral24 | Referral Information by Race, Sex and Class of Referral/Offense | |
| Table - Referrals by Class and Type of Offense by Race and Sex15Referral Reasons by Type, Race and Sex16Table - Referral Reasons by Type of Offense, Race and Sex16Table - Top 4 Referral Reasons by Sex and Race17Table - Top 4 Referral Reasons by Sex, Race and Type of Offense18Source of Referrals to the Juvenile Court19Table - Source of Referrals by Race and Sex19Table - Source of Referrals by Race and Sex20Table - Source of Referrals by Type of Offense, Race and Sex21Children Referred with Weapons Charges21Table/Chart - Children Referred for Unlawful Carrying/Possession of a Weapon by Age, Race and Sex22Table/Chart - Children Referred for Carrying Weapons on School Property23Intake Actions at Referral24 | Table/Chart – Class of Referrals by Race and Sex | 14 |
| Table - Referral Reasons by Type of Offense, Race and Sex16Table - Top 4 Referral Reasons by Sex and Race17Table - Top 4 Referral Reasons by Sex, Race and Type of Offense18Source of Referrals to the Juvenile Court19Table - Source of Referrals by Race and Sex19Table - Six Most Frequent Referral Reasons by Source, Race and Sex20Table - Source of Referrals by Type of Offense, Race and Sex21Children Referred with Weapons Charges21Table/Chart - Children Referred for Unlawful Carrying/Possession of a Weapon by Age, Race and Sex22Table/Chart - Children Referred for Carrying Weapons on School Property23Intake Actions at Referral24 | Table - Referrals by Class and Type of Offense by Race and Sex | 15 |
| Table – Top 4 Referral Reasons by Sex and Race17Table – Top 4 Referral Reasons by Sex, Race and Type of Offense18Source of Referrals to the Juvenile Court19Table – Source of Referrals by Race and Sex19Table – Six Most Frequent Referral Reasons by Source, Race and Sex20Table – Source of Referrals by Type of Offense, Race and Sex21Children Referred with Weapons Charges21Table/Chart – Children Referred for Unlawful Carrying/Possession of a Weapon by Age, Race and Sex22Table/Chart – Children Referred for Carrying Weapons on School Property23Intake Actions at Referral24 | Referral Reasons by Type, Race and Sex | |
| Table – Top 4 Referral Reasons by Sex and Race17Table – Top 4 Referral Reasons by Sex, Race and Type of Offense18Source of Referrals to the Juvenile Court19Table – Source of Referrals by Race and Sex19Table – Six Most Frequent Referral Reasons by Source, Race and Sex20Table – Source of Referrals by Type of Offense, Race and Sex21Children Referred with Weapons Charges21Table/Chart – Children Referred for Unlawful Carrying/Possession of a Weapon by Age, Race and Sex22Table/Chart – Children Referred for Carrying Weapons on School Property23Intake Actions at Referral24 | Table – Referral Reasons by Type of Offense, Race and Sex | 16 |
| Table – Top 4 Referral Reasons by Sex, Race and Type of Offense18Source of Referrals to the Juvenile Court19Table – Source of Referrals by Race and Sex19Table – Six Most Frequent Referral Reasons by Source, Race and Sex20Table – Source of Referrals by Type of Offense, Race and Sex21Children Referred with Weapons Charges21Table/Chart – Children Referred for Unlawful Carrying/Possession of a Weapon by Age, Race and Sex22Table/Chart – Children Referred for Carrying Weapons on School Property23Intake Actions at Referral24 | | 17 |
| Table – Source of Referrals by Race and Sex19Table – Six Most Frequent Referral Reasons by Source, Race and Sex20Table – Source of Referrals by Type of Offense, Race and Sex21Children Referred with Weapons ChargesTable/Chart – Children Referred for Unlawful Carrying/Possession of a Weapon by Age, Race and Sex22Table/Chart – Children Referred for Carrying Weapons on School Property23Intake Actions at ReferralTable/Chart – Intake Actions at Referral by Race and Sex24 | | 18 |
| Table – Six Most Frequent Referral Reasons by Source, Race and Sex20Table – Source of Referrals by Type of Offense, Race and Sex21Children Referred with Weapons Charges21Table/Chart – Children Referred for Unlawful Carrying/Possession of a Weapon by Age, Race and Sex22Table/Chart – Children Referred for Carrying Weapons on School Property23Intake Actions at Referral24 | Source of Referrals to the Juvenile Court | |
| Table – Six Most Frequent Referral Reasons by Source, Race and Sex20Table – Source of Referrals by Type of Offense, Race and Sex21Children Referred with Weapons Charges21Table/Chart – Children Referred for Unlawful Carrying/Possession of a Weapon by Age, Race and Sex22Table/Chart – Children Referred for Carrying Weapons on School Property23Intake Actions at Referral24 | Table – Source of Referrals by Race and Sex | 19 |
| Table – Source of Referrals by Type of Offense, Race and Sex21Children Referred with Weapons Charges22Table/Chart – Children Referred for Unlawful Carrying/Possession of a Weapon by Age, Race and Sex22Table/Chart – Children Referred for Carrying Weapons on School Property23Intake Actions at Referral24 | - | 20 |
| Children Referred with Weapons Charges Table/Chart – Children Referred for Unlawful Carrying/Possession of a Weapon by Age, Race and Sex 22 Table/Chart – Children Referred for Carrying Weapons on School Property 23 Intake Actions at Referral 24 | | 21 |
| Table/Chart – Children Referred for Unlawful Carrying/Possession of a Weapon by Age, Race and Sex22Table/Chart – Children Referred for Carrying Weapons on School Property23Intake Actions at Referral24 | | |
| Table/Chart – Children Referred for Carrying Weapons on School Property23Intake Actions at Referral23Table/Chart – Intake Actions at Referral by Race and Sex24 | | 22 |
| Intake Actions at Referral Table/Chart – Intake Actions at Referral by Race and Sex 24 | | 23 |
| Table/Chart – Intake Actions at Referral by Race and Sex 24 | | |
| | | 24 |
| | Table/Chart – Intake Actions of Referrals by Class of Offense, Race and Sex | 25 |

TABLE OF CONTENTS

Report Numbers Listed Below are shown at the Bottom of each Report, followed by the Report Page Number


| | Report Number |
|--|------------------|
| Detention Statistics at Referral | |
| Table – Detention Statistics at Referral by Individual Child by Race and Sex | 26 |
| Table – Detention Statistics at Referral by Individual Case | 26 |
| Table – Placement After Secure Detention Hearing by Individual Child by Race and Sex | 27 |
| Table – Placement After Secure Detention Hearing by Individual Case | 27 |
| Dispositional Procedures | |
| Table – Procedures used to Dispose or Adjust All Referrals | 28 |
| Table – Referrals Disposed by Formal Adjudicatory Proceedings | 28 |
| Table – Referrals Disposed by Other Actions | 28 |
| Formal and Informal Actions | |
| Table/Chart – Formal and Informal Actions by Race and Sex | 29 |
| Table – Formal and Informal Actions by Type of Offense, Race and Sex | 30 |
| Table – Formal and Informal Actions by Class of Referral, Race and Sex | 31 |
| Children Transferred to Adult Court | |
| Table/Chart – Children Transferred to Adult Court by Age, Race and Sex | 32 |
| Outcomes by Type of Disposition | |
| Table – Outcomes by Type of Disposition, Race and Sex | 33 |
| Juvenile Court Referrals Disposed County-Wide Based on Number of Referrals | |
| Table/Chart – Breakdown of Referrals by Court Personnel Executing the Action | 34 |

The Juvenile Court Referral Process for CY 2008



Report Number 1 - 1

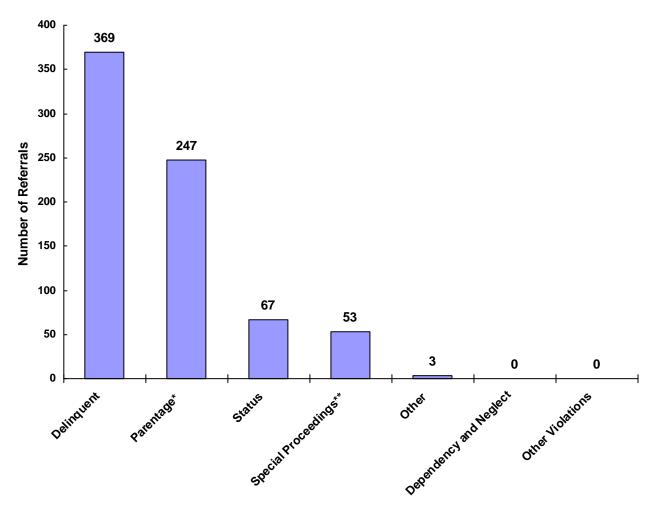
Delinquent, Dependent/Neglect/Abuse, and Status/Unruly Referrals for CY 2008



Total number of individual children for ALL referrals disposed by juvenile courts during CY 2008 equals 478

Children can have referrals in multiple categories. The drawing above shows that in the year 2008 there were 347 referrals to Hardeman County Juvenile Court for children with only delinquent offenses, 45 for those with only status/unruly behavior, and 0 for children with neglect, dependent or abuse referrals during the calendar year. There were 22 referrals for children that had a delinquent AND a status/unruly referral. There were 0 referrals for children with both delinquent behavior AND a neglect, dependent or abuse allegation. There were 0 referrals for children that had both a status/unruly referral AND a neglect, dependent or abuse allegation. Also, there were 0 referrals for children that had a delinquent referral, a status/unruly referral AND a neglect, dependent or abuse allegation.

Referrals by Type of Offense in CY 2008

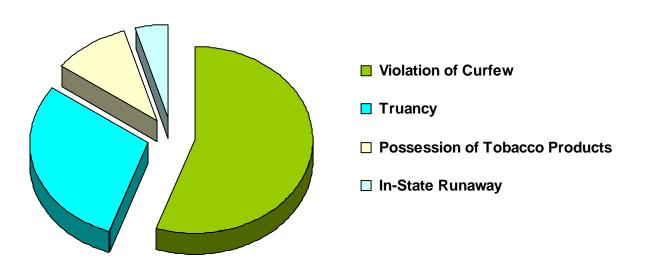


Total Referrals = 739

* Parentage includes: Custody, Visitation, Paternity/Legitimation and Child Support **Special Proceedings include: Judicial Review, Administrative Review, Foster Care Review, Request for Medical Treatment and Consent to Marry

Information from the Juvenile Court represents a total of 478 children and 586 cases that were reported to the TCJFCJ.

A Status offense is an offense committed by a child that if committed by an adult, would not be considered an offense or unlawful act. An example of this is smoking when not legally an adult.



| Referral Reason | Count | Percent |
|----------------------------------|-------|---------|
| Violation of Curfew | 37 | 55.22% |
| Truancy | 20 | 29.85% |
| Possession of Tobacco Products | 7 | 10.45% |
| In-State Runaway | 3 | 4.48% |
| Violation of a Valid Court Order | 0 | 0.00% |
| Unruly Behavior | 0 | 0.00% |
| Out-of-State Runaway | 0 | 0.00% |
| Total | 67 | |

Referrals for Status/Unruly Offenses in CY 2008 Total Status/Unruly Referrals = 67

Children* with Delinquent Referrals by Race and Sex for CY 2008

| | White | African American | Native American | Asian | Mixed Race | Unknown Race | Total |
|-------------|-------|---------------------|--------------------|-------|---------------|-----------------|-------|
| Male | 59 | 83 | 0 | 1 | 0 | 1 | 144 |
| Female | 26 | 39 | 0 | 0 | 0 | 0 | 65 |
| Unknown Sex | 0 | 0 | 0 | 0 | 0 | 0 | |
| Totals | 85 | 122 | 0 | 1 | 0 | 1 | 209 |

Children* with Status/Unruly Referrals by Race and Sex for CY 2008

| | White | African American | Native American | Asian | Mixed Race | Unknown Race | Total |
|-------------|-------|---------------------|--------------------|-------|---------------|-----------------|-------|
| Male | 19 | 21 | 0 | 0 | 0 | 0 | 40 |
| Female | 11 | 12 | 0 | 0 | 0 | 0 | 23 |
| Unknown Sex | 0 | 0 | 0 | 0 | 0 | 0 | |
| Totals | 30 | 33 | 0 | 0 | 0 | 0 | 63 |

Children* with Dependency/Neglect/Abuse Allegations by Race and Sex for CY 2008

| | White | African American | Native American | Asian | Mixed Race | Unknown Race | Total |
|-------------|-------|---------------------|--------------------|-------|---------------|-----------------|-------|
| Male | 0 | 0 | 0 | 0 | 0 | 0 | |
| Female | 0 | 0 | 0 | 0 | 0 | 0 | |
| Unknown Sex | 0 | 0 | 0 | 0 | 0 | 0 | |
| Totals | 0 | 0 | 0 | 0 | 0 | 0 | |

* A child may be counted in more than one category

Delinquent Referrals by Race and Sex for CY 2008

| | White | African American | Native American | Asian | Mixed Race | Unknown Race | Total |
|-------------|-------|---------------------|--------------------|-------|---------------|-----------------|-------|
| Male | 129 | 140 | 0 | 4 | 0 | 1 | 274 |
| Female | 35 | 60 | 0 | 0 | 0 | 0 | 95 |
| Unknown Sex | 0 | 0 | 0 | 0 | 0 | 0 | 0 |
| Totals | 164 | 200 | 0 | 4 | 0 | 1 | 369 |

Status/Unruly Referrals by Race and Sex for CY 2008

| | White | African American | Native American | Asian | Mixed Race | Unknown Race | Total |
|-------------|-------|---------------------|--------------------|-------|---------------|-----------------|-------|
| Male | 20 | 22 | 0 | 0 | 0 | 0 | 42 |
| Female | 13 | 12 | 0 | 0 | 0 | 0 | 25 |
| Unknown Sex | 0 | 0 | 0 | 0 | 0 | 0 | 0 |
| Totals | 33 | 34 | 0 | 0 | 0 | 0 | 67 |

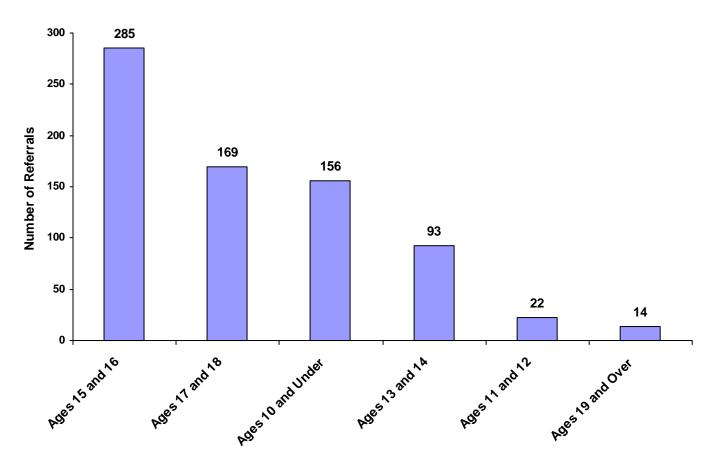
Dependency/Neglect/Abuse Allegations by Race and Sex for CY 2008

| | White | African American | Native American | Asian | Mixed Race | Unknown Race | Total |
|-------------|-------|---------------------|--------------------|-------|---------------|-----------------|-------|
| Male | 0 | 0 | 0 | 0 | 0 | 0 | 0 |
| Female | 0 | 0 | 0 | 0 | 0 | 0 | 0 |
| Unknown Sex | 0 | 0 | 0 | 0 | 0 | 0 | 0 |
| Totals | 0 | 0 | 0 | 0 | 0 | 0 | 0 |

| | White Male | African American Male | Other Race Male | White Female | African American Female | Other Race Female | Unknown Race or Sex | Total | % of Total Referrals |
|----------------------|---------------|-----------------------------|-----------------------|-----------------|-------------------------------|-------------------------|---------------------------|-------|----------------------------|
| Birth through Age 10 | 4 | 32 | 4 | 4 | 36 | 5 | 71 | 156 | 21.11% |
| Ages 11 and 12 | 3 | 8 | 0 | 0 | 5 | 0 | 6 | 22 | 2.98% |
| Ages 13 and 14 | 31 | 36 | 0 | 4 | 18 | 1 | 3 | 93 | 12.58% |
| Ages 15 and 16 | 79 | 113 | 4 | 30 | 53 | 0 | 6 | 285 | 38.57% |
| Ages 17 and 18 | 49 | 66 | 0 | 18 | 30 | 0 | 6 | 169 | 22.87% |
| Ages 19 and Over | 0 | 6 | 0 | 1 | 5 | 0 | 2 | 14 | 1.89% |
| All Age Group Totals | 166 | 261 | 8 | 57 | 147 | 6 | 94 | 739 | |

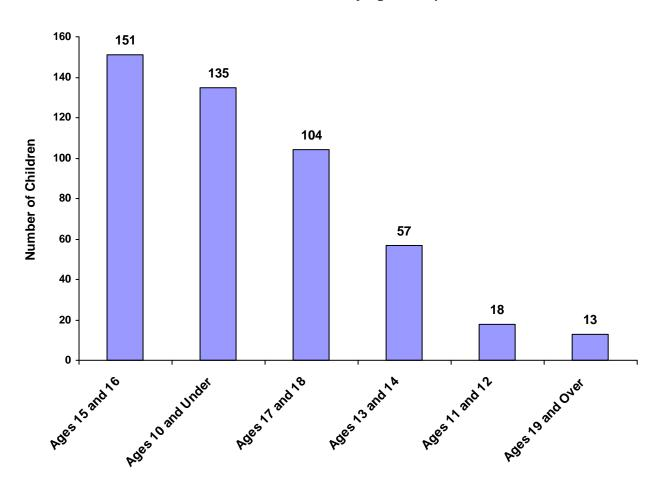
Referrals by Age Group, Race and Sex for CY 2008





Children Referred by Age Group, Race and Sex for CY 2008

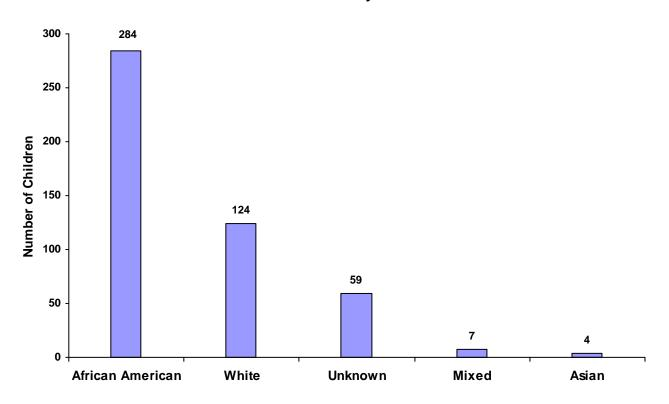
| | White Male | African American Male | Other Race Male | White Female | African American Female | Other Race Female | Unknown Race or Sex | Total | % of All Children Referred |
|--------------------|---------------|-----------------------------|-----------------------|-----------------|-------------------------------|-------------------------|---------------------------|-------|----------------------------------|
| Ages 10 and Under | 3 | 27 | 4 | 4 | 32 | 5 | 60 | 135 | 28.24% |
| Ages 11 through 12 | 2 | 7 | 0 | 0 | 3 | 0 | 6 | 18 | 3.77% |
| Ages 13 through 14 | 16 | 21 | 0 | 4 | 12 | 1 | 3 | 57 | 11.92% |
| Ages 15 through 16 | 36 | 55 | 1 | 20 | 33 | 0 | 6 | 151 | 31.59% |
| Ages 17 through 18 | 25 | 40 | 0 | 13 | 20 | 0 | 6 | 104 | 21.76% |
| Ages 19 and Over | 0 | 5 | 0 | 1 | 5 | 0 | 2 | 13 | 2.72% |
| Total | 82 | 155 | 5 | 42 | 105 | 6 | 83 | 478 | |



Total Children by Age Group

Children Referred by Race and Sex for CY 2008

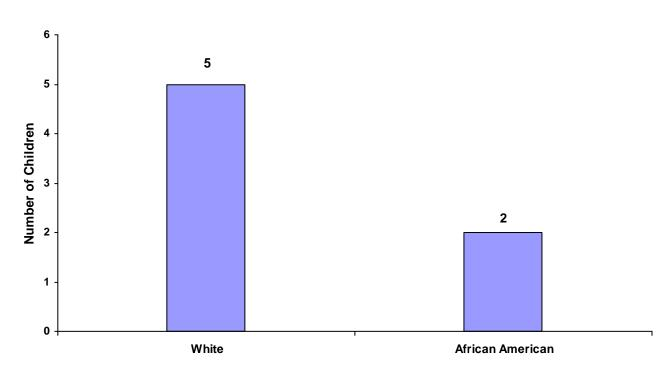
| Race | | Male | Female | Unknown | Total |
|------------------|-------|------|--------|---------|-------|
| White | | 82 | 42 | 0 | 124 |
| African American | | 155 | 105 | 24 | 284 |
| Native American | | 0 | 0 | 0 | 0 |
| Asian | | 2 | 2 | 0 | 4 |
| Mixed | | 3 | 4 | 0 | 7 |
| Unknown | | 15 | 13 | 31 | 59 |
| | Total | 257 | 166 | 55 | 478 |



Total Children by Race

Children of Hispanic Origin by Race and Sex for CY 2008

| Race | Male | Female | Unknown | Total |
|------------------|------|--------|---------|-------|
| White | 5 | 0 | 0 | 5 |
| African American | 1 | 1 | 0 | 2 |
| Native American | 0 | 0 | 0 | 0 |
| Asian | 0 | 0 | 0 | 0 |
| Mixed | 0 | 0 | 0 | 0 |
| Unknown | 0 | 0 | 0 | 0 |
| Total | 6 | 1 | 0 | 7 |



Total Children of Hispanic Origin by Race

Referrals by Type of Offense, Age Group, Race and Sex for CY 2008

| | | White Male | African American Male | Other Race Male | White Female | African American Female | Other Race Female | Unknown Race or Sex | Total |
|----------------------|-------|---------------|-----------------------------|-----------------------|-----------------|-------------------------------|-------------------------|---------------------------|-------|
| Delinquent | | | | | | | | | |
| Ages 10 and Under | | 0 | 0 | 0 | 0 | 1 | 0 | 0 | 1 |
| Ages 11 through 12 | | 3 | 2 | 0 | 0 | 0 | 0 | 0 | 5 |
| Ages 13 through 14 | | 24 | 25 | 0 | 1 | 11 | 0 | 0 | 61 |
| Ages 15 through 16 | | 67 | 65 | 4 | 18 | 32 | 0 | 1 | 187 |
| Ages 17 through 18 | | 35 | 48 | 0 | 16 | 16 | 0 | 0 | 115 |
| Ages 19 and Over | | 0 | 0 | 0 | 0 | 0 | 0 | 0 | 0 |
| | Total | 129 | 140 | 4 | 35 | 60 | 0 | 1 | 369 |
| Status | | | | | | | | | |
| Ages 10 and Under | | 0 | 0 | 0 | 0 | 0 | 0 | 0 | 0 |
| Ages 11 through 12 | | 0 | 2 | 0 | 0 | 0 | 0 | 0 | 2 |
| Ages 13 through 14 | | 5 | 4 | 0 | 2 | 2 | 0 | 0 | 13 |
| Ages 15 through 16 | | 7 | 13 | 0 | 9 | 9 | 0 | 0 | 38 |
| Ages 17 through 18 | | 8 | 3 | 0 | 2 | 1 | 0 | 0 | 14 |
| Ages 19 and Over | | 0 | 0 | 0 | 0 | 0 | 0 | 0 | 0 |
| | Total | 20 | 22 | 0 | 13 | 12 | 0 | 0 | 67 |
| Dependency and Negle | ect | | | | | | | | |
| Ages 10 and Under | | 0 | 0 | 0 | 0 | 0 | 0 | 0 | 0 |
| Ages 11 through 12 | | 0 | 0 | 0 | 0 | 0 | 0 | 0 | 0 |
| Ages 13 through 14 | | 0 | 0 | 0 | 0 | 0 | 0 | 0 | 0 |
| Ages 15 through 16 | | 0 | 0 | 0 | 0 | 0 | 0 | 0 | 0 |
| Ages 17 through 18 | | 0 | 0 | 0 | 0 | 0 | 0 | 0 | 0 |
| Ages 19 and Over | | 0 | 0 | 0 | 0 | 0 | 0 | 0 | 0 |
| | Total | 0 | 0 | 0 | 0 | 0 | 0 | 0 | 0 |
| Other Violations | | | | | | | | | |
| Ages 10 and Under | | 0 | 0 | 0 | 0 | 0 | 0 | 0 | 0 |
| Ages 11 through 12 | | 0 | 0 | 0 | 0 | 0 | 0 | 0 | 0 |
| Ages 13 through 14 | | 0 | 0 | 0 | 0 | 0 | 0 | 0 | 0 |
| Ages 15 through 16 | | 0 | 0 | 0 | 0 | 0 | 0 | 0 | 0 |
| Ages 17 through 18 | | 0 | 0 | 0 | 0 | 0 | 0 | 0 | 0 |
| Ages 19 and Over | | 0 | 0 | 0 | 0 | 0 | 0 | 0 | 0 |
| | Total | 0 | 0 | 0 | 0 | 0 | 0 | 0 | 0 |

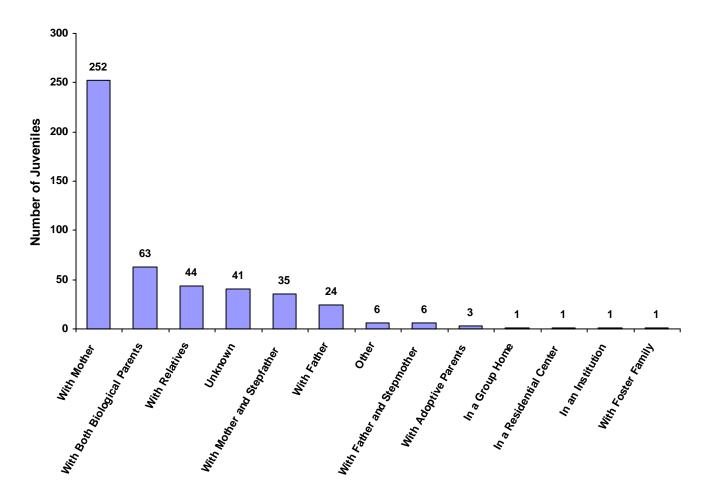
Referrals by Type of Offense, Age Group, Race and Sex for CY 2008

| Male Male Male Penale Female Female Female Sex Special Proceedings Ages 10 and Under 4 32 4 4 35 5 71 Ages 10 and Under 4 32 4 4 35 5 71 Ages 11 through 12 0 4 0 0 5 0 6 Ages 13 through 14 2 7 0 1 5 1 3 Ages 15 through 16 5 33 0 3 12 0 6 Ages 17 through 18 6 15 0 0 1 5 0 2 Total 17 97 4 9 74 6 93 Other Total 17 97 4 9 74 6 93 Ages 10 and Under 0 0 0 0 0 0 0 0 Ages 10 and Under 0 | | | | _ | | | | | | |
|--|---------------------|-------------|-----|----------|------|----|----------|------|---------|-------|
| Ages 10 and Under 4 32 4 4 35 5 71 Ages 11 through 12 0 4 0 0 5 0 6 Ages 13 through 14 2 7 0 1 5 1 3 Ages 15 through 16 5 33 0 3 12 0 5 Ages 17 through 18 6 15 0 01 5 0 2 Total 17 97 4 9 74 6 93 Other 0 0 0 0 0 0 0 Ages 10 and Under 0 0 0 0 0 0 0 Ages 11 through 12 0 0 0 0 0 0 0 Ages 13 through 14 0 0 0 0 0 0 0 Ages 15 through 16 0 2 0 0 0 0 0 Ages 17 through 18 0 0 0 0 0 0 0 <th></th> <th></th> <th></th> <th>American</th> <th>Race</th> <th></th> <th>American</th> <th>Race</th> <th>Race or</th> <th>Total</th> | | | | American | Race | | American | Race | Race or | Total |
| Ages 11 through 12 0 4 0 0 5 0 6 Ages 13 through 14 2 7 0 1 5 1 3 Ages 15 through 16 5 33 0 3 12 0 5 Ages 17 through 18 6 15 0 0 12 0 6 Ages 19 and Over 0 6 0 1 5 0 2 Total 17 97 4 9 74 6 93 Other Ages 10 and Under 0 0 0 0 0 0 Ages 10 and Under 0 0 0 0 0 0 0 0 0 Ages 11 through 12 0 0 0 0 0 0 0 0 0 0 Ages 13 through 14 0 0 0 0 0 0 0 0 0 0 0 0 0 0 0 0 0 < | Special Proceedings | 5 | | | | | | | | |
| Ages 13 through 14 2 7 0 1 5 1 3 Ages 15 through 16 5 33 0 3 12 0 5 Ages 17 through 18 6 15 0 0 12 0 6 Ages 19 and Over 0 6 0 1 5 0 2 Total 17 97 4 9 74 6 93 Other 0 0 0 0 0 0 2 Ages 10 and Under 0 0 0 0 0 0 0 0 Ages 11 through 12 0 0 0 0 0 0 0 0 Ages 13 through 14 0 0 0 0 0 0 0 0 0 Ages 15 through 18 0 0 0 0 0 0 0 0 Ages 19 and Over 0 0 0 0 0 0 0 0 Ages 19 and Over | Ages 10 and Under | | 4 | 32 | 4 | 4 | 35 | 5 | 71 | 155 |
| Ages 15 through 16 5 33 0 3 12 0 5 Ages 17 through 18 6 15 0 0 12 0 6 Ages 19 and Over 0 6 0 1 5 0 2 Total 17 97 4 9 74 6 93 Other 0 0 0 0 0 0 0 0 Ages 10 and Under 0 0 0 0 0 0 0 0 Ages 11 through 12 0 0 0 0 0 0 0 0 Ages 13 through 14 0 0 0 0 0 0 0 0 Ages 15 through 16 0 2 0 0 0 0 0 0 Ages 19 and Over 0 0 0 0 0 0 0 0 Total 0 2 0 0 1 0 0 0 | Ages 11 through 12 | | 0 | 4 | 0 | 0 | 5 | 0 | 6 | 15 |
| Ages 17 through 18 6 15 0 0 12 0 6 Ages 19 and Over 0 6 0 1 5 0 2 Total 17 97 4 9 74 6 93 Other 0 0 0 0 0 0 0 0 0 Ages 10 and Under 0 0 0 0 0 0 0 0 0 Ages 10 and Under 0 0 0 0 0 0 0 0 0 Ages 11 through 12 0 0 0 0 0 0 0 0 0 Ages 13 through 14 0 0 0 0 0 0 0 0 Ages 15 through 16 0 2 0 0 1 0 0 Ages 19 and Over 0 0 0 0 0 0 0 0 | Ages 13 through 14 | | 2 | 7 | 0 | 1 | 5 | 1 | 3 | 19 |
| Ages 19 and Over0601502Total17974974693OtherAges 10 and Under0000000Ages 10 and Under00000000Ages 11 through 1200000000Ages 13 through 1400000000Ages 15 through 160200000Ages 17 through 180000000Total0200100 | Ages 15 through 16 | | 5 | 33 | 0 | 3 | 12 | 0 | 5 | 58 |
| Total 17 97 4 9 74 6 93 Other 0 < | Ages 17 through 18 | | 6 | 15 | 0 | 0 | 12 | 0 | 6 | 39 |
| Other Ages 10 and Under 0 0 0 0 0 0 0 0 0 Ages 11 through 12 0 0 0 0 0 0 0 0 0 Ages 13 through 14 0 0 0 0 0 0 0 0 0 Ages 15 through 16 0 2 0 | Ages 19 and Over | | 0 | 6 | 0 | 1 | 5 | 0 | 2 | 14 |
| Ages 10 and Under 0 0 0 0 0 0 0 0 0 Ages 11 through 12 0 0 0 0 0 0 0 0 0 Ages 13 through 14 0 0 0 0 0 0 0 0 Ages 13 through 14 0 0 0 0 0 0 0 0 Ages 15 through 16 0 2 0 0 0 0 0 Ages 17 through 18 0 0 0 0 0 0 0 0 Ages 19 and Over 0 0 2 0 0 1 0 0 | | Total | 17 | 97 | 4 | 9 | 74 | 6 | 93 | 300 |
| Ages 11 through 12 0 0 0 0 0 0 0 0 0 Ages 13 through 14 0 0 0 0 0 0 0 0 0 Ages 13 through 14 0 0 2 0 0 0 0 0 Ages 15 through 16 0 2 0 0 1 0 0 Ages 17 through 18 0 0 0 0 0 0 0 0 Ages 19 and Over 0 0 2 0 0 1 0 0 | Other | | | | | | | | | |
| Ages 13 through 14 0 0 0 0 0 0 0 Ages 15 through 16 0 2 0 0 0 0 0 Ages 17 through 18 0 0 0 0 1 0 0 Ages 19 and Over 0 0 0 0 0 0 0 | Ages 10 and Under | | 0 | 0 | 0 | 0 | 0 | 0 | 0 | 0 |
| Ages 15 through 16 0 2 0 0 0 0 0 Ages 17 through 18 0 0 0 0 0 1 0 0 Ages 19 and Over 0 0 0 0 0 0 0 0 0 0 Total 0 2 0 0 1 0 0 | Ages 11 through 12 | | 0 | 0 | 0 | 0 | 0 | 0 | 0 | 0 |
| Ages 17 through 18 0 0 0 0 1 0 0 Ages 19 and Over 0 0 0 0 0 0 0 0 0 0 0 Total 0 2 0 0 1 0 0 | Ages 13 through 14 | | 0 | 0 | 0 | 0 | 0 | 0 | 0 | 0 |
| Ages 19 and Over 0 | Ages 15 through 16 | | 0 | 2 | 0 | 0 | 0 | 0 | 0 | 2 |
| Total 0 2 0 0 1 0 0 | Ages 17 through 18 | | 0 | 0 | 0 | 0 | 1 | 0 | 0 | 1 |
| | Ages 19 and Over | | 0 | 0 | 0 | 0 | 0 | 0 | 0 | 0 |
| Grand Total 166 261 8 57 147 6 94 | | Total | 0 | 2 | 0 | 0 | 1 | 0 | 0 | 3 |
| | | Grand Total | 166 | 261 | 8 | 57 | 147 | 6 | 94 | 739 |

| | White Male | African American Male | Other Race Male | White Female | African American Female | Other Race Female | Unknown Race or Sex | Total | % of All Children Referred |
|------------------------------|---------------|-----------------------------|-----------------------|-----------------|-------------------------------|-------------------------|---------------------------|-------|----------------------------------|
| With Both Biological Parents | 23 | 17 | 1 | 10 | 10 | 0 | 2 | 63 | 13.18% |
| With Father and Stepmother | 3 | 1 | 0 | 1 | 1 | 0 | 0 | 6 | 1.26% |
| With Mother and Stepfather | 9 | 13 | 0 | 5 | 8 | 0 | 0 | 35 | 7.32% |
| With Mother | 24 | 80 | 3 | 12 | 67 | 6 | 60 | 252 | 52.72% |
| With Father | 11 | 6 | 0 | 4 | 1 | 0 | 2 | 24 | 5.02% |
| With Relatives | 9 | 19 | 1 | 8 | 7 | 0 | 0 | 44 | 9.21% |
| With Adoptive Parents | 0 | 0 | 0 | 0 | 1 | 0 | 2 | 3 | 0.63% |
| With Foster Family | 0 | 0 | 0 | 0 | 0 | 0 | 1 | 1 | 0.21% |
| In a Group Home | 0 | 1 | 0 | 0 | 0 | 0 | 0 | 1 | 0.21% |
| In a Residential Center | 0 | 1 | 0 | 0 | 0 | 0 | 0 | 1 | 0.21% |
| In an Institution | 0 | 1 | 0 | 0 | 0 | 0 | 0 | 1 | 0.21% |
| Independent | 0 | 0 | 0 | 0 | 0 | 0 | 0 | 0 | 0.00% |
| Unknown | 3 | 11 | 0 | 2 | 9 | 0 | 16 | 41 | 8.58% |
| Other | 0 | 5 | 0 | 0 | 1 | 0 | 0 | 6 | 1.26% |
| Totals | 82 | 155 | 5 | 42 | 105 | 6 | 83 | 478 | |

Living Arrangement of Juveniles by Race and Sex for CY 2008

Living Arrangement of Juveniles



| | White Male | African American Male | Other Race Male | White Female | African American Female | Other Race Female | Unknown Race or Sex | Total | % of All Children Referred |
|-----------------------|---------------|-----------------------------|-----------------------|-----------------|-------------------------------|-------------------------|---------------------------|-------|----------------------------------|
| Too Young for School | 1 | 10 | 2 | 2 | 12 | 3 | 39 | 69 | 14.44% |
| Preschool | 1 | 0 | 0 | 0 | 0 | 0 | 0 | 1 | 0.21% |
| Kindergarten | 1 | 1 | 0 | 0 | 5 | 1 | 2 | 10 | 2.09% |
| 1st Grade | 0 | 3 | 0 | 0 | 0 | 1 | 1 | 5 | 1.05% |
| 2nd Grade | 0 | 1 | 2 | 1 | 1 | 0 | 3 | 8 | 1.67% |
| 3rd Grade | 0 | 1 | 0 | 0 | 3 | 0 | 1 | 5 | 1.05% |
| 4th Grade | 0 | 2 | 0 | 1 | 1 | 0 | 0 | 4 | 0.84% |
| 5th Grade | 3 | 7 | 0 | 0 | 3 | 0 | 2 | 15 | 3.14% |
| 6th Grade | 1 | 7 | 0 | 1 | 3 | 0 | 1 | 13 | 2.72% |
| 7th Grade | 5 | 10 | 0 | 2 | 5 | 1 | 0 | 23 | 4.81% |
| 8th Grade | 15 | 30 | 0 | 7 | 7 | 0 | 0 | 59 | 12.34% |
| 9th Grade | 20 | 25 | 1 | 9 | 11 | 0 | 2 | 68 | 14.23% |
| 10th Grade | 16 | 18 | 0 | 7 | 20 | 0 | 1 | 62 | 12.97% |
| 11th Grade | 12 | 10 | 0 | 9 | 6 | 0 | 0 | 37 | 7.74% |
| 12th Grade | 0 | 2 | 0 | 1 | 2 | 0 | 0 | 5 | 1.05% |
| Non-Graded Special Ed | 0 | 0 | 0 | 0 | 0 | 0 | 0 | 0 | 0.00% |
| GED | 0 | 1 | 0 | 1 | 0 | 0 | 0 | 2 | 0.42% |
| Graduated | 1 | 0 | 0 | 0 | 1 | 0 | 0 | 2 | 0.42% |
| Never Attended School | 0 | 0 | 0 | 0 | 0 | 0 | 0 | 0 | 0.00% |
| Unknown | 5 | 27 | 0 | 1 | 25 | 0 | 30 | 88 | 18.41% |
| Other | 1 | 0 | 0 | 0 | 0 | 0 | 1 | 2 | 0.42% |
| Totals | 82 | 155 | 5 | 42 | 105 | 6 | 83 | 478 | |

Last Grade Completed by Children by Race and Sex for CY 2008

Children Enrolled in School

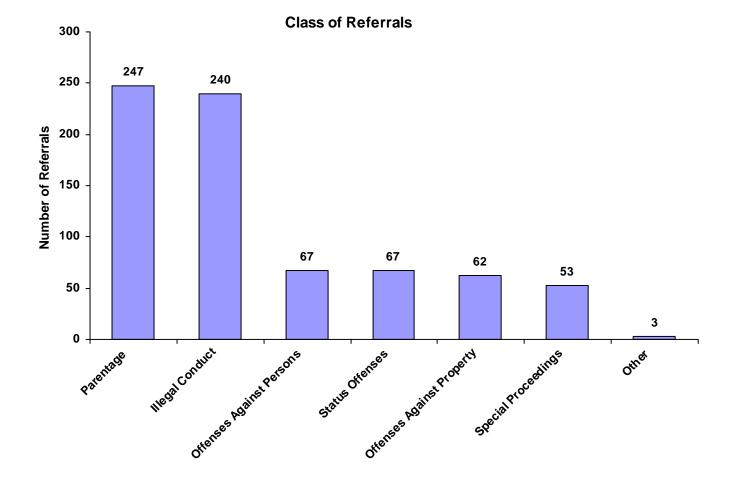
| | Children | % of All Children |
|--------------|----------|-------------------|
| Enrolled | 349 | 73.01% |
| Not Enrolled | 96 | 20.08% |
| Unknown | 33 | 6.90% |
| | 478 | |

Children Enrolled in Special Education

| | Children | % of All Children |
|--------------|----------|-------------------|
| Enrolled | 52 | 10.88% |
| Not Enrolled | 290 | 60.67% |
| Unknown | 136 | 28.45% |
| | 478 | |

| | White Male | African American Male | Other Race Male | White Female | African American Female | Other Race Female | Unknown Race or Sex | Total | % of Total Referrals |
|-----------------------------|---------------|-----------------------------|-----------------------|-----------------|-------------------------------|-------------------------|---------------------------|-------|----------------------------|
| Offenses Against Persons | 14 | 26 | 0 | 4 | 23 | 0 | 0 | 67 | 9.07% |
| Offenses Against Property | 16 | 32 | 1 | 1 | 12 | 0 | 0 | 62 | 8.39% |
| Illegal Conduct | 99 | 82 | 3 | 30 | 25 | 0 | 1 | 240 | 32.48% |
| Status Offenses | 20 | 22 | 0 | 13 | 12 | 0 | 0 | 67 | 9.07% |
| Dependency/Neglect | 0 | 0 | 0 | 0 | 0 | 0 | 0 | 0 | 0.00% |
| Other Violation Proceedings | 0 | 0 | 0 | 0 | 0 | 0 | 0 | 0 | 0.00% |
| Parentage | 11 | 65 | 3 | 6 | 63 | 6 | 93 | 247 | 33.42% |
| Special Proceedings | 6 | 32 | 1 | 3 | 11 | 0 | 0 | 53 | 7.17% |
| Other | 0 | 2 | 0 | 0 | 1 | 0 | 0 | 3 | 0.41% |
| Totals | 166 | 261 | 8 | 57 | 147 | 6 | 94 | 739 | |

Class of Referrals by Race and Sex for CY 2008



Referrals by Class and Type Of Offense by Race and Sex for CY 2008

| | White Male | African American Male | Other Race Male | White Female | African American Female | Other Race Female | Unknown Race or Sex | Total |
|--|---------------|-----------------------------|-----------------------|-----------------|-------------------------------|-------------------------|---------------------------|-------|
| Offenses Against Persons | | | | | | | | |
| Assault | 8 | 20 | 0 | 2 | 20 | 0 | 0 | 50 |
| Aggravated Assault | 4 | 5 | 0 | 2 | 3 | 0 | 0 | 14 |
| Rape of a Child | 1 | 0 | 0 | 0 | 0 | 0 | 0 | 1 |
| Sexual Abuse of a Child | 0 | 1 | 0 | 0 | 0 | 0 | 0 | 1 |
| Other Sexual Offenses | 1 | 0 | 0 | 0 | 0 | 0 | 0 | 1 |
| Criminal Homicide | 0 | 0 | 0 | 0 | 0 | 0 | 0 | 0 |
| 1st Degree Murder | 0 | 0 | 0 | 0 | 0 | 0 | 0 | 0 |
| 2nd Degree Murder | 0 | 0 | 0 | 0 | 0 | 0 | 0 | 0 |
| Aggravated Rape | 0 | 0 | 0 | 0 | 0 | 0 | 0 | 0 |
| Aggravated Vehicular Homicide | 0 | 0 | 0 | 0 | 0 | 0 | 0 | 0 |
| Esp. Aggravated Robbery | 0 | 0 | 0 | 0 | 0 | 0 | 0 | 0 |
| Esp. Aggravated Kidnapping | 0 | 0 | 0 | 0 | 0 | 0 | 0 | 0 |
| Aggravated Robbery | 0 | 0 | 0 | 0 | 0 | 0 | 0 | 0 |
| Aggravated Kidnapping | 0 | 0 | 0 | 0 | 0 | 0 | 0 | 0 |
| Aggravated Child Abuse / Neglect | 0 | 0 | 0 | 0 | 0 | 0 | 0 | 0 |
| Aggravated Sexual Battery | 0 | 0 | 0 | 0 | 0 | 0 | 0 | 0 |
| Rape | 0 | 0 | 0 | 0 | 0 | 0 | 0 | 0 |
| Voluntary Manslaughter | 0 | 0 | 0 | 0 | 0 | 0 | 0 | 0 |
| Vehicular Homicide | 0 | 0 | 0 | 0 | 0 | 0 | 0 | 0 |
| Robbery | 0 | 0 | 0 | 0 | 0 | 0 | 0 | 0 |
| Criminally Negligent Homicide | 0 | 0 | 0 | 0 | 0 | 0 | 0 | 0 |
| Attempted Crime Against a Person | 0 | 0 | 0 | 0 | 0 | 0 | 0 | 0 |
| Reckless Endangerment | 0 | 0 | 0 | 0 | 0 | 0 | 0 | 0 |
| Totals | 14 | 26 | 0 | 4 | 23 | 0 | 0 | 67 |
| Offenses Against Property | | | | | | | | |
| Theft of Property | 3 | 19 | 0 | 1 | 9 | 0 | 0 | 32 |
| Vandalism | 3 | 8 | 1 | 0 | 3 | 0 | 0 | 15 |
| Burglary | 5 | 4 | 0 | 0 | 0 | 0 | 0 | 9 |
| Aggravated Burglary | 5 | 1 | 0 | 0 | 0 | 0 | 0 | 6 |
| Aggravated Arson | 0 | 0 | 0 | 0 | 0 | 0 | 0 | 0 |
| Arson | 0 | 0 | 0 | 0 | 0 | 0 | 0 | 0 |
| Forgery | 0 | 0 | 0 | 0 | 0 | 0 | 0 | 0 |
| Worthless Checks | 0 | 0 | 0 | 0 | 0 | 0 | 0 | 0 |
| Illegal Poss/Use of Credit/Debit Cards | 0 | 0 | 0 | 0 | 0 | 0 | 0 | 0 |
| Unauthorized Use of a Vehicle | 0 | 0 | 0 | 0 | 0 | 0 | 0 | 0 |
| Cruelty to Animals | 0 | 0 | 0 | 0 | 0 | 0 | 0 | 0 |
| Totals | 16 | 32 | 1 | 1 | 12 | 0 | 0 | 62 |

Referrals by Class and Type Of Offense by Race and Sex for CY 2008

| | White Male | African American Male | Other Race Male | White Female | African American Female | Other Race Female | Unknown Race or Sex | Total |
|--------------------------------------|---------------|-----------------------------|-----------------------|-----------------|-------------------------------|-------------------------|---------------------------|-------|
| Illegal Conduct | | | | | | | | |
| Traffic | 49 | 43 | 0 | 14 | 8 | 0 | 0 | 114 |
| Disorderly Conduct | 3 | 12 | 0 | 3 | 14 | 0 | 0 | 32 |
| Possession of Controlled Substances | 15 | 7 | 1 | 4 | 0 | 0 | 0 | 27 |
| Violation of Probation | 7 | 11 | 0 | 2 | 1 | 0 | 0 | 21 |
| Criminal Trespass | 10 | 1 | 1 | 1 | 0 | 0 | 0 | 13 |
| Possession/Consumption of Alcohol | 3 | 0 | 0 | 5 | 0 | 0 | 1 | 9 |
| Other Drug Offenses | 3 | 3 | 0 | 0 | 0 | 0 | 0 | 6 |
| Unlawful Carrying / Poss of a Weapon | 1 | 2 | 0 | 0 | 0 | 0 | 0 | 3 |
| Evading Arrest | 2 | 0 | 1 | 0 | 0 | 0 | 0 | 3 |
| Filing a False Police Report | 1 | 0 | 0 | 1 | 1 | 0 | 0 | 3 |
| Violation of Wildlife Regulations | 3 | 0 | 0 | 0 | 0 | 0 | 0 | 3 |
| Local Ordinances | 0 | 1 | 0 | 0 | 1 | 0 | 0 | 2 |
| Carrying Weapons on School Property | 0 | 1 | 0 | 0 | 0 | 0 | 0 | - 1 |
| Driving Under Influence (DUI) | 1 | 0 | 0 | 0 | 0 | 0 | 0 | 1 |
| Harassment | 1 | 0 | 0 | 0 | 0 | 0 | 0 | 1 |
| Violation of Aftercare | 0 | 1 | 0 | 0 | 0 | 0 | 0 | 1 |
| Sale of Controlled Substances | 0 | 0 | 0 | 0 | 0 | 0 | 0 | 0 |
| Criminal Attempt | 0 | 0 | 0 | 0 | 0 | 0 | 0 | 0 |
| Escape | 0 | 0 | 0 | 0 | 0 | 0 | 0 | 0 |
| Resist Stop/Frisk/Halt/Arrest/Search | 0 | 0 | 0 | 0 | 0 | 0 | 0 | 0 |
| Aggravated Criminal Trespass | 0 | 0 | 0 | 0 | 0 | 0 | 0 | 0 |
| Failure to Appear | 0 | 0 | 0 | 0 | 0 | 0 | 0 | 0 |
| Criminal Impersonation | 0 | 0 | 0 | 0 | 0 | 0 | 0 | 0 |
| Public Intoxication | 0 | 0 | 0 | 0 | 0 | 0 | 0 | 0 |
| Gambling | 0 | 0 | 0 | 0 | 0 | 0 | 0 | 0 |
| Contempt of Court | 0 | 0 | 0 | 0 | 0 | 0 | 0 | 0 |
| - | | | | | | - | | - |
| Totals | 99 | 82 | 3 | 30 | 25 | 0 | 1 | 240 |
| <u>Status Offenses</u> | | | | | | | | |
| Violation of Curfew | 11 | 18 | 0 | 5 | 3 | 0 | 0 | 37 |
| Truancy | 6 | 3 | 0 | 5 | 6 | 0 | 0 | 20 |
| Possession of Tobacco Products | 1 | 1 | 0 | 2 | 3 | 0 | 0 | 7 |
| In-State Runaway | 2 | 0 | 0 | 1 | 0 | 0 | 0 | 3 |
| Unruly Behavior | 0 | 0 | 0 | 0 | 0 | 0 | 0 | 0 |
| Out-of-State Runaway | 0 | 0 | 0 | 0 | 0 | 0 | 0 | 0 |
| Violation of a Valid Court Order | 0 | 0 | 0 | 0 | 0 | 0 | 0 | 0 |
| Totals | 20 | 22 | 0 | 13 | 12 | 0 | 0 | 67 |
| Dependency/Neglect | | | | | | | | |
| Sexually Abused Child | 0 | 0 | 0 | 0 | 0 | 0 | 0 | 0 |
| Physically Abused Child | 0 | 0 | 0 | 0 | 0 | 0 | 0 | 0 |
| Dependency / Neglect | 0 | 0 | 0 | 0 | 0 | 0 | 0 | 0 |
| Termination of Parental Rights | 0 | 0 | 0 | 0 | 0 | 0 | 0 | 0 |
| - | | | | | | | | |
| Totals | 0 | 0 | 0 | 0 | 0 | 0 | 0 | 0 |

Referrals by Class and Type Of Offense by Race and Sex for CY 2008

| | White Male | African American Male | Other Race Male | White Female | African American Female | Other Race Female | Unknown Race or Sex | Total |
|----------------------------------|---------------|-----------------------------|-----------------------|-----------------|-------------------------------|-------------------------|---------------------------|-------|
| Other Violation Proceedings | | | | | | | | |
| Violation of Pretrial Diversion | 0 | 0 | 0 | 0 | 0 | 0 | 0 | 0 |
| Violation of Informal Adjustment | 0 | 0 | 0 | 0 | 0 | 0 | 0 | 0 |
| Totals | 0 | 0 | 0 | 0 | 0 | 0 | 0 | 0 |
| Parentage | | | | | | | | |
| Child Support | 9 | 57 | 3 | 6 | 58 | 6 | 83 | 222 |
| Paternity / Legitimation | 1 | 5 | 0 | 0 | 3 | 0 | 10 | 19 |
| Custody | 1 | 3 | 0 | 0 | 2 | 0 | 0 | 6 |
| Visitation | 0 | 0 | 0 | 0 | 0 | 0 | 0 | 0 |
| Totals | 11 | 65 | 3 | 6 | 63 | 6 | 93 | 247 |
| Special Proceedings | | | | | | | | |
| Judicial Review | 6 | 32 | 1 | 3 | 11 | 0 | 0 | 53 |
| Administrative Review | 0 | 0 | 0 | 0 | 0 | 0 | 0 | 0 |
| Foster Care Review | 0 | 0 | 0 | 0 | 0 | 0 | 0 | 0 |
| Request for Medical Treatment | 0 | 0 | 0 | 0 | 0 | 0 | 0 | 0 |
| Consent to Marry | 0 | 0 | 0 | 0 | 0 | 0 | 0 | 0 |
| Totals | 6 | 32 | 1 | 3 | 11 | 0 | 0 | 53 |
| Other | | | | | | | | |
| Other | 0 | 2 | 0 | 0 | 1 | 0 | 0 | 3 |
| Totals | 0 | 2 | 0 | 0 | 1 | 0 | 0 | 3 |
| All Referral Totals | 166 | 261 | 8 | 57 | 147 | 6 | 94 | 739 |

Referral Reasons by Type of Offense, Race and Sex for CY 2008

| | White Male | African American Male | Other Race Male | White Female | African American Female | Other Race Female | Unknown Race or Sex | Tota |
|---------------------------------------|---------------|-----------------------------|-----------------------|-----------------|-------------------------------|-------------------------|---------------------------|----------------|
| <u>Delinquent</u> | | | | | | | | |
| Traffic | 49 | 43 | 0 | 14 | 8 | 0 | 0 | 114 |
| Assault | 8 | 20 | 0 | 2 | 20 | 0 | 0 | 50 |
| Theft of Property | 3 | 19 | 0 | 1 | 9 | 0 | 0 | 3 |
| Disorderly Conduct | 3 | 12 | 0 | 3 | 14 | 0 | 0 | 32 |
| Possession of Controlled Substances | 15 | 7 | 1 | 4 | 0 | 0 | 0 | 27 |
| Violation of Probation | 7 | 11 | 0 | 2 | 1 | 0 | 0 | 2 [.] |
| Vandalism | 3 | 8 | 1 | 0 | 3 | 0 | 0 | 1 |
| Aggravated Assault | 4 | 5 | 0 | 2 | 3 | 0 | 0 | 14 |
| Criminal Trespass | 10 | 1 | 1 | 1 | 0 | 0 | 0 | 1: |
| Burglary | 5 | 4 | 0 | 0 | 0 | 0 | 0 | 9 |
| Possession/Consumption of Alcohol | 3 | 0 | 0 | 5 | 0 | 0 | 1 | (|
| Aggravated Burglary | 5 | 1 | 0 | 0 | 0 | 0 | 0 | (|
| Other Drug Offenses | 3 | 3 | 0 | 0 | 0 | 0 | 0 | ĺ |
| Unlawful Carrying / Poss of a Weapon | 1 | 2 | 0 | 0 | 0 | 0 | 0 | |
| Evading Arrest | 2 | 0 | 1 | 0 | 0 | 0 | 0 | |
| Filing a False Police Report | 1 | 0 | 0 | 1 | 1 | 0 | 0 | |
| Violation of Wildlife Regulations | 3 | 0 | 0 | 0 | 0 | 0 | 0 | |
| Local Ordinances | 0 | 1 | 0 | 0 | 1 | 0 | 0 | : |
| Rape of a Child | 1 | 0 | 0 | 0 | 0 | 0 | 0 | |
| Sexual Abuse of a Child | 0 | 1 | 0 | 0 | 0 | 0 | 0 | |
| Other Sexual Offenses | 1 | 0 | 0 | 0 | 0 | 0 | 0 | |
| | | | | | | | | |
| Carrying Weapons on School Property | 0 | 1 | 0 | 0 | 0 | 0 | 0 | |
| Driving Under Influence (DUI) | 1 | 0 | 0 | 0 | 0 | 0 | 0 | |
| Harassment | 1 | 0 | 0 | 0 | 0 | 0 | 0 | • |
| Violation of Aftercare | 0 | 1 | 0 | 0 | 0 | 0 | 0 | • |
| Criminal Homicide | 0 | 0 | 0 | 0 | 0 | 0 | 0 | (|
| 1st Degree Murder | 0 | 0 | 0 | 0 | 0 | 0 | 0 | (|
| 2nd Degree Murder | 0 | 0 | 0 | 0 | 0 | 0 | 0 | (|
| Aggravated Rape | 0 | 0 | 0 | 0 | 0 | 0 | 0 | (|
| Aggravated Vehicular Homicide | 0 | 0 | 0 | 0 | 0 | 0 | 0 | (|
| Esp. Aggravated Robbery | 0 | 0 | 0 | 0 | 0 | 0 | 0 | |
| Esp. Aggravated Kidnapping | 0 | 0 | 0 | 0 | 0 | 0 | 0 | |
| Aggravated Robbery | 0 | 0 | 0 | 0 | 0 | 0 | 0 | |
| Aggravated Kidnapping | 0 | 0 | 0 | 0 | 0 | 0 | 0 | |
| Aggravated Child Abuse / Neglect | 0 | 0 | 0 | 0 | 0 | 0 | 0 | |
| Aggravated Sexual Battery | 0 | 0 | 0 | 0 | 0 | 0 | 0 | (|
| Rape | 0 | 0 | 0 | 0 | 0 | 0 | 0 | |
| Voluntary Manslaughter | 0 | 0 | 0 | 0 | 0 | 0 | 0 | (|
| Vehicular Homicide | 0 | 0 | 0 | 0 | 0 | 0 | 0 | |
| Robbery | 0 | 0 | 0 | 0 | 0 | 0 | 0 | |
| Criminally Negligent Homicide | 0 | 0 | 0 | 0 | 0 | 0 | 0 | (|
| Attempted Crime Against a Person | 0 | 0 | 0 | 0 | 0 | 0 | 0 | (|
| Reckless Endangerment | 0 | 0 | 0 | 0 | 0 | 0 | 0 | (|
| Aggravated Arson | 0 | 0 | 0 | 0 | 0 | 0 | 0 | (|
| Arson | 0 | 0 | 0 | 0 | 0 | 0 | 0 | (|
| Forgery | 0 | 0 | 0 | 0 | 0 | 0 | 0 | |
| Worthless Checks | 0 | 0 | 0 | 0 | 0 | 0 | 0 | |
| Ilegal Poss/Use of Credit/Debit Cards | 0 | 0 | 0 | 0 | 0 | 0 | 0 | |
| Unauthorized Use of a Vehicle | 0 | 0 | 0 | 0 | 0 | 0 | 0 | (|
| Cruelty to Animals | 0 | 0 | 0 | 0 | 0 | 0 | 0 | |
| Sale of Controlled Substances | 0 | 0 | 0 | 0 | 0 | 0 | 0 | (|
| Criminal Attempt | 0 | 0 | 0 | 0 | 0 | 0 | 0 | (|

Referral Reasons by Type of Offense, Race and Sex for CY 2008

| | White Male | African American Male | Other Race Male | White Female | African American Female | Other Race Female | Unknown Race or Sex | Tota |
|---|---------------|-----------------------------|-----------------------|-----------------|-------------------------------|-------------------------|---------------------------|------|
| <u>Delinquent</u> | | | | | | | | |
| Escape | 0 | 0 | 0 | 0 | 0 | 0 | 0 | (|
| Resist Stop/Frisk/Halt/Arrest/Search | 0 | 0 | 0 | 0 | 0 | 0 | 0 | (|
| Aggravated Criminal Trespass | 0 | 0 | 0 | 0 | 0 | 0 | 0 | |
| Failure to Appear | 0 | 0 | 0 | 0 | 0 | 0 | 0 | |
| Criminal Impersonation | 0 | 0 | 0 | 0 | 0 | 0 | 0 | |
| Public Intoxication | 0 | 0 | 0 | 0 | 0 | 0 | 0 | (|
| Gambling | 0 | 0 | 0 | 0 | 0 | 0 | 0 | (|
| Contempt of Court | 0 | 0 | 0 | 0 | 0 | 0 | 0 | |
| | tals 129 | 140 | 4 | 35 | 60 | 0 | 1 | 36 |
| <u>Status</u> | | | | | | | | |
| Violation of Curfew | 11 | 18 | 0 | 5 | 3 | 0 | 0 | 37 |
| Truancy | 6 | 3 | 0 | 5 | 6 | 0 | 0 | 2 |
| Possession of Tobacco Products | 1 | 1 | 0 | 2 | 3 | 0 | 0 | |
| In-State Runaway | 2 | 0 | 0 | 1 | 0 | 0 | 0 | : |
| Unruly Behavior | 0 | 0 | 0 | 0 | 0 | 0 | 0 | (|
| Out-of-State Runaway | 0 | 0 | 0 | 0 | 0 | 0 | 0 | |
| Violation of a Valid Court Order | 0 | 0 | 0 | 0 | 0 | 0 | 0 | |
| | tals 20 | 22 | 0 | 13 | 12 | 0 | 0 | 6 |
| Dependency and Neglect | | | - | | | - | - | - |
| Sexually Abused Child | 0 | 0 | 0 | 0 | 0 | 0 | 0 | |
| Physically Abused Child | 0 | 0 | 0 | 0 | 0 | 0 | 0 | |
| Dependency / Neglect | 0 | 0 | 0 | 0 | 0 | 0 | 0 | |
| Termination of Parental Rights | 0 | 0 | 0 | 0 | 0 | 0 | 0 | |
| | tals 0 | 0 | 0 | 0 | 0 | 0 | 0 | |
| Other Violations | | Ū. | Ū. | Ū | Ū | Ū. | C C | |
| Violation of Pretrial Diversion | 0 | 0 | 0 | 0 | 0 | 0 | 0 | |
| Violation of Informal Adjustment | 0 | 0 0 | 0 0 | 0 0 | 0 0 | 0 0 | 0 | 1 |
| · · · · · · | | 0 | 0 | 0 | 0 | | 0 | |
| | tals 0 | 0 | 0 | 0 | 0 | 0 | 0 | |
| Special Proceedings | 0 | F7 | 0 | 0 | 50 | C | 00 | 202 |
| Child Support | 9 | 57 | 3 | 6 | 58 | 6 | 83 | 22 |
| Judicial Review | 6 | 32 | 1 | 3 | 11 | 0 | 0 | 5 |
| Paternity / Legitimation | 1 | 5 | 0 | 0 | 3 | 0 | 10 | 1 |
| Custody Administrativo Roview | 1 | 3 | 0 | 0 | 2 | 0 | 0 | |
| Administrative Review Foster Care Review | 0 | 0 | 0 | 0 | 0 | 0 | 0 | |
| | 0 | 0 | 0 | 0 | 0 | 0 | 0 | |
| Visitation | 0 | 0 | 0 | 0 | 0 | 0 | 0 | |
| Request for Medical Treatment | 0 | 0 | 0 | 0 | 0 | 0 | 0 | |
| Consent to Marry | 0 tala 17 | 0 | 0 | 0 | 0 | 0 | 0 | 20 |
| | tals 17 | 97 | 4 | 9 | 74 | 6 | 93 | 30 |
| Other Other | | | - | - | | - | | |
| HDOL | 0 | 2 | 0 | 0 | 1 | 0 | 0 | |
| Other | | | | | | | | |
| | tals 0 | 2 | 0 | 0 | 1 | 0 | 0 | : |

| Top 4 Referral Reasons b | y Race and Sex for CY 2008 |
|--------------------------|----------------------------|
|--------------------------|----------------------------|

| Sex | Race | Referral Reason | Total |
|---------|------------------|--|-------|
| Male | | | |
| | White | 1. Traffic | 49 |
| | | 2. Possession of Controlled Substances | 15 |
| | | 3. Violation of Curfew | 11 |
| | | 4. Criminal Trespass | 10 |
| | African American | 1. Child Support | 57 |
| | | 2. Traffic | 43 |
| | | 3. Judicial Review | 32 |
| | | 4. Assault | 20 |
| | Other Race | 1. Child Support | 3 |
| | | 2. Vandalism | 1 |
| | | 3. Possession of Controlled Substances | 1 |
| | | 4. Judicial Review | 1 |
| Female | | | |
| | White | 1. Traffic | 14 |
| | | 2. Child Support | 6 |
| | | 3. Possession/Consumption of Alcohol | 5 |
| | | 4. Violation of Curfew | 5 |
| | African American | 1. Child Support | 58 |
| | | 2. Assault | 20 |
| | | 3. Disorderly Conduct | 14 |
| | | 4. Judicial Review | 11 |
| | Other Race | 1. Child Support | 6 |
| Unknown | | | |
| | Unknown | 1. Child Support | 83 |
| | | 2. Paternity / Legitimation | 10 |
| | | 3. Possession/Consumption of Alcohol | 1 |

| Sex | Race | Referral Type | Referral Reason | Tota |
|------|------------------|---------------------|--|------|
| Male | White | Delinquent | 1. Traffic | 4 |
| | | | 2. Possession of Controlled Substances | 1 |
| | | | 3. Criminal Trespass | 1 |
| | | | 4. Assault | |
| | | Status | 1. Violation of Curfew | 1 |
| | | | 2. Truancy | |
| | | | 3. In-State Runaway | |
| | | | 4. Possession of Tobacco Products | |
| | | Special Proceedings | 1. Child Support | |
| | | | 2. Judicial Review | |
| | | | 3. Custody | |
| | | | 4. Paternity / Legitimation | |
| Male | African American | Delinquent | 1. Traffic | 4 |
| | | | 2. Assault | 2 |
| | | | 3. Theft of Property | 1 |
| | | | 4. Disorderly Conduct | 1 |
| | | Status | 1. Violation of Curfew | 1 |
| | | | 2. Truancy | |
| | | | 3. Possession of Tobacco Products | |
| | | Special Proceedings | 1. Child Support | 5 |
| | | | 2. Judicial Review | 3 |
| | | | 3. Paternity / Legitimation | |
| | | | 4. Custody | |
| | | Other | 1. Other | |
| Vale | Other Race | Delinquent | 1. Evading Arrest | |
| | | · | 2. Possession of Controlled Substances | |
| | | | 3. Criminal Trespass | |
| | | | 4. Vandalism | |
| | | Special Proceedings | 1. Child Support | |
| | | 1 | 2. Judicial Review | |

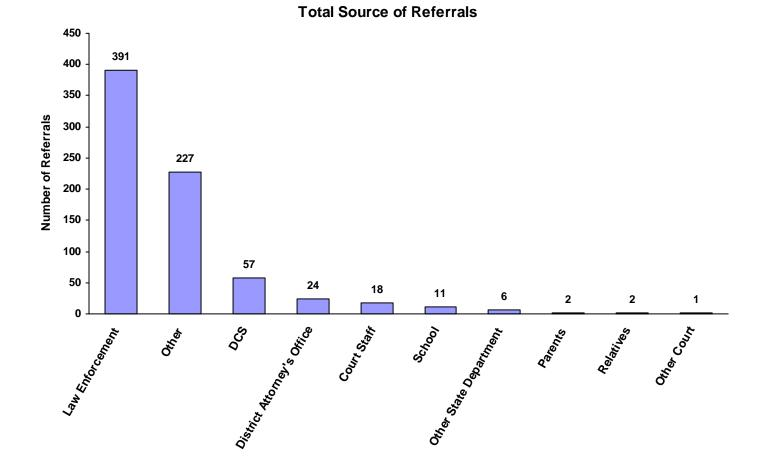
Top 4 Referral Reasons by Race and Sex and by Type of Offense for CY 2008

| Sex | Race | Referral Type | Referral Reason | Total |
|---------|------------------|---------------------|--|------------|
| Female | White | Delinquent | 1. Traffic | 14 |
| | | · | 2. Possession/Consumption of Alcohol | 5 |
| | | | 3. Possession of Controlled Substances | s 4 |
| | | | 4. Disorderly Conduct | 3 |
| | | Status | 1. Violation of Curfew | 5 |
| | | | 2. Truancy | 5 |
| | | | 3. Possession of Tobacco Products | 2 |
| | | | 4. In-State Runaway | 1 |
| | | Special Proceedings | 1. Child Support | e |
| | | | 2. Judicial Review | 3 |
| Female | African American | Delinquent | 1. Assault | 20 |
| | | | 2. Disorderly Conduct | 14 |
| | | | 3. Theft of Property | ç |
| | | | 4. Traffic | 8 |
| | | Status | 1. Truancy | e |
| | | | 2. Violation of Curfew | 3 |
| | | | 3. Possession of Tobacco Products | 3 |
| | | Special Proceedings | 1. Child Support | 58 |
| | | | 2. Judicial Review | 11 |
| | | | 3. Paternity / Legitimation | 3 |
| | | | 4. Custody | 2 |
| | | Other | 1. Other | 1 |
| Female | Other Race | Special Proceedings | 1. Child Support | e |
| Unknowr | n Unknown | Delinquent | 1. Possession/Consumption of Alcohol | 1 |
| | | Special Proceedings | 1. Child Support | 83 |
| | | | 2. Paternity / Legitimation | 10 |

Top 4 Referral Reasons by Race and Sex and by Type of Offense for CY 2008

| | White Male | African American Male | Other Race Male | White Female | African American Female | Other Race Female | Unknown Race or Sex | Total | % of Total Referrals |
|----------------------------|---------------|-----------------------------|-----------------------|-----------------|-------------------------------|-------------------------|---------------------------|-------|----------------------------|
| Law Enforcement | 138 | 145 | 4 | 40 | 63 | 0 | 1 | 391 | 52.91% |
| Parents | 1 | 0 | 0 | 1 | 0 | 0 | 0 | 2 | 0.27% |
| Relatives | 0 | 0 | 1 | 0 | 1 | 0 | 0 | 2 | 0.27% |
| Self | 0 | 0 | 0 | 0 | 0 | 0 | 0 | 0 | 0.00% |
| School | 1 | 3 | 0 | 4 | 3 | 0 | 0 | 11 | 1.49% |
| CSA | 0 | 0 | 0 | 0 | 0 | 0 | 0 | 0 | 0.00% |
| DCS | 6 | 36 | 0 | 3 | 12 | 0 | 0 | 57 | 7.71% |
| Other State Department | 1 | 2 | 0 | 0 | 1 | 0 | 2 | 6 | 0.81% |
| District Attorney's Office | 0 | 4 | 1 | 0 | 3 | 1 | 15 | 24 | 3.25% |
| Court Staff | 5 | 10 | 0 | 2 | 1 | 0 | 0 | 18 | 2.44% |
| Social Agency | 0 | 0 | 0 | 0 | 0 | 0 | 0 | 0 | 0.00% |
| Other Court | 0 | 0 | 0 | 0 | 1 | 0 | 0 | 1 | 0.14% |
| Victim | 0 | 0 | 0 | 0 | 0 | 0 | 0 | 0 | 0.00% |
| Child & Parent | 0 | 0 | 0 | 0 | 0 | 0 | 0 | 0 | 0.00% |
| Hospital | 0 | 0 | 0 | 0 | 0 | 0 | 0 | 0 | 0.00% |
| Unknown | 0 | 0 | 0 | 0 | 0 | 0 | 0 | 0 | 0.00% |
| Other | 14 | 61 | 2 | 7 | 62 | 5 | 76 | 227 | 30.72% |
| Totals | 166 | 261 | 8 | 57 | 147 | 6 | 94 | 739 | |

Source of Referrals by Race and Sex for CY 2008



Six Most Frequent Referral Reasons by Source, Race and Sex for CY 2008

| | White Male | African American Male | Other Race Male | White Female | African American Female | Other Race Female | Unknown Race or Sex | Tota |
|--|---------------|-----------------------------|-----------------------|-----------------|-------------------------------|-------------------------|---------------------------|------|
| Law Enforcement | | | | | | | | |
| 1. Traffic | 49 | 43 | 0 | 14 | 8 | 0 | 0 | 114 |
| 2. Assault | .8 | 20 | 0 | 2 | 20 | 0 | 0 | 50 |
| 3. Violation of Curfew | 11 | 18 | 0 | 5 | 3 | 0 | 0 | 37 |
| 4. Disorderly Conduct | 3 | 11 | 0 | 2 | 14 | 0 | 0 | 3(|
| 5. Theft of Property | 3 | 18 | 0 | 1 | 8 | 0 | 0 | 30 |
| 6. Possession of Controlled Substances | 15 | 7 | 1 | 4 | 0 | 0 | 0 | 27 |
| Parents | | | | | | | | |
| 1. Disorderly Conduct | 0 | 0 | 0 | 1 | 0 | 0 | 0 | • |
| 2. Judicial Review | 1 | 0 | 0 | 0 | 0 | 0 | 0 | • |
| 3. NO REFERRAL SUBMITTED | 0 | 0 | 0 | 0 | 0 | 0 | 0 | (|
| <u>Relatives</u> | | | | | | | | |
| 1. Judicial Review | 0 | 0 | 1 | 0 | 1 | 0 | 0 | 2 |
| 2. NO REFERRAL SUBMITTED | 0 | 0 | 0 | 0 | 0 | 0 | 0 | (|
| Self | | | | | | | | |
| 1. NO REFERRAL SUBMITTED | 0 | 0 | 0 | 0 | 0 | 0 | 0 | |
| School | | | | | | | | |
| 1. Truancy | 1 | 2 | 0 | 4 | 3 | 0 | 0 | 1(|
| 2. Theft of Property | 0 | 1 | 0 | 0 | 0 | 0 | 0 | |
| 3. NO REFERRAL SUBMITTED | 0 | 0 | 0 | 0 | 0 | 0 | 0 | |
| Community Service Agencies | | | | | | | | |
| 1. NO REFERRAL SUBMITTED | 0 | 0 | 0 | 0 | 0 | 0 | 0 | (|
| Department of Children's Services | | | | | | | | |
| 1. Judicial Review | <u>.</u> 5 | 32 | 0 | 3 | 10 | 0 | 0 | 5 |
| 2. Custody | 1 | 1 | 0 | 0 | 2 | 0 | 0 | 3 |
| 3. Disorderly Conduct | 0 | 1 | 0 | 0 | 0 | 0 | 0 | • |
| 4. Violation of Aftercare | 0 | 1 | 0 | 0 | 0 | 0 | 0 | |
| 5. Violation of Probation | 0 | 1 | 0 | 0 | 0 | 0 | 0 | |
| 6. NO REFERRAL SUBMITTED | 0 | 0 | 0 | 0 | 0 | 0 | 0 | (|
| Other State Department | | | | | | | | |
| 1. Child Support | 1 | 1 | 0 | 0 | 1 | 0 | 2 | į |
| 2. Violation of Probation | 0 | 1 | 0 | 0 | 0 | 0 | 0 | |
| 3. NO REFERRAL SUBMITTED | 0 | 0 | 0 | 0 | 0 | 0 | 0 | |
| District Attorney's Office | | | | | | | | |
| 1. Child Support | 0 | 3 | 1 | 0 | 2 | 1 | 13 | 20 |
| 2. Paternity / Legitimation | 0 | 1 | 0 | 0 | 1 | 0 | 2 | |
| 3. NO REFERRAL SUBMITTED | 0 | 0 | 0 | 0 | 0 | 0 | 0 | (|

Six Most Frequent Referral Reasons by Source, Race and Sex for CY 2008

| | White Male | African American Male | Other Race Male | White Female | African American Female | Other Race Female | Unknown Race or Sex | Tota |
|-----------------------------|---------------|-----------------------------|-----------------------|-----------------|-------------------------------|-------------------------|---------------------------|------|
| Court Staff | | | | | | | | |
| 1. Violation of Probation | 4 | 8 | 0 | 2 | 1 | 0 | 0 | 1 |
| 2. Other | 0 | 1 | 0 | 0 | 0 | 0 | 0 | |
| 3. Rape of a Child | 1 | 0 | 0 | 0 | 0 | 0 | 0 | |
| 4. Sexual Abuse of a Child | 0 | 1 | 0 | 0 | 0 | 0 | 0 | |
| 5. NO REFERRAL SUBMITTED | 0 | 0 | 0 | 0 | 0 | 0 | 0 | |
| Social Agency | | | | | | | | |
| 1. NO REFERRAL SUBMITTED | 0 | 0 | 0 | 0 | 0 | 0 | 0 | |
| Other Court | | | | | | | | |
| 1. Theft of Property | 0 | 0 | 0 | 0 | 1 | 0 | 0 | |
| 2. NO REFERRAL SUBMITTED | 0 | 0 | 0 | 0 | 0 | 0 | 0 | |
| Victim | | | | | | | | |
| 1. NO REFERRAL SUBMITTED | 0 | 0 | 0 | 0 | 0 | 0 | 0 | |
| Child & Parent | | | | | | | | |
| 1. NO REFERRAL SUBMITTED | 0 | 0 | 0 | 0 | 0 | 0 | 0 | |
| Hospital | | | | | | | | |
| 1. NO REFERRAL SUBMITTED | 0 | 0 | 0 | 0 | 0 | 0 | 0 | |
| <u>Unknown</u> | | | | | | | | |
| 1. NO REFERRAL SUBMITTED | 0 | 0 | 0 | 0 | 0 | 0 | 0 | |
| <u>Other</u> | | | | | | | | |
| 1. Child Support | 8 | 53 | 2 | 6 | 55 | 5 | 68 | 19 |
| 2. Paternity / Legitimation | 1 | 4 | 0 | 0 | 2 | 0 | 8 | 1 |
| 3. Truancy | 4 | 1 | 0 | 1 | 3 | 0 | 0 | |
| 4. Custody | 0 | 2 | 0 | 0 | 0 | 0 | 0 | |
| 5. Other | 0 | 1 | 0 | 0 | 1 | 0 | 0 | |
| 6. Local Ordinances | 0 | 0 | 0 | 0 | 1 | 0 | 0 | |

Source of Referrals by Type of Offense, Race and Sex for CY 2008

| | | White Male | African American Male | Other Race Male | White Female | African American Female | Other Race Female | Unknown Race or Sex | Total |
|----------------------------|--------|---------------|-----------------------------|-----------------------|-----------------|-------------------------------|-------------------------|---------------------------|-------|
| Delinquent | | | | | | | | | |
| Law Enforcement | | 123 | 126 | 4 | 32 | 57 | 0 | 1 | 343 |
| Court Staff | | 5 | 9 | 0 | 2 | 1 | 0 | 0 | 17 |
| DCS | | 0 | 3 | 0 | 0 | 0 | 0 | 0 | 3 |
| Other | | 1 | 0 | 0 | 0 | 1 | 0 | 0 | 2 |
| Other Court | | 0 | 0 | 0 | 0 | 1 | 0 | 0 | 1 |
| Other State Department | | 0 | 1 | 0 | 0 | 0 | 0 | 0 | 1 |
| Parents | | 0 | 0 | 0 | 1 | 0 | 0 | 0 | 1 |
| School | | 0 | 1 | 0 | 0 | 0 | 0 | 0 | 1 |
| Child & Parent | | 0 | 0 | 0 | 0 | 0 | 0 | 0 | 0 |
| CSA | | 0 | 0 | 0 | 0 | 0 | 0 | 0 | 0 |
| District Attorney's Office | | 0 | 0 | 0 | 0 | 0 | 0 | 0 | 0 |
| Hospital | | 0 | 0 | 0 | 0 | 0 | 0 | 0 | 0 |
| Relatives | | 0 | 0 | 0 | 0 | 0 | 0 | 0 | 0 |
| Self | | 0 | 0 | 0 | 0 | 0 | 0 | 0 | 0 |
| Social Agency | | 0 | 0 | 0 | 0 | 0 | 0 | 0 | 0 |
| Unknown | | 0 | 0 | 0 | 0 | 0 | 0 | 0 | 0 |
| Victim | | 0 | 0 | 0 | 0 | 0 | 0 | 0 | 0 |
| | Totals | 129 | 140 | 4 | 35 | 60 | 0 | 1 | 369 |
| | | | | | | | | | |
| Status/Unruly | | | | | | | | | |
| Law Enforcement | | 15 | 19 | 0 | 8 | 6 | 0 | 0 | 48 |
| School | | 1 | 2 | 0 | 4 | 3 | 0 | 0 | 10 |
| Other | | 4 | 1 | 0 | 1 | 3 | 0 | 0 | 9 |
| Child & Parent | | 0 | 0 | 0 | 0 | 0 | 0 | 0 | 0 |
| Court Staff | | 0 | 0 | 0 | 0 | 0 | 0 | 0 | 0 |
| CSA | | 0 | 0 | 0 | 0 | 0 | 0 | 0 | 0 |
| DCS | | 0 | 0 | 0 | 0 | 0 | 0 | 0 | 0 |
| District Attorney's Office | | 0 | 0 | 0 | 0 | 0 | 0 | 0 | 0 |
| Hospital | | 0 | 0 | 0 | 0 | 0 | 0 | 0 | 0 |
| Other Court | | 0 | 0 | 0 | 0 | 0 | 0 | 0 | 0 |
| Other State Department | | 0 | 0 | 0 | 0 | 0 | 0 | 0 | 0 |
| Parents | | 0 | 0 | 0 | 0 | 0 | 0 | 0 | 0 |
| Relatives | | 0 | 0 | 0 | 0 | 0 | 0 | 0 | 0 |
| Self | | 0 | 0 | 0 | 0 | 0 | 0 | 0 | 0 |
| Social Agency | | 0 | 0 | 0 | 0 | 0 | 0 | 0 | 0 |
| | | 0 | 0 | 0 | 0 | 0 | 0 | 0 | 0 |
| Unknown | | 0 | 0 | - | - | | | | |
| | | 0 | 0 | 0 | 0 | 0 | 0 | 0 | 0 |

Source of Referrals by Type of Offense, Race and Sex for CY 2008

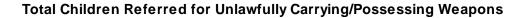
| | White Male | African American Male | Other Race Male | White Female | African American Female | Other Race Female | Unknown Race or Sex | Total |
|----------------------------|---------------|-----------------------------|-----------------------|-----------------|-------------------------------|-------------------------|---------------------------|-------|
| Dependency and Neglect | | | | | | | | |
| Child & Parent | 0 | 0 | 0 | 0 | 0 | 0 | 0 | 0 |
| Court Staff | 0 | 0 | 0 | 0 | 0 | 0 | 0 | 0 |
| CSA | 0 | 0 | 0 | 0 | 0 | 0 | 0 | 0 |
| DCS | 0 | 0 | 0 | 0 | 0 | 0 | 0 | 0 |
| District Attorney's Office | 0 | 0 | 0 | 0 | 0 | 0 | 0 | 0 |
| Hospital | 0 | 0 | 0 | 0 | 0 | 0 | 0 | 0 |
| Law Enforcement | 0 | 0 | 0 | 0 | 0 | 0 | 0 | 0 |
| Other | 0 | 0 | 0 | 0 | 0 | 0 | 0 | 0 |
| Other Court | 0 | 0 | 0 | 0 | 0 | 0 | 0 | 0 |
| Other State Department | 0 | 0 | 0 | 0 | 0 | 0 | 0 | 0 |
| Parents | 0 | 0 | 0 | 0 | 0 | 0 | 0 | 0 |
| Relatives | 0 | 0 | 0 | 0 | 0 | 0 | 0 | 0 |
| School | 0 | 0 | 0 | 0 | 0 | 0 | 0 | 0 |
| Self | 0 | 0 | 0 | 0 | 0 | 0 | 0 | 0 |
| Social Agency | 0 | 0 | 0 | 0 | 0 | 0 | 0 | 0 |
| Unknown | 0 | 0 | 0 | 0 | 0 | 0 | 0 | 0 |
| Victim | 0 | 0 | 0 | 0 | 0 | 0 | 0 | 0 |
| Totals | 0 | 0 | 0 | 0 | 0 | 0 | 0 | 0 |
| Other Violations | | | | | | | | |
| Child & Parent | 0 | 0 | 0 | 0 | 0 | 0 | 0 | 0 |
| Court Staff | 0 | 0 | 0 | 0 | 0 | 0 | 0 | 0 |
| CSA | 0 | 0 | 0 | 0 | 0 | 0 | 0 | 0 |
| DCS | 0 | 0 | 0 | 0 | 0 | 0 | 0 | 0 |
| District Attorney's Office | 0 | 0 | 0 | 0 | 0 | 0 | 0 | 0 |
| Hospital | 0 | 0 | 0 | 0 | 0 | 0 | 0 | 0 |
| Law Enforcement | 0 | 0 | 0 | 0 | 0 | 0 | 0 | 0 |
| Other | 0 | 0 | 0 | 0 | 0 | 0 | 0 | 0 |
| Other Court | 0 | 0 | 0 | 0 | 0 | 0 | 0 | 0 |
| Other State Department | 0 | 0 | 0 | 0 | 0 | 0 | 0 | 0 |
| Parents | 0 | 0 | 0 | 0 | 0 | 0 | 0 | 0 |
| Relatives | 0 | 0 | 0 | 0 | 0 | 0 | 0 | 0 |
| School | 0 | 0 | 0 | 0 | 0 | 0 | 0 | 0 |
| Self | 0 | 0 | 0 | 0 | 0 | 0 | 0 | 0 |
| Social Agency | 0 | 0 | 0 | 0 | 0 | 0 | 0 | 0 |
| Unknown | 0 | 0 | 0 | 0 | 0 | 0 | 0 | 0 |
| Victim | 0 | 0 | 0 | 0 | 0 | 0 | 0 | 0 |
| Totals | 0 | 0 | 0 | 0 | 0 | 0 | 0 | 0 |

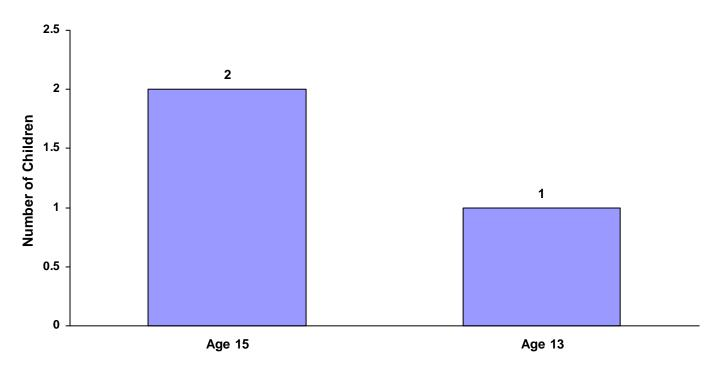
Source of Referrals by Type of Offense, Race and Sex for CY 2008

| | White Male | African American Male | Other Race Male | White Female | African American Female | Other Race Female | Unknown Race or Sex | Total |
|---------------------------------------|---------------|-----------------------------|-----------------------|-----------------|-------------------------------|-------------------------|---------------------------|--------|
| Special Proceedings | | | | | | | | |
| Other | 9 | 59 | 2 | 6 | 57 | 5 | 76 | 214 |
| DCS | 6 | 33 | 0 | 3 | 12 | 0 | 0 | 54 |
| District Attorney's Office | 0 | 4 | 1 | 0 | 3 | 1 | 15 | 24 |
| Other State Department | 1 | 1 | 0 | 0 | 1 | 0 | 2 | 5 |
| Relatives | 0 | 0 | 1 | 0 | 1 | 0 | 0 | 2 |
| Parents | 1 | 0 | 0 | 0 | 0 | 0 | 0 | 1 |
| Child & Parent | 0 | 0 | 0 | 0 | 0 | 0 | 0 | 0 |
| Court Staff | 0 | 0 | 0 | 0 | 0 | 0 | 0 | 0 |
| CSA | 0 | 0 | 0 | 0 | 0 | 0 | 0 | 0 |
| Hospital | 0 | 0 | 0 | 0 | 0 | 0 | 0 | 0 |
| Law Enforcement | 0 | 0 | 0 | 0 | 0 | 0 | 0 | 0 |
| Other Court | 0 | 0 | 0 | 0 | 0 | 0 | 0 | 0 |
| School | 0 | 0 | 0 | 0 | 0 | 0 | 0 | 0 |
| Self | 0 | 0 | 0 | 0 | 0 | 0 | 0 | 0 |
| Social Agency | 0 | 0 | 0 | 0 | 0 | 0 | 0 | 0 |
| Unknown | 0 | 0 | 0 | 0 | 0 | 0 | 0 | C |
| Victim | 0 | 0 | 0 | 0 | 0 | 0 | 0 | C |
| Totals | 17 | 97 | 4 | 9 | 74 | 6 | 93 | 300 |
| <u>Other</u> Other | 0 | 1 | 0 | 0 | 1 | 0 | 0 | |
| Court Staff | 0 | 1 | 0 | 0 | 1 | 0 | 0 | 2 |
| Child & Parent | 0 | 1 | 0 | 0 | 0 | 0 0 | 0 | 1 |
| CSA | - | 0 | 0 | 0 | 0 | 0 | 0 | 0 |
| DCS | 0 | 0 | 0 | 0 | 0 | - | 0 | 0 |
| DCS District Attorney's Office | 0 | 0 | 0 | 0 0 | 0 | 0 | 0 | 0 |
| Hospital | 0 | 0 | 0 | - | - | 0 | - | 0 |
| Law Enforcement | 0 | 0 | 0 | 0 | 0 | 0 | 0 0 | 0 |
| Other Court | 0 | 0 | 0 | 0 | - | 0 | - | 0 |
| Other Court Other State Department | 0 | 0 | 0 | 0 0 | 0 | 0 | 0 | 0 |
| Parents | 0 | 0 | 0 0 | 0 | 0 | 0 0 | 0 | C |
| Relatives | - | - | | | | 0 | | |
| School | 0 0 | 0 | 0 0 | 0 0 | 0 | 0 | 0 | C C |
| Self | 0 | 0 | 0 | 0 | 0 | 0 | 0 | |
| Social Agency | 0 | 0 | 0 | 0 | 0 | 0 | 0 | 0 |
| Unknown | 0 | 0 | 0 | 0 | 0 | 0 | 0 | 0 |
| Victim | 0 | 0 | 0 | 0 | 0 | 0 | 0 | |
| | | | | | | | | 0 |
| Totals | 0 | 2 | 0 | 0 | 1 | 0 | 0 | 3 |
| All Referral Source Totals | 166 | 261 | 8 | 57 | 147 | 6 | 94 | 739 |

Children Referred for Unlawful Carrying/Possession of a Weapon for CY 2008 Total Children = 478

| | White Male | African American Male | Other Race Male | White Female | African American Female | Other Race Female | Unknown Race or Sex | Total | % of All Children Referred |
|-----------------|---------------|-----------------------------|-----------------------|-----------------|-------------------------------|-------------------------|---------------------------|-------|----------------------------------|
| Age Under 1 | 0 | 0 | 0 | 0 | 0 | 0 | 0 | 0 | 0.00% |
| Age 1 | 0 | 0 | 0 | 0 | 0 | 0 | 0 | 0 | 0.00% |
| Age 2 | 0 | 0 | 0 | 0 | 0 | 0 | 0 | 0 | 0.00% |
| Age 3 | 0 | 0 | 0 | 0 | 0 | 0 | 0 | 0 | 0.00% |
| Age 4 | 0 | 0 | 0 | 0 | 0 | 0 | 0 | 0 | 0.00% |
| Age 5 | 0 | 0 | 0 | 0 | 0 | 0 | 0 | 0 | 0.00% |
| Age 6 | 0 | 0 | 0 | 0 | 0 | 0 | 0 | 0 | 0.00% |
| Age 7 | 0 | 0 | 0 | 0 | 0 | 0 | 0 | 0 | 0.00% |
| Age 8 | 0 | 0 | 0 | 0 | 0 | 0 | 0 | 0 | 0.00% |
| Age 9 | 0 | 0 | 0 | 0 | 0 | 0 | 0 | 0 | 0.00% |
| Age 10 | 0 | 0 | 0 | 0 | 0 | 0 | 0 | 0 | 0.00% |
| Age 11 | 0 | 0 | 0 | 0 | 0 | 0 | 0 | 0 | 0.00% |
| Age 12 | 0 | 0 | 0 | 0 | 0 | 0 | 0 | 0 | 0.00% |
| Age 13 | 1 | 0 | 0 | 0 | 0 | 0 | 0 | 1 | 0.21% |
| Age 14 | 0 | 0 | 0 | 0 | 0 | 0 | 0 | 0 | 0.00% |
| Age 15 | 0 | 2 | 0 | 0 | 0 | 0 | 0 | 2 | 0.42% |
| Age 16 | 0 | 0 | 0 | 0 | 0 | 0 | 0 | 0 | 0.00% |
| Age 17 | 0 | 0 | 0 | 0 | 0 | 0 | 0 | 0 | 0.00% |
| Age 18 | 0 | 0 | 0 | 0 | 0 | 0 | 0 | 0 | 0.00% |
| Age 19 and Over | 0 | 0 | 0 | 0 | 0 | 0 | 0 | 0 | 0.00% |
| Totals | 1 | 2 | 0 | 0 | 0 | 0 | 0 | 3 | |

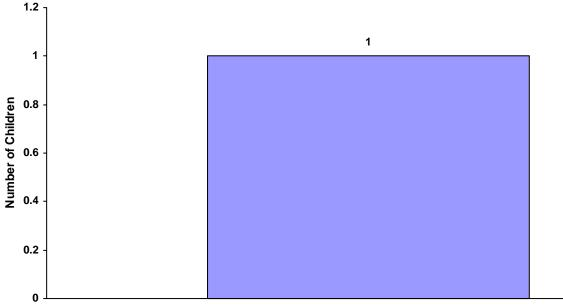




Children Referred for Carrying Weapons on School Property for CY 2008 Total Children = 478

| | White Male | African American Male | Other Race Male | White Female | African American Female | Other Race Female | Unknown Race or Sex | Total | % of Children Referred |
|-----------------|---------------|-----------------------------|-----------------------|-----------------|-------------------------------|-------------------------|---------------------------|-------|------------------------------|
| Age Under 1 | 0 | 0 | 0 | 0 | 0 | 0 | 0 | 0 | 0.00% |
| Age 1 | 0 | 0 | 0 | 0 | 0 | 0 | 0 | 0 | 0.00% |
| Age 2 | 0 | 0 | 0 | 0 | 0 | 0 | 0 | 0 | 0.00% |
| Age 3 | 0 | 0 | 0 | 0 | 0 | 0 | 0 | 0 | 0.00% |
| Age 4 | 0 | 0 | 0 | 0 | 0 | 0 | 0 | 0 | 0.00% |
| Age 5 | 0 | 0 | 0 | 0 | 0 | 0 | 0 | 0 | 0.00% |
| Age 6 | 0 | 0 | 0 | 0 | 0 | 0 | 0 | 0 | 0.00% |
| Age 7 | 0 | 0 | 0 | 0 | 0 | 0 | 0 | 0 | 0.00% |
| Age 8 | 0 | 0 | 0 | 0 | 0 | 0 | 0 | 0 | 0.00% |
| Age 9 | 0 | 0 | 0 | 0 | 0 | 0 | 0 | 0 | 0.00% |
| Age 10 | 0 | 0 | 0 | 0 | 0 | 0 | 0 | 0 | 0.00% |
| Age 11 | 0 | 0 | 0 | 0 | 0 | 0 | 0 | 0 | 0.00% |
| Age 12 | 0 | 0 | 0 | 0 | 0 | 0 | 0 | 0 | 0.00% |
| Age 13 | 0 | 0 | 0 | 0 | 0 | 0 | 0 | 0 | 0.00% |
| Age 14 | 0 | 0 | 0 | 0 | 0 | 0 | 0 | 0 | 0.00% |
| Age 15 | 0 | 1 | 0 | 0 | 0 | 0 | 0 | 1 | 0.21% |
| Age 16 | 0 | 0 | 0 | 0 | 0 | 0 | 0 | 0 | 0.00% |
| Age 17 | 0 | 0 | 0 | 0 | 0 | 0 | 0 | 0 | 0.00% |
| Age 18 | 0 | 0 | 0 | 0 | 0 | 0 | 0 | 0 | 0.00% |
| Age 19 and Over | 0 | 0 | 0 | 0 | 0 | 0 | 0 | 0 | 0.00% |
| Tot | als 0 | 1 | 0 | 0 | 0 | 0 | 0 | 1 | |

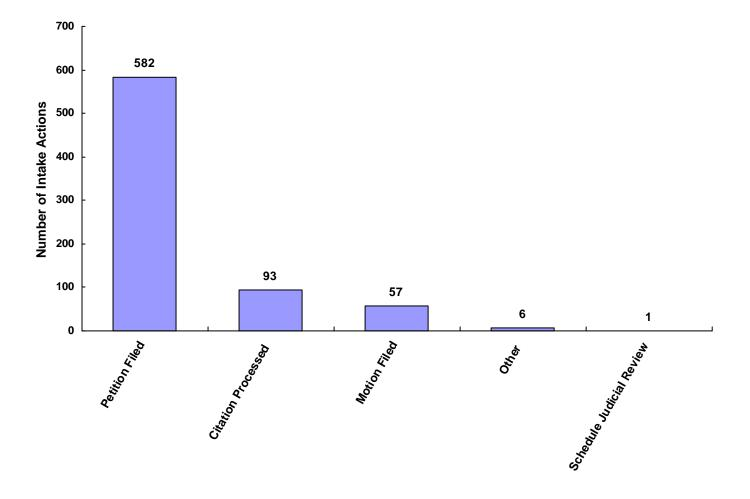
Total Children Referred for Carrying Weapons on School Property





| | White Male | African American Male | Other Race Male | White Female | African American Female | Other Race Female | Unknown Race or Sex | Total | % of Total Referrals |
|-----------------------------|---------------|-----------------------------|-----------------------|-----------------|-------------------------------|-------------------------|---------------------------|-------|----------------------------|
| Petition Filed | 116 | 190 | 8 | 42 | 128 | 6 | 92 | 582 | 78.76% |
| Motion Filed | 7 | 33 | 0 | 3 | 12 | 0 | 2 | 57 | 7.71% |
| Citation Processed | 42 | 33 | 0 | 12 | 6 | 0 | 0 | 93 | 12.58% |
| Paternity Processed Notice | 0 | 0 | 0 | 0 | 0 | 0 | 0 | 0 | 0.00% |
| Schedule Judicial Review | 0 | 1 | 0 | 0 | 0 | 0 | 0 | 1 | 0.14% |
| Schedule Admin Review | 0 | 0 | 0 | 0 | 0 | 0 | 0 | 0 | 0.00% |
| Schedule Foster Care Review | 0 | 0 | 0 | 0 | 0 | 0 | 0 | 0 | 0.00% |
| Unknown | 0 | 0 | 0 | 0 | 0 | 0 | 0 | 0 | 0.00% |
| Does Not Apply | 0 | 0 | 0 | 0 | 0 | 0 | 0 | 0 | 0.00% |
| Other | 1 | 4 | 0 | 0 | 1 | 0 | 0 | 6 | 0.81% |
| Totals | 166 | 261 | 8 | 57 | 147 | 6 | 94 | 739 | |

Intake Actions at Referral by Race and Sex for CY 2008



Total Intake Actions at Referral

Intake Actions of Referrals by Class of Offense, Race and Sex for CY 2008

| | White Male | African American Male | Other Race Male | White Female | African American Female | Other Race Female | Unknown Race or Sex | Total |
|--|---------------|-----------------------------|-----------------------|-----------------|-------------------------------|-------------------------|---------------------------|---------|
| Offenses Against Persons | | | | | | | | |
| Petition Filed | 14 | 26 | 0 | 4 | 23 | 0 | 0 | 67 |
| Motion Filed | 0 | 0 | 0 | 0 | 0 | 0 | 0 | 0 |
| Citation Processed | 0 | 0 | 0 | 0 | 0 | 0 | 0 | 0 |
| Notification of Paternity Processed | 0 | 0 | 0 | 0 | 0 | 0 | 0 | C |
| Scheduling of Judicial Review | 0 | 0 | 0 | 0 | 0 | 0 | 0 | (|
| Scheduling of Administrative Review | 0 | 0 | 0 | 0 | 0 | 0 | 0 | C |
| Scheduling of Foster Care Review | 0 | 0 | 0 | 0 | 0 | 0 | 0 | (|
| Unknown | 0 | 0 | 0 | 0 | 0 | 0 | 0 | C |
| Does Not Apply | 0 | 0 | 0 | 0 | 0 | 0 | 0 | C |
| Other | 0 | 0 | 0 | 0 | 0 | 0 | 0 | 0 |
| Totals | 14 | 26 | 0 | 4 | 23 | 0 | 0 | 67 |
| Petition Filed Motion Filed Citation Processed | 16 0 0 | 32 0 0 | 1 0 0 | 1 0 0 | 12 0 0 | 0 0 0 | 0 0 0 | 62 (|
| Notification of Paternity Processed | 0 | 0 | 0 | 0 | 0 | 0 | 0 | 0 |
| Scheduling of Judicial Review | 0 | 0 | 0 | 0 | 0 | 0 | 0 | C |
| Scheduling of Administrative Review | 0 | 0 | 0 | 0 | 0 | 0 | 0 | (|
| Scheduling of Foster Care Review | 0 | 0 | 0 | 0 | 0 | 0 | 0 | (|
| Unknown | 0 | 0 | 0 | 0 | 0 | 0 | 0 | C |
| Does Not Apply | 0 | 0 | 0 | 0 | 0 | 0 | 0 | (|
| Other | 0 | 0 | 0 | 0 | 0 | 0 | 0 | C |
| Totals | 16 | 32 | 1 | 1 | 12 | 0 | 0 | 62 |
| Illegal Conduct | | | | | | | | |
| Petition Filed | 55 | 49 | 3 | 18 | 19 | 0 | 1 | 145 |
| Citation Processed | 42 | 33 | 0 | 12 | 6 | 0 | 0 | 93 |
| Motion Filed | 2 | 0 | 0 | 0 | 0 | 0 | 0 | 2 |
| Notification of Paternity Processed | 0 | 0 | 0 | 0 | 0 | 0 | 0 | C |
| Scheduling of Judicial Review | 0 | 0 | 0 | 0 | 0 | 0 | 0 | C |
| Scheduling of Administrative Review | 0 | 0 | 0 | 0 | 0 | 0 | 0 | C |
| Scheduling of Foster Care Review | 0 | 0 | 0 | 0 | 0 | 0 | 0 | C |
| Unknown | 0 | 0 | 0 | 0 | 0 | 0 | 0 | (|
| Does Not Apply | 0 | 0 | 0 | 0 | 0 | 0 | 0 | (|
| Other | 0 | 0 | 0 | 0 | 0 | 0 | 0 | 0 |
| Totals | 99 | 82 | 3 | 30 | 25 | 0 | 1 | 240 |

Intake Actions of Referrals by Class of Offense, Race and Sex for CY 2008

| | White Male | African American Male | Other Race Male | White Female | African American Female | Other Race Female | Unknown Race or Sex | Total |
|--|---------------|-----------------------------|-----------------------|-----------------|-------------------------------|-------------------------|---------------------------|-------|
| Status Offenses | | | | | | | | |
| Petition Filed | 20 | 22 | 0 | 13 | 12 | 0 | 0 | 67 |
| Motion Filed | 0 | 0 | 0 | 0 | 0 | 0 | 0 | 0 |
| Citation Processed | 0 | 0 | 0 | 0 | 0 | 0 | 0 | 0 |
| Notification of Paternity Processed | 0 | 0 | 0 | 0 | 0 | 0 | 0 | 0 |
| Scheduling of Judicial Review | 0 | 0 | 0 | 0 | 0 | 0 | 0 | 0 |
| Scheduling of Administrative Review | 0 | 0 | 0 | 0 | 0 | 0 | 0 | 0 |
| Scheduling of Foster Care Review | 0 | 0 | 0 | 0 | 0 | 0 | 0 | 0 |
| Unknown | 0 | 0 | 0 | 0 | 0 | 0 | 0 | 0 |
| Does Not Apply | 0 | 0 | 0 | 0 | 0 | 0 | 0 | 0 |
| Other | 0 | 0 | 0 | 0 | 0 | 0 | 0 | 0 |
| Totals | 20 | 22 | 0 | 13 | 12 | 0 | 0 | 67 |
| Dependency/Neglect Petition Filed Motion Filed | 0 | 0 | 0 | 0 | 0 | 0 | 0 | 0 |
| Motion Filed | 0 | 0 | 0 | 0 | 0 | 0 | 0 | 0 |
| Citation Processed | 0 | 0 | 0 | 0 | 0 | 0 | 0 | 0 |
| Notification of Paternity Processed | 0 | 0 | 0 | 0 | 0 | 0 | 0 | 0 |
| Scheduling of Judicial Review | 0 | 0 | 0 | 0 | 0 | 0 | 0 | 0 |
| Scheduling of Administrative Review | 0 | 0 | 0 | 0 | 0 | 0 | 0 | 0 |
| Scheduling of Foster Care Review | 0 | 0 | 0 | 0 | 0 | 0 | 0 | 0 |
| Unknown | 0 | 0 | 0 | 0 | 0 | 0 | 0 | 0 |
| Does Not Apply | 0 | 0 | 0 | 0 | 0 | 0 | 0 | 0 |
| Other | 0 | 0 | 0 | 0 | 0 | 0 | 0 | 0 |
| Totals | 0 | 0 | 0 | 0 | 0 | 0 | 0 | 0 |
| Other Violation Proceedings | | | | | | | | |
| Petition Filed | 0 | 0 | 0 | 0 | 0 | 0 | 0 | 0 |
| Motion Filed | 0 | 0 | 0 | 0 | 0 | 0 | 0 | 0 |
| Citation Processed | 0 | 0 | 0 | 0 | 0 | 0 | 0 | 0 |
| Notification of Paternity Processed | 0 | 0 | 0 | 0 | 0 | 0 | 0 | 0 |
| Scheduling of Judicial Review | 0 | 0 | 0 | 0 | 0 | 0 | 0 | 0 |
| Scheduling of Administrative Review | 0 | 0 | 0 | 0 | 0 | 0 | 0 | 0 |
| Scheduling of Foster Care Review | 0 | 0 | 0 | 0 | 0 | 0 | 0 | 0 |
| Unknown | 0 | 0 | 0 | 0 | 0 | 0 | 0 | 0 |
| Does Not Apply | 0 | 0 | 0 | 0 | 0 | 0 | 0 | 0 |
| Other | 0 | 0 | 0 | 0 | 0 | 0 | 0 | 0 |
| Totals | 0 | 0 | 0 | 0 | 0 | 0 | 0 | C |

Intake Actions of Referrals by Class of Offense, Race and Sex for CY 2008

| | White Male | African American Male | Other Race Male | White Female | African American Female | Other Race Female | Unknown Race or Sex | Total |
|-------------------------------------|---------------|-----------------------------|-----------------------|-----------------|-------------------------------|-------------------------|---------------------------|-------|
| Parentage | | | | | | | | |
| Petition Filed | 10 | 60 | 3 | 6 | 60 | 6 | 91 | 236 |
| Motion Filed | 0 | 2 | 0 | 0 | 2 | 0 | 2 | 6 |
| Other | 1 | 3 | 0 | 0 | 1 | 0 | 0 | 5 |
| Citation Processed | 0 | 0 | 0 | 0 | 0 | 0 | 0 | 0 |
| Notification of Paternity Processed | 0 | 0 | 0 | 0 | 0 | 0 | 0 | 0 |
| Scheduling of Judicial Review | 0 | 0 | 0 | 0 | 0 | 0 | 0 | 0 |
| Scheduling of Administrative Review | 0 | 0 | 0 | 0 | 0 | 0 | 0 | 0 |
| Scheduling of Foster Care Review | 0 | 0 | 0 | 0 | 0 | 0 | 0 | 0 |
| Unknown | 0 | 0 | 0 | 0 | 0 | 0 | 0 | 0 |
| Does Not Apply | 0 | 0 | 0 | 0 | 0 | 0 | 0 | 0 |
| Totals | 11 | 65 | 3 | 6 | 63 | 6 | 93 | 247 |
| Special Proceedings | | | | | | | | |
| Motion Filed | 5 | 31 | 0 | 3 | 10 | 0 | 0 | 49 |
| Petition Filed | 1 | 0 | 1 | 0 | 1 | 0 | 0 | 3 |
| Scheduling of Judicial Review | 0 | 1 | 0 | 0 | 0 | 0 | 0 | 1 |
| Citation Processed | 0 | 0 | 0 | 0 | 0 | 0 | 0 | 0 |
| Notification of Paternity Processed | 0 | 0 | 0 | 0 | 0 | 0 | 0 | 0 |
| Scheduling of Administrative Review | 0 | 0 | 0 | 0 | 0 | 0 | 0 | 0 |
| Scheduling of Foster Care Review | 0 | 0 | 0 | 0 | 0 | 0 | 0 | 0 |
| Unknown | 0 | 0 | 0 | 0 | 0 | 0 | 0 | 0 |
| Does Not Apply | 0 | 0 | 0 | 0 | 0 | 0 | 0 | 0 |
| Other | 0 | 0 | 0 | 0 | 0 | 0 | 0 | 0 |
| Totals | 6 | 32 | 1 | 3 | 11 | 0 | 0 | 53 |
| <u>Other</u> | | | | | | | | |
| Petition Filed | 0 | 1 | 0 | 0 | 1 | 0 | 0 | 2 |
| Other | 0 | 1 | 0 | 0 | 0 | 0 | 0 | 1 |
| Motion Filed | 0 | 0 | 0 | 0 | 0 | 0 | 0 | 0 |
| Citation Processed | 0 | 0 | 0 | 0 | 0 | 0 | 0 | 0 |
| Notification of Paternity Processed | 0 | 0 | 0 | 0 | 0 | 0 | 0 | 0 |
| Scheduling of Judicial Review | 0 | 0 | 0 | 0 | 0 | 0 | 0 | 0 |
| Scheduling of Administrative Review | 0 | 0 | 0 | 0 | 0 | 0 | 0 | 0 |
| Scheduling of Foster Care Review | 0 | 0 | 0 | 0 | 0 | 0 | 0 | 0 |
| Unknown | 0 | 0 | 0 | 0 | 0 | 0 | 0 | 0 |
| Does Not Apply | 0 | 0 | 0 | 0 | 0 | 0 | 0 | 0 |
| Totals | 0 | 2 | 0 | 0 | 1 | 0 | 0 | 3 |
| | | | | | | | | |

| | White Male | African American Male | Other Race Male | White Female | African American Female | Other Race Female | Unknown Race or Sex | Total | % of Total Children |
|-----------------------------|---------------|-----------------------------|-----------------------|-----------------|-------------------------------|-------------------------|---------------------------|-------|---------------------------|
| Does Not Apply | 82 | 155 | 5 | 42 | 105 | 6 | 83 | 478 | 100.00% |
| Non-Secure Placement | 0 | 0 | 0 | 0 | 0 | 0 | 0 | 0 | 0.00% |
| Juvenile Detention Facility | 0 | 0 | 0 | 0 | 0 | 0 | 0 | 0 | 0.00% |
| Jail - Complete Separation | 0 | 0 | 0 | 0 | 0 | 0 | 0 | 0 | 0.00% |
| Jail - Partial Separation | 0 | 0 | 0 | 0 | 0 | 0 | 0 | 0 | 0.00% |
| Jail - No Separation | 0 | 0 | 0 | 0 | 0 | 0 | 0 | 0 | 0.00% |
| Psychiatric Hospital | 0 | 0 | 0 | 0 | 0 | 0 | 0 | 0 | 0.00% |
| Unknown | 0 | 0 | 0 | 0 | 0 | 0 | 0 | 0 | 0.00% |
| Other | 0 | 0 | 0 | 0 | 0 | 0 | 0 | 0 | 0.00% |
| Totals | 82 | 155 | 5 | 42 | 105 | 6 | 83 | 478 | |

Detention Statistics at Referral by Individual Child by Race and Sex for CY 2008

Detention Statistics at Referral by Individual Case for CY 2008

| | Cases | % of Total Cases |
|-----------------------------|-------|------------------|
| Does Not Apply | 586 | 100.00% |
| Non-Secure Placement | 0 | 0.00% |
| Juvenile Detention Facility | 0 | 0.00% |
| Jail - Complete Separation | 0 | 0.00% |
| Jail - Partial Separation | 0 | 0.00% |
| Jail - No Separation | 0 | 0.00% |
| Psychiatric Hospital | 0 | 0.00% |
| Unknown | 0 | 0.00% |
| Other | 0 | 0.00% |
| | 586 | 100.00% |

Detention Statistics above are reported separately by Child and by Case. One child may have multiple cases.

Does Not Apply: Refers to cases not eligible for detention due to the type of Referral or the decision not to detain.

| | White Male | African American Male | Other Race Male | White Female | African American Female | Other Race Female | Unknown Race or Sex | Total | % of Total Children |
|------------------------------|---------------|-----------------------------|-----------------------|-----------------|-------------------------------|-------------------------|---------------------------|-------|---------------------------|
| Deep Not Apply | 00 | 155 | 5 | 42 | 105 | 6 | 83 | 478 | 100.00% |
| Does Not Apply | 82 | | - | | | | | - | |
| Returned to Prior Living Arr | 0 | 0 | 0 | 0 | 0 | 0 | 0 | 0 | 0.00% |
| Juvenile Detention Facility | 0 | 0 | 0 | 0 | 0 | 0 | 0 | 0 | 0.00% |
| Jail | 0 | 0 | 0 | 0 | 0 | 0 | 0 | 0 | 0.00% |
| Shelter / Group Home | 0 | 0 | 0 | 0 | 0 | 0 | 0 | 0 | 0.00% |
| Foster Family Home | 0 | 0 | 0 | 0 | 0 | 0 | 0 | 0 | 0.00% |
| Psychiatric Hospital | 0 | 0 | 0 | 0 | 0 | 0 | 0 | 0 | 0.00% |
| Unknown | 0 | 0 | 0 | 0 | 0 | 0 | 0 | 0 | 0.00% |
| Other | 0 | 0 | 0 | 0 | 0 | 0 | 0 | 0 | 0.00% |
| Totals | 82 | 155 | 5 | 42 | 105 | 6 | 83 | 478 | |

Placement after Secure Detention Hearing by Individual Child by Race and Sex for CY 2008

Placement after Secure Detention Hearing by Individual Case for CY 2008

| | Cases | % of Total Cases |
|--------------------------------------|-------|------------------|
| Does Not Apply | 586 | 100.00% |
| Returned to Prior Living Arrangement | 0 | 0.00% |
| Juvenile Detention Facility | 0 | 0.00% |
| Jail | 0 | 0.00% |
| Shelter / Group Home | 0 | 0.00% |
| Foster Family Home | 0 | 0.00% |
| Psychiatric Hospital | 0 | 0.00% |
| Unknown | 0 | 0.00% |
| Other | 0 | 0.00% |
| | 586 | 100.00% |

Detention Statistics above are reported separately by Child and by Case. One child may have multiple cases.

Does Not Apply: Refers to cases not eligible for detention due to the type of Referral or the decision not to detain.

Dispositional Procedures for CY 2008

Procedures used to Dispose or Adjust all Referrals

| | Number | % of All Referrals |
|--|--------|--------------------|
| Formally Adjudicated | 429 | 58.05% |
| Informally Adjusted | 2 | 0.27% |
| Transfer to Adult Court Hearings and Charges Cleared | 0 | 0.00% |
| Otherwise Handled | 308 | 41.68% |
| | 739 | 100.00% |

Referrals Disposed by Formal Adjudicatory Proceedings

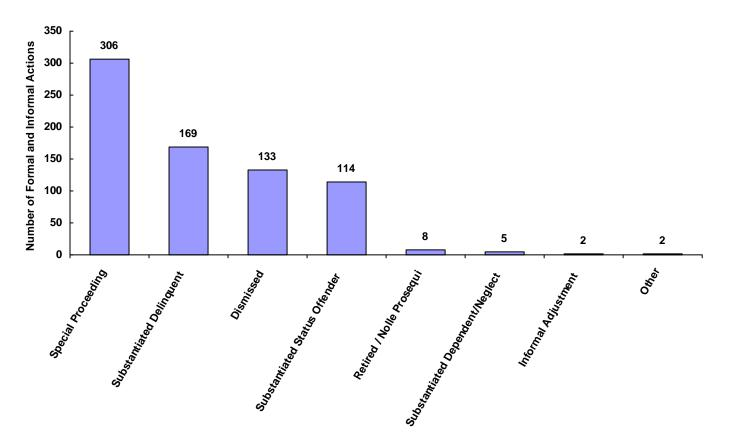
| | Number | % of All Referrals |
|---|--------|--------------------|
| Dismissed | 133 | 18.00% |
| Retired / Nolle Prosequi | 8 | 1.08% |
| Complaint Substantiated Delinquent | 169 | 22.87% |
| Complaint Substantiated Status Offender | 114 | 15.43% |
| Complaint Substantiated Dependent/Neglect | 5 | 0.68% |
| Complaint Substantiated Abused | 0 | 0.00% |
| Complaint Substantiated Mentally III | 0 | 0.00% |
| | 429 | 58.06% |

Referrals Disposed by Other Actions

| | Number | % of All Referrals |
|--|--------|--------------------|
| Informal Adjustment | 2 | 0.27% |
| Transfer to Adult Court Hearing | 0 | 0.00% |
| Charges Cleared by Transfer to Adult Court | 0 | 0.00% |
| Pretrial Diversion | 0 | 0.00% |
| Special Proceeding | 306 | 41.41% |
| Review Concluded | 0 | 0.00% |
| Case Held Open | 0 | 0.00% |
| Other | 2 | 0.27% |
| Unknown | 0 | 0.00% |
| | 310 | 41.95% |

| | White Male | African American Male | Other Race Male | White Female | African American Female | Other Race Female | Unknown Race or Sex | Total | % of Total Referrals |
|------------------------------------|---------------|-----------------------------|-----------------------|-----------------|-------------------------------|-------------------------|---------------------------|-------|----------------------------|
| Dismissed | 60 | 44 | 2 | 15 | 12 | 0 | 0 | 133 | 18.00% |
| Retired / Nolle Prosequi | 2 | 1 | 0 | 3 | 1 | 0 | 1 | 8 | 1.08% |
| Substantiated Delinquent | 48 | 76 | 1 | 14 | 30 | 0 | 0 | 169 | 22.87% |
| Substantiated Status Offender | 36 | 37 | 1 | 16 | 24 | 0 | 0 | 114 | 15.43% |
| Substantiated Dependent/Neglect | 3 | 0 | 0 | 0 | 2 | 0 | 0 | 5 | 0.68% |
| Substantiated Abused | 0 | 0 | 0 | 0 | 0 | 0 | 0 | 0 | 0.00% |
| Substantiated Mentally III | 0 | 0 | 0 | 0 | 0 | 0 | 0 | 0 | 0.00% |
| Informal Adjustment | 0 | 2 | 0 | 0 | 0 | 0 | 0 | 2 | 0.27% |
| Pretrial Diversion | 0 | 0 | 0 | 0 | 0 | 0 | 0 | 0 | 0.00% |
| Transfer to Adult Court Hearing | 0 | 0 | 0 | 0 | 0 | 0 | 0 | 0 | 0.00% |
| Cleared by Transfer to Adult Court | 0 | 0 | 0 | 0 | 0 | 0 | 0 | 0 | 0.00% |
| Special Proceeding | 17 | 99 | 4 | 9 | 78 | 6 | 93 | 306 | 41.41% |
| Review Concluded | 0 | 0 | 0 | 0 | 0 | 0 | 0 | 0 | 0.00% |
| Case Held Open | 0 | 0 | 0 | 0 | 0 | 0 | 0 | 0 | 0.00% |
| Unknown | 0 | 0 | 0 | 0 | 0 | 0 | 0 | 0 | 0.00% |
| Other | 0 | 2 | 0 | 0 | 0 | 0 | 0 | 2 | 0.27% |
| Totals | 166 | 261 | 8 | 57 | 147 | 6 | 94 | 739 | |

Total Formal and Informal Actions



Formal and Informal Actions by Type of Offense, Race and Sex for CY 2008

| | White Male | African American Male | Other Race Male | White Female | African American Female | Other Race Female | Unknown Race or Sex | Total |
|--|--|--|---|--|---|--|---|--|
| <u>Delinquent</u> | | | | | | | | |
| Complaint Substantiated Delinguent | 48 | 75 | 1 | 14 | 30 | 0 | 0 | 168 |
| Dismissed | 58 | 44 | 2 | 15 | 12 | 0 | 0 | 131 |
| Complaint Substantiated Status Offender | 19 | 18 | 1 | 5 | 13 | 0 | 0 | 56 |
| Complaint Substantiated Dependent/Neglect | 3 | 0 | 0 | 0 | 2 | 0 | 0 | 5 |
| Retired / Nolle Prosequi | 1 | 0 | 0 | 1 | 1 | 0 | 1 | 4 |
| Special Proceeding | 0 | 1 | 0 | 0 | 2 | 0 | 0 | 3 |
| Informal Adjustment | 0 | 2 | 0 | 0 | 0 | 0 | 0 | 2 |
| Complaint Substantiated Abused | 0 | 0 | 0 | 0 | 0 | 0 | 0 | 0 |
| Complaint Substantiated Mentally III | 0 | 0 | 0 | 0 | 0 | 0 | 0 | 0 |
| Pretrial Diversion | 0 | 0 | 0 | 0 | 0 | 0 | 0 | 0 |
| Transfer to Adult Court Hearing | 0 | 0 | 0 | 0 | 0 | 0 | 0 | 0 |
| Charges Cleared by Transfer to Adult Court | 0 | 0 | 0 | 0 | 0 | 0 | 0 | 0 |
| Review Concluded | 0 | 0 | 0 | 0 | 0 | 0 | 0 | 0 |
| Case Held Open | 0 | 0 | 0 | 0 | 0 | 0 | 0 | 0 |
| Unknown | 0 | 0 | 0 | 0 | 0 | 0 | 0 | 0 |
| Other | 0 | 0 | 0 | 0 | 0 | 0 | 0 | 0 |
| Totals | 400 | 440 | | 25 | <u> </u> | 0 | 4 | 200 |
| lotais | 129 | 140 | 4 | 35 | 60 | U | 1 | 369 |
| <u>Status</u> | | | | | | | | |
| Complaint Substantiated Status Offender | 17 | 19 | 0 | 11 | 11 | 0 | 0 | 58 |
| • | | | | | •• | • | | |
| Retired / Nolle Prosequi | 1 | 1 | 0 | 2 | 0 | 0 | - | 4 |
| Retired / Nolle Prosequi Dismissed | 1 | 1 0 | 0 | 2 0 | 0 | 0 | 0 | |
| Dismissed | 2 | 1 0 1 | 0 | 0 | 0 0 1 | 0 | 0 | 4 2 2 |
| | 2 0 | 0 | - | | 0 | | 0 | 2 2 |
| Dismissed Special Proceeding Complaint Substantiated Delinquent | 2 0 0 | 0 1 1 | 0 0 0 | 0 0 0 | 0 1 0 | 0 0 0 | 0 0 0 0 | 2 2 1 |
| Dismissed Special Proceeding | 2 0 0 0 | 0 1 1 0 | 0 | 0 0 | 0 1 | 0 0 0 0 | 0 0 0 0 | 2 2 1 0 |
| Dismissed Special Proceeding Complaint Substantiated Delinquent Complaint Substantiated Dependent/Neglect | 2 0 0 0 0 | 0 1 1 0 0 | 0 0 0 0 | 0 0 0 0 | 0 1 0 0 | 0 0 0 0 | 0 0 0 0 0 0 | 2 2 1 0 0 |
| Dismissed Special Proceeding Complaint Substantiated Delinquent Complaint Substantiated Dependent/Neglect Complaint Substantiated Abused | 2 0 0 0 0 0 | 0 1 1 0 0 0 | 0 0 0 0 0 0 | 0 0 0 0 0 | 0 1 0 0 | 0 0 0 0 0 | 0 0 0 0 0 0 0 | 2 2 1 0 0 0 |
| Dismissed Special Proceeding Complaint Substantiated Delinquent Complaint Substantiated Dependent/Neglect Complaint Substantiated Abused Complaint Substantiated Mentally III | 2 0 0 0 0 0 0 | 0 1 1 0 0 0 0 0 | 0 0 0 0 0 0 0 | 0 0 0 0 0 0 | 0 1 0 0 0 0 0 | 0 0 0 0 0 0 | 0 0 0 0 0 0 0 0 0 | 2 2 1 0 0 0 0 0 0 |
| Dismissed Special Proceeding Complaint Substantiated Delinquent Complaint Substantiated Dependent/Neglect Complaint Substantiated Abused Complaint Substantiated Mentally III Informal Adjustment Pretrial Diversion | 2 0 0 0 0 0 0 0 0 0 | 0 1 1 0 0 0 0 0 0 0 0 | 0 0 0 0 0 0 0 0 0 | 0 0 0 0 0 0 0 0 0 | 0 1 0 0 0 0 0 0 0 | 0 0 0 0 0 0 0 0 0 | | 2 2 1 0 0 0 0 0 0 0 0 0 0 0 0 0 0 |
| Dismissed Special Proceeding Complaint Substantiated Delinquent Complaint Substantiated Dependent/Neglect Complaint Substantiated Abused Complaint Substantiated Mentally III Informal Adjustment Pretrial Diversion Transfer to Adult Court Hearing | 2 0 0 0 0 0 0 0 0 0 0 0 | 0 1 1 0 0 0 0 0 0 0 0 | 0 0 0 0 0 0 0 0 0 0 | 0 0 0 0 0 0 0 0 0 0 0 0 | 0 1 0 0 0 0 0 0 0 0 0 0 | 0 0 0 0 0 0 0 0 0 0 0 | | 2 2 1 0 0 0 0 0 0 0 0 0 0 0 0 0 0 0 0 0 |
| Dismissed Special Proceeding Complaint Substantiated Delinquent Complaint Substantiated Dependent/Neglect Complaint Substantiated Abused Complaint Substantiated Mentally III Informal Adjustment Pretrial Diversion | 2 0 0 0 0 0 0 0 0 0 0 0 0 0 | 0 1 1 0 0 0 0 0 0 0 0 0 0 0 0 0 | 0 0 0 0 0 0 0 0 0 0 0 0 0 0 | 0 0 0 0 0 0 0 0 0 0 0 0 0 0 0 | 0 1 0 0 0 0 0 0 0 0 0 0 0 0 0 | 0 0 0 0 0 0 0 0 0 0 0 0 0 | | |
| Dismissed Special Proceeding Complaint Substantiated Delinquent Complaint Substantiated Dependent/Neglect Complaint Substantiated Abused Complaint Substantiated Mentally III Informal Adjustment Pretrial Diversion Transfer to Adult Court Hearing Charges Cleared by Transfer to Adult Court Review Concluded | 2 0 0 0 0 0 0 0 0 0 0 0 0 0 0 | 0 1 1 0 0 0 0 0 0 0 0 0 0 0 0 0 0 | 0 0 0 0 0 0 0 0 0 0 0 0 0 0 | 0 0 0 0 0 0 0 0 0 0 0 0 0 0 0 | 0 1 0 0 0 0 0 0 0 0 0 0 0 0 0 0 | 0 0 0 0 0 0 0 0 0 0 0 0 0 0 | | |
| Dismissed Special Proceeding Complaint Substantiated Delinquent Complaint Substantiated Dependent/Neglect Complaint Substantiated Abused Complaint Substantiated Mentally III Informal Adjustment Pretrial Diversion Transfer to Adult Court Hearing Charges Cleared by Transfer to Adult Court | 2 0 0 0 0 0 0 0 0 0 0 0 0 0 0 0 | 0 1 1 0 0 0 0 0 0 0 0 0 0 0 0 0 0 0 0 0 | 0 0 0 0 0 0 0 0 0 0 0 0 0 0 0 0 0 | 0 0 0 0 0 0 0 0 0 0 0 0 0 0 0 0 | 0 1 0 0 0 0 0 0 0 0 0 0 0 0 0 0 0 0 0 | 0 0 0 0 0 0 0 0 0 0 0 0 0 0 0 0 | | 2 2 1 0 0 0 0 0 0 0 0 0 0 0 0 0 0 0 0 0 |
| Dismissed Special Proceeding Complaint Substantiated Delinquent Complaint Substantiated Dependent/Neglect Complaint Substantiated Abused Complaint Substantiated Mentally III Informal Adjustment Pretrial Diversion Transfer to Adult Court Hearing Charges Cleared by Transfer to Adult Court Review Concluded Case Held Open | 2 0 0 0 0 0 0 0 0 0 0 0 0 0 0 | 0 1 1 0 0 0 0 0 0 0 0 0 0 0 0 0 0 | 0 0 0 0 0 0 0 0 0 0 0 0 0 0 | 0 0 0 0 0 0 0 0 0 0 0 0 0 0 0 | 0 1 0 0 0 0 0 0 0 0 0 0 0 0 0 0 | 0 0 0 0 0 0 0 0 0 0 0 0 0 0 | | 2 |

Formal and Informal Actions by Type of Offense, Race and Sex for CY 2008

| | White Male | African American Male | Other Race Male | White Female | African American Female | Other Race Female | Unknown Race or Sex | Total |
|--|---------------------------------|--|--|---|--|--|--|--|
| Dependency and Neglect | | | | | | | | |
| Dismissed | 0 | 0 | 0 | 0 | 0 | 0 | 0 | 0 |
| Retired / Nolle Prosequi | 0 | 0 | 0 | 0 | 0 | 0 | 0 | 0 |
| Complaint Substantiated Delinguent | 0 | 0 | 0 | 0 | 0 | 0 | 0 | 0 |
| Complaint Substantiated Status Offender | 0 | 0 | 0 | 0 | 0 | 0 | 0 | 0 |
| Complaint Substantiated Dependent/Neglect | 0 | 0 | 0 | 0 | 0 | 0 | 0 | 0 |
| Complaint Substantiated Abused | 0 | 0 | 0 | 0 | 0 | 0 | 0 | 0 |
| Complaint Substantiated Mentally III | 0 | 0 | 0 | 0 | 0 | 0 | 0 | 0 |
| Informal Adjustment | 0 | 0 | 0 | 0 | 0 | 0 | 0 | 0 |
| Pretrial Diversion | 0 | 0 | 0 | 0 | 0 | 0 | 0 | 0 |
| Transfer to Adult Court Hearing | 0 | 0 | 0 | 0 | 0 | 0 | 0 | 0 |
| Charges Cleared by Transfer to Adult Court | 0 | 0 | 0 | 0 | 0 | 0 | 0 | 0 |
| Special Proceeding | 0 | 0 | 0 | 0 | 0 | 0 | 0 | 0 |
| Review Concluded | 0 | 0 | 0 | 0 | 0 | 0 | 0 | 0 |
| Case Held Open | 0 | 0 | 0 | 0 | 0 | 0 | 0 | 0 |
| Unknown | 0 | 0 | 0 | 0 | 0 | 0 | 0 | 0 |
| Other | 0 | 0 | 0 | 0 | 0 | 0 | 0 | 0 |
| Totals | 0 | 0 | 0 | 0 | 0 | 0 | 0 | 0 |
| Totais | U | U | U | U | U | U | U | U |
| Other Violations | | | | | | | | |
| Dismissed | 0 | | | | | | | |
| | 0 | 0 | 0 | 0 | 0 | 0 | 0 | 0 |
| | 0 | 0 | 0 | 0 | 0 | 0 | 0 | 0 |
| Retired / Nolle Prosequi | 0 | 0 | 0 | 0 | 0 | 0 | 0 | 0 |
| Retired / Nolle Prosequi Complaint Substantiated Delinquent | 0 | 0 | 0 0 | 0 0 | 0 0 | 0 0 | 0 0 | 0 |
| Retired / Nolle Prosequi Complaint Substantiated Delinquent Complaint Substantiated Status Offender | 0 0 0 | 0 0 0 | 0 0 0 | 0 0 0 | 0 0 0 | 0 0 0 | 0 0 0 | 000000000000000000000000000000000000000 |
| Retired / Nolle Prosequi Complaint Substantiated Delinquent Complaint Substantiated Status Offender Complaint Substantiated Dependent/Neglect | 0 0 0 0 | 0 0 0 0 | 0 0 0 0 | 0 0 0 | 0 0 0 | 0 0 0 0 | 0 0 0 0 | 000000000000000000000000000000000000000 |
| Retired / Nolle Prosequi Complaint Substantiated Delinquent Complaint Substantiated Status Offender Complaint Substantiated Dependent/Neglect Complaint Substantiated Abused | 0 0 0 0 0 | 0 0 0 0 0 | 0 0 0 0 | 0 0 0 0 | 0 0 0 0 | 0 0 0 0 | 0 0 0 0 0 | 0 0 0 0 |
| Retired / Nolle Prosequi Complaint Substantiated Delinquent Complaint Substantiated Status Offender Complaint Substantiated Dependent/Neglect Complaint Substantiated Abused Complaint Substantiated Mentally III | 0 0 0 0 0 0 | 0 0 0 0 0 0 | 0 0 0 0 0 | 0 0 0 0 0 | 0 0 0 0 0 | 0 0 0 0 0 | 0 0 0 0 0 0 | 0 0 0 0 0 |
| Retired / Nolle Prosequi Complaint Substantiated Delinquent Complaint Substantiated Status Offender Complaint Substantiated Dependent/Neglect Complaint Substantiated Abused Complaint Substantiated Mentally III Informal Adjustment | 0 0 0 0 0 | 0 0 0 0 0 0 0 | 0 0 0 0 0 0 | 0 0 0 0 | 0 0 0 0 0 0 0 | 0 0 0 0 0 0 | 0 0 0 0 0 | 0 0 0 0 0 0 |
| Retired / Nolle Prosequi Complaint Substantiated Delinquent Complaint Substantiated Status Offender Complaint Substantiated Dependent/Neglect Complaint Substantiated Abused Complaint Substantiated Mentally III Informal Adjustment Pretrial Diversion | 0 0 0 0 0 0 0 | 0 0 0 0 0 0 0 0 0 0 | 0 0 0 0 0 0 0 0 0 | 0 0 0 0 0 0 0 0 0 | 0 0 0 0 0 | 0 0 0 0 0 0 0 0 0 | 0 0 0 0 0 0 0 | 0 0 0 0 0 |
| Retired / Nolle Prosequi Complaint Substantiated Delinquent Complaint Substantiated Status Offender Complaint Substantiated Dependent/Neglect Complaint Substantiated Abused Complaint Substantiated Mentally III Informal Adjustment Pretrial Diversion Transfer to Adult Court Hearing | | 0 0 0 0 0 0 0 0 0 0 0 0 | 0 0 0 0 0 0 0 0 0 0 | 0 0 0 0 0 0 0 0 0 0 0 0 | 0 0 0 0 0 0 0 0 0 0 0 0 | 0 0 0 0 0 0 0 0 0 0 0 | 0 0 0 0 0 0 0 0 0 0 0 | 0 0 0 0 0 0 0 0 |
| Retired / Nolle Prosequi Complaint Substantiated Delinquent Complaint Substantiated Status Offender Complaint Substantiated Dependent/Neglect Complaint Substantiated Abused Complaint Substantiated Mentally III Informal Adjustment Pretrial Diversion Transfer to Adult Court Hearing Charges Cleared by Transfer to Adult Court | | 0 0 0 0 0 0 0 0 0 0 | 0 0 0 0 0 0 0 0 0 0 0 0 0 0 | 0 0 0 0 0 0 0 0 0 | 0 0 0 0 0 0 0 0 0 0 0 0 0 0 | 0 0 0 0 0 0 0 0 0 0 0 0 0 | 0 0 0 0 0 0 0 0 0 | 0 0 0 0 0 0 0 |
| Retired / Nolle Prosequi Complaint Substantiated Delinquent Complaint Substantiated Status Offender Complaint Substantiated Dependent/Neglect Complaint Substantiated Abused Complaint Substantiated Mentally III Informal Adjustment Pretrial Diversion Transfer to Adult Court Hearing Charges Cleared by Transfer to Adult Court Special Proceeding | | 0 0 0 0 0 0 0 0 0 0 0 0 0 | 0 0 0 0 0 0 0 0 0 0 0 0 0 0 | 0 0 0 0 0 0 0 0 0 0 0 0 0 0 0 | 0 0 0 0 0 0 0 0 0 0 0 0 | 0 0 0 0 0 0 0 0 0 0 0 0 0 0 | 0 0 0 0 0 0 0 0 0 0 0 0 0 | |
| Retired / Nolle Prosequi Complaint Substantiated Delinquent Complaint Substantiated Status Offender Complaint Substantiated Dependent/Neglect Complaint Substantiated Abused Complaint Substantiated Mentally III Informal Adjustment Pretrial Diversion Transfer to Adult Court Hearing Charges Cleared by Transfer to Adult Court Special Proceeding Review Concluded | | 0 0 0 0 0 0 0 0 0 0 0 0 0 0 0 0 0 0 | 0 0 0 0 0 0 0 0 0 0 0 0 0 0 0 0 | 0 0 0 0 0 0 0 0 0 0 0 0 0 0 0 0 | 0 0 0 0 0 0 0 0 0 0 0 0 0 0 0 0 0 0 | 0 0 0 0 0 0 0 0 0 0 0 0 0 0 0 0 | 0 0 0 0 0 0 0 0 0 0 0 0 0 0 0 0 | |
| Retired / Nolle Prosequi Complaint Substantiated Delinquent Complaint Substantiated Status Offender Complaint Substantiated Dependent/Neglect Complaint Substantiated Abused Complaint Substantiated Mentally III Informal Adjustment Pretrial Diversion Transfer to Adult Court Hearing Charges Cleared by Transfer to Adult Court Special Proceeding Review Concluded Case Held Open | | 0 0 0 0 0 0 0 0 0 0 0 0 0 0 0 | 0 0 0 0 0 0 0 0 0 0 0 0 0 0 0 0 0 0 | 0 0 0 0 0 0 0 0 0 0 0 0 0 0 0 | 0 0 0 0 0 0 0 0 0 0 0 0 0 0 | 0 0 0 0 0 0 0 0 0 0 0 0 0 0 | 0 0 0 0 0 0 0 0 0 0 0 0 0 0 | 0 0 0 0 0 0 0 0 0 0 0 0 0 0 |
| Retired / Nolle Prosequi Complaint Substantiated Delinquent Complaint Substantiated Delinquent Complaint Substantiated Status Offender Complaint Substantiated Dependent/Neglect Complaint Substantiated Abused Complaint Substantiated Mentally III Informal Adjustment Pretrial Diversion Transfer to Adult Court Hearing Charges Cleared by Transfer to Adult Court Special Proceeding Review Concluded Case Held Open Unknown Other | | | 0 0 0 0 0 0 0 0 0 0 0 0 0 0 0 0 0 | 0 0 0 0 0 0 0 0 0 0 0 0 0 0 0 0 0 0 0 | | 0 0 0 0 0 0 0 0 0 0 0 0 0 0 0 0 0 0 | 0 0 0 0 0 0 0 0 0 0 0 0 0 0 0 0 0 0 | |

Formal and Informal Actions by Type of Offense, Race and Sex for CY 2008

| | White Male | African American Male | Other Race Male | White Female | African American Female | Other Race Female | Unknown Race or Sex | Tota |
|--|---------------|-----------------------------|-----------------------|-----------------|-------------------------------|-------------------------|---------------------------|------|
| Special Proceedings | | | | | | | | |
| Special Proceeding | 17 | 96 | 4 | 9 | 74 | 6 | 93 | 299 |
| Other | 0 | 1 | 0 | 0 | 0 | 0 | 0 | , |
| Dismissed | 0 | 0 | 0 | 0 | 0 | 0 | 0 | |
| Retired / Nolle Prosequi | 0 | 0 | 0 | 0 | 0 | 0 | 0 | (|
| Complaint Substantiated Delinquent | 0 | 0 | 0 | 0 | 0 | 0 | 0 | (|
| Complaint Substantiated Status Offender | 0 | 0 | 0 | 0 | 0 | 0 | 0 | (|
| Complaint Substantiated Dependent/Neglect | 0 | 0 | 0 | 0 | 0 | 0 | 0 | (|
| Complaint Substantiated Abused | 0 | 0 | 0 | 0 | 0 | 0 | 0 | |
| Complaint Substantiated Mentally III | 0 | 0 | 0 | 0 | 0 | 0 | 0 | (|
| Informal Adjustment | 0 | 0 | 0 | 0 | 0 | 0 | 0 | (|
| Pretrial Diversion | 0 | 0 | 0 | 0 | 0 | 0 | 0 | (|
| Transfer to Adult Court Hearing | 0 | 0 | 0 | 0 | 0 | 0 | 0 | (|
| Charges Cleared by Transfer to Adult Court | 0 | 0 | 0 | 0 | 0 | 0 | 0 | (|
| Review Concluded | 0 | 0 | 0 | 0 | 0 | 0 | 0 | |
| Case Held Open | 0 | 0 | 0 | 0 | 0 | 0 | 0 | |
| Unknown | 0 | 0 | 0 | 0 | 0 | 0 | 0 | Ċ |
| | | | | | | | | |
| Totals | 17 | 97 | 4 | 9 | 74 | 6 | 93 | 300 |
| <u>Other</u> | | | | | | | | |
| Special Proceeding | 0 | 1 | 0 | 0 | 1 | 0 | 0 | 2 |
| Other | 0 | 1 | 0 | 0 | 0 | 0 | 0 | |
| Dismissed | 0 | 0 | 0 | 0 | 0 | 0 | 0 | (|
| Retired / Nolle Prosequi | 0 | 0 | 0 | 0 | 0 | 0 | 0 | Ċ |
| Complaint Substantiated Delinquent | 0 | 0 | 0 | 0 | 0 | 0 | 0 | (|
| Complaint Substantiated Status Offender | 0 | 0 | 0 | 0 | 0 | 0 | 0 | |
| Complaint Substantiated Dependent/Neglect | 0 | 0 | 0 | 0 | 0 | 0 | 0 | (|
| Complaint Substantiated Abused | 0 | 0 | 0 | 0 | 0 | 0 | 0 | |
| Complaint Substantiated Mentally III | 0 | 0 | 0 | 0 | 0 | 0 | 0 | (|
| Informal Adjustment | 0 | 0 | 0 | 0 | 0 | 0 | 0 | |
| Pretrial Diversion | 0 | 0 | 0 | 0 | 0 | 0 | 0 | Ì |
| Transfer to Adult Court Hearing | 0 | 0 | 0 | 0 | 0 | 0 | 0 | |
| Charges Cleared by Transfer to Adult Court | 0 | 0 | 0 | 0 | 0 | 0 | 0 | (|
| Review Concluded | 0 | 0 | 0 | 0 | 0 | 0 | 0 | Ċ |
| Case Held Open | 0 | 0 | 0 | 0 | 0 | 0 | 0 | Ì |
| Unknown | 0 | 0 | 0 | 0 | 0 | 0 | 0 | Ċ |
| Totals | 0 | 2 | 0 | 0 | 1 | 0 | 0 | |
| | | | | | | | | |
| All Action Totals | 166 | 261 | 8 | 57 | 147 | 6 | 94 | 739 |

| | White Male | African American Male | Other Race Male | White Female | African American Female | Other Race Female | Unknown Race or Sex | Total |
|--|---------------|-----------------------------|-----------------------|-----------------|-------------------------------|-------------------------|---------------------------|-------------|
| Offenses Against Persons | | | | | | | | |
| Complaint Substantiated Delinquent | 12 | 16 | 0 | 3 | 13 | 0 | 0 | 44 |
| Complaint Substantiated Status Offender | 0 | 6 | 0 | 0 | 6 | 0 | 0 | 12 |
| Dismissed | 2 | 4 | 0 | 1 | 2 | 0 | 0 | 9 |
| Retired / Nolle Prosequi | 0 | 0 | 0 | 0 | 1 | 0 | 0 | 1 |
| Special Proceeding | 0 | 0 | 0 | 0 | 1 | 0 | 0 | 1 |
| Complaint Substantiated Dependent/Neglect | 0 | 0 | 0 | 0 | 0 | 0 | 0 | 0 |
| Complaint Substantiated Abused | 0 | 0 | 0 | 0 | 0 | 0 | 0 | 0 |
| Complaint Substantiated Mentally III | 0 | 0 | 0 | 0 | 0 | 0 | 0 | 0 |
| Informal Adjustment | 0 | 0 | 0 | 0 | 0 | 0 | 0 | 0 |
| Pretrial Diversion | 0 | 0 | 0 | 0 | 0 | 0 | 0 | 0 |
| Transfer to Adult Court Hearing | 0 | 0 | 0 | 0 | 0 | 0 | 0 | 0 |
| Charges Cleared by Transfer to Adult Court | 0 | 0 | 0 | 0 | 0 | 0 | 0 | 0 |
| Review Concluded | 0 | 0 | 0 | 0 | 0 | 0 | 0 | 0 |
| Case Held Open | 0 | 0 | 0 | 0 | 0 | 0 | 0 | 0 |
| Unknown | 0 | 0 | 0 | 0 | 0 | 0 | 0 | 0 |
| Other | 0 | 0 | 0 | 0 | 0 | 0 | 0 | 0 |
| Totals | 14 | 26 | 0 | 4 | 23 | 0 | 0 | 67 |
| Offenses Against Property Complaint Substantiated Delinquent Dismissed | 11 | 27 3 | 0 | 1 0 | 6 2 | 0 0 | 0 | 45 7 |
| Complaint Substantiated Status Offender | 3 | 1 | 0 | 0 | 2 | 0 | 0 | 6 |
| Complaint Substantiated Dependent/Neglect | | 0 | 0 | 0 | 2 | 0 | 0 | 3 |
| Special Proceeding | 0 | 1 | 0 | 0 | 0 | 0 | 0 | 1 |
| Retired / Nolle Prosequi | 0 | 0 | 0 | 0 | 0 | 0 | 0 | 0 |
| Complaint Substantiated Abused | 0 | 0 | 0 | 0 | 0 | 0 | 0 | 0 |
| Complaint Substantiated Mentally III | 0 | 0 | 0 | 0 | 0 | 0 | 0 | 0 |
| Informal Adjustment | 0 | 0 | 0 | 0 | 0 | 0 | 0 | 0 |
| Pretrial Diversion | 0 | 0 | 0 | 0 | 0 | 0 | 0 | 0 |
| Transfer to Adult Court Hearing | 0 | 0 | 0 | 0 | 0 | 0 | 0 | 0 |
| Charges Cleared by Transfer to Adult Court | 0 | 0 | 0 | 0 | 0 | 0 | 0 | 0 |
| | 0 | 0 | 0 | 0 | 0 | 0 | 0 | 0 |
| Review Concluded | | | - | - | | | | |
| Case Held Open | 0 | 0 | 0 | 0 | 0 | 0 | 0 | 0 |
| | | | 0 0 0 | 0 0 0 | 0 0 0 | 0 0 0 | 0 0 0 | 0 0 0 |

| | White Male | African American Male | Other Race Male | White Female | African American Female | Other Race Female | Unknown Race or Sex | Total |
|---|--|--|---|--|--|---|---|---|
| Illegal Conduct | | | | | | | | |
| Dismissed | 55 | 37 | 1 | 14 | 8 | 0 | 0 | 115 |
| Complaint Substantiated Delinquent | 25 | 32 | 1 | 10 | 11 | 0 | 0 | 79 |
| Complaint Substantiated Status Offender | 16 | 11 | 1 | 5 | 5 | 0 | 0 | 38 |
| Retired / Nolle Prosequi | 1 | 0 | 0 | 1 | 0 | 0 | 1 | 3 |
| Complaint Substantiated Dependent/Neglect | 2 | 0 | 0 | 0 | 0 | 0 | 0 | 2 |
| Informal Adjustment | 0 | 2 | 0 | 0 | 0 | 0 | 0 | 2 |
| Special Proceeding | 0 | 0 | 0 | 0 | 1 | 0 | 0 | 1 |
| Complaint Substantiated Abused | 0 | 0 | 0 | 0 | 0 | 0 | 0 | 0 |
| Complaint Substantiated Mentally III | 0 | 0 | 0 | 0 | 0 | 0 | 0 | 0 |
| Pretrial Diversion | 0 | 0 | 0 | 0 | 0 | 0 | 0 | 0 |
| Transfer to Adult Court Hearing | 0 | 0 | 0 | 0 | 0 | 0 | 0 | 0 |
| Charges Cleared by Transfer to Adult Court | 0 | 0 | 0 | 0 | 0 | 0 | 0 | 0 |
| Review Concluded | 0 | 0 | 0 | 0 | 0 | 0 | 0 | 0 |
| Case Held Open | 0 | 0 | 0 | 0 | 0 | 0 | 0 | 0 |
| Unknown | 0 | 0 | 0 | 0 | 0 | 0 | 0 | 0 |
| Other | 0 | 0 | 0 | 0 | 0 | 0 | 0 | 0 |
| Totals | 99 | 82 | 3 | 30 | 25 | 0 | 1 | 240 |
| | | | | | | | | |
| <u>Status Offenses</u> Complaint Substantiated Status Offender Retired / Nolle Proseaui | 17 | 19 1 | 0 | 11 2 | 11 | 0 | 0 | |
| Complaint Substantiated Status Offender Retired / Nolle Prosequi | 1 | 1 | 0 | 2 | 0 | 0 | 0 | 4 |
| Complaint Substantiated Status Offender Retired / Nolle Prosequi Dismissed | 1 2 | 1 0 | 0 0 | 2 0 | 0 0 | 0 0 | 0 0 | 4 2 |
| Complaint Substantiated Status Offender Retired / Nolle Prosequi Dismissed Special Proceeding | 1 2 0 | 1 | 0 0 0 | 2 0 0 | 0 0 1 | 0 | 0 0 0 | 4 2 2 |
| Complaint Substantiated Status Offender Retired / Nolle Prosequi Dismissed Special Proceeding Complaint Substantiated Delinquent | 1 2 | 1 0 1 1 | 0 0 | 2 0 0 0 | 0 0 1 0 | 0 0 0 | 0 0 | 4 2 2 1 |
| Complaint Substantiated Status Offender Retired / Nolle Prosequi Dismissed Special Proceeding Complaint Substantiated Delinquent Complaint Substantiated Dependent/Neglect | 1 2 0 0 0 | 1 0 1 1 0 | 0 0 0 | 2 0 0 | 0 0 1 0 0 | 0 0 0 | 0 0 0 0 0 | 4 2 2 1 0 |
| Complaint Substantiated Status Offender Retired / Nolle Prosequi Dismissed Special Proceeding Complaint Substantiated Delinquent | 1 2 0 0 | 1 0 1 1 | 0 0 0 0 | 2 0 0 0 0 | 0 0 1 0 | 0 0 0 0 | 0 0 0 0 | 4 2 2 1 0 0 |
| Complaint Substantiated Status Offender Retired / Nolle Prosequi Dismissed Special Proceeding Complaint Substantiated Delinquent Complaint Substantiated Dependent/Neglect Complaint Substantiated Abused | 1 2 0 0 0 0 | 1 0 1 1 0 0 | 0 0 0 0 0 | 2 0 0 0 0 0 | 0 0 1 0 0 | 0 0 0 0 0 | 0 0 0 0 0 | 4 2 1 0 0 |
| Complaint Substantiated Status Offender Retired / Nolle Prosequi Dismissed Special Proceeding Complaint Substantiated Delinquent Complaint Substantiated Dependent/Neglect Complaint Substantiated Abused Complaint Substantiated Mentally III | 1 2 0 0 0 0 0 0 | 1 0 1 1 0 0 0 | 0 0 0 0 0 0 0 | 2 0 0 0 0 0 0 0 | 0 0 1 0 0 0 | 0 0 0 0 0 0 0 | 0 0 0 0 0 0 0 | 4 2 1 0 0 0 |
| Complaint Substantiated Status Offender Retired / Nolle Prosequi Dismissed Special Proceeding Complaint Substantiated Delinquent Complaint Substantiated Dependent/Neglect Complaint Substantiated Abused Complaint Substantiated Mentally III Informal Adjustment | 1 2 0 0 0 0 0 0 0 | 1 0 1 0 0 0 0 | 0 0 0 0 0 0 0 0 0 | 2 0 0 0 0 0 0 0 0 | 0 0 1 0 0 0 0 0 | 0 0 0 0 0 0 0 0 | 0 0 0 0 0 0 0 0 | 4 2 2 1 0 0 0 0 0 |
| Complaint Substantiated Status Offender Retired / Nolle Prosequi Dismissed Special Proceeding Complaint Substantiated Delinquent Complaint Substantiated Dependent/Neglect Complaint Substantiated Abused Complaint Substantiated Mentally III Informal Adjustment Pretrial Diversion | 1 2 0 0 0 0 0 0 0 0 0 0 | 1 0 1 0 0 0 0 0 0 | 0 0 0 0 0 0 0 0 0 0 0 | 2 0 0 0 0 0 0 0 0 0 0 | 0 0 1 0 0 0 0 0 0 0 | 0 0 0 0 0 0 0 0 0 0 0 | 0 0 0 0 0 0 0 0 0 0 | 4 2 2 1 0 0 0 0 0 |
| Complaint Substantiated Status Offender Retired / Nolle Prosequi Dismissed Special Proceeding Complaint Substantiated Delinquent Complaint Substantiated Dependent/Neglect Complaint Substantiated Abused Complaint Substantiated Abused Complaint Substantiated Mentally III Informal Adjustment Pretrial Diversion Transfer to Adult Court Hearing | 1 2 0 0 0 0 0 0 0 0 0 0 0 0 | 1 0 1 0 0 0 0 0 0 0 0 0 0 | 0 0 0 0 0 0 0 0 0 0 0 0 0 | 2 0 0 0 0 0 0 0 0 0 0 0 0 0 | 0 0 1 0 0 0 0 0 0 0 0 0 0 | 0 0 0 0 0 0 0 0 0 0 0 0 | 0 0 0 0 0 0 0 0 0 0 0 0 | 4 22 1 0 0 0 0 0 0 0 0 0 0 0 0 0 |
| Complaint Substantiated Status Offender Retired / Nolle Prosequi Dismissed Special Proceeding Complaint Substantiated Delinquent Complaint Substantiated Dependent/Neglect Complaint Substantiated Abused Complaint Substantiated Mentally III Informal Adjustment Pretrial Diversion Transfer to Adult Court Hearing Charges Cleared by Transfer to Adult Court | 1 2 0 0 0 0 0 0 0 0 0 0 0 0 0 0 | 1 0 1 0 0 0 0 0 0 0 0 0 0 0 0 0 | 0 0 0 0 0 0 0 0 0 0 0 0 0 0 0 | 2 0 0 0 0 0 0 0 0 0 0 0 0 0 0 | 0 0 1 0 0 0 0 0 0 0 0 0 0 0 0 0 0 | 0 0 0 0 0 0 0 0 0 0 0 0 0 0 0 | 0 0 0 0 0 0 0 0 0 0 0 0 0 0 | 4 22 1 0 0 0 0 0 0 0 0 0 0 0 0 0 0 |
| Complaint Substantiated Status Offender Retired / Nolle Prosequi Dismissed Special Proceeding Complaint Substantiated Delinquent Complaint Substantiated Dependent/Neglect Complaint Substantiated Abused Complaint Substantiated Mentally III Informal Adjustment Pretrial Diversion Transfer to Adult Court Hearing Charges Cleared by Transfer to Adult Court Review Concluded | 1 2 0 0 0 0 0 0 0 0 0 0 0 0 0 0 0 | 1 0 1 0 0 0 0 0 0 0 0 0 0 0 0 0 0 0 0 0 | 0 0 0 0 0 0 0 0 0 0 0 0 0 0 0 0 | 2 0 0 0 0 0 0 0 0 0 0 0 0 0 0 0 0 | 0 0 1 0 0 0 0 0 0 0 0 0 0 0 0 0 0 0 0 0 | 0 0 0 0 0 0 0 0 0 0 0 0 0 0 0 0 | 0 0 0 0 0 0 0 0 0 0 0 0 0 0 0 0 | 4 22 1 0 0 0 0 0 0 0 0 0 0 0 0 0 0 0 0 0 |
| Complaint Substantiated Status Offender Retired / Nolle Prosequi Dismissed Special Proceeding Complaint Substantiated Delinquent Complaint Substantiated Dependent/Neglect Complaint Substantiated Abused Complaint Substantiated Mentally III Informal Adjustment Pretrial Diversion Transfer to Adult Court Hearing Charges Cleared by Transfer to Adult Court Review Concluded Case Held Open | 1 2 0 0 0 0 0 0 0 0 0 0 0 0 0 0 0 0 0 0 | 1 0 1 0 0 0 0 0 0 0 0 0 0 0 0 0 0 0 0 0 | 0 0 0 0 0 0 0 0 0 0 0 0 0 0 0 0 0 0 0 | 2 0 0 0 0 0 0 0 0 0 0 0 0 0 0 0 0 0 0 0 | 0 0 1 0 0 0 0 0 0 0 0 0 0 0 0 0 0 0 0 0 | 0 0 0 0 0 0 0 0 0 0 0 0 0 0 0 0 0 0 0 | 0 0 0 0 0 0 0 0 0 0 0 0 0 0 0 0 0 0 0 | 58 4 2 2 1 0 0 0 0 0 0 0 0 0 0 0 0 0 0 0 0 0 |

| | White Male | African American Male | Other Race Male | White Female | African American Female | Other Race Female | Unknown Race or Sex | Total |
|--|---------------|-----------------------------|-----------------------|-----------------|-------------------------------|-------------------------|---------------------------|-------|
| Dependency/Neglect | | | | | | | | |
| Dismissed | 0 | 0 | 0 | 0 | 0 | 0 | 0 | 0 |
| Retired / Nolle Prosequi | 0 | 0 | 0 | 0 | 0 | 0 | 0 | 0 |
| Complaint Substantiated Delinquent | 0 | 0 | 0 | 0 | 0 | 0 | 0 | 0 |
| Complaint Substantiated Status Offender | 0 | 0 | 0 | 0 | 0 | 0 | 0 | 0 |
| Complaint Substantiated Dependent/Neglect | 0 | 0 | 0 | 0 | 0 | 0 | 0 | 0 |
| Complaint Substantiated Abused | 0 | 0 | 0 | 0 | 0 | 0 | 0 | 0 |
| Complaint Substantiated Mentally III | 0 | 0 | 0 | 0 | 0 | 0 | 0 | 0 |
| Informal Adjustment | 0 | 0 | 0 | 0 | 0 | 0 | 0 | 0 |
| Pretrial Diversion | 0 | 0 | 0 | 0 | 0 | 0 | 0 | 0 |
| Transfer to Adult Court Hearing | 0 | 0 | 0 | 0 | 0 | 0 | 0 | 0 |
| Charges Cleared by Transfer to Adult Court | 0 | 0 | 0 | 0 | 0 | 0 | 0 | 0 |
| Special Proceeding | 0 | 0 | 0 | 0 | 0 | 0 | 0 | 0 |
| Review Concluded | 0 | 0 | 0 | 0 | 0 | 0 | 0 | 0 |
| Case Held Open | 0 | 0 | 0 | 0 | 0 | 0 | 0 | 0 |
| Unknown | 0 | 0 | 0 | 0 | 0 | 0 | 0 | 0 |
| Other | 0 | 0 | 0 | 0 | 0 | 0 | 0 | 0 |
| Totals | 0 | 0 | 0 | 0 | 0 | 0 | 0 | 0 |
| Other Violation Proceedings Dismissed Retired / Nolle Prosequi | 0 0 | 0 | 0 0 | 0 0 | 0 0 | 0 0 | 0 0 | 0 |
| Complaint Substantiated Delinquent | 0 | 0 | 0 | 0 | 0 | 0 | 0 | 0 |
| Complaint Substantiated Status Offender | 0 | 0 | 0 | 0 | 0 | 0 | 0 | 0 |
| Complaint Substantiated Dependent/Neglect | 0 | 0 | 0 | 0 | 0 | 0 | 0 | 0 |
| Complaint Substantiated Abused | 0 | 0 | 0 | 0 | 0 | 0 | 0 | 0 |
| Complaint Substantiated Mentally III | 0 | 0 | 0 | 0 | 0 | 0 | 0 | 0 |
| Informal Adjustment | 0 | 0 | 0 | 0 | 0 | 0 | 0 | 0 |
| Pretrial Diversion | 0 | 0 | 0 | 0 | 0 | 0 | 0 | 0 |
| Transfer to Adult Court Hearing | 0 | 0 | 0 | 0 | 0 | 0 | 0 | 0 |
| Charges Cleared by Transfer to Adult Court | 0 | 0 | 0 | 0 | 0 | 0 | 0 | 0 |
| Special Proceeding | 0 | 0 | 0 | 0 | 0 | 0 | 0 | 0 |
| Review Concluded | 0 | 0 | 0 | 0 | 0 | 0 | 0 | 0 |
| | 0 | 0 | 0 | 0 | 0 | 0 | 0 | 0 |
| Case Held Open | 0 | | | | | | | |
| Case Held Open Unknown | 0 | 0 | 0 | 0 | 0 | 0 | 0 | 0 |
| • | | 0 0 | 0 0 | 0 0 | 0 0 | 0 0 | 0 0 | 0 |

| | White Male | African American Male | Other Race Male | White Female | African American Female | Other Race Female | Unknown Race or Sex | Total |
|---|--|---|--|--|--|---|---|---|
| Parentage | | | | | | | | |
| Special Proceeding | 11 | 64 | 3 | 6 | 63 | 6 | 93 | 246 |
| Other | 0 | 1 | 0 | 0 | 0 | 0 | 0 | 1 |
| Dismissed | 0 | 0 | 0 | 0 | 0 | 0 | 0 | 0 |
| Retired / Nolle Prosequi | 0 | 0 | 0 | 0 | 0 | 0 | 0 | 0 |
| Complaint Substantiated Delinquent | 0 | 0 | 0 | 0 | 0 | 0 | 0 | 0 |
| Complaint Substantiated Status Offender | 0 | 0 | 0 | 0 | 0 | 0 | 0 | 0 |
| Complaint Substantiated Dependent/Neglect | 0 | 0 | 0 | 0 | 0 | 0 | 0 | 0 |
| Complaint Substantiated Abused | 0 | 0 | 0 | 0 | 0 | 0 | 0 | 0 |
| Complaint Substantiated Mentally III | 0 | 0 | 0 | 0 | 0 | 0 | 0 | 0 |
| Informal Adjustment | 0 | 0 | 0 | 0 | 0 | 0 | 0 | 0 |
| Pretrial Diversion | 0 | 0 | 0 | 0 | 0 | 0 | 0 | 0 |
| Transfer to Adult Court Hearing | 0 | 0 | 0 | 0 | 0 | 0 | 0 | 0 |
| Charges Cleared by Transfer to Adult Court | 0 | 0 | 0 | 0 | 0 | 0 | 0 | 0 |
| Review Concluded | 0 | 0 | 0 | 0 | 0 | 0 | 0 | 0 |
| Case Held Open | 0 | 0 | 0 | 0 | 0 | 0 | 0 | 0 |
| Unknown | 0 | 0 | 0 | 0 | 0 | 0 | 0 | 0 |
| | | | - | - | | | | |
| Totals | 11 | 65 | 3 | 6 | 63 | 6 | 93 | 247 |
| Special Proceedings | 6 | 32 | 1 | 3 | 11 | 0 | 0 | 53 |
| Special Proceedings Special Proceeding Dismissed | 6 0 | 32 0 | 1 0 | 3 0 | 11 0 | 0 0 | 0 0 | 53 0 |
| Special Proceedings Special Proceeding Dismissed Retired / Nolle Prosequi | 6 0 0 | 32 0 0 | 1 0 0 | 3 0 0 | 11 0 0 | 0 0 0 | 0 0 0 | 53 0 0 |
| Special Proceedings Special Proceeding Dismissed Retired / Nolle Prosequi Complaint Substantiated Delinquent | 6 0 0 | 32 0 0 0 | 1 0 0 | 3 0 0 0 | 11 0 0 0 | 0 0 0 0 | 0 0 0 0 | 53 0 0 0 |
| Special Proceedings Special Proceeding Dismissed Retired / Nolle Prosequi Complaint Substantiated Delinquent Complaint Substantiated Status Offender | 6 0 0 0 0 | 32 0 0 0 0 | 1 0 0 0 | 3 0 0 0 0 | 11 0 0 0 0 | 0 0 0 0 0 | 0 0 0 0 0 | 53 0 0 0 |
| Special Proceedings Special Proceeding Dismissed Retired / Nolle Prosequi Complaint Substantiated Delinquent Complaint Substantiated Status Offender Complaint Substantiated Dependent/Neglect | 6 0 0 0 0 0 | 32 0 0 0 0 0 | 1 0 0 0 0 0 | 3 0 0 0 0 0 | 11 0 0 0 0 0 | 0 0 0 0 0 0 | 0 0 0 0 0 0 | 53 0 0 0 0 |
| Special Proceedings Special Proceeding Dismissed Retired / Nolle Prosequi Complaint Substantiated Delinquent Complaint Substantiated Status Offender Complaint Substantiated Dependent/Neglect Complaint Substantiated Abused | 6 0 0 0 0 0 0 | 32 0 0 0 0 0 0 | 1 0 0 0 0 0 0 | 3 0 0 0 0 0 0 0 | 11 0 0 0 0 0 0 0 | 0 0 0 0 0 0 0 | 0 0 0 0 0 0 0 | 53 0 0 0 0 0 |
| Special Proceedings Special Proceeding Dismissed Retired / Nolle Prosequi Complaint Substantiated Delinquent Complaint Substantiated Status Offender Complaint Substantiated Dependent/Neglect Complaint Substantiated Abused Complaint Substantiated Mentally III | 6 0 0 0 0 0 0 0 0 | 32 0 0 0 0 0 0 0 0 | 1 0 0 0 0 0 0 0 0 | 3 0 0 0 0 0 0 0 0 | 11 0 0 0 0 0 0 0 0 | 0 0 0 0 0 0 0 0 0 | 0 0 0 0 0 0 0 0 0 | 53 0 0 0 0 0 0 0 0 |
| Special Proceedings Special Proceeding Dismissed Retired / Nolle Prosequi Complaint Substantiated Delinquent Complaint Substantiated Status Offender Complaint Substantiated Dependent/Neglect Complaint Substantiated Abused Complaint Substantiated Mentally III Informal Adjustment | 6 0 0 0 0 0 0 0 0 0 | 32 0 0 0 0 0 0 0 0 0 | 1 0 0 0 0 0 0 0 0 0 | 3 0 0 0 0 0 0 0 0 0 0 | 11 0 0 0 0 0 0 0 0 0 | 0 0 0 0 0 0 0 0 0 0 | 0 0 0 0 0 0 0 0 0 0 | 53 0 0 0 0 0 0 0 0 0 |
| Special Proceedings Special Proceeding Dismissed Retired / Nolle Prosequi Complaint Substantiated Delinquent Complaint Substantiated Status Offender Complaint Substantiated Dependent/Neglect Complaint Substantiated Abused Complaint Substantiated Mentally III Informal Adjustment Pretrial Diversion | 6 0 0 0 0 0 0 0 0 0 0 0 | 32 0 0 0 0 0 0 0 0 0 0 0 | 1 0 0 0 0 0 0 0 0 0 0 0 | 3 0 0 0 0 0 0 0 0 0 0 0 | 11 0 0 0 0 0 0 0 0 0 0 0 0 | 0 0 0 0 0 0 0 0 0 0 0 0 | 0 0 0 0 0 0 0 0 0 0 0 0 | 53 0 0 0 0 0 0 0 0 0 0 0 |
| Special Proceedings Special Proceeding Dismissed Retired / Nolle Prosequi Complaint Substantiated Delinquent Complaint Substantiated Delinquent Complaint Substantiated Dependent/Neglect Complaint Substantiated Abused Complaint Substantiated Abused Complaint Substantiated Mentally III Informal Adjustment Pretrial Diversion Transfer to Adult Court Hearing | 6 0 0 0 0 0 0 0 0 0 0 0 0 0 | 32 0 0 0 0 0 0 0 0 0 0 0 0 0 | 1 0 0 0 0 0 0 0 0 0 0 0 0 0 | 3 0 0 0 0 0 0 0 0 0 0 0 0 0 0 | 11 0 0 0 0 0 0 0 0 0 0 0 0 0 | 0 0 0 0 0 0 0 0 0 0 0 0 0 0 | 0 0 0 0 0 0 0 0 0 0 0 0 0 | 53 0 0 0 0 0 0 0 0 0 0 0 |
| Special Proceedings Special Proceeding Dismissed Retired / Nolle Prosequi Complaint Substantiated Delinquent Complaint Substantiated Status Offender Complaint Substantiated Abused Complaint Substantiated Abused Complaint Substantiated Mentally III Informal Adjustment Pretrial Diversion Transfer to Adult Court Hearing Charges Cleared by Transfer to Adult Court | 6 0 0 0 0 0 0 0 0 0 0 0 0 0 0 0 | 32 0 0 0 0 0 0 0 0 0 0 0 0 0 0 0 0 | 1 0 0 0 0 0 0 0 0 0 0 0 0 0 0 0 0 | 3 0 0 0 0 0 0 0 0 0 0 0 0 0 0 0 0 | 11 0 0 0 0 0 0 0 0 0 0 0 0 0 0 0 0 | 0 0 0 0 0 0 0 0 0 0 0 0 0 0 0 0 0 | 0 0 0 0 0 0 0 0 0 0 0 0 0 0 0 0 0 0 | 53 0 0 0 0 0 0 0 0 0 0 0 0 0 0 |
| Special Proceedings Special Proceeding Dismissed Retired / Nolle Prosequi Complaint Substantiated Delinquent Complaint Substantiated Dependent/Neglect Complaint Substantiated Dependent/Neglect Complaint Substantiated Abused Complaint Substantiated Mentally III Informal Adjustment Pretrial Diversion Transfer to Adult Court Hearing Charges Cleared by Transfer to Adult Court Review Concluded | 6 0 0 0 0 0 0 0 0 0 0 0 0 0 0 0 0 0 | 32 0 0 0 0 0 0 0 0 0 0 0 0 0 0 0 0 0 0 0 | 1 0 0 0 0 0 0 0 0 0 0 0 0 0 0 0 0 | 3 0 0 0 0 0 0 0 0 0 0 0 0 0 0 0 0 0 | 11 0 0 0 0 0 0 0 0 0 0 0 0 0 0 0 0 0 0 | 0 0 0 0 0 0 0 0 0 0 0 0 0 0 0 0 0 0 0 | 0 0 0 0 0 0 0 0 0 0 0 0 0 0 0 0 0 0 0 | 53 0 0 0 0 0 0 0 0 0 0 0 0 0 0 0 |
| Special Proceedings Special Proceeding Dismissed Retired / Nolle Prosequi Complaint Substantiated Delinquent Complaint Substantiated Dependent/Neglect Complaint Substantiated Abused Complaint Substantiated Abused Complaint Substantiated Mentally III Informal Adjustment Pretrial Diversion Transfer to Adult Court Hearing Charges Cleared by Transfer to Adult Court Review Concluded Case Held Open | 6 0 0 0 0 0 0 0 0 0 0 0 0 0 0 0 0 0 0 0 | 32 0 0 0 0 0 0 0 0 0 0 0 0 0 0 0 0 0 0 0 | 1 0 0 0 0 0 0 0 0 0 0 0 0 0 0 0 0 0 0 0 | 3 0 0 0 0 0 0 0 0 0 0 0 0 0 0 0 0 0 0 0 | 11 0 0 0 0 0 0 0 0 0 0 0 0 0 0 0 0 0 0 | 0 0 0 0 0 0 0 0 0 0 0 0 0 0 0 0 0 0 0 | 0 0 0 0 0 0 0 0 0 0 0 0 0 0 0 0 0 0 0 | 53 0 0 0 0 0 0 0 0 0 0 0 0 0 0 0 0 0 0 |
| Special Proceedings Special Proceeding Dismissed Retired / Nolle Prosequi Complaint Substantiated Delinquent Complaint Substantiated Dependent/Neglect Complaint Substantiated Dependent/Neglect Complaint Substantiated Abused Complaint Substantiated Mentally III Informal Adjustment Pretrial Diversion Transfer to Adult Court Hearing Charges Cleared by Transfer to Adult Court Review Concluded | 6 0 0 0 0 0 0 0 0 0 0 0 0 0 0 0 0 0 | 32 0 0 0 0 0 0 0 0 0 0 0 0 0 0 0 0 0 0 0 | 1 0 0 0 0 0 0 0 0 0 0 0 0 0 0 0 0 | 3 0 0 0 0 0 0 0 0 0 0 0 0 0 0 0 0 0 | 11 0 0 0 0 0 0 0 0 0 0 0 0 0 0 0 0 0 0 | 0 0 0 0 0 0 0 0 0 0 0 0 0 0 0 0 0 0 0 | 0 0 0 0 0 0 0 0 0 0 0 0 0 0 0 0 0 0 0 | 247 53 0 0 0 0 0 0 0 0 0 0 0 0 0 0 0 0 0 0 |

| | White Male | African American Male | Other Race Male | White Female | African American Female | Other Race Female | Unknown Race or Sex | Total |
|--|---------------|-----------------------------|-----------------------|-----------------|-------------------------------|-------------------------|---------------------------|-------|
| Other | | | | | | | | |
| Special Proceeding | 0 | 1 | 0 | 0 | 1 | 0 | 0 | 2 |
| Other | 0 | 1 | 0 | 0 | 0 | 0 | 0 | 1 |
| Dismissed | 0 | 0 | 0 | 0 | 0 | 0 | 0 | 0 |
| Retired / Nolle Prosequi | 0 | 0 | 0 | 0 | 0 | 0 | 0 | 0 |
| Complaint Substantiated Delinquent | 0 | 0 | 0 | 0 | 0 | 0 | 0 | 0 |
| Complaint Substantiated Status Offender | 0 | 0 | 0 | 0 | 0 | 0 | 0 | 0 |
| Complaint Substantiated Dependent/Neglect | 0 | 0 | 0 | 0 | 0 | 0 | 0 | 0 |
| Complaint Substantiated Abused | 0 | 0 | 0 | 0 | 0 | 0 | 0 | 0 |
| Complaint Substantiated Mentally III | 0 | 0 | 0 | 0 | 0 | 0 | 0 | 0 |
| Informal Adjustment | 0 | 0 | 0 | 0 | 0 | 0 | 0 | 0 |
| Pretrial Diversion | 0 | 0 | 0 | 0 | 0 | 0 | 0 | 0 |
| Transfer to Adult Court Hearing | 0 | 0 | 0 | 0 | 0 | 0 | 0 | 0 |
| Charges Cleared by Transfer to Adult Court | 0 | 0 | 0 | 0 | 0 | 0 | 0 | 0 |
| Review Concluded | 0 | 0 | 0 | 0 | 0 | 0 | 0 | 0 |
| Case Held Open | 0 | 0 | 0 | 0 | 0 | 0 | 0 | 0 |
| Unknown | 0 | 0 | 0 | 0 | 0 | 0 | 0 | 0 |
| Totals | 0 | 2 | 0 | 0 | 1 | 0 | 0 | 3 |
| All Action Totals | 166 | 261 | 8 | 57 | 147 | 6 | 94 | 739 |

Children Transferred to Adult Court by Age at Disposition Date, Race and Sex for CY 2008 Total Children = 478

| | White Male | African American Male | Other Race Male | White Female | African American Female | Other Race Female | Unknown Race or Sex | Total | % of All Children Referred |
|-----------------|---------------|-----------------------------|-----------------------|-----------------|-------------------------------|-------------------------|---------------------------|-------|----------------------------------|
| Age Under 1 | 0 | 0 | 0 | 0 | 0 | 0 | 0 | 0 | 0.00% |
| Age 1 | 0 | 0 | 0 | 0 | 0 | 0 | 0 | 0 | 0.00% |
| Age 2 | 0 | 0 | 0 | 0 | 0 | 0 | 0 | 0 | 0.00% |
| Age 3 | 0 | 0 | 0 | 0 | 0 | 0 | 0 | 0 | 0.00% |
| Age 4 | 0 | 0 | 0 | 0 | 0 | 0 | 0 | 0 | 0.00% |
| Age 5 | 0 | 0 | 0 | 0 | 0 | 0 | 0 | 0 | 0.00% |
| Age 6 | 0 | 0 | 0 | 0 | 0 | 0 | 0 | 0 | 0.00% |
| Age 7 | 0 | 0 | 0 | 0 | 0 | 0 | 0 | 0 | 0.00% |
| Age 8 | 0 | 0 | 0 | 0 | 0 | 0 | 0 | 0 | 0.00% |
| Age 9 | 0 | 0 | 0 | 0 | 0 | 0 | 0 | 0 | 0.00% |
| Age 10 | 0 | 0 | 0 | 0 | 0 | 0 | 0 | 0 | 0.00% |
| Age 11 | 0 | 0 | 0 | 0 | 0 | 0 | 0 | 0 | 0.00% |
| Age 12 | 0 | 0 | 0 | 0 | 0 | 0 | 0 | 0 | 0.00% |
| Age 13 | 0 | 0 | 0 | 0 | 0 | 0 | 0 | 0 | 0.00% |
| Age 14 | 0 | 0 | 0 | 0 | 0 | 0 | 0 | 0 | 0.00% |
| Age 15 | 0 | 0 | 0 | 0 | 0 | 0 | 0 | 0 | 0.00% |
| Age 16 | 0 | 0 | 0 | 0 | 0 | 0 | 0 | 0 | 0.00% |
| Age 17 | 0 | 0 | 0 | 0 | 0 | 0 | 0 | 0 | 0.00% |
| Age 18 | 0 | 0 | 0 | 0 | 0 | 0 | 0 | 0 | 0.00% |
| Age 19 and Over | 0 | 0 | 0 | 0 | 0 | 0 | 0 | 0 | 0.00% |
| Totals | 0 | 0 | 0 | 0 | 0 | 0 | 0 | 0 | |

Total Children Transferred to Adult Court

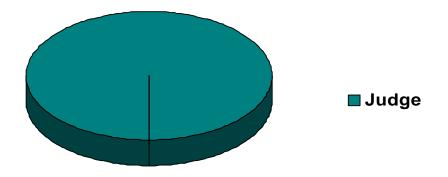
Outcomes by Type Of Disposition, Race and Sex for CY 2008

| | White Male | African American Male | Other Race Male | White Female | African American Female | Other Race Female | Unknown Race or Sex | Total |
|---|---------------|-----------------------------|-----------------------|-----------------|-------------------------------|-------------------------|---------------------------|-------|
| General Action Codes | | | | | | | | |
| Case Dismissed | 36 | 41 | 0 | 15 | 19 | 3 | 12 | 126 |
| Supervision / Probation to Juvenile Court | 23 | 32 | 0 | 14 | 20 | 0 | 1 | 90 |
| Court Defined Curfew | 20 | 36 | 1 | 5 | 20 | 0 | 0 | 82 |
| Referred for Alcohol and Drug Counseling | 14 | 15 | 0 | 6 | 1 | 0 | 0 | 30 |
| Probation to Parents | 10 | 13 | 0 | 6 | 3 | 0 | 0 | 32 |
| Injunction Other than No Contact Order | 4 | 5 | 0 | 2 | 9 | 0 | 0 | 20 |
| Referred to Defensive Driving School | 11 | 4 | 0 | 3 | 1 | 0 | 0 | 19 |
| Driver's License Held Informally | 6 | 4 | 0 | 5 | 2 | 0 | 0 | 17 |
| Public Service | 3 | 6 | 0 | 2 | 6 | 0 | 0 | 1 |
| Restitution | 3 | 3 | 0 | 0 | 0 | 0 | 0 | (|
| Fine | 1 | 1 | 0 | 2 | 0 | 0 | 0 | 4 |
| Case Retired or Nolle Prosequi | 0 | 0 | 0 | 1 | 2 | 0 | 0 | ; |
| Referred for Mental Health Counseling | 0 | 1 | 0 | 1 | 1 | 0 | 0 | ; |
| House Arrest | 0 | 1 | 0 | 1 | 0 | 0 | 0 | : |
| Held Open For Review | 0 | 0 | 0 | 0 | 1 | 0 | 0 | |
| Referral to Another Entity for Superv/Servc | 1 | 0 | 0 | 0 | 0 | 0 | 0 | |
| No Contact Order | 0 | 0 | 0 | 1 | 0 | 0 | 0 | |
| Warned / Counseled | 0 | 0 | 0 | 0 | 0 | 0 | 0 | (|
| Referred to Alternative School | 0 | 0 | 0 | 0 | 0 | 0 | 0 | (|
| Referred to Private Child Agency | 0 | 0 | 0 | 0 | 0 | 0 | 0 | |
| Referred to Alcohol Safety School | 0 | 0 | 0 | 0 | 0 | 0 | 0 | (|
| Referral to Juvenile Court Educ-Based Pgm | 0 | 0 | 0 | 0 | 0 | 0 | 0 | (|
| Voluntary Placement with DMHMR | 0 | 0 | 0 | 0 | 0 | 0 | 0 | (|
| Private Mental Health Placement | 0 | 0 | 0 | 0 | 0 | 0 | 0 | (|
| Private MR Placement | 0 | 0 | 0 | 0 | 0 | 0 | 0 | (|
| Placement with City/Cnty Agcy/Facility | 0 | 0 | 0 | 0 | 0 | 0 | 0 | (|
| Placement with Relative / Other Individual | 0 | 0 | 0 | 0 | 0 | 0 | 0 | (|
| Runaway Returned | 0 | 0 | 0 | 0 | 0 | 0 | 0 | (|
| Dismissed from Informal Adjustment | 0 | 0 | 0 | 0 | 0 | 0 | 0 | (|
| Dismissed from Pretrial Diversion | 0 | 0 | 0 | 0 | 0 | 0 | 0 | (|
| Released from Probation | 0 | 0 | 0 | 0 | 0 | 0 | 0 | |
| Totals | 132 | 162 | 1 | 64 | 85 | 3 | 13 | 460 |

Outcomes by Type Of Disposition, Race and Sex for CY 2008

| | White Male | African American Male | Other Race Male | White Female | African American Female | Other Race Female | Unknown Race or Sex | Total |
|--|---------------|-----------------------------|-----------------------|-----------------|-------------------------------|-------------------------|---------------------------|-------|
| Formal Action Codes | | | | | | | | |
| DCS Probation | 20 | 19 | 1 | 3 | 9 | 0 | 0 | 52 |
| DCS Commitment - Custody | 6 | 21 | 0 | 1 | 8 | 0 | 0 | 36 |
| Transfer to Another Juvenile Court for Dispo | 4 | 3 | 0 | 1 | 5 | 0 | 0 | 13 |
| DCS Commitment - Suspended | 1 | 6 | 0 | 0 | 5 | 0 | 0 | 12 |
| Transferred to Adult Court | 0 | 0 | 0 | 0 | 0 | 0 | 0 | C |
| DMHMR Involuntary Commitment | 0 | 0 | 0 | 0 | 0 | 0 | 0 | C |
| DCS Commitment - Determinate | 0 | 0 | 0 | 0 | 0 | 0 | 0 | C |
| DCS Intensive Probation | 0 | 0 | 0 | 0 | 0 | 0 | 0 | 0 |
| Other Intensive Probation | 0 | 0 | 0 | 0 | 0 | 0 | 0 | 0 |
| Placed Under a Valid Court Order | 0 | 0 | 0 | 0 | 0 | 0 | 0 | 0 |
| Supervision by DCS | 0 | 0 | 0 | 0 | 0 | 0 | 0 | 0 |
| Parental Rights Terminated | 0 | 0 | 0 | 0 | 0 | 0 | 0 | 0 |
| Parental Rights Not Terminated | 0 | 0 | 0 | 0 | 0 | 0 | 0 | 0 |
| Totals | 31 | 49 | 1 | 5 | 27 | 0 | 0 | 113 |
| Special Proceedings Child Support Granted | 8 | 40 | 3 | 4 | 47 | 3 | 69 | 174 |
| Custody Unchanged | 2 | 20 | 0 | 3 | 9 | 0 | 0 | 34 |
| Custody Changed | 5 | 15 | 1 | 0 | 4 | 0 | 0 | 25 |
| Paternity Determined / Child Legitimated | 1 | 5 | 0 | 0 | 3 | 0 | 6 | 15 |
| Child Support Terminated | 0 | 1 | 0 | 0 | 0 | 0 | 2 | 3 |
| Order of Reference to DCS | 1 | 0 | 0 | 0 | 0 | 0 | 0 | 1 |
| Child Support Amended | 0 | 1 | 0 | 0 | 0 | 0 | 0 | 1 |
| Court Costs | 0 | 0 | 0 | 0 | 0 | 0 | 0 | 0 |
| Foster Care Terminated | 0 | 0 | 0 | 0 | 0 | 0 | 0 | C |
| Foster Care Continued | 0 | 0 | 0 | 0 | 0 | 0 | 0 | 0 |
| Visitation Changed | 0 | 0 | 0 | 0 | 0 | 0 | 0 | 0 |
| Visitation Unchanged | 0 | 0 | 0 | 0 | 0 | 0 | 0 | 0 |
| Voluntary Acknowledgement of Paternity | 0 | 0 | 0 | 0 | 0 | 0 | 0 | 0 |
| Paternity Not Determ/Child Not Legitimated | 0 | 0 | 0 | 0 | 0 | 0 | 0 | C |
| Child Support Denied | 0 | 0 | 0 | 0 | 0 | 0 | 0 | 0 |
| Request for Medical Treatment Granted | 0 | 0 | 0 | 0 | 0 | 0 | 0 | 0 |
| Request for Medical Treatment Denied | 0 | 0 | 0 | 0 | 0 | 0 | 0 | C |
| Consent to Marry Granted | 0 | 0 | 0 | 0 | 0 | 0 | 0 | C |
| Consent to Marry Denied | 0 | 0 | 0 | 0 | 0 | 0 | 0 | (|
| Totals | 17 | 82 | 4 | 7 | 63 | 3 | 77 | 253 |

Breakdown of Referrals by Court Personnel Executing the Action in CY 2008



| | Referrals | % of Referrals |
|---------|-----------|----------------|
| Judge | 739 | 100.00% |
| Referee | 0 | 0.00% |
| YSO | 0 | 0.00% |
| Other | 0 | 0.00% |
| Total | 739 | 100.00% |