

2008

State of Tennessee

Annual Juvenile Court Statistical Report

Hickman County Breakdown

TABLE OF CONTENTS

Report Numbers Listed Below are shown at the Bottom of each Report, followed by the Report Page Number

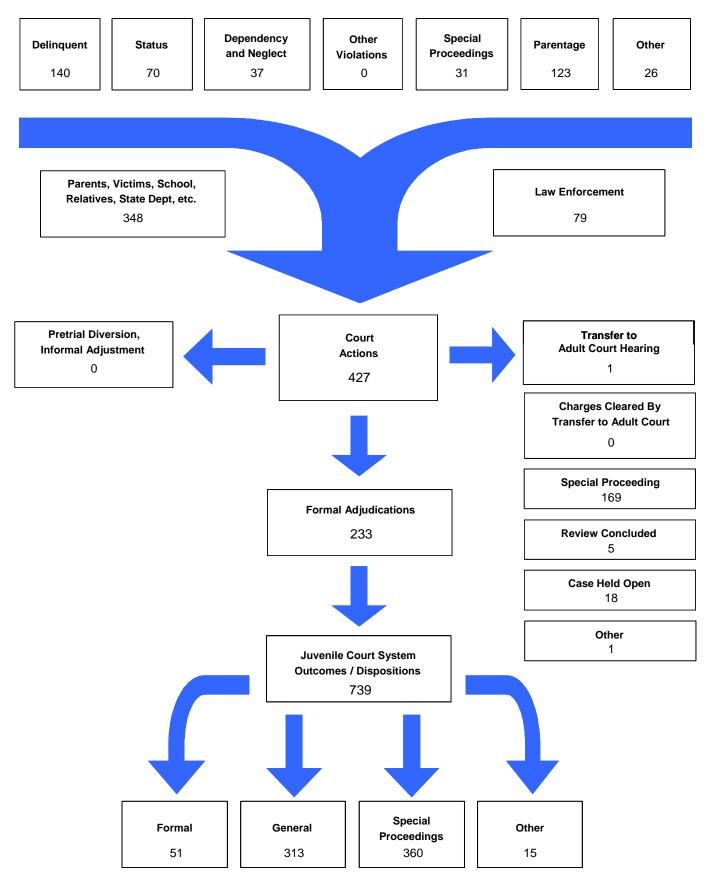
Juvenile Court Referral Process Chart – The Juvenile Court Referral Process Chart – Referrals by Type of Offense Chart – Referrals by Type of Offense Chart – Referrals by Type of Offense Children and Referral Courts by Race and Sax Table – Children with Delinquent Referrals by Race and Sax Table – Children with Delinquent Referrals by Race and Sax Table – Children with Dependency/Neglect/Abuse Allagations by Race and Sax Table – Children with Dependency/Neglect/Abuse Allagations by Race and Sax Table – Referrals Delinquent Referrals by Race and Sax Table – Referrals Delenquent Referrals by Race and Sax Table – Referrals Delenquent Referrals by Race and Sax Table – Referrals Delenquent Referrals by Race and Sax Table – Referrals Delenquent Referrals by Race and Sax Table – Referrals Delenquent Referrals by Race and Sax Table – Referrals Delenquent Referrals by Race and Sax Table – Children Referred by Race and Sax Table/Chart – Children Referred by Race and Sax Table – Referrals by Type of Offense, Age Group, Race and Sax Table/Chart – Children Referred by Race and Sax Table – Children Enrolled in School Table – Referrals by Type of Offense, Race and Sax Table – Children Enrolled in School Table – Children Enrol		Report Number
Chart - Delinquent, Dependent/Neglect/Abuse, and Status/Unruly Referrals 2 Chart - Referrals by Type of Offense 3 Chart - Referrals to Y Status/Unruly Offenses 4 Children and Referral Counts by Race and Sex 5 Table - Children with Dependency/Neglect/Abuse Allegations by Race and Sex 5 Table - Children with Dependency/Neglect/Abuse Allegations by Race and Sex 6 Table - Referrals Delinquent Referrals by Race and Sex 6 Table - Referrals Status/Unruly Referrals by Race and Sex 6 Table - Referrals Dependency/Neglect/Abuse Allegations by Race and Sex 6 Table - Referrals Status/Unruly Referrals by Race and Sex 6 Table/Chart - Children etferred by Age, Race and Sex 7 Table/Chart - Children of Hispanic Origin by Race and Sex 9 Table/Chart - Children of Hispanic Origin by Race and Sex 10 Table/Chart - Children of Hispanic Origin by Race and Sex 10 Table - Referrals by Type of Offense, Age Group, Race and Sex 10 Table - Chart - Living Arrangement at Time of Referral to Juvenile Court 13 Table - Chart - Children etferral by Race and Sex 13 Table - Chart - Envinde in School 13 Table - Children Torolled in School 1	Juvenile Court Referral Process	
Chart - Referrals by Type of Offense3Chart - Referrals for Status/Unruly Offenses4Children and Referral Counts by Race and Sex5Table - Children with Dependency/Neglect/Abuse Allegations by Race and Sex5Table - Children with Dependency/Neglect/Abuse Allegations by Race and Sex6Table - Referrals Status/Unruly Referrals by Race and Sex6Table - Referrals Status/Unruly Referrals by Race and Sex6Table - Referrals Status/Unruly Referrals by Race and Sex6Table - Referrals Dependency/Neglect/Abuse Allegations by Race and Sex6Table/Chart - Referrals by Age Group, Race and Sex7Table/Chart - Children Referred by Age, Race and Sex9Table/Chart - Children Referred by Age, Race and Sex9Table/Chart - Children of Hispanic Origin by Race and Sex9Table/Chart - Living Arrangement at Time of Referral10Table/Chart - Living Arrangement at Time of Referral to Juvenile Court11Uving Arrangement of the Children by Race and Sex13Table/Chart - Children Enrolled in School13Table/Chart - Living Arrangement at Time of Referral/Offense13Table/Chart - Children Enrolled in Special Education13Referral Reasons by Type of Offense, Race and Sex16Table - Referrals by Class and Type of Offense, Race and Sex16Table - Children Enrolled in Special Education13Referral Reasons by Sex and Class of Referral/Offense16Table - Top 4 Referral Reasons by Sex and Race17Table - Top 4 Referral Reasons by Sex, Race a	Chart – The Juvenile Court Referral Process	1
Chart – Referrals for Status/Unruly Offenses 4 Children and Referral Counts by Race and Sex 5 Table – Children with Deinquert Referrals by Race and Sex 5 Table – Children with Deindency/Neglect/Abuse Allegations by Race and Sex 6 Table – Children with Deindency/Neglect/Abuse Allegations by Race and Sex 6 Table – Children with Deindency/Neglect/Abuse Allegations by Race and Sex 6 Table – Children with Deindency/Neglect/Abuse Allegations by Race and Sex 6 Table/Chart – Referrals by Age Group, Race and Sex 6 Table/Chart – Children Referred by Age, Race and Sex 8 Table/Chart – Children Referred by Race and Sex 8 Table/Chart – Children Referred by Race and Sex 9 Table/Chart – Children of Hispanic Origin by Race and Sex 10 Table/Chart – Children of Hispanic Origin by Race and Sex 11 Table/Chart – Living Arrangement at Time of Referral by Lace and Sex 13 Table – Children Enrolled in Special Education 13 Table – Children Enrolled in Special Education 13 Table – Children Enrolled in Special Education 14 Table – Children Enrolled in Special Education 15 Referral Normal by Race and Sex 14	Chart – Delinquent, Dependent/Neglect/Abuse, and Status/Unruly Referrals	2
Children and Referral Counts by Race and Sex 5 Table - Children with Delinquent Referrals by Race and Sex 5 Table - Children with Dependency/Neglect/Abuse Allegations by Race and Sex 6 Table - Referrals Delinquent Referrals by Race and Sex 6 Table - Referrals Dependency/Neglect/Abuse Allegations by Race and Sex 6 Table - Referrals Dependency/Neglect/Abuse Allegations by Race and Sex 6 Table/Chart - Referrals by Race and Sex 7 Table/Chart - Children Referred by Age, Race and Sex 9 Table/Chart - Children Referred by Race and Sex 9 Table/Chart - Children of Hispanic Origin by Race and Sex 9 Table/Chart - Children of Offense, Age Group, Race and Sex 10 Table/Chart - Children of Offense, Age Group, Race and Sex 10 Table - Referrals by Type of Offense, Age Group, Race and Sex 10 Table - Children far Itime of Referral by Race and Sex 13 Table - Children Enrolled in School	Chart – Referrals by Type of Offense	3
Table - Children with Delinquent Referrals by Race and Sex5Table - Children with Status/Unruly Referrals by Race and Sex5Table - Children with Dependency/Neglect/Abuse Allegations by Race and Sex6Table - Referrals Delinquent Referrals by Race and Sex6Table - Referrals Dependency/Neglect/Abuse Allegations by Race and Sex6Table - Referrals Dependency/Neglect/Abuse Allegations by Race and Sex6Table/Chart - Children Referred by Age, Race and Sex7Table/Chart - Children Referred by Age ace and Sex9Table/Chart - Children Referred by Race and Sex9Table/Chart - Children Referred by Race and Sex10Table/Chart - Children Referred by Race and Sex12School Status of Individual Children at Time of Referral by Lace and Sex13Table - Children Enrolled in School13Table - Children Enrolled in School13Table - Children Enrolled in Special Education16Referral Reasons by Type of Offense Race and Sex16Table - Referrals by Race and Sex16Table - Referrals by Race and Sex16Table - Children Enrolled in School13Table - Children Enrolled in Special Education16Referral Reasons by Type of Offense Race and Sex16Table - Referrals by Lace and Sex16Tab	Chart – Referrals for Status/Unruly Offenses	4
Table - Children with Status/Unruly Referrals by Race and Sex5Table - Children with Dependency/Neglect/Abuse Allegations by Race and Sex6Table - Referrals Delinquent Referrals by Race and Sex6Table - Referrals Status/Unruly Referrals by Race and Sex6Table - Referrals Status/Unruly Referrals by Race and Sex6Table/Chart - Referrals Dependency/Neglect/Abuse Allegations by Race and Sex6Table/Chart - Children Referred by Age, Race and Sex7Table/Chart - Children Referred by Race and Sex8Table/Chart - Children Referred by Race and Sex9Table/Chart - Children of Hispanic Origin by Race and Sex10Table/Chart - Children of Hispanic Origin by Race and Sex11Living Arrangement of the Child at Time of Referral to Juvenile Court12School Status of Individual Children at Time of Referral to Juvenile Court13Table - Children Enrolled in School13Table - Children Enrolled in School13Table - Children Enrolled in School13Table - Referrals by Type of Offense, Race and Sex14Table - Children Enrolled in School13Table - Referrals by Type of Offense, Race and Sex14Table - Children Enrolled in School13Table - Referrals by Type of Offense, Race and Sex16Table - Referral Reasons by Type of Offense, Race and Sex16Table - Referral Reasons by Sex, Race and Sex16Table - Top 4 Referral Reasons by Sex, Race and Sex19Table - Source of Referrals by Race and Sex20Table - Sou	Children and Referral Counts by Race and Sex	
Table - Children with Dependency/Neglect/Abuse Allegations by Race and Sex5Table - Referrals Delinquent Referrals by Race and Sex6Table - Referrals Dependency/Neglect/Abuse Allegations by Race and Sex6Table/Chart - Referrals by Age Group, Race and Sex7Table/Chart - Children Referred by Age, Race and Sex8Table/Chart - Children Referred by Race and Sex8Table/Chart - Children Referred by Race and Sex9Table/Chart - Children Referred by Race and Sex9Table/Chart - Children Referred by Race and Sex9Table/Chart - Children Referred by Race and Sex10Living Arrangement of the Child at Time of Referral12School Status of Individual Children at Time of Referral by Race and Sex13Table - Children Enrolled in School13Table - Referral Reasons by Type of Offense, Race and Sex14Table - Referral Reasons by Type of Offense, Race and Sex16Table - Children Enrolled in School16Table - Referral Reasons by Sex, Race and Sex19Table - Referral Reasons by Sex, Race and Sex19Table - Source of Referrals by Race and Sex19Table - Source of Referrals by Race and Sex19Table - Source of Referrals by Race and Sex20Table - Source of Referrals by Sex and Race19Table - Source of Referrals by Race and S	Table – Children with Delinquent Referrals by Race and Sex	5
Table - Referrals Delinquent Referrals by Race and Sex6Table - Referrals Status/Unruly Referrals by Race and Sex6Table - Referrals Dependency/Neglect/Abuse Allegations by Race and Sex6Table/Chart - Referrals by Age Group, Race and Sex7Table/Chart - Children Referred by Age, Race and Sex8Table/Chart - Children Referred by Age, Race and Sex9Table/Chart - Children Referred by Race and Sex9Table/Chart - Children Referred by Race and Sex10Table/Chart - Children Referred by Race and Sex10Table/Chart - Children Referred by Race and Sex11Living Arrangement of the Child at Time of Referral12School Status of Individual Children by Race and Sex13Table - Last Grade Completed by Children by Race and Sex13Table - Children Enrolled in School13Table - Children Enrolled in School14Table - Children Enrolled in School15Referral Information by Race, Sex and Class of Referral/Offense16Table - Children Enrolled in Special Education18Referral Reasons by Type of Offense, Race and Sex16Table - Children Enrolled in Special Education18Referral Reasons by Type of Offense, Race and Sex16Table - Children Referral Sex Class and Type of Offense, Race and Sex16Table - Top 4 Referral Reasons by Sex and Race17Table - Top 4 Referral	Table – Children with Status/Unruly Referrals by Race and Sex	5
Table - Referrals Status/Unuly Referrals by Race and Sex6Table - Referrals Dependency/Neglect/Abuse Allegations by Race and Sex6Table/Chart - Referrals by Age Group, Race and Sex7Table/Chart - Children Referred by Age, Race and Sex9Table/Chart - Children Referred by Race and Sex9Table/Chart - Children Referred by Race and Sex9Table/Chart - Children of Hispanic Origin by Race and Sex10Table/Chart - Children of Hispanic Origin by Race and Sex11Living Arrangement of the Child at Time of Referral12School Status of Individual Children at Time of Referral to Juvenile Court13Table - Children Enrolled in School13Table - Children Enrolled in School13Table - Children Enrolled in School13Table - Children Enrolled in Special Education13Referral Information by Race, Sex and Class of Referral/Offense14Table - Referral so y Class and Type of Offense, Race and Sex16Table - Referral Reasons by Type, Race and Sex16Table - Referral Reasons by Type, Race and Sex16Table - Referral Reasons by Sex, Race and Sex16Table - Source of Referral Reasons by Sex, Race and Sex19Table - Source of Referral Reasons by Source, Race and Sex19Table - Source of Referral Reasons by Source, Race and Sex10Table - Source of Referral Reasons by Source, Race and Sex12Table - Source of Referral Reasons by Source, Race and Sex12Table - Source of Referral Sons Charges12Table - Sour	Table – Children with Dependency/Neglect/Abuse Allegations by Race and Sex	5
Table - Referrals Dependency/Neglect/Abuse Allegations by Race and Sex6Table/Chart - Referrals by Age Group, Race and Sex7Table/Chart - Children Referred by Age, Race and Sex8Table/Chart - Children Referred by Race and Sex9Table/Chart - Children Referred by Race and Sex10Table/Chart - Children Referred by Race and Sex11Living Arrangement of the Child at Time of Referral12School Status of Individual Children at Time of Referral to Juvenile Court13Table - Last Grade Completed by Children by Race and Sex13Table - Children Enrolled in School13Table - Children Enrolled in School13Table - Children Strade Completed by Children by Race and Sex14Table - Children Enrolled in School13Table - Children Enrolled in School13Table - Children Enrolled in Special Education13Referral Reasons by Type, Race and Sex14Table - Referrals by Class and Type of Offense by Race and Sex14Table - Referral Reasons by Type, Race and Sex15Referral Reasons by Type, Race and Sex16Table - Top 4 Referral Reasons by Sex, Race and Sex16Table - Top 4 Referral Reasons by Sex and Race17Table - Source of Referrals by Race and Sex19Table - Source of Referrals by Race and Sex19Table - Source of Referral Reasons by Source, Race and Sex20Table - Source of Referrals by Type of Offense, Race and Sex21Table - Source of Referrals by Type of Offense, Race and Sex21 <t< td=""><td>Table – Referrals Delinquent Referrals by Race and Sex</td><td>6</td></t<>	Table – Referrals Delinquent Referrals by Race and Sex	6
Table/Chart - Referrals by Age Group, Race and Sex7Table/Chart - Children Referred by Age, Race and Sex8Table/Chart - Children Referred by Race and Sex9Table/Chart - Children Referred by Race and Sex10Table - Referrals by Type of Offense, Age Group, Race and Sex11Living Arrangement of the Child at Time of Referral by Race and Sex12School Status of Individual Children at Time of Referral by Race and Sex13Table - Children Enrolled in School13Table - Children Enrolled in School13Table - Children Enrolled in Special Education13Referral Information by Race, Sex and Class of Referral/Offense14Table - Referrals by Class and Type of Offense, Race and Sex16Table - Referral Reasons by Type of Offense, Race and Sex16Table - Referral Reasons by Sex, Race and Sex16Table - Top 4 Referral Reasons by Sex, Race and Sex19Table - Top 4 Referral Reasons by Sex, Race and Sex19Table - Source of Referrals by Race and Sex19Table - Source of Referral Reasons by Sex, Race and Sex19Table - Source of Referral Reasons by Sex, Race and Sex20Table - Source of Referral Reasons by Sex, Race and Sex21Children Referral Reasons by Sex, Race and Sex20Table - Top 4 Referral Reasons by Sex, Race and Sex20Table - Source of Referrals by Race and Sex20Table - Source of Referrals by Tree of Offense, Race and Sex21Table - Source of Referrals by Tree of Offense, Race and Sex22T	Table – Referrals Status/Unruly Referrals by Race and Sex	6
Table/Chart - Children Referred by Age, Race and Sex8Table/Chart - Children Referred by Race and Sex9Table/Chart - Children of Hispanic Origin by Race and Sex10Table - Referrals by Type of Offense, Age Group, Race and Sex11Living Arrangement of the Child at Time of Referral12Table/Chart - Living Arrangement at Time of Referral by Race and Sex12School Status of Individual Children at Time of Referral to Juvenile Court13Table - Children Enrolled in School13Table - Children Enrolled in Special Education13Referral Information by Race, Sex and Class of Referral/Offense14Table - Referrals by Class and Type of Offense by Race and Sex16Table - Referral Reasons by Type, Race and Sex16Table - Top 4 Referral Reasons by Sex, Race and Sex16Table - Top 4 Referral Reasons by Sex, Race and Sex19Table - Source of Referrals by Race and Sex19Table - Source of Referral Reasons by Source, Race and Sex20Table - Source of Referral Reasons by Source, Race and Sex21Children Referred for Unlawful Carrying/Possession of a Weapon by Age, Race and Sex22Table/Chart - Children Referred for Carrying Weapons on School Property23Intable - Children Referred for Carrying Weapons on School Property23Intable - Referral Neferreal Ferral by Race and Sex22Table - Source of Referral So Tarpe for Carrying Weapons on School Property23Intable - Children Referreal for Carrying Weapons on School Property23Intable - Sind Kost Referra	Table – Referrals Dependency/Neglect/Abuse Allegations by Race and Sex	6
Table/Chart - Children Referred by Race and Sex9Table/Chart - Children of Hispanic Origin by Race and Sex10Table - Referrals by Type of Offense, Age Group, Race and Sex11Living Arrangement of the Child at Time of Referral12School Status of Individual Children at Time of Referral by Race and Sex13Table - Last Grade Completed by Children by Race and Sex13Table - Children Enrolled in School13Table - Children Enrolled in School13Referral Information by Race, Sex and Class of Referral/Offense14Table - Referrals by Type of Offense by Race and Sex15Referral Reasons by Type, Race and Sex16Table - Children Enrolled in School13Table - Children Enrolled in Special Education13Referral Information by Race, Sex and Class of Referral/Offense14Table - Children Enrolled in Special Education15Referral Reasons by Type, Race and Sex16Table - Children Enrolled in Special Education16Table - Children Enrolled in Special Education17Table - Children Referral Reasons by Syse, Race and Sex16Table - Children Referral Reasons by Syse, Race and Sex16Table - Top 4 Referral Reasons by Syse, Race and Sex19Table - Source of Referrals by Race and Sex20Table - Source of Referrals by Type of Offense, Race and Sex20Table - Source of Referrals by Type of Offense, Race and Sex20Table - Source of Referrals by Type of Offense, Race and Sex20Table - Source of Referrals by Typ	Table/Chart – Referrals by Age Group, Race and Sex	7
Table/Chart - Children of Hispanic Origin by Race and Sex10Table - Referrals by Type of Offense, Age Group, Race and Sex11Living Arrangement of the Child at Time of Referral12Table/Chart - Living Arrangement at Time of Referral by Race and Sex12School Status of Individual Children at Time of Referral to Juvenile Court13Table - Last Grade Completed by Children by Race and Sex13Table - Children Enrolled in School13Table - Children Enrolled in Special Education13Referral Information by Race, Sex and Class of Referral/Offense14Table - Referrals by Class and Type of Offense by Race and Sex16Rable - Referral Reasons by Type, Race and Sex16Table - Corp 4 Referral Reasons by Sex and Race17Table - Top 4 Referral Reasons by Sex, Race and Sex18Source of Referrals to the Juvenile Court19Table - Source of Referrals by Race and Sex19Table - Source of Referrals Nace and Sex19Table - Source of Referrals Nace and Sex20Table - Source of Referrals Nace and Sex20Table - Source of Referrals Nace and Sex20Table - Source of Referrals Nace and Sex21Table - Source of Referrals Nace and Sex21Table - Source of Referrals Nace and Sex21Table - Source of Referrals Nace and Sex22Table - Source of Referrals Nace and Sex23Table - Source of Referrals Nace and Sex23Table - Source of Referral Reasons Nace and Sex23Table - Source of Referrals	Table/Chart – Children Referred by Age, Race and Sex	8
Table - Referrals by Type of Offense, Age Group, Race and Sex11Living Arrangement of the Child at Time of Referral12Table/Chart - Living Arrangement at Time of Referral by Race and Sex12School Status of Individual Children at Time of Referral to Juvenile Court13Table - Last Grade Completed by Children by Race and Sex13Table - Children Enrolled in School13Table - Children Enrolled in Special Education13Referral Information by Race, Sex and Class of Referral/Offense14Table - Referrals by Class and Type of Offense by Race and Sex15Referral Reasons by Type, Race and Sex16Table - Referral Reasons by Type of Offense, Race and Sex16Table - Top 4 Referral Reasons by Sex, Race and Type of Offense18Source of Referrals to the Juvenile Court19Table - Source of Referral Reasons by Source, Race and Sex20Table - Source of Referrals by Type of Offense, Race and Sex20Table - Source of Referrals to the Juvenile Court21Children Referral Reasons by Type of Offense, Race and Sex20Table - Source of Referrals to the Juvenile Court21Table - Source of Referrals to the Juvenile Court21Children Referral Reasons by Type of Offense, Race and Sex20Table - Source of Referrals by Trequent Referral Reasons by Source, Race and Sex21Table - Source of Referrals to the Juvenile Court21Table - Source of Referrals by Type of Offense, Race and Sex22Table - Source of Referrals by Type of Offense, Race and Sex22 </td <td>Table/Chart – Children Referred by Race and Sex</td> <td>9</td>	Table/Chart – Children Referred by Race and Sex	9
Living Arrangement of the Child at Time of Referral Table/Chart – Living Arrangement at Time of Referral by Race and Sex 12 School Status of Individual Children at Time of Referral to Juvenile Court Table – Last Grade Completed by Children by Race and Sex 13 Table – Children Enrolled in School 13 Table – Children Enrolled in Special Education 13 Referral Information by Race, Sex and Class of Referral/Offense Table/Chart – Class of Referrals by Race and Sex 14 Table – Referrals by Class and Type of Offense by Race and Sex 15 Referral Reasons by Type, Race and Sex 16 Table – Referral Reasons by Type of Offense, Race and Sex 16 Table – Referral Reasons by Sex, and Race 177 Table – Top 4 Referral Reasons by Sex, Race and Sex 16 Table – Top 4 Referral Reasons by Sex, Race and Type of Offense 178 Table – Source of Referrals to the Juvenile Court 178 Table – Source of Referrals by Race and Sex 19 Table – Source of Referrals by Race and Sex 19 Table – Source of Referrals by Race and Sex 19 Table – Source of Referrals by Race and Sex 20 Table – Source of Referrals to the Juvenile Court 20 Table – Source of Referrals to the Juvenile Court 20 Table – Source of Referrals by Type of Offense, Race and Sex 20 Table – Source of Referrals by Type of Offense, Race and Sex 20 Table – Source of Referrals by Type of Offense, Race and Sex 20 Table – Source of Referrals by Type of Offense, Race and Sex 20 Table – Source of Referrals by Type of Offense, Race and Sex 20 Table – Source of Referrals by Type of Offense, Race and Sex 20 Table – Source of Referrals for Unlawful Carrying/Possession of a Weapon by Age, Race and Sex 22 Table/Chart – Children Referred for Carrying Weapons on School Property 23 Intake Actions at Referral Table/Chart – Intake Actions at Referral by Race and Sex 24	Table/Chart – Children of Hispanic Origin by Race and Sex	10
Table/Chart - Living Arrangement at Time of Referral by Race and Sex12School Status of Individual Children at Time of Referral to Juvenile Court13Table - Last Grade Completed by Children by Race and Sex13Table - Children Enrolled in School13Table - Children Enrolled in Special Education13Referral Information by Race, Sex and Class of Referral/Offense14Table - Referrals by Class and Type of Offense by Race and Sex14Table - Referral Reasons by Type, Race and Sex15Referral Reasons by Type, Race and Sex16Table - Top 4 Referral Reasons by Sex, Race and Sex16Table - Top 4 Referral Reasons by Sex, Race and Type of Offense18Source of Referrals to the Juvenile Court19Table - Source of Referrals by Race and Sex19Table - Source of Referrals by Type of Offense, Race and Sex20Table - Source of Referrals by Type of Offense, Race and Sex20Table - Source of Referrals by Race and Sex21Children Referred with Weapons Charges21Table/Chart - Children Referred for Unlawful Carrying/Possession of a Weapon by Age, Race and Sex22Table/Chart - Children Referred for Carrying Weapons on School Property23Intake Actions at Referral24	Table – Referrals by Type of Offense, Age Group, Race and Sex	11
School Status of Individual Children at Time of Referral to Juvenile Court 13 Table - Last Grade Completed by Children by Race and Sex 13 Table - Children Enrolled in School 13 Table - Children Enrolled in Special Education 13 Referral Information by Race, Sex and Class of Referral/Offense 14 Table - Referrals by Class and Type of Offense by Race and Sex 15 Referral Reasons by Type, Race and Sex 15 Table - Referral Reasons by Type of Offense, Race and Sex 16 Table - Top 4 Referral Reasons by Sex and Race 17 Table - Top 4 Referral Reasons by Sex, Race and Type of Offense 18 Source of Referrals to the Juvenile Court 13 Table - Source of Referrals by Race and Sex 19 Table - Source of Referrals by Race and Sex 19 Table - Source of Referrals by Type of Offense, Race and Sex 20 Table - Source of Referrals by Race and Sex 21 Children Referred with Weapons Charges 21 Table/Chart - Children Referred for Unlawful Carrying/Possession of a Weapon by Age, Race and Sex 22 Table/Chart - Children Referred for Carrying Weapons on School Property 23 Intake Actions at Referral 24	Living Arrangement of the Child at Time of Referral	
Table - Last Grade Completed by Children by Race and Sex13Table - Children Enrolled in School13Table - Children Enrolled in Special Education13Referral Information by Race, Sex and Class of Referral/Offense14Table/Chart - Class of Referrals by Race and Sex14Table - Referrals by Class and Type of Offense by Race and Sex15Referral Reasons by Type, Race and Sex16Table - Referral Reasons by Type of Offense, Race and Sex17Table - Top 4 Referral Reasons by Sex and Race17Table - Top 4 Referral Reasons by Sex, Race and Type of Offense18Source of Referrals to the Juvenile Court19Table - Source of Referrals by Race and Sex19Table - Source of Referrals by Race and Sex20Table - Source of Referrals by Type of Offense, Race and Sex21Children Referred Referral Reasons by Source, Race and Sex22Table - Source of Referrals by Race and Sex21Table - Source of Referrals by Type of Offense, Race and Sex21Table - Source of Referrals by Type of Offense, Race and Sex21Table - Source of Referrals by Type of Offense, Race and Sex21Table/Chart - Children Referred for Unlawful Carrying/Possession of a Weapon by Age, Race and Sex22Table/Chart - Children Referred for Carrying Weapons on School Property23Intake Actions at Referral24	Table/Chart – Living Arrangement at Time of Referral by Race and Sex	12
Table - Children Enrolled in School13Table - Children Enrolled in Special Education13Referral Information by Race, Sex and Class of Referral/Offense14Table/Chart - Class of Referrals by Race and Sex14Table - Referrals by Class and Type of Offense by Race and Sex15Referral Reasons by Type, Race and Sex16Table - Referral Reasons by Type of Offense, Race and Sex16Table - Top 4 Referral Reasons by Sex, and Race17Table - Top 4 Referral Reasons by Sex, Race and Type of Offense18Source of Referrals to the Juvenile Court19Table - Source of Referrals by Race and Sex20Table - Source of Referrals by Type of Offense, Race and Sex20Table - Source of Referrals by Type of Offense, Race and Sex20Table - Source of Referrals by Pace and Sex21Children Referred with Weapons Charges21Table/Chart - Children Referred for Unlawful Carrying/Possession of a Weapon by Age, Race and Sex22Table/Chart - Children Referred for Carrying Weapons on School Property23Intake Actions at Referral24	School Status of Individual Children at Time of Referral to Juvenile Court	
Table - Children Enrolled in Special Education13Referral Information by Race, Sex and Class of Referral/Offense14Table/Chart - Class of Referrals by Race and Sex14Table - Referrals by Class and Type of Offense by Race and Sex15Referral Reasons by Type, Race and Sex16Table - Referral Reasons by Type of Offense, Race and Sex16Table - Top 4 Referral Reasons by Sex and Race17Table - Top 4 Referral Reasons by Sex, Race and Type of Offense18Source of Referrals to the Juvenile Court13Table - Source of Referrals by Race and Sex19Table - Source of Referrals by Type of Offense, Race and Sex20Table - Source of Referrals by Type of Offense, Race and Sex20Table - Source of Referrals by Pace and Sex20Table - Source of Referrals by Type of Offense, Race and Sex20Table - Source of Referrals by Type of Offense, Race and Sex20Table - Source of Referrals by Type of Offense, Race and Sex20Table - Source of Referrals by Type of Offense, Race and Sex20Table - Source of Referrals by Type of Offense, Race and Sex20Table - Children Referred for Unlawful Carrying/Possession of a Weapon by Age, Race and Sex22Table/Chart - Children Referred for Carrying Weapons on School Property23Intake Actions at Referral24	Table – Last Grade Completed by Children by Race and Sex	13
Referral Information by Race, Sex and Class of Referral/Offense14Table/Chart - Class of Referrals by Race and Sex14Table - Referrals by Class and Type of Offense by Race and Sex15Referral Reasons by Type, Race and Sex16Table - Referral Reasons by Type of Offense, Race and Sex16Table - Top 4 Referral Reasons by Sex and Race17Table - Top 4 Referral Reasons by Sex, Race and Type of Offense18Source of Referrals to the Juvenile Court18Table - Source of Referrals by Race and Sex19Table - Source of Referrals by Race and Sex20Table - Source of Referrals by Type of Offense, Race and Sex20Table - Source of Referrals by Type of Offense, Race and Sex20Table - Source of Referrals by Tope of Offense, Race and Sex20Table - Source of Referrals by Tope of Offense, Race and Sex20Table - Source of Referrals by Tope of Offense, Race and Sex20Table - Source of Referrals by Tope of Offense, Race and Sex20Table - Source of Referrals by Tope of Offense, Race and Sex20Table - Source of Referrals by Tope of Offense, Race and Sex21Children Referred with Weapons Charges22Table/Chart - Children Referred for Unlawful Carrying/Possession of a Weapon by Age, Race and Sex22Table/Chart - Children Referred for Carrying Weapons on School Property23Intake Actions at Referral24	Table – Children Enrolled in School	13
Table/Chart - Class of Referrals by Race and Sex14Table - Referrals by Class and Type of Offense by Race and Sex15Referral Reasons by Type, Race and Sex16Table - Referral Reasons by Type of Offense, Race and Sex16Table - Top 4 Referral Reasons by Sex and Race17Table - Top 4 Referral Reasons by Sex, Race and Type of Offense18Source of Referrals to the Juvenile Court19Table - Source of Referrals by Race and Sex19Table - Source of Referrals by Race and Sex20Table - Source of Referrals by Type of Offense, Race and Sex20Table - Source of Referrals by Type of Offense, Race and Sex20Table - Source of Referrals by Race and Sex21Children Referred with Weapons Charges21Table/Chart - Children Referred for Unlawful Carrying/Possession of a Weapon by Age, Race and Sex22Table/Chart - Children Referred for Carrying Weapons on School Property23Intake Actions at Referral24	Table – Children Enrolled in Special Education	13
Table - Referrals by Class and Type of Offense by Race and Sex15Referral Reasons by Type, Race and Sex16Table - Referral Reasons by Type of Offense, Race and Sex16Table - Top 4 Referral Reasons by Sex and Race17Table - Top 4 Referral Reasons by Sex, Race and Type of Offense18Source of Referrals to the Juvenile Court19Table - Source of Referrals by Race and Sex19Table - Source of Referrals by Race and Sex20Table - Source of Referrals by Type of Offense, Race and Sex21Children Referred with Weapons Charges21Table/Chart - Children Referred for Unlawful Carrying/Possession of a Weapon by Age, Race and Sex22Table/Chart - Children Referred for Carrying Weapons on School Property23Intake Actions at Referral24	Referral Information by Race, Sex and Class of Referral/Offense	
Table - Referrals by Class and Type of Offense by Race and Sex15Referral Reasons by Type, Race and Sex16Table - Referral Reasons by Type of Offense, Race and Sex16Table - Top 4 Referral Reasons by Sex and Race17Table - Top 4 Referral Reasons by Sex, Race and Type of Offense18Source of Referrals to the Juvenile Court19Table - Source of Referrals by Race and Sex19Table - Source of Referrals by Race and Sex20Table - Source of Referrals by Type of Offense, Race and Sex21Children Referred with Weapons Charges21Table/Chart - Children Referred for Unlawful Carrying/Possession of a Weapon by Age, Race and Sex22Table/Chart - Children Referred for Carrying Weapons on School Property23Intake Actions at Referral24	Table/Chart – Class of Referrals by Race and Sex	14
Table - Referral Reasons by Type of Offense, Race and Sex16Table - Top 4 Referral Reasons by Sex and Race17Table - Top 4 Referral Reasons by Sex, Race and Type of Offense18Source of Referrals to the Juvenile Court19Table - Source of Referrals by Race and Sex19Table - Six Most Frequent Referral Reasons by Source, Race and Sex20Table - Source of Referrals by Type of Offense, Race and Sex21Children Referred with Weapons Charges21Table/Chart - Children Referred for Unlawful Carrying/Possession of a Weapon by Age, Race and Sex22Table/Chart - Children Referred for Carrying Weapons on School Property23Intake Actions at Referral24	Table - Referrals by Class and Type of Offense by Race and Sex	15
Table – Top 4 Referral Reasons by Sex and Race17Table – Top 4 Referral Reasons by Sex, Race and Type of Offense18Source of Referrals to the Juvenile Court19Table – Source of Referrals by Race and Sex19Table – Six Most Frequent Referral Reasons by Source, Race and Sex20Table – Source of Referrals by Type of Offense, Race and Sex21Children Referred with Weapons Charges21Table/Chart – Children Referred for Unlawful Carrying/Possession of a Weapon by Age, Race and Sex22Table/Chart – Children Referred for Carrying Weapons on School Property23Intake Actions at Referral24	Referral Reasons by Type, Race and Sex	
Table – Top 4 Referral Reasons by Sex and Race17Table – Top 4 Referral Reasons by Sex, Race and Type of Offense18Source of Referrals to the Juvenile Court19Table – Source of Referrals by Race and Sex19Table – Six Most Frequent Referral Reasons by Source, Race and Sex20Table – Source of Referrals by Type of Offense, Race and Sex21Children Referred with Weapons Charges21Table/Chart – Children Referred for Unlawful Carrying/Possession of a Weapon by Age, Race and Sex22Table/Chart – Children Referred for Carrying Weapons on School Property23Intake Actions at Referral24	Table – Referral Reasons by Type of Offense, Race and Sex	16
Table – Top 4 Referral Reasons by Sex, Race and Type of Offense18Source of Referrals to the Juvenile Court19Table – Source of Referrals by Race and Sex19Table – Six Most Frequent Referral Reasons by Source, Race and Sex20Table – Source of Referrals by Type of Offense, Race and Sex21Children Referred with Weapons Charges21Table/Chart – Children Referred for Unlawful Carrying/Possession of a Weapon by Age, Race and Sex22Table/Chart – Children Referred for Carrying Weapons on School Property23Intake Actions at Referral24		17
Table – Source of Referrals by Race and Sex19Table – Six Most Frequent Referral Reasons by Source, Race and Sex20Table – Source of Referrals by Type of Offense, Race and Sex21Children Referred with Weapons ChargesTable/Chart – Children Referred for Unlawful Carrying/Possession of a Weapon by Age, Race and Sex22Table/Chart – Children Referred for Carrying Weapons on School Property23Intake Actions at ReferralTable/Chart – Intake Actions at Referral by Race and Sex24		18
Table – Six Most Frequent Referral Reasons by Source, Race and Sex20Table – Source of Referrals by Type of Offense, Race and Sex21Children Referred with Weapons Charges21Table/Chart – Children Referred for Unlawful Carrying/Possession of a Weapon by Age, Race and Sex22Table/Chart – Children Referred for Carrying Weapons on School Property23Intake Actions at Referral24	Source of Referrals to the Juvenile Court	
Table – Six Most Frequent Referral Reasons by Source, Race and Sex20Table – Source of Referrals by Type of Offense, Race and Sex21Children Referred with Weapons Charges21Table/Chart – Children Referred for Unlawful Carrying/Possession of a Weapon by Age, Race and Sex22Table/Chart – Children Referred for Carrying Weapons on School Property23Intake Actions at Referral24	Table – Source of Referrals by Race and Sex	19
Table – Source of Referrals by Type of Offense, Race and Sex21Children Referred with Weapons Charges22Table/Chart – Children Referred for Unlawful Carrying/Possession of a Weapon by Age, Race and Sex22Table/Chart – Children Referred for Carrying Weapons on School Property23Intake Actions at Referral24	-	20
Children Referred with Weapons Charges Table/Chart – Children Referred for Unlawful Carrying/Possession of a Weapon by Age, Race and Sex 22 Table/Chart – Children Referred for Carrying Weapons on School Property 23 Intake Actions at Referral 24		21
Table/Chart – Children Referred for Unlawful Carrying/Possession of a Weapon by Age, Race and Sex22Table/Chart – Children Referred for Carrying Weapons on School Property23Intake Actions at Referral24		
Table/Chart – Children Referred for Carrying Weapons on School Property23Intake Actions at Referral23Table/Chart – Intake Actions at Referral by Race and Sex24		22
Intake Actions at Referral Table/Chart – Intake Actions at Referral by Race and Sex 24		23
Table/Chart – Intake Actions at Referral by Race and Sex 24		
		24
	Table/Chart – Intake Actions of Referrals by Class of Offense, Race and Sex	25

TABLE OF CONTENTS

Report Numbers Listed Below are shown at the Bottom of each Report, followed by the Report Page Number


	Report Number
Detention Statistics at Referral	
Table – Detention Statistics at Referral by Individual Child by Race and Sex	26
Table – Detention Statistics at Referral by Individual Case	26
Table – Placement After Secure Detention Hearing by Individual Child by Race and Sex	27
Table – Placement After Secure Detention Hearing by Individual Case	27
Dispositional Procedures	
Table – Procedures used to Dispose or Adjust All Referrals	28
Table – Referrals Disposed by Formal Adjudicatory Proceedings	28
Table – Referrals Disposed by Other Actions	28
Formal and Informal Actions	
Table/Chart – Formal and Informal Actions by Race and Sex	29
Table – Formal and Informal Actions by Type of Offense, Race and Sex	30
Table – Formal and Informal Actions by Class of Referral, Race and Sex	31
Children Transferred to Adult Court	
Table/Chart – Children Transferred to Adult Court by Age, Race and Sex	32
Outcomes by Type of Disposition	
Table – Outcomes by Type of Disposition, Race and Sex	33
Juvenile Court Referrals Disposed County-Wide Based on Number of Referrals	
Table/Chart – Breakdown of Referrals by Court Personnel Executing the Action	34

The Juvenile Court Referral Process for CY 2008



Report Number 1 - 1

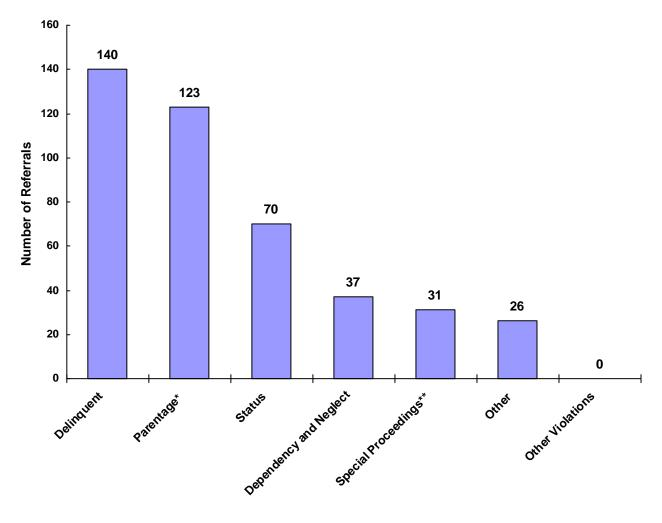
Delinquent, Dependent/Neglect/Abuse, and Status/Unruly Referrals for CY 2008



Total number of individual children for ALL referrals disposed by juvenile courts during CY 2008 equals 314

Children can have referrals in multiple categories. The drawing above shows that in the year 2008 there were 128 referrals to Hickman County Juvenile Court for children with only delinquent offenses, 59 for those with only status/unruly behavior, and 32 for children with neglect, dependent or abuse referrals during the calendar year. There were 8 referrals for children that had a delinquent AND a status/unruly referral. There were 2 referrals for children with both delinquent behavior AND a neglect, dependent or abuse allegation. There were 1 referrals for children that had both a status/unruly referral AND a neglect, dependent or abuse allegation. Also, there were 2 referrals for children that had a delinquent referral, a status/unruly referral AND a neglect, dependent or abuse allegation.

Referrals by Type of Offense in CY 2008



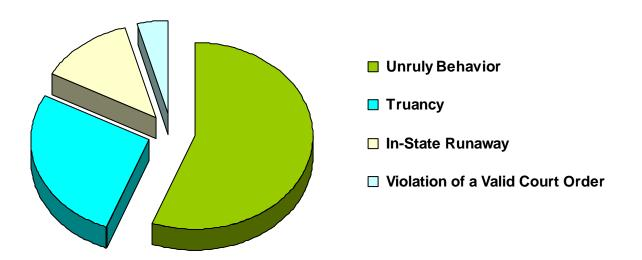
Total Referrals = 427

* Parentage includes: Custody, Visitation, Paternity/Legitimation and Child Support **Special Proceedings include: Judicial Review, Administrative Review, Foster Care Review, Request for Medical Treatment and Consent to Marry

Information from the Juvenile Court represents a total of 314 children and 383 cases that were reported to the TCJFCJ.

A Status offense is an offense committed by a child that if committed by an adult, would not be considered an offense or unlawful act. An example of this is smoking when not legally an adult.





Referral Reason	Count	Percent
Unruly Behavior	39	55.71%
Truancy	19	27.14%
In-State Runaway	9	12.86%
Violation of a Valid Court Order	3	4.29%
Violation of Curfew	0	0.00%
Possession of Tobacco Products	0	0.00%
Out-of-State Runaway	0	0.00%
Total	70	

Children* with Delinquent Referrals by Race and Sex for CY 2008

	White	African American	Native American	Asian	Mixed Race	Unknown Race	Total
Male	69	1	0	0	0	0	70
Female	20	3	0	0	1	0	24
Unknown Sex	0	0	0	0	0	0	
Totals	89	4	0	0	1	0	94

Children* with Status/Unruly Referrals by Race and Sex for CY 2008

	White	African American	Native American	Asian	Mixed Race	Unknown Race	Total
Male	39	2	0	0	0	0	41
Female	23	1	0	0	0	0	24
Unknown Sex	0	0	0	0	0	0	
Totals	62	3	0	0	0	0	65

Children* with Dependency/Neglect/Abuse Allegations by Race and Sex for CY 2008

	White	African American	Native American	Asian	Mixed Race	Unknown Race	Total
Male	14	1	0	0	0	0	15
Female	16	1	0	0	0	0	17
Unknown Sex	0	0	0	0	0	0	
Totals	30	2	0	0	0	0	32

* A child may be counted in more than one category

Delinquent Referrals by Race and Sex for CY 2008

	White	African American	Native American	Asian	Mixed Race	Unknown Race	Total
Male	106	2	0	0	0	0	108
Female	28	3	0	0	1	0	32
Unknown Sex	0	0	0	0	0	0	0
Totals	134	5	0	0	1	0	140

Status/Unruly Referrals by Race and Sex for CY 2008

	White	African American	Native American	Asian	Mixed Race	Unknown Race	Total
Male	42	2	0	0	0	0	44
Female	25	1	0	0	0	0	26
Unknown Sex	0	0	0	0	0	0	0
Totals	67	3	0	0	0	0	70

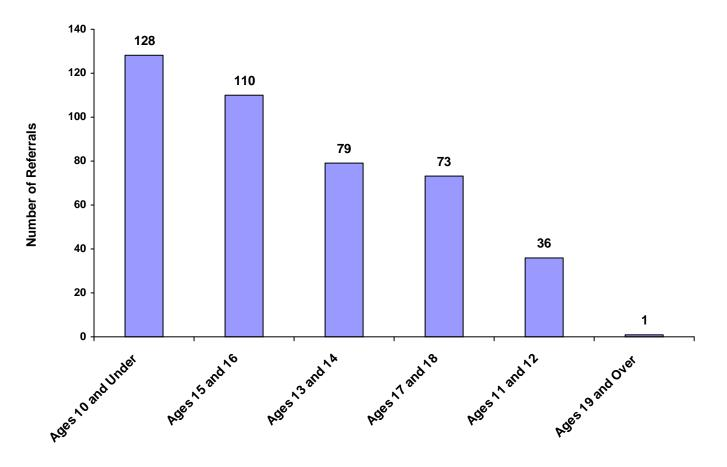
Dependency/Neglect/Abuse Allegations by Race and Sex for CY 2008

	White	African American	Native American	Asian	Mixed Race	Unknown Race	Total
Male	17	1	0	0	0	0	18
Female	17	2	0	0	0	0	19
Unknown Sex	0	0	0	0	0	0	0
Totals	34	3	0	0	0	0	37

	White Male	African American Male	Other Race Male	White Female	African American Female	Other Race Female	Unknown Race or Sex	Total	% of Total Referrals
Birth through Age 10	53	1	3	70	0	1	0	128	29.98%
Ages 11 and 12	25	0	0	11	0	0	0	36	8.43%
Ages 13 and 14	46	4	0	28	1	0	0	79	18.50%
Ages 15 and 16	70	3	0	35	2	0	0	110	25.76%
Ages 17 and 18	49	1	0	19	3	1	0	73	17.10%
Ages 19 and Over	0	0	1	0	0	0	0	1	0.23%
Unknown Age	0	0	0	0	0	0	0	0	0.00%
All Age Group Totals	243	9	4	163	6	2	0	427	

Referrals by Age Group, Race and Sex for CY 2008

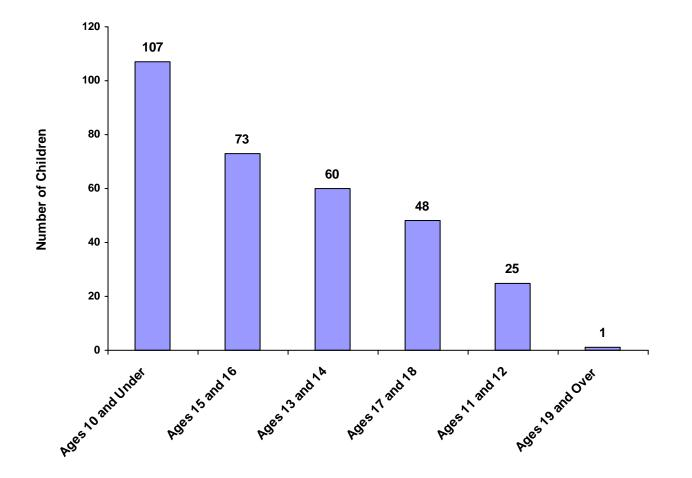




	White Male	African American Male	Other Race Male	White Female	African American Female	Other Race Female	Unknown Race or Sex	Total	% of All Children Referred
Ages 10 and Under	46	1	2	57	0	1	0	107	34.08%
Ages 11 through 12	17	0	0	8	0	0	0	25	7.96%
Ages 13 through 14	32	3	0	24	1	0	0	60	19.11%
Ages 15 through 16	42	3	0	26	2	0	0	73	23.25%
Ages 17 through 18	33	1	0	11	2	1	0	48	15.29%
Ages 19 and Over	0	0	1	0	0	0	0	1	0.32%
Total	170	8	3	126	5	2	0	314	

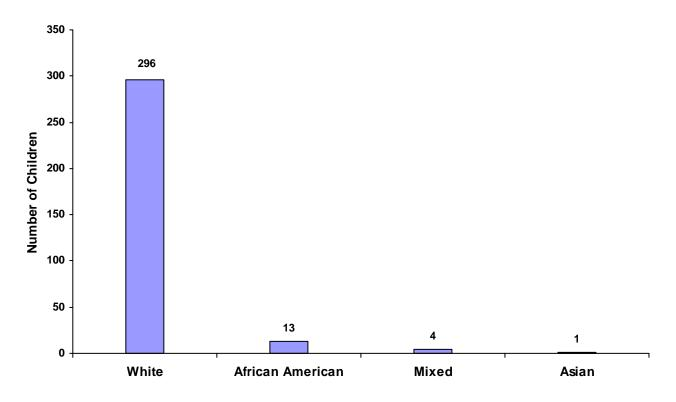
Total Children by Age Group

Children Referred by Age Group, Race and Sex for CY 2008



Children Referred by Race and Sex for CY 2008

Race		Male	Female	Unknown	Total
White		170	126	0	296
African American		8	5	0	13
Native American		0	0	0	0
Asian		0	1	0	1
Mixed		3	1	0	4
Unknown		0	0	0	0
	Total	181	133	0	314

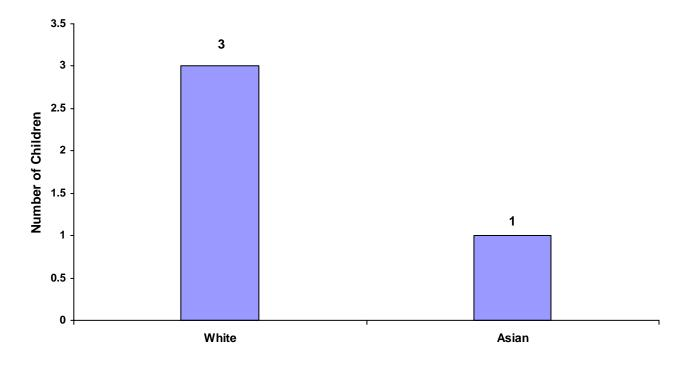


Total Children by Race

Children of Hispanic Origin by Race and Sex for CY 2008

Race	Male	Female	Unknown	Total
White	1	2	0	3
African American	0	0	0	0
Native American	0	0	0	0
Asian	0	1	0	1
Mixed	0	0	0	0
Unknown	0	0	0	0
Total	1	3	0	4





Referrals by Type of Offense, Age Group, Race and Sex for CY 2008

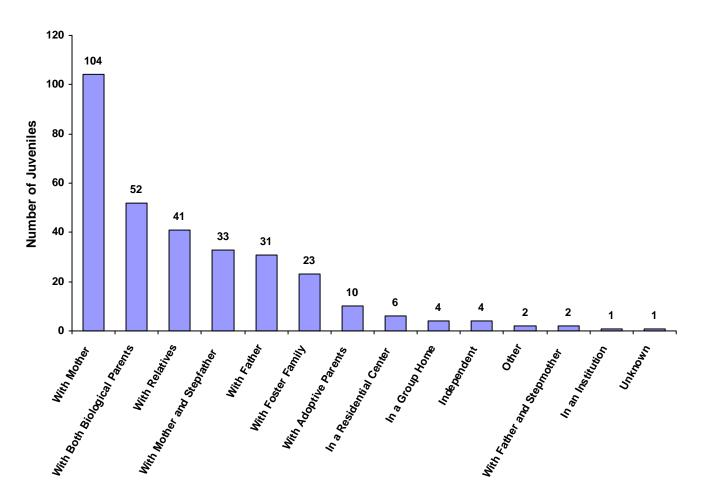
		White Male	African American Male	Other Race Male	White Female	African American Female	Other Race Female	Unknown Race or Sex	Total
Delinquent									
Ages 10 and Under		2	0	0	0	0	0	0	2
Ages 11 through 12		12	0	0	0	0	0	0	12
Ages 13 through 14		21	2	0	5	1	0	0	29
Ages 15 through 16		43	0	0	13	2	0	0	58
Ages 17 through 18		28	0	0	10	0	1	0	39
Ages 19 and Over		0	0	0	0	0	0	0	0
	Total	106	2	0	28	3	1	0	140
Status									
Ages 10 and Under		7	0	0	4	0	0	0	11
Ages 11 through 12		7	0	0	1	0	0	0	8
Ages 13 through 14		9	1	0	11	0	0	0	21
Ages 15 through 16		10	1	0	6	0	0	0	17
Ages 17 through 18		9	0	0	3	1	0	0	13
Ages 19 and Over		0	0	0	0	0	0	0	0
	Total	42	2	0	25	1	0	0	70
Dependency and Negle	ect								
Ages 10 and Under		7	0	0	10	0	0	0	17
Ages 11 through 12		1	0	0	0	0	0	0	1
Ages 13 through 14		4	0	0	2	0	0	0	6
Ages 15 through 16		3	1	0	4	0	0	0	8
Ages 17 through 18		2	0	0	1	2	0	0	5
Ages 19 and Over		0	0	0	0	0	0	0	0
	Total	17	1	0	17	2	0	0	37
Other Violations									
Ages 10 and Under		0	0	0	0	0	0	0	0
Ages 11 through 12		0	0	0	0	0	0	0	0
Ages 13 through 14		0	0	0	0	0	0	0	0
Ages 15 through 16		0	0	0	0	0	0	0	0
Ages 17 through 18		0	0	0	0	0	0	0	0
Ages 19 and Over		0	0	0	0	0	0	0	0
	Total	0	0	0	0	0	0	0	0

			-	-					
		White Male	African American Male	Other Race Male	White Female	African American Female	Other Race Female	Unknown Race or Sex	Total
Special Proceedings	5								
Ages 10 and Under		35	1	3	51	0	1	0	91
Ages 11 through 12		4	0	0	7	0	0	0	11
Ages 13 through 14		9	0	0	10	0	0	0	19
Ages 15 through 16		10	0	0	9	0	0	0	19
Ages 17 through 18		8	1	0	4	0	0	0	13
Ages 19 and Over		0	0	1	0	0	0	0	1
	Total	66	2	4	81	0	1	0	154
Other									
Ages 10 and Under		2	0	0	5	0	0	0	7
Ages 11 through 12		1	0	0	3	0	0	0	4
Ages 13 through 14		3	1	0	0	0	0	0	4
Ages 15 through 16		4	1	0	3	0	0	0	8
Ages 17 through 18		2	0	0	1	0	0	0	3
Ages 19 and Over		0	0	0	0	0	0	0	0
	Total	12	2	0	12	0	0	0	26
	Grand Total	243	9	4	163	6	2	0	427

	White Male	African American Male	Other Race Male	White Female	African American Female	Other Race Female	Unknown Race or Sex	Total	% of All Children Referred
With Both Biological Parents	33	1	0	17	1	0	0	52	16.56%
With Father and Stepmother	1	0	1	0	0	0	0	2	0.64%
With Mother and Stepfather	18	1	0	14	0	0	0	33	10.51%
With Mother	62	0	0	41	1	0	0	104	33.12%
With Father	17	1	0	13	0	0	0	31	9.87%
With Relatives	16	1	1	22	1	0	0	41	13.06%
With Adoptive Parents	6	1	0	2	1	0	0	10	3.18%
With Foster Family	5	2	0	14	1	1	0	23	7.32%
In a Group Home	3	1	0	0	0	0	0	4	1.27%
In a Residential Center	5	0	0	1	0	0	0	6	1.91%
In an Institution	1	0	0	0	0	0	0	1	0.32%
Independent	1	0	1	1	0	1	0	4	1.27%
Unknown	0	0	0	1	0	0	0	1	0.32%
Other	2	0	0	0	0	0	0	2	0.64%
Totals	170	8	3	126	5	2	0	314	

Living Arrangement of Juveniles by Race and Sex for CY 2008

Living Arrangement of Juveniles



	White Male	African American Male	Other Race Male	White Female	African American Female	Other Race Female	Unknown Race or Sex	Total	% of All Children Referred
Too Young for School	20	0	2	30	0	1	0	53	16.88%
Preschool	3	1	0	0	0	0	0	4	1.27%
Kindergarten	4	0	0	5	0	0	0	9	2.87%
1st Grade	5	0	0	3	0	0	0	8	2.55%
2nd Grade	7	0	0	3	0	0	0	10	3.18%
3rd Grade	3	0	0	1	0	0	0	4	1.27%
4th Grade	5	0	0	7	0	0	0	12	3.82%
5th Grade	6	0	0	9	0	0	0	15	4.78%
6th Grade	11	0	0	2	0	0	0	13	4.14%
7th Grade	15	1	0	11	0	0	0	27	8.60%
8th Grade	20	1	0	20	2	0	0	43	13.69%
9th Grade	20	2	0	12	0	0	0	34	10.83%
10th Grade	18	2	0	8	1	1	0	30	9.55%
11th Grade	22	1	0	10	1	0	0	34	10.83%
12th Grade	6	0	0	0	0	0	0	6	1.91%
Non-Graded Special Ed	0	0	0	0	0	0	0	0	0.00%
GED	1	0	0	1	0	0	0	2	0.64%
Graduated	3	0	0	0	0	0	0	3	0.96%
Never Attended School	0	0	0	0	0	0	0	0	0.00%
Unknown	0	0	1	4	1	0	0	6	1.91%
Other	1	0	0	0	0	0	0	1	0.32%
Totals	170	8	3	126	5	2	0	314	

Last Grade Completed by Children by Race and Sex for CY 2008

Children Enrolled in School

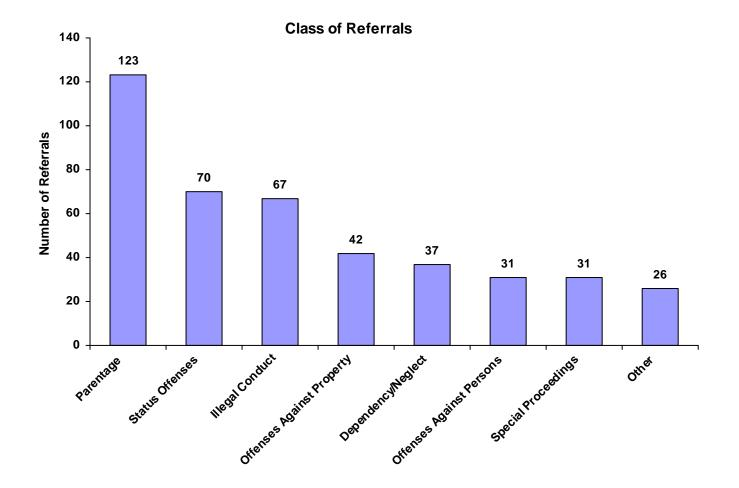
	Children	% of All Children
Enrolled	257	81.85%
Not Enrolled	53	16.88%
Unknown	4	1.27%
	314	

Children Enrolled in Special Education

	Children	% of All Children
Enrolled	11	3.50%
Not Enrolled	300	95.54%
Unknown	3	0.96%
	314	

	White	African American	Other Race	White	African American	Other Race	Unknown Race or		% of Total
	Male	Male	Male	Female	Female	Female	Sex	Total	Referrals
Offenses Against Persons	21	1	0	6	3	0	0	31	7.26%
Offenses Against Property	31	1	0	9	0	1	0	42	9.84%
Illegal Conduct	54	0	0	13	0	0	0	67	15.69%
Status Offenses	42	2	0	25	1	0	0	70	16.39%
Dependency/Neglect	17	1	0	17	2	0	0	37	8.67%
Other Violation Proceedings	0	0	0	0	0	0	0	0	0.00%
Parentage	51	2	2	67	0	1	0	123	28.81%
Special Proceedings	15	0	2	14	0	0	0	31	7.26%
Other	12	2	0	12	0	0	0	26	6.09%
Totals	243	9	4	163	6	2	0	427	

Class of Referrals by Race and Sex for CY 2008



Referrals by Class and Type Of Offense by Race and Sex for CY 2008

	White Male	African American Male	Other Race Male	White Female	African American Female	Other Race Female	Unknown Race or Sex	Total
Offenses Against Persons								
Assault	20	1	0	6	3	0	0	30
Aggravated Sexual Battery	1	0	0	0	0	0	0	1
Criminal Homicide	0	0	0	0	0	0	0	0
1st Degree Murder	0	0	0	0	0	0	0	0
2nd Degree Murder	0	0	0	0	0	0	0	0
Aggravated Rape	0	0	0	0	0	0	0	0
Rape of a Child	0	0	0	0	0	0	0	0
Aggravated Vehicular Homicide	0	0	0	0	0	0	0	0
Esp. Aggravated Robbery	0	0	0	0	0	0	0	0
Esp. Aggravated Kidnapping	0	0	0	0	0	0	0	0
Aggravated Robbery	0	0	0	0	0	0	0	0
Aggravated Kidnapping	0	0	0	0	0	0	0	0
Aggravated Child Abuse / Neglect	0	0	0	0	0	0	0	0
Rape	0	0	0	0	0	0	0	0
Voluntary Manslaughter	0	0	0	0	0	0	0	0
Vehicular Homicide	0	0	0	0	0	0	0	0
Sexual Abuse of a Child	0	0	0	0	0	0	0	0
Other Sexual Offenses	0	0	0	0	0	0	0	0
Aggravated Assault	0	0	0	0	0	0	0	0
Robbery	0	0	0	0	0	0	0	0
Criminally Negligent Homicide	0	0	0	0	0	0	0	0
Attempted Crime Against a Person	0	0	0	0	0	0	0	0
Reckless Endangerment	0	0	0	0	0	0	0	0
Totals	21	1	0	6	3	0	0	31
Offenses Against Property								
Theft of Property	8	1	0	7	0	0	0	16
Vandalism	10	0	0	0	0	0	0	10
Aggravated Burglary	6	0	0	1	0	1	0	8
Arson	4	0	0	0	0	0	0	4
Burglary	2	0	0	0	0	0	0	2
Aggravated Arson	0	0	0	1	0	0	0	- 1
Unauthorized Use of a Vehicle	1	0	0	0	0	0	0	1
Forgery	0	0	0	0	0	0	0	0
Worthless Checks	0	0	0	0	0	0	0	0
Illegal Poss/Use of Credit/Debit Cards	0	0	0	0	0	0	0	0
Cruelty to Animals	0	0	0	0	0	0	0	0
Totals	31	1	0	9	0	1	0	42

Referrals by Class and Type Of Offense by Race and Sex for CY 2008

	White Male	African American Male	Other Race Male	White Female	African American Female	Other Race Female	Unknown Race or Sex	Total
Illegal Conduct								
Traffic	8	0	0	10	0	0	0	18
Other Drug Offenses	14	0	0	0	0	0	0	14
Possession of Controlled Substances	9	0	0	0	0	0	0	9
Disorderly Conduct	8	0	0	1	0	0	0	9
Possession/Consumption of Alcohol	5	0	0	0	0	0	0	5
Violation of Probation	4	0	0	1	0	0	0	5
Sale of Controlled Substances	1	0	0	0	0	0	0	1
Carrying Weapons on School Property	1	0	0	0	0	0	0	1
Unlawful Carrying / Poss of a Weapon	1	0	0	0	0	0	0	1
Evading Arrest	1	0	0	0	0	0	0	1
Driving Under Influence (DUI)	1	0	0	0	0	0	0	1
Harassment	0	0	0	1	0	0	0	1
Criminal Trespass	1	0	0	0	0	0	0	1
Criminal Attempt	0	0	0	0	0	0	0	0
Escape	0	0	0	0	0	0	0	0
Resist Stop/Frisk/Halt/Arrest/Search	0	0	0	0	0	0	0	0
Aggravated Criminal Trespass	0	0	0	0	0	0	0	0
Failure to Appear	0	0	0	0	0	0	0	0
Filing a False Police Report	0	0	0	0	0	0	0	0
Criminal Impersonation	0	0	0	0	0	0	0	0
Public Intoxication	0	0	0	0	0	0	0	0
Gambling	0	0	0	0	0	0	0	0
Local Ordinances	0	0	0	0	0	0	0	0
Violation of Wildlife Regulations	0	0	0	0	0	0	0	0
Contempt of Court	0	0	0	0	0	0	0	0
Violation of Aftercare	0	0	0	0	0	0	0	0
Totals	54	0	0	13	0	0	0	67
Status Offenses			•			•	•	
Unruly Behavior	21	2	0	15	1	0	0	39
Truancy	10	0	0	9	0	0	0	19
In-State Runaway	9	0	0	0	0	0	0	9
Violation of a Valid Court Order	2	0	0	1	0	0	0	3
Out-of-State Runaway	0	0	0	0	0	0	0	0
Possession of Tobacco Products	0	0	0	0	0	0	0	0
Violation of Curfew	0	0	0	0	0	0	0	0
Totals	42	2	0	25	1	0	0	70
Dependency/Neglect								
Dependency / Neglect	16	1	0	16	1	0	0	34
Termination of Parental Rights	1	0	0	1	1	0	0	3
Sexually Abused Child	0	0	0	0	0	0	0	0
Physically Abused Child	0	0	0	0	0	0	0	0
Totals	17	1	0	17	2	0	0	37

Referrals by Class and Type Of Offense by Race and Sex for CY 2008

	White Male	African American Male	Other Race Male	White Female	African American Female	Other Race Female	Unknown Race or Sex	Total
Other Violation Proceedings								
Violation of Pretrial Diversion	0	0	0	0	0	0	0	0
Violation of Informal Adjustment	0	0	0	0	0	0	0	0
Totals	0	0	0	0	0	0	0	0
Parentage								
Child Support	35	2	2	62	0	1	0	102
Custody	13	0	0	2	0	0	0	15
Visitation	2	0	0	3	0	0	0	5
Paternity / Legitimation	1	0	0	0	0	0	0	1
Totals	51	2	2	67	0	1	0	123
Special Proceedings								
Administrative Review	15	0	2	14	0	0	0	31
Judicial Review	0	0	0	0	0	0	0	0
Foster Care Review	0	0	0	0	0	0	0	0
Request for Medical Treatment	0	0	0	0	0	0	0	0
Consent to Marry	0	0	0	0	0	0	0	0
Totals	15	0	2	14	0	0	0	31
Other								
Other	12	2	0	12	0	0	0	26
Totals	12	2	0	12	0	0	0	26
All Referral Totals	243	9	4	163	6	2	0	427

Referral Reasons by Type of Offense, Race and Sex for CY 2008

	White Male	African American Male	Other Race Male	White Female	African American Female	Other Race Female	Unknown Race or Sex	Total
Delinquent								
Assault	20	1	0	6	3	0	0	30
Traffic	8	0	0	10	0	0	0	18
Theft of Property	8	1	0	7	0	0	0	16
Other Drug Offenses	14	0	0	0	0	0	0	14
Vandalism	10	0	0	0	0	0	0	10
Possession of Controlled Substances	9	0	0	0	0	0	0	ç
Disorderly Conduct	8	0	0	1	0	0	0	9
Aggravated Burglary	6	0	0	1	0	1	0	8
Possession/Consumption of Alcohol	5	0	0	0	0	0	0	5
Violation of Probation	4	0	0	1	0	0	0	5
Arson	4	0	0	0	0	0	0	4
Burglary	2	0	0	0	0	0	0	2
Aggravated Sexual Battery	1	0	0	0	0	0	0	1
Aggravated Arson	0	0	0	1	0	0	0	1
Unauthorized Use of a Vehicle	1	0	0	0	0	0	0	1
Sale of Controlled Substances	1	0	0	0	0	0	0	1
Carrying Weapons on School Property	1	0	0	0	0	0	0	1
Unlawful Carrying / Poss of a Weapon	1	0	0	0	0	0	0	1
Evading Arrest	1	0	0	0	0	0	0	1
Driving Under Influence (DUI)	1	0	0	0	0	0	0	1
Harassment	0	0	0	1	0	0	0	1
Criminal Trespass	1	0	0	0	0	0	0	1
Criminal Homicide	0	0	0	0	0	0	0	0
1st Degree Murder	0	0	0	0	0	0	0	0
2nd Degree Murder	0	0	0	0	0	0	0	0
Aggravated Rape	0	0	0	0	0	0	0	0
Rape of a Child	0	0	0	0	0	0	0	0
Aggravated Vehicular Homicide	0	0	0	0	0	0	0	0
Esp. Aggravated Robbery	0	0	0	0	0	0	0	0
Esp. Aggravated Kidnapping	0	0	0	0	0	0	0	0
Aggravated Robbery	0	0	0	0	0	0	0	0
Aggravated Kidnapping	0	0	0	0	0	0	0	0
Aggravated Child Abuse / Neglect	0	0	0	0	0	0	0	0
Rape	0	0	0	0	0	0	0	0
Voluntary Manslaughter	0	0	0	0	0	0	0	0
Vehicular Homicide	0	0	0	0	0	0	0	0
Sexual Abuse of a Child	0	0	0	0	0	0	0	0
Other Sexual Offenses	0	0	0	0	0	0	0	0
Aggravated Assault	0	0	0	0	0	0	0	0
Robbery	0	0	0	0	0	0	0	0
Criminally Negligent Homicide	0	0	0	0	0	0	0	0
Attempted Crime Against a Person	0	0	0	0	0	0	0	0
Reckless Endangerment	0	0	0	0	0	0	0	0
Forgery	0	0	0	0	0	0	0	0
Worthless Checks	0	0	0	0	0	0	0	0
Illegal Poss/Use of Credit/Debit Cards	0	0	0	0	0	0	0	C
Cruelty to Animals	0	0	0	0	0	0	0	(
Criminal Attempt	0	0	0	0	0	0	0	(
Escape	0	0	0	0	0	0	0	C
Resist Stop/Frisk/Halt/Arrest/Search	0	0	0	0	0	0	0	C
Aggravated Criminal Trespass	0	0	0	0	0	0	0	0
Failure to Appear	0	0	0	0	0	0	0	C

Referral Reasons by Type of Offense, Race and Sex for CY 2008

		White Male	African American Male	Other Race Male	White Female	African American Female	Other Race Female	Unknown Race or Sex	Total
<u>Delinguent</u>									
Filing a False Police Report		0	0	0	0	0	0	0	0
Criminal Impersonation		0	0	0	0	0	0	0	0
Public Intoxication		0	0	0	0	0	0	0	C
Gambling		0	0	0	0	0	0	0	C
Local Ordinances		0	0	0	0	0	0	0	C
Violation of Wildlife Regulations		0	0	0	0	0	0	0	C
Contempt of Court		0	0	0	0	0	0	0	C
Violation of Aftercare		0	0	0	0	0	0	0	0
	Totals	106	2	0	28	3	1	0	140
<u>Status</u>									
Unruly Behavior		21	2	0	15	1	0	0	39
Truancy		10	0	0	9	0	0	0	19
In-State Runaway		9	0	0	0	0	0	0	9
Violation of a Valid Court Order		2	0	0	1	0	0	0	3
Out-of-State Runaway		0	0	0	0	0	0	0	0
Possession of Tobacco Products		0	0	0	0	0	0	0	0
Violation of Curfew		0	0	0	0	0	0	0	C
	Totals	42	2	0	25	1	0	0	70
Dependency and Neglect									
Dependency / Neglect		16	1	0	16	1	0	0	34
Termination of Parental Rights		1	0	0	1	1	0	0	3
Sexually Abused Child		0	0	0	0	0	0	0	0
Physically Abused Child		0	0	0	0	0	0	0	0
	Totals	17	1	0	17	2	0	0	37
Other Violations									
Violation of Pretrial Diversion		0	0	0	0	0	0	0	0
Violation of Informal Adjustment		0	0	0	0	0	0	0	0
	Totals	0	0	0	0	0	0	0	0
	Totals	0	0	0	0	0	0	0	U
Special Proceedings									
Child Support		35	2	2	62	0	1	0	102
Administrative Review		15	0	2	14	0	0	0	31
Custody		13	0	0	2	0	0	0	15
Visitation		2	0	0	3	0	0	0	5
Paternity / Legitimation		1	0	0	0	0	0	0	1
Judicial Review		0	0	0	0	0	0	0	0
Foster Care Review		0	0	0	0	0	0	0	0
Request for Medical Treatment		0	0	0	0	0	0	0	0
Consent to Marry	_	0	0	0	0	0	0	0	0
	Totals	66	2	4	81	0	1	0	154
<u>Other</u>									
Other		12	2	0	12	0	0	0	26
			0	0	40		•	•	20
	Totals	12	2	0	12	0	0	0	26

Sex	Race	Referral Reason	Total
Male			
	White	1. Child Support	35
		2. Unruly Behavior	21
		3. Assault	20
		4. Dependency / Neglect	16
	African American	1. Child Support	2
		2. Unruly Behavior	2
		3. Other	2
		4. Theft of Property	1
	Other Race	1. Child Support	2
		2. Administrative Review	2
Female			
	White	1. Child Support	62
		2. Dependency / Neglect	16
		3. Unruly Behavior	15
		4. Administrative Review	14
	African American	1. Assault	3
		2. Dependency / Neglect	1
		3. Termination of Parental Rights	1
		4. Unruly Behavior	1
	Other Race	1. Aggravated Burglary	1
		2. Child Support	1

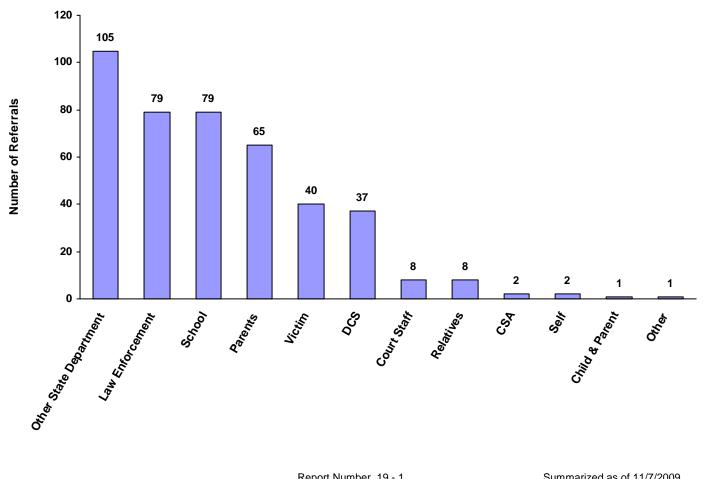
Top 4 Referral Reasons by Race and Sex for CY 2008

Total Sex **Referral Type Referral Reason** Race White 1. Assault 20 Male Delinquent Other Drug Offenses 2. 14 Vandalism 3. 10 4 Possession of Controlled Substances 9 Status 1. Unruly Behavior 21 Truancv 2. 10 In-State Runaway 3. 9 Violation of a Valid Court Order 4 2 Dependency and Neglect Dependency / Neglect 16 1. Termination of Parental Rights 2. 1 1. Child Support Special Proceedings 35 2. Administrative Review 15 3. Custody 13 4. Visitation 2 1. Other Other 12 African American Theft of Property 1 Male Delinquent 1. Assault 2. 1 Unruly Behavior Status 1. 2 Dependency and Neglect 1. Dependency / Neglect 1 Child Support Special Proceedings 1. 2 Other 1. Other 2 Child Support 2 Male Other Race Special Proceedings 1. Administrative Review 2 2 White Delinquent Traffic 10 Female 1. 2. Theft of Property 7 3. Assault 6 4. Harassment 1 Status Unruly Behavior 15 1. 9 2. Truancy Violation of a Valid Court Order 3. 1 Dependency and Neglect Dependency / Neglect 1. 16 **Termination of Parental Rights** 2. 1 Child Support Special Proceedings 1. 62 2. Administrative Review 14 Visitation 3 3. Custody 2 4. Other 1. Other 12 Female African American Delinquent 1. Assault 3 1. **Unruly Behavior** 1 Status Dependency and Neglect 1. Dependency / Neglect 1 Termination of Parental Rights 2. 1 1. Aggravated Burglary 1 Other Race Female Delinquent 1. Child Support Special Proceedings 1

Top 4 Referral Reasons by Race and Sex and by Type of Offense for CY 2008

	White Male	African American Male	Other Race Male	White Female	African American Female	Other Race Female	Unknown Race or Sex	Total	% of Total Referrals
Law Enforcement	55	2	0	20	1	1	0	79	18.50%
Parents	40	2	2	20	1	0	0	65	15.22%
Relatives	4	0	0	4	0	0	0	8	1.87%
Self	1	0	0	1	0	0	0	2	0.47%
School	54	2	0	22	1	0	0	79	18.50%
CSA	2	0	0	0	0	0	0	2	0.47%
DCS	18	0	0	17	2	0	0	37	8.67%
Other State Department	37	2	2	63	0	1	0	105	24.59%
District Attorney's Office	0	0	0	0	0	0	0	0	0.00%
Court Staff	6	0	0	2	0	0	0	8	1.87%
Social Agency	0	0	0	0	0	0	0	0	0.00%
Other Court	0	0	0	0	0	0	0	0	0.00%
Victim	25	1	0	13	1	0	0	40	9.37%
Child & Parent	0	0	0	1	0	0	0	1	0.23%
Hospital	0	0	0	0	0	0	0	0	0.00%
Unknown	0	0	0	0	0	0	0	0	0.00%
Other	1	0	0	0	0	0	0	1	0.23%
Totals	243	9	4	163	6	2	0	427	

Source of Referrals by Race and Sex for CY 2008



Total Source of Referrals

Six Most Frequent Referral Reasons by Source, Race and Sex for CY 2008

	White Male	African American Male	Other Race Male	White Female	African American Female	Other Race Female	Unknown Race or Sex	Tota
Law Enforcement								
1. Traffic	8	0	0	9	0	0	0	1
2. Aggravated Burglary	6	0	0	9	0	1	0	
3. Other	2	0	0	6	0	0	0	
4. Theft of Property	2 5	1	0	1	0	0	0	
5. Vandalism	7	0	0	0	0	0	0	
6. Other Drug Offenses	6	0	0	0	0	0	0	
Parents							_	
1. Custody	12	0	0	2	0	0	0	1
2. Unruly Behavior	8	0	0	4	0	0	0	1
3. Dependency / Neglect	o 4	1	0	4 5	0	0	0	1
4. Administrative Review	4	0	2	5 2	0	0	0	
5. Visitation	2	0	2	2	0	0	0	
6. In-State Runaway	4	0	0	0	0	0	0	
Relatives_								
1. Dependency / Neglect	2	0	0	3	0	0	0	
2. Administrative Review	2	0	0	1	0	0	0	
3. NO REFERRAL SUBMITTED	0	0	0	0	0	0	0	
Self								
1. Administrative Review	1	0	0	1	0	0	0	
2. NO REFERRAL SUBMITTED	0	0	0	0	0	0	0	
School								
 1. Truancy	10	0	0	7	0	0	0	1
2. Unruly Behavior	7	1	0	7	0	0	0	1
3. Assault	7	0	0	2	1	0	0	
4. Other Drug Offenses	7	0	0	0	0	0	0	
5. Possession of Controlled Substances	7	0	0	0	0	0	0	
6. Dependency / Neglect	3	0	0	3	0	0	0	
Community Service Agencies								
1. Custody	1	0	0	0	0	0	0	
2. Dependency / Neglect	1	0	0	0	0	0	0	
3. NO REFERRAL SUBMITTED	0	0	0	0	0	0	0	
Department of Children's Services								
I. Administrative Review	5	0	0	8	0	0	0	1
2. Dependency / Neglect	5	0	0	4	1	0	0	1
3. Violation of Probation	3	0	0	1	0	0	0	
4. Other	1	0	0	2	0	0	0	
5. Termination of Parental Rights	1	0	0	1	1	0	0	
6 . In-State Runaway	2	0	0	0	0	0	0	

Six Most Frequent Referral Reasons by Source, Race and Sex for CY 2008

	White Male	African American Male	Other Race Male	White Female	African American Female	Other Race Female	Unknown Race or Sex	Total
Other State Department								
1. Child Support	34	2	2	60	0	1	0	99
2. Other	2	0	0	2	0	0	0	4
3. Administrative Review	1	0	0	1	0	0	0	2
4. NO REFERRAL SUBMITTED	0	0	0	0	0	0	0	C
District Attorney's Office								
1. NO REFERRAL SUBMITTED	0	0	0	0	0	0	0	0
Court Staff								
1. Administrative Review	2	0	0	0	0	0	0	2
2. Unruly Behavior	1	0	0	1	0	0	0	2
3. Violation of a Valid Court Order	1	0	0	1	0	0	0	2
4. Dependency / Neglect	1	0	0	0	0	0	0	1
5. Violation of Probation	1	0	0	0	0	0	0	1
6. NO REFERRAL SUBMITTED	0	0	0	0	0	0	0	0
Social Agency								
1. NO REFERRAL SUBMITTED	0	0	0	0	0	0	0	0
Other Court								
1. NO REFERRAL SUBMITTED	0	0	0	0	0	0	0	0
Victim								
1. Assault	12	0	0	4	1	0	0	17
2. Unruly Behavior	4	0	0	2	0	0	0	6
3. Theft of Property	1	0	0	4	0	0	0	5
4. Disorderly Conduct	2	0	0	1	0	0	0	3
5. Vandalism	3	0	0	0	0	0	0	3
6. Other	1	1	0	0	0	0	0	2
Child & Parent								
1. Administrative Review	0	0	0	1	0	0	0	1
2. NO REFERRAL SUBMITTED	0	0	0	0	0	0	0	0
<u>Hospital</u>								
1. NO REFERRAL SUBMITTED	0	0	0	0	0	0	0	0
<u>Unknown</u>								
1. NO REFERRAL SUBMITTED	0	0	0	0	0	0	0	0
<u>Other</u>								
1. In-State Runaway	1	0	0	0	0	0	0	1
2. NO REFERRAL SUBMITTED	0	0	0	0	0	0	0	0

Source of Referrals by Type of Offense, Race and Sex for CY 2008

		White Male	African American Male	Other Race Male	White Female	African American Female	Other Race Female	Unknown Race or Sex	Total
Delinquent									
Law Enforcement		51	2	0	12	1	1	0	67
School		28	0	0	4	1	0	0	33
Victim		19	0	0	11	1	0	0	31
DCS		3	0	0	1	0	0	0	4
Parents		4	0	0	0	0	0	0	4
Court Staff		1	0	0	0	0	0	0	1
Child & Parent		0	0	0	0	0	0	0	0
CSA		0	0	0	0	0	0	0	0
District Attorney's Office		0	0	0	0	0	0	0	0
Hospital		0	0	0	0	0	0	0	0
Other		0	0	0	0	0	0	0	0
Other Court		0	0	0	0	0	0	0	0
Other State Department		0	0	0	0	0	0	0	0
Relatives		0	0	0	0	0	0	0	0
Self		0	0	0	0	0	0	0	0
Social Agency		0	0	0	0	0	0	0	0
Unknown		0	0	0	0	0	0	0	0
	Totals	106	2	0	28	3	1	0	140
o									
Status/Unruly		10		0		•	0	•	
School		18	1	0	14	0	0	0	33
Parents		12	1	0	5	1	0	0	19
Victim		5	0	0	2	0	0	0	7
Court Staff		2	0	0	2	0	0	0	4
DCS		2	0	0	1	0	0	0	3
Law Enforcement		2	0	0	1	0	0	0	3
Other		1	0	0	0	0	0	0	1
Child & Parent		0	0	0	0	0	0	0	0
CSA		0	0	0	0	0	0	0	0
District Attorney's Office		0	0	0	0	0	0	0	0
Hospital		0	0	0	0	0	0	0	0
Other Court		0	0	0	0	0	0	0	0
Other State Department		0	0	0	0	0	0	0	0
Relatives		0	0	0	0	0	0	0	0
Self		0	0	0	0	0	0	0	0
Social Agency		0	0	0	0	0	0	0	0
Unknown		0	0	0	0	0	0	0	0
	Totals	42	2	0	25	1	0	0	70

Source of Referrals by Type of Offense, Race and Sex for CY 2008

	White Male	African American Male	Other Race Male	White Female	African American Female	Other Race Female	Unknown Race or Sex	Total
Dependency and Neglect								
DCS	6	0	0	5	2	0	0	13
Parents	4	1	0	5	0	0	0	10
School	3	0	0	3	0	0	0	6
Relatives	2	0	0	3	0	0	0	5
Court Staff	1	0	0	0	0	0	0	1
CSA	1	0	0	0	0	0	0	1
Law Enforcement	0	0	0	1	0	0	0	1
Child & Parent	0	0	0	0	0	0	0	0
District Attorney's Office	0	0	0	0	0	0	0	0
Hospital	0	0	0	0	0	0	0	0
Other	0	0	0	0	0	0	0	0
Other Court	0	0	0	0	0	0	0	0
Other State Department	0	0	0	0	0	0	0	0
Self	0	0	0	0	0	0	0	0
Social Agency	0	0	0	0	0	0	0	0
Unknown	0	0	0	0	0	0	0	0
Victim	0	0	0	0	0	0	0	0
Totals	17	1	0	17	2	0	0	37
Other Violations								
Child & Parent	0	0	0	0	0	0	0	0
Court Staff	0	0	0	0	0	0	0	0
CSA	0	0	0	0	0	0	0	0
DCS	0	0	0	0	0	0	0	0
District Attorney's Office	0	0	0	0	0	0	0	0
Hospital	0	0	0	0	0	0	0	0
Law Enforcement	0	0	0	0	0	0	0	0
Other	0	0	0	0	0	0	0	0
Other Court	0	0	0	0	0	0	0	0
Other State Department	0	0	0	0	0	0	0	0
Parents	0	0	0	0	0	0	0	0
Relatives	0	0	0	0	0	0	0	0
School	0	0	0	0	0	0	0	0
Self	0	0	0	0	0	0	0	0
Social Agency	0	0	0	0	0	0	0	0
Unknown	0	0	0	0	0	0	0	0
Victim	0	0	0	0	0	0	0	0
Totals	0	0	0	0	0	0	0	0

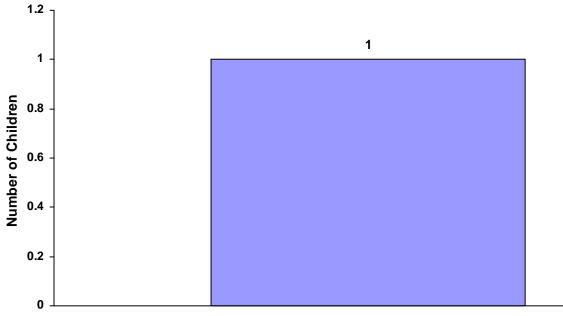
Source of Referrals by Type of Offense, Race and Sex for CY 2008

	White Male	African American Male	Other Race Male	White Female	African American Female	Other Race Female	Unknown Race or Sex	Total
Special Proceedings								
Other State Department	35	2	2	61	0	1	0	101
Parents	17	0	2	9	0	0	0	28
DCS	6	0	0	8	0	0	0	14
Relatives	2	0	0	1	0	0	0	3
Court Staff	2	0	0	0	0	0	0	2
School	2	0	0	0	0	0	0	2
Self	1	0	0	1	0	0	0	2
Child & Parent	0	0	0	1	0	0	0	1
CSA	1	0	0	0	0	0	0	1
District Attorney's Office	0	0	0	0	0	0	0	0
Hospital	0	0	0	0	0	0	0	0
Law Enforcement	0	0	0	0	0	0	0	0
Other	0	0	0	0	0	0	0	0
Other Court	0	0	0	0	0	0	0	0
Social Agency	0	0	0	0	0	0	0	0
Unknown	0	0	0	0	0	0	0	0
Victim	0	0	0	0	0	0	0	0
Totals	66	2	4	81	0	1	0	154
Other Law Enforcement	2	0	0	6	0	0	0	8
School	3	1	0	1	0	0	0	5
Other State Department	2	0	0	2	0	0	0	4
Parents	3	0	0	1	0	0	0	4
DCS	1	0	0	2	0	0	0	3
Victim	1	1	0	0	0	0	0	2
Child & Parent	0	0	0	0	0	0	0	0
Court Staff	0	0	0	0	0	0	0	0
CSA	0	0	0	0	0	0	0	0
District Attorney's Office	0	0	0	0	0	0	0	0
Hospital	0	0	0	0	0	0	0	0
Other	0	0	0	0	0	0	0	0
Other Court	0	0	0	0	0	0	0	0
Relatives	0	0	0	0	0	0	0	0
Self	0	0	0	0	0	0	0	0
Social Agency	0	0	0	0	0	0	0	0
Unknown	0	0	0	0	0	0	0	0
Totals	12	2	0	12	0	0	0	26

Children Referred for Unlawful Carrying/Possession of a Weapon for CY 2008 Total Children = 314

	White Male	African American Male	Other Race Male	White Female	African American Female	Other Race Female	Unknown Race or Sex	Total	% of All Children Referred
Age Under 1	0	0	0	0	0	0	0	0	0.00%
Age 1	0	0	0	0	0	0	0	0	0.00%
Age 2	0	0	0	0	0	0	0	0	0.00%
Age 3	0	0	0	0	0	0	0	0	0.00%
Age 4	0	0	0	0	0	0	0	0	0.00%
Age 5	0	0	0	0	0	0	0	0	0.00%
Age 6	0	0	0	0	0	0	0	0	0.00%
Age 7	0	0	0	0	0	0	0	0	0.00%
Age 8	0	0	0	0	0	0	0	0	0.00%
Age 9	0	0	0	0	0	0	0	0	0.00%
Age 10	0	0	0	0	0	0	0	0	0.00%
Age 11	0	0	0	0	0	0	0	0	0.00%
Age 12	0	0	0	0	0	0	0	0	0.00%
Age 13	0	0	0	0	0	0	0	0	0.00%
Age 14	0	0	0	0	0	0	0	0	0.00%
Age 15	0	0	0	0	0	0	0	0	0.00%
Age 16	0	0	0	0	0	0	0	0	0.00%
Age 17	1	0	0	0	0	0	0	1	0.32%
Age 18	0	0	0	0	0	0	0	0	0.00%
Age 19 and Over	0	0	0	0	0	0	0	0	0.00%
Totals	1	0	0	0	0	0	0	1	

Total Children Referred for Unlawfully Carrying/Possessing Weapons

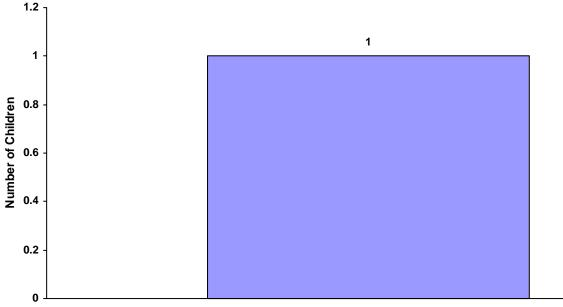




Children Referred for Carrying Weapons on School Property for CY 2008 Total Children = 314

	White Male	African American Male	Other Race Male	White Female	African American Female	Other Race Female	Unknown Race or Sex	Total	% of Children Referred
Age Under 1	0	0	0	0	0	0	0	0	0.00%
Age 1	0	0	0	0	0	0	0	0	0.00%
Age 2	0	0	0	0	0	0	0	0	0.00%
Age 3	0	0	0	0	0	0	0	0	0.00%
Age 4	0	0	0	0	0	0	0	0	0.00%
Age 5	0	0	0	0	0	0	0	0	0.00%
Age 6	0	0	0	0	0	0	0	0	0.00%
Age 7	0	0	0	0	0	0	0	0	0.00%
Age 8	0	0	0	0	0	0	0	0	0.00%
Age 9	0	0	0	0	0	0	0	0	0.00%
Age 10	0	0	0	0	0	0	0	0	0.00%
Age 11	0	0	0	0	0	0	0	0	0.00%
Age 12	0	0	0	0	0	0	0	0	0.00%
Age 13	0	0	0	0	0	0	0	0	0.00%
Age 14	0	0	0	0	0	0	0	0	0.00%
Age 15	0	0	0	0	0	0	0	0	0.00%
Age 16	0	0	0	0	0	0	0	0	0.00%
Age 17	1	0	0	0	0	0	0	1	0.32%
Age 18	0	0	0	0	0	0	0	0	0.00%
Age 19 and Over	0	0	0	0	0	0	0	0	0.00%
	Totals 1	0	0	0	0	0	0	1	

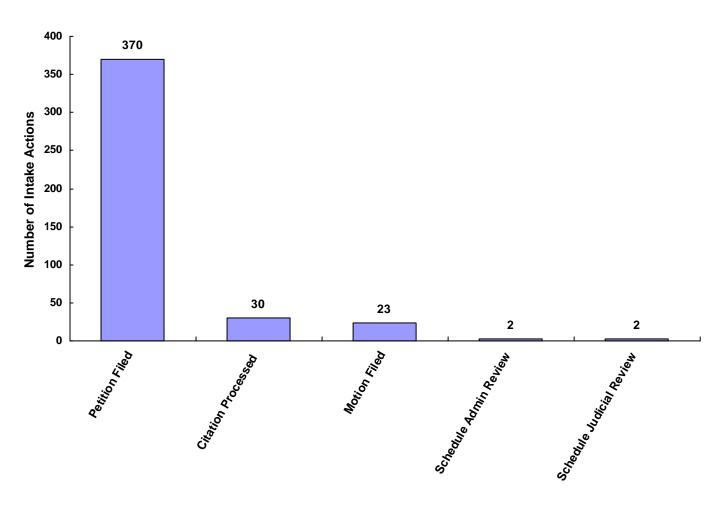
Total Children Referred for Carrying Weapons on School Property





Intake Actions at Referral by Race and Sex for CY 2008

	White Male	African American Male	Other Race Male	White Female	African American Female	Other Race Female	Unknown Race or Sex	Total	% of Total Referrals
Petition Filed	212	9	2	139	6	2	0	370	86.65%
Motion Filed	9	0	2	12	0	0	0	23	5.39%
Citation Processed	19	0	0	11	0	0	0	30	7.03%
Paternity Processed Notice	0	0	0	0	0	0	0	0	0.00%
Schedule Judicial Review	1	0	0	1	0	0	0	2	0.47%
Schedule Admin Review	2	0	0	0	0	0	0	2	0.47%
Schedule Foster Care Review	0	0	0	0	0	0	0	0	0.00%
Unknown	0	0	0	0	0	0	0	0	0.00%
Does Not Apply	0	0	0	0	0	0	0	0	0.00%
Other	0	0	0	0	0	0	0	0	0.00%
Totals	243	9	4	163	6	2	0	427	



Total Intake Actions at Referral

Intake Actions of Referrals by Class of Offense, Race and Sex for CY 2008

	White Male	African American Male	Other Race Male	White Female	African American Female	Other Race Female	Unknown Race or Sex	Total
Offenses Against Persons								
Petition Filed	21	1	0	6	3	0	0	31
Motion Filed	0	0	0	0	0	0	0	C
Citation Processed	0	0	0	0	0	0	0	0
Notification of Paternity Processed	0	0	0	0	0	0	0	C
Scheduling of Judicial Review	0	0	0	0	0	0	0	(
Scheduling of Administrative Review	0	0	0	0	0	0	0	(
Scheduling of Foster Care Review	0	0	0	0	0	0	0	(
Unknown	0	0	0	0	0	0	0	C
Does Not Apply	0	0	0	0	0	0	0	(
Other	0	0	0	0	0	0	0	C
Totals	21	1	0	6	3	0	0	31
Motion Filed Citation Processed Notification of Paternity Processed Scheduling of Judicial Review Scheduling of Administrative Review	0 0 0 0	0 0 0 0	0 0 0 0	0 0 0 0	0 0 0 0	0 0 0 0	0 0 0 0	
Scheduling of Foster Care Review	0	0	0	0	0	0	0	(
Unknown	0	0	0	0	0	0	0	(
Does Not Apply	0	0	0	0	0	0	0	(
Other	0	0	0	0	0	0	0	
Totals	31	1	0	9	0	1	0	42
Illegal Conduct								
Petition Filed	41	0	0	4	0	0	0	45
Citation Processed	13	0	0	9	0	0	0	22
Motion Filed	0	0	0	0	0	0	0	C
Notification of Paternity Processed	0	0	0	0	0	0	0	C
Scheduling of Judicial Review	0	0	0	0	0	0	0	C
Scheduling of Administrative Review	0	0	0	0	0	0	0	C
Scheduling of Foster Care Review	0	0	0	0	0	0	0	(
Unknown	0	0	0	0	0	0	0	(
Does Not Apply	0	0	0	0	0	0	0	C
Other	0	0	0	0	0	0	0	C
Totals	54	0	0	13	0	0	0	67

Intake Actions of Referrals by Class of Offense, Race and Sex for CY 2008

	White Male	African American Male	Other Race Male	White Female	African American Female	Other Race Female	Unknown Race or Sex	Total
Status Offenses								
Petition Filed	42	2	0	25	1	0	0	70
Motion Filed	0	0	0	0	0	0	0	0
Citation Processed	0	0	0	0	0	0	0	0
Notification of Paternity Processed	0	0	0	0	0	0	0	0
Scheduling of Judicial Review	0	0	0	0	0	0	0	0
Scheduling of Administrative Review	0	0	0	0	0	0	0	0
Scheduling of Foster Care Review	0	0	0	0	0	0	0	0
Unknown	0	0	0	0	0	0	0	0
Does Not Apply	0	0	0	0	0	0	0	0
Other	0	0	0	0	0	0	0	0
Totals	42	2	0	25	1	0	0	70
Dependency/Neglect Petition Filed Motion Filed	15	1	0	16	2	0	0	34
Motion Filed	2	0	0	1	0	0	0	3
Citation Processed	0	0	0	0	0	0	0	0
Notification of Paternity Processed	0	0	0	0	0	0	0	0
Scheduling of Judicial Review	0	0	0	0	0	0	0	0
Scheduling of Administrative Review	0	0	0	0	0	0	0	0
Scheduling of Foster Care Review	0	0	0	0	0	0	0	0
Unknown	0	0	0	0	0	0	0	0
Does Not Apply	0	0	0	0	0	0	0	0
Other	0	0	0	0	0	0	0	0
Totals	17	1	0	17	2	0	0	37
Other Violation Proceedings								
Petition Filed	0	0	0	0	0	0	0	0
Motion Filed	0	0	0	0	0	0	0	0
Citation Processed	0	0	0	0	0	0	0	0
Notification of Paternity Processed	0	0	0	0	0	0	0	0
Scheduling of Judicial Review	0	0	0	0	0	0	0	0
Scheduling of Administrative Review	0	0	0	0	0	0	0	0
Scheduling of Foster Care Review	0	0	0	0	0	0	0	0
Unknown	0	0	0	0	0	0	0	0
Does Not Apply	0	0	0	0	0	0	0	0
Other	0	0	0	0	0	0	0	0
Totals	0	0	0	0	0	0	0	0

Intake Actions of Referrals by Class of Offense, Race and Sex for CY 2008

Motion Filed 1 0 0 1 0 Citation Processed 0	0 1 0 0 0 0 0 0 0 0 0 0 0 0 0 0 0 0 0 0	0 0 0 0 0 0 0 0 0 0 0	121 2 0 0 0 0 0 0 0 0
Motion Filed 1 0 0 1 0 Citation Processed 0	0 0 0 0 0 0 0 0 0 0 0 0 0 0 0 0 0 0 0 0 0 0 0 0 0 0	0 0 0 0 0 0 0	2 0 0 0 0 0 0
Citation Processed0000Notification of Paternity Processed0000Scheduling of Judicial Review0000Scheduling of Administrative Review0000Scheduling of Foster Care Review0000Unknown00000Does Not Apply00000Other00000	0 0 0 0 0 0 0 0 0 0 0 0 0 0 0 0 0 0 0 0	0 0 0 0 0 0 0	0 0 0 0 0
Notification of Paternity Processed0000Scheduling of Judicial Review00000Scheduling of Administrative Review00000Scheduling of Foster Care Review00000Unknown000000Does Not Apply000000Other000000	0 0 0 0 0 0 0 0 0 0 0 0 0 0 0 0 0 0	0 0 0 0 0	0 0 0 0
Scheduling of Judicial Review0000Scheduling of Administrative Review0000Scheduling of Foster Care Review0000Unknown00000Does Not Apply00000Other00000	0 0 0 0 0 0 0 0 0 0 0 0	0 0 0 0	0 0 0
Scheduling of Administrative Review0000Scheduling of Foster Care Review0000Unknown00000Does Not Apply00000Other00000	0 0 0 0 0 0 0 0 0 0	0 0 0	0 0 0
Scheduling of Foster Care Review 0 <	0 0 0 0 0 0 0 0	0 0 0	0 0
Unknown 0 </td <td>0 0 0 0 0 0</td> <td>0 0</td> <td>0</td>	0 0 0 0 0 0	0 0	0
Does Not Apply 0	0 0 0 0	0	
Other 0 0 0 0 0	0 0		0
		Ο	
Totals 51 2 2 67	0 1	0	0
		0	123
Special Proceedings			
	0 0	0	18
Petition Filed 6 0 0 3	0 0	0	9
	0 0	0	2
Scheduling of Administrative Review 2 0 0 0	0 0	0	2
Citation Processed 0 0 0 0	0 0	0	0
Notification of Paternity Processed 0 0 0 0	0 0	0	0
Scheduling of Foster Care Review 0 0 0 0	0 0	0	0
Unknown 0 0 0 0	0 0	0	0
Does Not Apply 0	0 0	0	0
Other 0 0 0 0	0 0	0	0
Totals 15 0 2 14	0 0	0	31
<u>Other</u>			
Petition Filed 6 2 0 10	0 0	0	18
Citation Processed 6 0 0 2	0 0	0	8
	0 0	0	0
Notification of Paternity Processed 0 0 0 0	0 0	0	0
Scheduling of Judicial Review 0 0 0 0	0 0	0	0
	0 0	0	0
Scheduling of Foster Care Review 0 0 0 0	0 0	0	0
	0 0	0	0
Does Not Apply 0 0 0 0	0 0	0	0
	0 0	0	0
Totals 12 2 0 12	0 0	0	26
All Intake Action Totals 243 9 4 163	62	0	427

	White Male	African American Male	Other Race Male	White Female	African American Female	Other Race Female	Unknown Race or Sex	Total	% of Total Children
Does Not Apply	169	8	3	126	5	2	0	313	99.68%
Juvenile Detention Facility	1	0	0	0	0	0	0	1	0.32%
Non-Secure Placement	0	0	0	0	0	0	0	0	0.00%
Jail - Complete Separation	0	0	0	0	0	0	0	0	0.00%
Jail - Partial Separation	0	0	0	0	0	0	0	0	0.00%
Jail - No Separation	0	0	0	0	0	0	0	0	0.00%
Psychiatric Hospital	0	0	0	0	0	0	0	0	0.00%
Unknown	0	0	0	0	0	0	0	0	0.00%
Other	0	0	0	0	0	0	0	0	0.00%
Totals	170	8	3	126	5	2	0	314	

Detention Statistics at Referral by Individual Child by Race and Sex for CY 2008

Detention Statistics at Referral by Individual Case for CY 2008

	Cases	% of Total Cases
Does Not Apply	382	99.74%
Juvenile Detention Facility	1	0.26%
Non-Secure Placement	0	0.00%
Jail - Complete Separation	0	0.00%
Jail - Partial Separation	0	0.00%
Jail - No Separation	0	0.00%
Psychiatric Hospital	0	0.00%
Unknown	0	0.00%
Other	0	0.00%
	383	100.00%

Detention Statistics above are reported separately by Child and by Case. One child may have multiple cases.

Does Not Apply: Refers to cases not eligible for detention due to the type of Referral or the decision not to detain.

	White Male	African American Male	Other Race Male	White Female	African American Female	Other Race Female	Unknown Race or Sex	Total	% of Total Children
Does Not Apply	169	8	3	126	5	2	0	313	99.68%
Jail	1	0	0	0	0	0	0	1	0.32%
Returned to Prior Living Arr	0	0	0	0	0	0	0	0	0.00%
Juvenile Detention Facility	0	0	0	0	0	0	0	0	0.00%
Shelter / Group Home	0	0	0	0	0	0	0	0	0.00%
Foster Family Home	0	0	0	0	0	0	0	0	0.00%
Psychiatric Hospital	0	0	0	0	0	0	0	0	0.00%
Unknown	0	0	0	0	0	0	0	0	0.00%
Other	0	0	0	0	0	0	0	0	0.00%
Totals	170	8	3	126	5	2	0	314	

Placement after Secure Detention Hearing by Individual Child by Race and Sex for CY 2008

Placement after Secure Detention Hearing by Individual Case for CY 2008

	Cases	% of Total Cases
Does Not Apply	382	99.74%
Jail	1	0.26%
Returned to Prior Living Arrangement	0	0.00%
Juvenile Detention Facility	0	0.00%
Shelter / Group Home	0	0.00%
Foster Family Home	0	0.00%
Psychiatric Hospital	0	0.00%
Unknown	0	0.00%
Other	0	0.00%
	383	100.00%

Detention Statistics above are reported separately by Child and by Case. One child may have multiple cases.

Does Not Apply: Refers to cases not eligible for detention due to the type of Referral or the decision not to detain.

Dispositional Procedures for CY 2008

Procedures used to Dispose or Adjust all Referrals

	Number	% of All Referrals
Formally Adjudicated	233	54.57%
Informally Adjusted	0	0.00%
Transfer to Adult Court Hearings and Charges Cleared	1	0.23%
Otherwise Handled	193	45.20%
	427	100.00%

Referrals Disposed by Formal Adjudicatory Proceedings

	Number	% of All Referrals
Dismissed	89	20.84%
Retired / Nolle Prosequi	76	17.80%
Complaint Substantiated Delinquent	45	10.54%
Complaint Substantiated Status Offender	10	2.34%
Complaint Substantiated Dependent/Neglect	13	3.04%
Complaint Substantiated Abused	0	0.00%
Complaint Substantiated Mentally III	0	0.00%
	233	54.56%

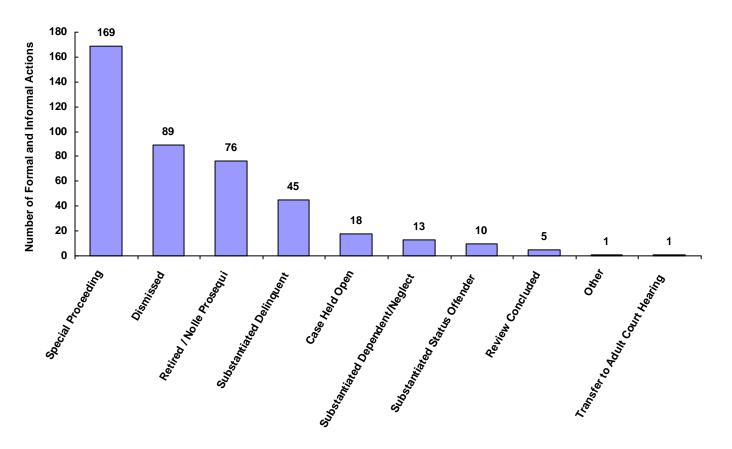
Referrals Disposed by Other Actions

	Number	% of All Referrals
Informal Adjustment	0	0.00%
Transfer to Adult Court Hearing	1	0.23%
Charges Cleared by Transfer to Adult Court	0	0.00%
Pretrial Diversion	0	0.00%
Special Proceeding	169	39.58%
Review Concluded	5	1.17%
Case Held Open	18	4.22%
Other	1	0.23%
Unknown	0	0.00%
	194	45.43%

Formal and Informal Actions by Race and Sex for CY 2008

	White Male	African American Male	Other Race Male	White Female	African American Female	Other Race Female	Unknown Race or Sex	Total	% of Total Referrals
Dismissed	63	4	0	20	2	0	0	89	20.84%
Retired / Nolle Prosequi	48	2	0	24	2	0	0	76	17.80%
Substantiated Delinquent	34	0	0	11	0	0	0	45	10.54%
Substantiated Status Offender	7	0	0	3	0	0	0	10	2.34%
Substantiated Dependent/Neglect	5	0	0	8	0	0	0	13	3.04%
Substantiated Abused	0	0	0	0	0	0	0	0	0.00%
Substantiated Mentally III	0	0	0	0	0	0	0	0	0.00%
Informal Adjustment	0	0	0	0	0	0	0	0	0.00%
Pretrial Diversion	0	0	0	0	0	0	0	0	0.00%
Transfer to Adult Court Hearing	0	0	0	0	0	1	0	1	0.23%
Cleared by Transfer to Adult Court	0	0	0	0	0	0	0	0	0.00%
Special Proceeding	74	2	2	88	2	1	0	169	39.58%
Review Concluded	2	1	0	2	0	0	0	5	1.17%
Case Held Open	9	0	2	7	0	0	0	18	4.22%
Unknown	0	0	0	0	0	0	0	0	0.00%
Other	1	0	0	0	0	0	0	1	0.23%
Totals	243	9	4	163	6	2	0	427	

Total Formal and Informal Actions



Formal and Informal Actions by Type of Offense, Race and Sex for CY 2008

	White Male	African American Male	Other Race Male	White Female	African American Female	Other Race Female	Unknown Race or Sex	Total
<u>Delinquent</u>								
Retired / Nolle Prosequi	33	2	0	7	2	0	0	44
Complaint Substantiated Delinquent	32	0	0	10	0	0	0	42
Dismissed	31	0	0	9	0	0	0	40
Special Proceeding	9	0	0	2	1	0	0	12
Transfer to Adult Court Hearing	0	0	0	0	0	1	0	1
Case Held Open	1	0	0	0	0	0	0	1
Complaint Substantiated Status Offender	0	0	0	0	0	0	0	0
Complaint Substantiated Dependent/Neglect	0	0	0	0	0	0	0	0
Complaint Substantiated Abused	0	0	0	0	0	0	0	0
Complaint Substantiated Mentally III	0	0	0	0	0	0	0	0
Informal Adjustment	0	0	0	0	0	0	0	0
Pretrial Diversion	0	0	0	0	0	0	0	0
Charges Cleared by Transfer to Adult Court	0	0	0	0	0	0	0	0
Review Concluded	0	0	0	0	0	0	0	0
Unknown	0	0	0	0	0	0	0	0
Other	0	0	0	0	0	0	0	0
Totals	106	2	0	28	3	1	0	140
Status								
Retired / Nolle Prosequi	14	0	0	11	0	0	0	25
Dismissed	16	2	0	2	1	0	0	21
Complaint Substantiated Status Offender	7	0	0	3	0	0	0	10
Special Proceeding	2	0	0	8	0	0	0	10
Complaint Substantiated Delinquent	1	0	0	1	0	0	0	2
Case Held Open	1	0	0	0	0	0	0	1
Other	1	0	0	0	0	0	0	1
Complaint Substantiated Dependent/Neglect	0	0	0	0	0	0	0	0
Complaint Substantiated Abused	0	0	0	0	0	0	0	0
Complaint Substantiated Mentally III	0	0	0	0	0	0	0	0
Informal Adjustment	0	0	0	0	0	0	0	0
Pretrial Diversion	0	0	0	0	0	0	0	0
Transfer to Adult Court Hearing	0	0	0	0	0	0	0	0
Charges Cleared by Transfer to Adult Court	0	0	0	0	0	0	0	0
· · · · · · · · · · · · · · · · · · ·	0	0	0	0	0	0	0	0
Review Concluded	0	0						
Review Concluded Unknown	0	0	0	0	0	0	0	0

Formal and Informal Actions by Type of Offense, Race and Sex for CY 2008

Dependency and Neglect Complaint Substantiated Dependent/Neglect Dismissed Special Proceeding Retired / Nolle Prosequi Complaint Substantiated Delinquent Complaint Substantiated Delinquent Complaint Substantiated Status Offender Complaint Substantiated Abused Complaint Substantiated Mentally III Informal Adjustment Pretrial Diversion Transfer to Adult Court Hearing Charges Cleared by Transfer to Adult Court Review Concluded Case Held Open Unknown Other Totals Dismissed Retired / Nolle Prosequi	5 5 7 0 0 0 0 0 0 0 0 0 0 0 0 0 0 0 0	0 1 0 0 0 0 0 0 0 0 0 0 0 0 0	0 0 0 0 0 0 0 0 0 0	8 5 4 0 0 0 0 0 0	0 1 1 0 0 0 0	0 0 0 0 0 0	0 0 0 0 0	12 0
Dismissed Special Proceeding Retired / Nolle Prosequi Complaint Substantiated Delinquent Complaint Substantiated Delinquent Complaint Substantiated Delinquent Complaint Substantiated Delinquent Complaint Substantiated Mentally III Informal Adjustment Pretrial Diversion Transfer to Adult Court Hearing Charges Cleared by Transfer to Adult Court Review Concluded Case Held Open Unknown Other Totals Other Violations Dismissed Retired / Nolle Prosequi	5 7 0 0 0 0 0 0 0 0 0 0 0 0 0 0	1 0 0 0 0 0 0 0 0 0 0 0 0	0 0 0 0 0 0 0 0 0	5 4 0 0 0 0	1 1 0 0 0 0	0 0 0 0 0	0 0 0 0	12 12 0
Dismissed Special Proceeding Retired / Nolle Prosequi Complaint Substantiated Delinquent Complaint Substantiated Delinquent Complaint Substantiated Delinquent Complaint Substantiated Delinquent Complaint Substantiated Mentally III Informal Adjustment Pretrial Diversion Transfer to Adult Court Hearing Charges Cleared by Transfer to Adult Court Review Concluded Case Held Open Unknown Other Totals Other Violations Dismissed Retired / Nolle Prosequi	5 7 0 0 0 0 0 0 0 0 0 0 0 0 0 0	1 0 0 0 0 0 0 0 0 0 0 0 0	0 0 0 0 0 0 0 0 0	5 4 0 0 0 0	1 1 0 0 0 0	0 0 0 0 0	0 0 0 0	12 12 0
Retired / Nolle Prosequi Complaint Substantiated Delinquent Complaint Substantiated Status Offender Complaint Substantiated Abused Complaint Substantiated Mentally III Informal Adjustment Pretrial Diversion Transfer to Adult Court Hearing Charges Cleared by Transfer to Adult Court Review Concluded Case Held Open Unknown Other Totals Dismissed Retired / Nolle Prosequi	7 0 0 0 0 0 0 0 0 0 0 0 0			4 0 0 0 0	0 0 0 0	0 0 0	0 0 0	12 0
Complaint Substantiated Delinquent Complaint Substantiated Status Offender Complaint Substantiated Abused Complaint Substantiated Mentally III Informal Adjustment Pretrial Diversion Transfer to Adult Court Hearing Charges Cleared by Transfer to Adult Court Review Concluded Case Held Open Unknown Other Totals Dismissed Retired / Nolle Prosequi	0 0 0 0 0 0 0 0 0 0	0 0 0 0 0 0 0	0 0 0 0 0 0	0 0 0 0	0 0 0	0 0 0	0 0	0
Complaint Substantiated Status Offender Complaint Substantiated Abused Complaint Substantiated Mentally III Informal Adjustment Pretrial Diversion Transfer to Adult Court Hearing Charges Cleared by Transfer to Adult Court Review Concluded Case Held Open Unknown Other Totals Other Violations Dismissed Retired / Nolle Prosequi	0 0 0 0 0 0 0	0 0 0 0 0	0 0 0 0	0	0 0 0	0	-	-
Complaint Substantiated Status Offender Complaint Substantiated Abused Complaint Substantiated Mentally III Informal Adjustment Pretrial Diversion Transfer to Adult Court Hearing Charges Cleared by Transfer to Adult Court Review Concluded Case Held Open Unknown Other Totals Other Violations Dismissed Retired / Nolle Prosequi	0 0 0 0 0 0 0	0 0 0 0 0	0 0 0 0	0	0	0	-	0
Complaint Substantiated Abused Complaint Substantiated Mentally III Informal Adjustment Pretrial Diversion Transfer to Adult Court Hearing Charges Cleared by Transfer to Adult Court Review Concluded Case Held Open Unknown Other Totals Other Violations Dismissed Retired / Nolle Prosequi	0 0 0 0 0	0 0 0 0	0 0 0	0	0		0	0
Complaint Substantiated Mentally III Informal Adjustment Pretrial Diversion Transfer to Adult Court Hearing Charges Cleared by Transfer to Adult Court Review Concluded Case Held Open Unknown Other Totals Other Violations Dismissed Retired / Nolle Prosequi	0 0 0 0	0 0 0	0	0	-	0	0	0
Pretrial Diversion Transfer to Adult Court Hearing Charges Cleared by Transfer to Adult Court Review Concluded Case Held Open Unknown Other Totals Other Violations Dismissed Retired / Nolle Prosequi	0 0 0 0	0	0		0	0	0	0
Transfer to Adult Court Hearing Charges Cleared by Transfer to Adult Court Review Concluded Case Held Open Unknown Other Totals Other Violations Dismissed Retired / Nolle Prosequi	0	-		0	0	0	0	0
Charges Cleared by Transfer to Adult Court Review Concluded Case Held Open Unknown Other Totals Other Violations Dismissed Retired / Nolle Prosequi	0	0	0	0	0	0	0	0
Review Concluded Case Held Open Unknown Other Totals Other Violations Dismissed Retired / Nolle Prosequi			0	0	0	0	0	0
Case Held Open Unknown Other Totals Other Violations Dismissed Retired / Nolle Prosequi		0	0	0	0	0	0	0
Unknown Other Totals Other Violations Dismissed Retired / Nolle Prosequi		0	0	0	0	0	0	0
Other Totals Totals Dismissed Retired / Nolle Prosequi	0	0	0	0	0	0	0	0
Totals <u>Other Violations</u> Dismissed Retired / Nolle Prosequi	0	0	0	0	0	0	0	0
Other Violations Dismissed Retired / Nolle Prosequi	0	0	0	0	0	0	0	0
Other Violations Dismissed Retired / Nolle Prosequi	17	1	0	17	2	0	0	37
Dismissed Retired / Nolle Prosequi	17		U	17	L	U	0	57
Dismissed Retired / Nolle Prosequi								
Retired / Nolle Prosequi	0	0	0	0	0	0	0	0
•	0	0	0	0	0	0	0	0
Complaint Substantiated Delinguent	0	0	0	0	0	0	0	0
Complaint Substantiated Status Offender	0	0	0	0	0	0	0	0
Complaint Substantiated Dependent/Neglect	0	0	0	0	0	0	0	0
Complaint Substantiated Abused	0	0	0	0	0	0	0	0
Complaint Substantiated Mentally III	0	0	0	0	0	0	0	0
Informal Adjustment	0	0	0	0	0	0	0	0
Pretrial Diversion	0	0	0	0	0	0	0	0 0
Transfer to Adult Court Hearing	0	0	0	0	0	0	0	0
Charges Cleared by Transfer to Adult Court	0	0	0	0	0	0	0	0
Special Proceeding	0	0	0	0	0	0	0	0
Review Concluded	0	0	0	0	0	0	0	0
Case Held Open	0	0	0	0	0	0	0	0
Unknown	0	0	0	0	0	0	0	0
Other	0	0	0	0	0	0	0	0
Totals	0	0	0	0	0	0	0	0

Formal and Informal Actions by Type of Offense, Race and Sex for CY 2008

Case Held Open 7 0 2 7 0 0 Dismissed 5 0 0 2 0 0 0 Retired / Nolle Prosequi 0 0 0 1 0 0 0 Complaint Substantiated Delinquent 0		White Male	African American Male	Other Race Male	White Female	African American Female	Other Race Female	Unknown Race or Sex	Tota
Case Held Open 7 0 2 7 0 0 Dismissed 5 0 0 2 0 0 Retired / Nolle Prosequi 0 0 0 1 0 0 Complaint Substantiated Delinquent 0 0 0 0 0 0 0 Complaint Substantiated Dependent/Neglect 0 0 0 0 0 0 0 Complaint Substantiated Abused 0 0 0 0 0 0 0 Complaint Substantiated Mentally III 0 0 0 0 0 0 0 0 Complaint Substantiated Mentally III 0 0 0 0 0 0 0 0 Transfer to Adult Court Hearing 0<	Special Proceedings								
Case Held Open 7 0 2 7 0 0 Dismissed 5 0 0 2 0 0 Retired / Nolle Prosequi 0 0 0 1 0 0 Complaint Substantiated Delinquent 0 0 0 0 0 0 0 Complaint Substantiated Dependent/Neglect 0 0 0 0 0 0 0 Complaint Substantiated Abused 0 0 0 0 0 0 0 Complaint Substantiated Mentally III 0 0 0 0 0 0 0 0 Complaint Substantiated Mentally III 0 0 0 0 0 0 0 0 Transfer to Adult Court Hearing 0<	Special Proceeding	52	2	2	69	0	1	0	12
Dismissed 5 0 0 2 0 0 Review Concluded 2 0 0 2 0 0 Review Concluded 2 0 0 0 0 0 Complaint Substantiated Delinquent 0 0 0 0 0 0 Complaint Substantiated Dependent/Neglect 0 0 0 0 0 0 Complaint Substantiated Dependent/Neglect 0 0 0 0 0 0 Complaint Substantiated Mentally III 0 0 0 0 0 0 0 Informal Adjustment 0 0 0 0 0 0 0 0 Transfer to Adult Court Hearing 0 <									1
Review Concluded 2 0 0 2 0 0 Retired / Nolle Prosequi 0									-
Retired / Nolle Prosequi 0 0 0 1 0 0 0 Complaint Substantiated Delinquent 0 0 0 0 0 0 Complaint Substantiated Dependent/Neglect 0 0 0 0 0 0 0 Complaint Substantiated Abused 0 0 0 0 0 0 0 Complaint Substantiated Mentally III 0 0 0 0 0 0 0 0 Informal Adjustment 0 0 0 0 0 0 0 0 0 Transfer to Adult Court Hearing 0	Review Concluded								
Complaint Substantiated Delinquent 0	Retired / Nolle Prosequi			0		0	0	0	
Complaint Substantiated Status Offender 0	Complaint Substantiated Delinguent				0	0		0	
Complaint Substantiated Dependent/Neglect 0		0				0		0	
Complaint Substantiated Mentally III 0	Complaint Substantiated Dependent/Neglect					-			
Complaint Substantiated Mentally III 0									
Informal Adjustment 0 0 0 0 0 0 0 Pretrial Diversion 0 0 0 0 0 0 0 Transfer to Adult Court Hearing 0 0 0 0 0 0 0 0 Charges Cleared by Transfer to Adult Court 0 0 0 0 0 0 0 0 0 Other 0 0 0 0 0 0 0 0 0 0 Dismissed 66 1 0 2 0 <td< td=""><td>•</td><td></td><td></td><td></td><td></td><td></td><td></td><td></td><td></td></td<>	•								
Pretrial Diversion 0 0 0 0 0 0 0 Transfer to Adult Court 0 0 0 0 0 0 0 Charges Cleared by Transfer to Adult Court 0									
Transfer to Adult Court Hearing 0					-	-		-	
Charges Cleared by Transfer to Adult Court 0<	Transfer to Adult Court Hearing	0			0	0	0	0	
Unknown 0 </td <td>Charges Cleared by Transfer to Adult Court</td> <td></td> <td>0</td> <td></td> <td>0</td> <td>0</td> <td></td> <td>0</td> <td></td>	Charges Cleared by Transfer to Adult Court		0		0	0		0	
Other 0 <td></td> <td>0</td> <td></td> <td>0</td> <td>0</td> <td>0</td> <td></td> <td>0</td> <td></td>		0		0	0	0		0	
Other Dismissed 6 1 0 2 0 0 0 Special Proceeding 4 0 0 5 0 0 0 Retired / Nolle Prosequi 1 0 0 5 0 0 0 Complaint Substantiated Delinquent 1 0 0 0 0 0 0 0 Complaint Substantiated Status Offender 0	Other	0			0	0			
Other Dismissed 6 1 0 2 0 0 0 Special Proceeding 4 0 0 5 0 0 0 Retired / Nolle Prosequi 1 0 0 5 0 0 0 Complaint Substantiated Delinquent 1 0 0 0 0 0 0 0 Complaint Substantiated Status Offender 0	Totala	22	0	4	04	0		0	15
Special Proceeding 4 0 0 5 0 0 0 Retired / Nolle Prosequi 1 0 0 5 0 0 0 Complaint Substantiated Delinquent 1 0 0 0 0 0 0 Review Concluded 0 1 0 0 0 0 0 0 Complaint Substantiated Status Offender 0 0 0 0 0 0 0 0 Complaint Substantiated Dependent/Neglect 0 0 0 0 0 0 0 0 Complaint Substantiated Abused 0	<u>Other</u>								
Retired / Nolle Prosequi 1 0 0 5 0 0 0 Complaint Substantiated Delinquent 1 0 0 0 0 0 0 Review Concluded 0 1 0 0 0 0 0 0 Complaint Substantiated Status Offender 0 0 0 0 0 0 0 Complaint Substantiated Dependent/Neglect 0 0 0 0 0 0 0 Complaint Substantiated Abused 0 0 0 0 0 0 0 Complaint Substantiated Mentally III 0 0 0 0 0 0 0 Informal Adjustment 0 0 0 0 0 0 0 0 Pretrial Diversion 0 0 0 0 0 0 0 0 Charges Cleared by Transfer to Adult Court 0 0 0 0 0 0 0 0 Unknown 0 0 0 0 0	Dismissed	6	1	0	2	0	0	0	
Complaint Substantiated Delinquent 1 0 0 0 0 0 Review Concluded 0 1 0 0 0 0 0 Complaint Substantiated Status Offender 0 0 0 0 0 0 0 0 Complaint Substantiated Dependent/Neglect 0 0 0 0 0 0 0 0 Complaint Substantiated Abused 0 0 0 0 0 0 0 0 0 Complaint Substantiated Mentally III 0	Special Proceeding	4	0	0	5	0	0	0	
Review Concluded 0 1 0 0 0 0 0 Complaint Substantiated Status Offender 0	Retired / Nolle Prosequi	1	0	0	5	0	0	0	
Complaint Substantiated Status Offender 0 <td>Complaint Substantiated Delinquent</td> <td>1</td> <td>0</td> <td>0</td> <td>0</td> <td>0</td> <td>0</td> <td>0</td> <td></td>	Complaint Substantiated Delinquent	1	0	0	0	0	0	0	
Complaint Substantiated Dependent/Neglect 0	Review Concluded	0	1	0	0	0	0	0	
Complaint Substantiated Abused 0 <th< td=""><td>Complaint Substantiated Status Offender</td><td></td><td>0</td><td>0</td><td></td><td>0</td><td></td><td></td><td></td></th<>	Complaint Substantiated Status Offender		0	0		0			
Complaint Substantiated Mentally III 0	Complaint Substantiated Dependent/Neglect	0	0	0	0	0	0	0	
Informal Adjustment 0	Complaint Substantiated Abused	0	0	0	0	0	0	0	
Pretrial Diversion 0	Complaint Substantiated Mentally III	0	0	0	0	0	0	0	
Transfer to Adult Court Hearing 0 0 0 0 0 0 0 Charges Cleared by Transfer to Adult Court 0 0 0 0 0 0 0 Case Held Open 0 0 0 0 0 0 0 0 Unknown 0 0 0 0 0 0 0 0 Other 0 0 0 0 0 0 0 0	Informal Adjustment		0	0	0	0	0	0	
Charges Cleared by Transfer to Adult Court 0 0 0 0 0 0 0 0 0 Case Held Open 0 <td>Pretrial Diversion</td> <td>0</td> <td>0</td> <td>0</td> <td>0</td> <td>0</td> <td>0</td> <td>0</td> <td></td>	Pretrial Diversion	0	0	0	0	0	0	0	
Case Held Open 0	Transfer to Adult Court Hearing	0	0	0	0	0	0	0	
Unknown 0 </td <td>Charges Cleared by Transfer to Adult Court</td> <td>0</td> <td>0</td> <td>0</td> <td>0</td> <td>0</td> <td>0</td> <td>0</td> <td></td>	Charges Cleared by Transfer to Adult Court	0	0	0	0	0	0	0	
Unknown 0 </td <td>Case Held Open</td> <td>0</td> <td>0</td> <td>0</td> <td>0</td> <td>0</td> <td>0</td> <td>0</td> <td></td>	Case Held Open	0	0	0	0	0	0	0	
Totals 12 2 0 12 0 0 0	Unknown								
	Other	0	0	0	0	0	0	0	
	Totals	12	2	0	12	0	0	0	2
All Action Totals 243 9 4 163 6 2 0	All Action Totals	243	9		163	6	2	0	42

	White Male	African American Male	Other Race Male	White Female	African American Female	Other Race Female	Unknown Race or Sex	Total
Offenses Against Persons								
Retired / Nolle Prosequi	11	1	0	0	2	0	0	14
Complaint Substantiated Delinquent	5	0	0	5	0	0	0	10
Dismissed	4	0	0	1	0	0	0	5
Special Proceeding	1	0	0	0	1	0	0	2
Complaint Substantiated Status Offender	0	0	0	0	0	0	0	0
Complaint Substantiated Dependent/Neglect	0	0	0	0	0	0	0	0
Complaint Substantiated Abused	0	0	0	0	0	0	0	0
Complaint Substantiated Mentally III	0	0	0	0	0	0	0	0
Informal Adjustment	0	0	0	0	0	0	0	0
Pretrial Diversion	0	0	0	0	0	0	0	0
Transfer to Adult Court Hearing	0	0	0	0	0	0	0	0
Charges Cleared by Transfer to Adult Court	0	0	0	0	0	0	0	0
Review Concluded	0	0	0	0	0	0	0	0
Case Held Open	0	0	0	0	0	0	0	0
Unknown	0	0	0	0	0	0	0	0
Other	0	0	0	0	0	0	0	0
Totals	21	1	0	6	3	0	0	31
Offenses Against Property Complaint Substantiated Delinquent Retired / Nolle Prosequi	14 9	0	0	4	0	0 0	0 0	18 11
Dismissed	6	0	0	3	0	0	0	9
Special Proceeding	1	0	0	1	0	0	0	2
Transfor to Adult Court Llooring	0	0	0	0	0	1	0	1
Transfer to Adult Court Hearing								
Case Held Open	1	0	0	0	0	0	0	
	1 0	0 0	0 0	0 0	0 0	0 0	0 0	1
Case Held Open		-	-	-		-	-	1 0
Case Held Open Complaint Substantiated Status Offender	0 0	0	0	0	0	0	0	1 0 0
Case Held Open Complaint Substantiated Status Offender Complaint Substantiated Dependent/Neglect	0	0	0	0	0 0	0	0	1 0 0
Case Held Open Complaint Substantiated Status Offender Complaint Substantiated Dependent/Neglect Complaint Substantiated Abused	0 0 0	0 0 0	0 0 0	0 0 0	0 0 0	0 0 0	0 0 0	1 0 0 0 0
Case Held Open Complaint Substantiated Status Offender Complaint Substantiated Dependent/Neglect Complaint Substantiated Abused Complaint Substantiated Mentally III	0 0 0 0	0 0 0 0	0 0 0 0	0 0 0 0	0 0 0 0	0 0 0 0	0 0 0 0	1 0 0 0 0
Case Held Open Complaint Substantiated Status Offender Complaint Substantiated Dependent/Neglect Complaint Substantiated Abused Complaint Substantiated Mentally III Informal Adjustment	0 0 0 0	0 0 0 0 0	0 0 0 0 0	0 0 0 0 0	0 0 0 0	0 0 0 0 0	0 0 0 0 0	1 0 0 0 0 0
Case Held Open Complaint Substantiated Status Offender Complaint Substantiated Dependent/Neglect Complaint Substantiated Abused Complaint Substantiated Mentally III Informal Adjustment Pretrial Diversion	0 0 0 0 0	0 0 0 0 0 0	0 0 0 0 0	0 0 0 0 0 0	0 0 0 0 0 0	0 0 0 0 0	0 0 0 0 0 0	1 0 0 0 0 0 0 0 0
Case Held Open Complaint Substantiated Status Offender Complaint Substantiated Dependent/Neglect Complaint Substantiated Abused Complaint Substantiated Mentally III Informal Adjustment Pretrial Diversion Charges Cleared by Transfer to Adult Court	0 0 0 0 0 0 0	0 0 0 0 0 0 0	0 0 0 0 0 0 0 0	0 0 0 0 0 0 0	0 0 0 0 0 0 0	0 0 0 0 0 0 0		1 0 0 0 0 0 0 0 0
Case Held Open Complaint Substantiated Status Offender Complaint Substantiated Dependent/Neglect Complaint Substantiated Abused Complaint Substantiated Mentally III Informal Adjustment Pretrial Diversion Charges Cleared by Transfer to Adult Court Review Concluded	0 0 0 0 0 0 0 0 0				0 0 0 0 0 0 0 0 0	0 0 0 0 0 0 0 0 0 0		1 0 0 0 0 0 0 0 0 0 0 0 0 0 0 0

	White Male	African American Male	Other Race Male	White Female	African American Female	Other Race Female	Unknown Race or Sex	Total
Illegal Conduct								
Dismissed	21	0	0	5	0	0	0	26
Retired / Nolle Prosequi	13	0	0	6	0	0	0	19
Complaint Substantiated Delinquent	13	0	0	1	0	0	0	14
Special Proceeding	7	0	0	1	0	0	0	8
Complaint Substantiated Status Offender	0	0	0	0	0	0	0	0
Complaint Substantiated Dependent/Neglect	0	0	0	0	0	0	0	0
Complaint Substantiated Abused	0	0	0	0	0	0	0	0
Complaint Substantiated Mentally III	0	0	0	0	0	0	0	0
Informal Adjustment	0	0	0	0	0	0	0	0
Pretrial Diversion	0	0	0	0	0	0	0	0
Transfer to Adult Court Hearing	0	0	0	0	0	0	0	0
Charges Cleared by Transfer to Adult Court	0	0	0	0	0	0	0	0
Review Concluded	0	0	0	0	0	0	0	0
Case Held Open	0	0	0	0	0	0	0	0
Unknown	0	0	0	0	0	0	0	0
Other	0	0	0	0	0	0	0	0
Totals	54	0	0	13	0	0	0	67
Status Offenses Retired / Nolle Prosequi Dismissed	14 16	0 2	0	11 2	0 1	0	0 0	25 21
Complaint Substantiated Status Offender	7	0	0	3	0	0	0	10
Special Proceeding	2	0	0	8	0	0	0	10
Complaint Substantiated Delinquent	1	0	0	1	0	0	0	2
Case Held Open	1	0	0	0	0	0	0	1
Other	1	0	0	0	0	0	0	1
Complaint Substantiated Dependent/Neglect	0	0	0	0	0	0	0	0
Complaint Substantiated Abused	0	0	0	0	0	0	0	0
Complaint Substantiated Mentally III	0	0	0	0	0	0	0	0
Informal Adjustment	0	0	0	0	0	0	0	0
Pretrial Diversion	0	0	0	0	0	0	0	0
	0	0	0	0	0	0	0	0
Transfer to Adult Court Hearing				0	0	0	0	0
Transfer to Adult Court Hearing Charges Cleared by Transfer to Adult Court	0	0	0	0	•			•
-	0 0	0 0	0	0	0	0	0	-
Charges Cleared by Transfer to Adult Court								0

	White Male	African American Male	Other Race Male	White Female	African American Female	Other Race Female	Unknown Race or Sex	Total
Dependency/Neglect								
Complaint Substantiated Dependent/Neglect	5	0	0	8	0	0	0	13
Dismissed	5	1	0	5	1	0	0	12
Special Proceeding	7	0	0	4	1	0	0	12
Retired / Nolle Prosequi	0	0	0	0	0	0	0	0
Complaint Substantiated Delinquent	0	0	0	0	0	0	0	0
Complaint Substantiated Status Offender	0	0	0	0	0	0	0	0
Complaint Substantiated Abused	0	0	0	0	0	0	0	0
Complaint Substantiated Mentally III	0	0	0	0	0	0	0	0
Informal Adjustment	0	0	0	0	0	0	0	0
Pretrial Diversion	0	0	0	0	0	0	0	0
Transfer to Adult Court Hearing	0	0	0	0	0	0	0	0
Charges Cleared by Transfer to Adult Court	0	0	0	0	0	0	0	0
Review Concluded	0	0	0	0	0	0	0	0
Case Held Open	0	0	0	0	0	0	0	0
Unknown	0	0	0	0	0	0	0	0
Other	0	0	0	0	0	0	0	0
Totals	17	1	0	17	2	0	0	37
Other Violation Proceedings Dismissed Retired / Nolle Prosequi	0	0	0	0	0 0	0	0	0
Complaint Substantiated Delinguent	0	0	0	0	0	0	0	0
Complaint Substantiated Status Offender	0	0	0	0	0	0	0	0
Complaint Substantiated Dependent/Neglect	0	0	0	0	0	0	0	0
Complaint Substantiated Abused	0	0	0	0	0	0	0	0
Complaint Substantiated Mentally III	0	0	0	0	0	0	0	0
Informal Adjustment	0	0	0	0	0	0	0	0
Pretrial Diversion	0	0	0	0	0	0	0	0
Transfer to Adult Court Hearing	0	0	0	0	0	0	0	0
Charges Cleared by Transfer to Adult Court	0	0	0	0	0	0	0	0
Special Proceeding	0	0	0	0	0	0	0	0
Review Concluded	0	0	0	0	0	0	0	0
Case Held Open	0	0	0	0	0	0	0	0
	0	0	0	0	0	0	0	0
Unknown	0	0	0	0	0	0	0	0
Unknown Other	0	0	0	0	0	0	0	0

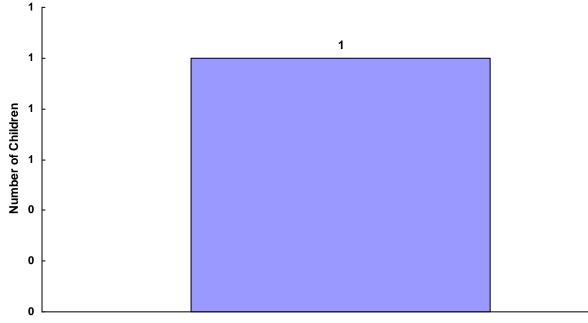
	White Male	African American Male	Other Race Male	White Female	African American Female	Other Race Female	Unknown Race or Sex	Total
Parentage								
Special Proceeding	46	2	2	64	0	1	0	115
Dismissed	5	0	0	2	0	0	0	7
Retired / Nolle Prosequi	0	0	0	1	0	0	0	1
Complaint Substantiated Delinquent	0	0	0	0	0	0	0	0
Complaint Substantiated Status Offender	0	0	0	0	0	0	0	0
Complaint Substantiated Dependent/Neglect	0	0	0	0	0	0	0	0
Complaint Substantiated Abused	0	0	0	0	0	0	0	0
Complaint Substantiated Mentally III	0	0	0	0	0	0	0	0
Informal Adjustment	0	0	0	0	0	0	0	0
Pretrial Diversion	0	0	0	0	0	0	0	0
Transfer to Adult Court Hearing	0	0	0	0	0	0	0	0
Charges Cleared by Transfer to Adult Court	0	0	0	0	0	0	0	0
Review Concluded	0	0	0	0	0	0	0	0
Case Held Open	0	0	0	0	0	0	0	0
Unknown	0	0	0	0	0	0	0	0
Other	0	0	0	0	0	0	0	0
Totals	51	2	2	67	0	1	0	123
Special Proceedings Case Held Open Special Proceeding	7 6	0 0	2 0	7 5	0 0	0	0 0	16 11
Review Concluded	2	0	0	2	0	0	0	
Dismissed		-					0	4
	0	0			0		0	
Retired / Nolle Prosequi	0 0	0 0	0	0	0 0	0	0	0
Retired / Nolle Prosequi			0	0 0	0 0 0	0	0	0
	0	0	0 0	0	0	0 0	0 0	0 0 0
Retired / Nolle Prosequi Complaint Substantiated Delinquent	0 0	0 0	0 0 0	0 0 0	0 0	0 0 0	0 0 0	0 0 0
Retired / Nolle Prosequi Complaint Substantiated Delinquent Complaint Substantiated Status Offender	0 0 0	0 0 0	0 0 0	0 0 0	0 0 0	0 0 0	0 0 0 0	0 0 0 0
Retired / Nolle Prosequi Complaint Substantiated Delinquent Complaint Substantiated Status Offender Complaint Substantiated Dependent/Neglect	0 0 0 0	0 0 0	0 0 0 0	0 0 0 0	0 0 0 0	0 0 0 0	0 0 0 0 0	0 0 0 0 0
Retired / Nolle Prosequi Complaint Substantiated Delinquent Complaint Substantiated Status Offender Complaint Substantiated Dependent/Neglect Complaint Substantiated Abused	0 0 0 0	0 0 0 0	0 0 0 0 0	0 0 0 0 0 0	0 0 0 0	0 0 0 0 0	0 0 0 0 0	0 0 0 0 0 0 0
Retired / Nolle Prosequi Complaint Substantiated Delinquent Complaint Substantiated Status Offender Complaint Substantiated Dependent/Neglect Complaint Substantiated Abused Complaint Substantiated Mentally III	0 0 0 0 0 0	0 0 0 0 0 0	0 0 0 0 0 0 0	0 0 0 0 0 0	0 0 0 0 0 0	0 0 0 0 0 0 0	0 0 0 0 0 0 0	0 0 0 0 0 0 0
Retired / Nolle Prosequi Complaint Substantiated Delinquent Complaint Substantiated Status Offender Complaint Substantiated Dependent/Neglect Complaint Substantiated Abused Complaint Substantiated Mentally III Informal Adjustment	0 0 0 0 0 0 0 0	0 0 0 0 0 0 0	0 0 0 0 0 0 0 0	0 0 0 0 0 0 0 0 0	0 0 0 0 0 0 0	0 0 0 0 0 0 0 0	0 0 0 0 0 0 0 0	0 0 0 0 0 0 0 0 0 0 0
Retired / Nolle Prosequi Complaint Substantiated Delinquent Complaint Substantiated Status Offender Complaint Substantiated Dependent/Neglect Complaint Substantiated Abused Complaint Substantiated Mentally III Informal Adjustment Pretrial Diversion	0 0 0 0 0 0 0 0 0 0	0 0 0 0 0 0 0 0	0 0 0 0 0 0 0 0 0 0 0	0 0 0 0 0 0 0 0 0 0 0 0	0 0 0 0 0 0 0 0 0	0 0 0 0 0 0 0 0 0 0 0	0 0 0 0 0 0 0 0 0 0	
Retired / Nolle Prosequi Complaint Substantiated Delinquent Complaint Substantiated Status Offender Complaint Substantiated Dependent/Neglect Complaint Substantiated Abused Complaint Substantiated Mentally III Informal Adjustment Pretrial Diversion Transfer to Adult Court Hearing	0 0 0 0 0 0 0 0 0 0	0 0 0 0 0 0 0 0 0	0 0 0 0 0 0 0 0 0 0 0 0	0 0 0 0 0 0 0 0 0 0 0 0 0 0	0 0 0 0 0 0 0 0 0 0 0	0 0 0 0 0 0 0 0 0 0 0 0	0 0 0 0 0 0 0 0 0 0 0 0 0	0 0 0 0 0 0 0 0 0 0 0 0 0 0 0
Retired / Nolle Prosequi Complaint Substantiated Delinquent Complaint Substantiated Status Offender Complaint Substantiated Dependent/Neglect Complaint Substantiated Abused Complaint Substantiated Mentally III Informal Adjustment Pretrial Diversion Transfer to Adult Court Hearing Charges Cleared by Transfer to Adult Court	0 0 0 0 0 0 0 0 0 0 0 0 0 0	0 0 0 0 0 0 0 0 0 0 0 0 0	0 0 0 0 0 0 0 0 0 0 0 0 0 0 0	0 0 0 0 0 0 0 0 0 0 0 0 0 0 0	0 0 0 0 0 0 0 0 0 0 0	0 0 0 0 0 0 0 0 0 0 0 0 0 0	0 0 0 0 0 0 0 0 0 0 0 0 0 0	4 00 00 00 00 00 00 00 00 00 00 00 00

	White Male	African American Male	Other Race Male	White Female	African American Female	Other Race Female	Unknown Race or Sex	Total
Other								
Dismissed	6	1	0	2	0	0	0	9
Special Proceeding	4	0	0	5	0	0	0	9
Retired / Nolle Prosequi	1	0	0	5	0	0	0	6
Complaint Substantiated Delinquent	1	0	0	0	0	0	0	1
Review Concluded	0	1	0	0	0	0	0	1
Complaint Substantiated Status Offender	0	0	0	0	0	0	0	0
Complaint Substantiated Dependent/Neglect	0	0	0	0	0	0	0	0
Complaint Substantiated Abused	0	0	0	0	0	0	0	0
Complaint Substantiated Mentally III	0	0	0	0	0	0	0	0
Informal Adjustment	0	0	0	0	0	0	0	0
Pretrial Diversion	0	0	0	0	0	0	0	0
Transfer to Adult Court Hearing	0	0	0	0	0	0	0	0
Charges Cleared by Transfer to Adult Court	0	0	0	0	0	0	0	0
Case Held Open	0	0	0	0	0	0	0	0
Unknown	0	0	0	0	0	0	0	0
Other	0	0	0	0	0	0	0	0
Totals	12	2	0	12	0	0	0	26
All Action Totals	243	9	4	163	6	2	0	427

Children Transferred to Adult Court by Age at Disposition Date, Race and Sex for CY 2008 Total Children = 314

	White Male	African American Male	Other Race Male	White Female	African American Female	Other Race Female	Unknown Race or Sex	Total	% of All Children Referred
Age Under 1	0	0	0	0	0	0	0	0	0.00%
Age 1	0	0	0	0	0	0	0	0	0.00%
Age 2	0	0	0	0	0	0	0	0	0.00%
Age 3	0	0	0	0	0	0	0	0	0.00%
Age 4	0	0	0	0	0	0	0	0	0.00%
Age 5	0	0	0	0	0	0	0	0	0.00%
Age 6	0	0	0	0	0	0	0	0	0.00%
Age 7	0	0	0	0	0	0	0	0	0.00%
Age 8	0	0	0	0	0	0	0	0	0.00%
Age 9	0	0	0	0	0	0	0	0	0.00%
Age 10	0	0	0	0	0	0	0	0	0.00%
Age 11	0	0	0	0	0	0	0	0	0.00%
Age 12	0	0	0	0	0	0	0	0	0.00%
Age 13	0	0	0	0	0	0	0	0	0.00%
Age 14	0	0	0	0	0	0	0	0	0.00%
Age 15	0	0	0	0	0	0	0	0	0.00%
Age 16	0	0	0	0	0	0	0	0	0.00%
Age 17	0	0	0	0	0	0	0	0	0.00%
Age 18	0	0	0	0	0	1	0	1	0.32%
Age 19 and Over	0	0	0	0	0	0	0	0	0.00%
Totals	0	0	0	0	0	1	0	1	

Total Children Transferred to Adult Court



Age 18

Outcomes by Type Of Disposition, Race and Sex for CY 2008

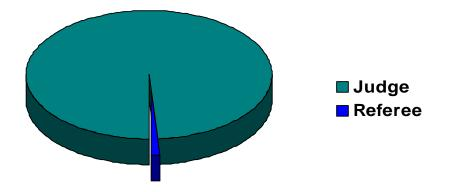
	White Male	African American Male	Other Race Male	White Female	African American Female	Other Race Female	Unknown Race or Sex	Total
General Action Codes								
Case Dismissed	59	4	1	22	2	0	0	88
Case Retired or Nolle Prosequi	30	2	0	18	2	0	0	52
Public Service	30	0	0	17	1	0	0	48
Held Open For Review	18	0	1	13	0	0	0	32
Referred for Alcohol and Drug Counseling	19	0	0	1	0	0	0	20
Warned / Counseled	11	0	0	7	0	0	0	18
Referred for Mental Health Counseling	8	1	0	2	0	0	0	11
Supervision / Probation to Juvenile Court	6	0	0	3	0	0	0	ç
Restitution	5	0	0	4	0	0	0	ę
Court Defined Curfew	6	0	0	2	0	0	0	8
No Contact Order	2	0	0	3	0	0	0	Į
Referred to Defensive Driving School	1	0	0	3	0	0	0	
Fine	2	0	0	2	0	0	0	4
Referral to Another Entity for Superv/Servc	2	0	0	1	0	0	0	:
Referral to Juvenile Court Educ-Based Pgm	0	0	0	1	0	0	0	•
Driver's License Held Informally	1	0	0	0	0	0	0	1
Probation to Parents	0	0	0	0	0	0	0	(
Referred to Alternative School	0	0	0	0	0	0	0	(
Referred to Private Child Agency	0	0	0	0	0	0	0	(
Referred to Alcohol Safety School	0	0	0	0	0	0	0	(
Voluntary Placement with DMHMR	0	0	0	0	0	0	0	(
Private Mental Health Placement	0	0	0	0	0	0	0	(
Private MR Placement	0	0	0	0	0	0	0	(
Placement with City/Cnty Agcy/Facility	0	0	0	0	0	0	0	(
Placement with Relative / Other Individual	0	0	0	0	0	0	0	(
Runaway Returned	0	0	0	0	0	0	0	(
njunction Other than No Contact Order	0	0	0	0	0	0	0	(
House Arrest	0	0	0	0	0	0	0	(
Dismissed from Informal Adjustment	0	0	0	0	0	0	0	(
Dismissed from Pretrial Diversion	0	0	0	0	0	0	0	(
Released from Probation	0	0	0	0	0	0	0	(
Totals	200	7	2	99	5	0	0	313

Outcomes by Type Of Disposition, Race and Sex for CY 2008

	White Male	African American Male	Other Race Male	White Female	African American Female	Other Race Female	Unknown Race or Sex	Total
Formal Action Codes								
Placed Under a Valid Court Order	6	0	0	10	0	0	0	16
DCS Commitment - Suspended	9	0	0	5	0	0	0	14
DCS Commitment - Custody	10	0	0	1	0	0	0	11
DCS Probation	5	0	0	0	0	0	0	ļ
Transfer to Another Juvenile Court for Dispo	2	0	0	0	0	0	0	1
Parental Rights Terminated	1	0	0	1	0	0	0	:
Transferred to Adult Court	0	0	0	0	0	1	0	
DMHMR Involuntary Commitment	0	0	0	0	0	0	0	(
DCS Commitment - Determinate	0	0	0	0	0	0	0	
DCS Intensive Probation	0	0	0	0	0	0	0	(
Other Intensive Probation	0	0	0	0	0	0	0	(
Supervision by DCS	0	0	0	0	0	0	0	
Parental Rights Not Terminated	0	0	0	0	0	0	0	(
Totals	33	0	0	17	0	1	0	5
Special Proceedings Court Costs	103	3	2	110	1	1	0	22
Court Costs	103	3	2	110	1	1	0	
Court Costs Child Support Amended	28	1	1	53	0	1	0	84
Court Costs Child Support Amended Custody Changed	28 15	1 0	1 0	53 13	0 1	1 0	0 0	220 84 29
Court Costs Child Support Amended Custody Changed Child Support Granted	28 15 7	1 0 1	1 0 1	53 13 6	0 1 0	1 0 0	0 0 0	84 29 14
Court Costs Child Support Amended Custody Changed Child Support Granted Visitation Changed	28 15 7 4	1 0 1 0	1 0 1 0	53 13 6 3	0 1 0 0	1 0 0 0	0 0 0 0	84 29 19
Court Costs Child Support Amended Custody Changed Child Support Granted Visitation Changed Order of Reference to DCS	28 15 7 4 0	1 0 1 0 0	1 0 1 0 0	53 13 6 3 2	0 1 0 0	1 0 0 0 0	0 0 0 0	84 29 19
Court Costs Child Support Amended Custody Changed Child Support Granted Visitation Changed Order of Reference to DCS Custody Unchanged	28 15 7 4 0	1 0 1 0 0 0	1 0 1 0 0 0	53 13 6 3 2 1	0 1 0 0 0	1 0 0 0 0	0 0 0 0 0	8 29 19
Court Costs Child Support Amended Custody Changed Child Support Granted Visitation Changed Order of Reference to DCS Custody Unchanged Paternity Determined / Child Legitimated	28 15 7 4 0 1	1 0 1 0 0 0 0	1 0 1 0 0 0	53 13 6 3 2 1 0	0 1 0 0 0 0 0	1 0 0 0 0 0 0	0 0 0 0 0 0 0	84 29 14
Court Costs Child Support Amended Custody Changed Child Support Granted Visitation Changed Order of Reference to DCS Custody Unchanged Paternity Determined / Child Legitimated Foster Care Terminated	28 15 7 4 0 1 1 1 0	1 0 1 0 0 0 0 0	1 0 1 0 0 0 0 0	53 13 6 3 2 1 0 0	0 1 0 0 0 0 0 0	1 0 0 0 0 0 0 0	0 0 0 0 0 0 0 0	84 29 11 2 2 2 2 2
Court Costs Child Support Amended Custody Changed Child Support Granted Visitation Changed Order of Reference to DCS Custody Unchanged Paternity Determined / Child Legitimated Foster Care Terminated Foster Care Continued	28 15 7 4 0 1 1 1 0 0	1 0 1 0 0 0 0 0 0 0 0	1 0 1 0 0 0 0 0 0 0	53 13 6 3 2 1 0 0 0 0	0 1 0 0 0 0 0 0 0 0 0 0	1 0 0 0 0 0 0 0 0 0	0 0 0 0 0 0 0 0 0 0	84 29 11 2 2 2 2 2 2 2 2 2 2 2 2 2 2 2 2 2
Court Costs Child Support Amended Custody Changed Child Support Granted Visitation Changed Order of Reference to DCS Custody Unchanged Paternity Determined / Child Legitimated Foster Care Terminated Foster Care Continued Visitation Unchanged	28 15 7 4 0 1 1 1 0 0 0	1 0 1 0 0 0 0 0 0 0 0 0 0 0	1 0 0 0 0 0 0 0 0 0 0 0	53 13 6 3 2 1 0 0 0 0 0	0 1 0 0 0 0 0 0 0 0 0 0 0	1 0 0 0 0 0 0 0 0 0 0 0 0	0 0 0 0 0 0 0 0 0 0 0 0	
Court Costs Child Support Amended Custody Changed Child Support Granted Visitation Changed Order of Reference to DCS Custody Unchanged Paternity Determined / Child Legitimated Foster Care Terminated Foster Care Continued Visitation Unchanged Voluntary Acknowledgement of Paternity	28 15 7 4 0 1 1 0 0 0 0 0	1 0 1 0 0 0 0 0 0 0 0 0 0 0 0 0	1 0 1 0 0 0 0 0 0 0 0 0 0 0 0	53 13 6 3 2 1 0 0 0 0 0 0 0	0 1 0 0 0 0 0 0 0 0 0 0 0 0 0 0	1 0 0 0 0 0 0 0 0 0 0 0 0 0 0	0 0 0 0 0 0 0 0 0 0 0 0 0 0 0	
Court Costs Child Support Amended Custody Changed Child Support Granted Visitation Changed Order of Reference to DCS Custody Unchanged Paternity Determined / Child Legitimated Foster Care Terminated Foster Care Continued Visitation Unchanged Voluntary Acknowledgement of Paternity Paternity Not Determ/Child Not Legitimated	28 15 7 4 0 1 1 0 0 0 0 0 0 0 0 0	1 0 1 0 0 0 0 0 0 0 0 0 0 0 0 0 0 0 0 0	1 0 1 0 0 0 0 0 0 0 0 0 0 0 0 0 0 0	53 13 6 3 2 1 0 0 0 0 0 0 0 0 0 0 0	0 1 0 0 0 0 0 0 0 0 0 0 0 0 0 0 0 0 0 0	1 0 0 0 0 0 0 0 0 0 0 0 0 0 0 0 0 0 0 0	0 0 0 0 0 0 0 0 0 0 0 0 0 0 0 0 0	
Court Costs Child Support Amended Custody Changed Child Support Granted Visitation Changed Order of Reference to DCS Custody Unchanged Paternity Determined / Child Legitimated Foster Care Terminated Foster Care Continued Visitation Unchanged Voluntary Acknowledgement of Paternity Paternity Not Determ/Child Not Legitimated Child Support Denied	28 15 7 4 0 1 1 1 0 0 0 0 0 0 0 0 0 0 0 0 0	1 0 1 0 0 0 0 0 0 0 0 0 0 0 0 0 0 0 0 0	1 0 0 0 0 0 0 0 0 0 0 0 0 0 0 0 0 0 0 0	53 13 6 3 2 1 0 0 0 0 0 0 0 0 0 0 0 0 0 0 0 0 0 0	0 1 0 0 0 0 0 0 0 0 0 0 0 0 0 0 0 0 0 0	1 0 0 0 0 0 0 0 0 0 0 0 0 0 0 0 0 0 0 0	0 0 0 0 0 0 0 0 0 0 0 0 0 0 0 0 0 0 0	
Court Costs Child Support Amended Custody Changed Child Support Granted Visitation Changed Order of Reference to DCS Custody Unchanged Paternity Determined / Child Legitimated Foster Care Terminated Foster Care Continued Visitation Unchanged Voluntary Acknowledgement of Paternity Paternity Not Determ/Child Not Legitimated Child Support Denied Child Support Terminated	28 15 7 4 0 1 1 1 0 0 0 0 0 0 0 0 0 0 0 0 0 0 0	1 0 1 0 0 0 0 0 0 0 0 0 0 0 0 0 0 0 0 0	1 0 0 0 0 0 0 0 0 0 0 0 0 0 0 0 0 0 0 0	53 13 6 3 2 1 0 0 0 0 0 0 0 0 0 0 0 0 0 0 0 0 0 0	0 1 0 0 0 0 0 0 0 0 0 0 0 0 0 0 0 0 0 0	1 0 0 0 0 0 0 0 0 0 0 0 0 0 0 0 0 0 0 0	0 0 0 0 0 0 0 0 0 0 0 0 0 0 0 0 0 0 0	
Court Costs Child Support Amended Custody Changed Child Support Granted Visitation Changed Order of Reference to DCS Custody Unchanged Paternity Determined / Child Legitimated Foster Care Terminated Foster Care Continued Visitation Unchanged Voluntary Acknowledgement of Paternity Paternity Not Determ/Child Not Legitimated Child Support Denied Child Support Terminated Request for Medical Treatment Granted	28 15 7 4 0 1 1 1 0 0 0 0 0 0 0 0 0 0 0 0 0 0 0	1 0 1 0 0 0 0 0 0 0 0 0 0 0 0 0 0 0 0 0	1 0 0 0 0 0 0 0 0 0 0 0 0 0 0 0 0 0 0 0	53 13 6 3 2 1 0 0 0 0 0 0 0 0 0 0 0 0 0 0 0 0 0 0	0 1 0 0 0 0 0 0 0 0 0 0 0 0 0 0 0 0 0 0	1 0 0 0 0 0 0 0 0 0 0 0 0 0 0 0 0 0 0 0		
Court Costs Child Support Amended Custody Changed Child Support Granted Visitation Changed Order of Reference to DCS Custody Unchanged Paternity Determined / Child Legitimated Foster Care Terminated Foster Care Continued Visitation Unchanged Voluntary Acknowledgement of Paternity Paternity Not Determ/Child Not Legitimated Child Support Denied Child Support Terminated Request for Medical Treatment Granted Request for Medical Treatment Denied	28 15 7 4 0 1 1 0 0 0 0 0 0 0 0 0 0 0 0 0 0 0 0	1 0 1 0 0 0 0 0 0 0 0 0 0 0 0 0 0 0 0 0	1 0 0 0 0 0 0 0 0 0 0 0 0 0 0 0 0 0 0 0	53 13 6 3 2 1 0 0 0 0 0 0 0 0 0 0 0 0 0 0 0 0 0 0	0 1 0 0 0 0 0 0 0 0 0 0 0 0 0 0 0 0 0 0	1 0 0 0 0 0 0 0 0 0 0 0 0 0 0 0 0 0 0 0		
Court Costs Child Support Amended Custody Changed Child Support Granted Visitation Changed Order of Reference to DCS Custody Unchanged Paternity Determined / Child Legitimated Foster Care Terminated Foster Care Continued Visitation Unchanged Voluntary Acknowledgement of Paternity Paternity Not Determ/Child Not Legitimated Child Support Denied Child Support Terminated Request for Medical Treatment Granted Request for Medical Treatment Denied Consent to Marry Granted	28 15 7 4 0 1 1 0 0 0 0 0 0 0 0 0 0 0 0 0 0 0 0	1 0 1 0 0 0 0 0 0 0 0 0 0 0 0 0 0 0 0 0	1 0 0 0 0 0 0 0 0 0 0 0 0 0 0 0 0 0 0 0	53 13 6 3 2 1 0 0 0 0 0 0 0 0 0 0 0 0 0 0 0 0 0 0	0 1 0 0 0 0 0 0 0 0 0 0 0 0 0 0 0 0 0 0	1 0 0 0 0 0 0 0 0 0 0 0 0 0 0 0 0 0 0 0		
Court Costs Child Support Amended Custody Changed Child Support Granted Visitation Changed Order of Reference to DCS Custody Unchanged Paternity Determined / Child Legitimated Foster Care Terminated Foster Care Continued Visitation Unchanged Voluntary Acknowledgement of Paternity Paternity Not Determ/Child Not Legitimated Child Support Denied Child Support Terminated Request for Medical Treatment Granted Request for Medical Treatment Denied	28 15 7 4 0 1 1 0 0 0 0 0 0 0 0 0 0 0 0 0 0 0 0	1 0 1 0 0 0 0 0 0 0 0 0 0 0 0 0 0 0 0 0	1 0 0 0 0 0 0 0 0 0 0 0 0 0 0 0 0 0 0 0	53 13 6 3 2 1 0 0 0 0 0 0 0 0 0 0 0 0 0 0 0 0 0 0	0 1 0 0 0 0 0 0 0 0 0 0 0 0 0 0 0 0 0 0	1 0 0 0 0 0 0 0 0 0 0 0 0 0 0 0 0 0 0 0		

Other		8	0	0	6	1	0	0	15
	Totals	8	0	0	6	1	0	0	15
All O	utcome Totals	400	12	6	310	8	3	0	739

Breakdown of Referrals by Court Personnel Executing the Action in CY 2008



	Referrals	% of Referrals
Judge	422	98.83%
Referee	5	1.17%
YSO	0	0.00%
Other	0	0.00%
Total	427	100.00%