

2008

State of Tennessee

Annual Juvenile Court Statistical Report

Jefferson County Breakdown

TABLE OF CONTENTS

Report Numbers Listed Below are shown at the Bottom of each Report, followed by the Report Page Number

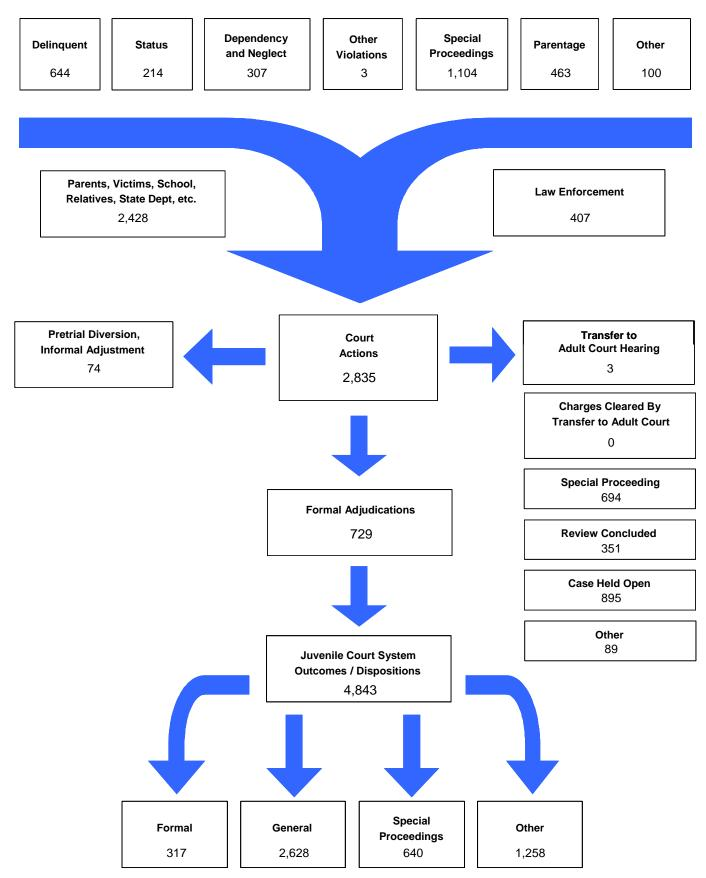
Juvenile Court Referral Process Chart – The Juvenile Court Referral Process Chart – Referrals by Type of Offense Chart – Referrals by Type of Offense Chart – Referrals by Type of Offense Children and Referral Courts by Race and Sax Table – Children with Delinquent Referrals by Race and Sax Table – Children with Delinquent Referrals by Race and Sax Table – Children with Dependency/Neglect/Abuse Allagations by Race and Sax Table – Children with Dependency/Neglect/Abuse Allagations by Race and Sax Table – Referrals Delinquent Referrals by Race and Sax Table – Referrals Delenquent Referrals by Race and Sax Table – Referrals Delenquent Referrals by Race and Sax Table – Referrals Delenquent Referrals by Race and Sax Table – Referrals Delenquent Referrals by Race and Sax Table – Referrals Delenquent Referrals by Race and Sax Table – Referrals Delenquent Referrals by Race and Sax Table – Children Referred by Race and Sax Table/Chart – Children Referred by Race and Sax Table – Children Enrolled in School Table – Chart – Referrals by Race and Sax Table – Children Enrolled in School Table – Referral Sax Sac Add Sax Table – Children Referred by Race and Sax Table – Children Enrolled in School Table – Children Enrolled in S		Report Number
Chart - Delinquent, Dependent/Neglect/Abuse, and Status/Unruly Referrals 2 Chart - Referrals by Type of Offense 3 Chart - Referrals to Y Status/Unruly Offenses 4 Children and Referral Counts by Race and Sex 5 Table - Children with Dependency/Neglect/Abuse Allegations by Race and Sex 5 Table - Children with Dependency/Neglect/Abuse Allegations by Race and Sex 6 Table - Referrals Delinquent Referrals by Race and Sex 6 Table - Referrals Status/Unruly Referrals by Race and Sex 6 Table - Referrals Status/Unruly Referrals by Race and Sex 6 Table - Referrals Status/Unruly Referrals by Race and Sex 6 Table/Chart - Children with Dependency/Neglect/Abuse Allegations by Race and Sex 7 Table/Chart - Children Referred by Age, Race and Sex 8 Table/Chart - Children of Hispanic Origin by Race and Sex 10 Table/Chart - Children of Hispanic Origin by Race and Sex 10 Table/Chart - Children of Hispanic Origin by Race and Sex 12 School Status of Individual Children at Time of Referral to Juvenile Court 13 Table - Children Enrolled in School 13 Table - Children Enrolled in School 13 Table - Children Enrolled in Special Education	Juvenile Court Referral Process	
Chart - Referrals by Type of Offense3Chart - Referrals for Status/Unruly Offenses4Children and Referral Counts by Race and Sex5Table - Children with Dependency/Neglect/Abuse Allegations by Race and Sex5Table - Children with Dependency/Neglect/Abuse Allegations by Race and Sex6Table - Referrals Status/Unruly Referrals by Race and Sex6Table - Referrals Status/Unruly Referrals by Race and Sex6Table - Referrals Status/Unruly Referrals by Race and Sex6Table - Referrals Dependency/Neglect/Abuse Allegations by Race and Sex6Table/Chart - Referrals by Age Group, Race and Sex7Table/Chart - Children Referred by Age, Race and Sex9Table/Chart - Children Referred by Age, Race and Sex9Table/Chart - Children of Hispanic Origin by Race and Sex9Table/Chart - Living Arrangement at Time of Referral10Table/Chart - Living Arrangement at Time of Referral to Juvenile Court11Evender Enrolled in School13Table/Chart - Children Enrolled in School13Table/Chart - Living Arrangement at Time of Referral/Offense13Table/Chart - Children Sey, Race and Sex16Table/Chart - Children Enrolled in Special Education13Table - Referrals by Type of Offense, Race and Sex16Table - Referral Reasons by Sex and Class of Referral/Offense16Table - Top 4 Referral Reasons by Sex, Race and Sex16Table - Top 4 Referral Reasons by Sex, Race and Sex16Table - Top 4 Referral Reasons by Sex, Race and Sex16 </td <td>Chart – The Juvenile Court Referral Process</td> <td>1</td>	Chart – The Juvenile Court Referral Process	1
Chart – Referrals for Status/Unruly Offenses 4 Children and Referral Counts by Race and Sex 5 Table – Children with Deinquert Referrals by Race and Sex 5 Table – Children with Deindency/Neglect/Abuse Allegations by Race and Sex 6 Table – Children with Deindency/Neglect/Abuse Allegations by Race and Sex 6 Table – Children with Deindency/Neglect/Abuse Allegations by Race and Sex 6 Table – Children with Deindency/Neglect/Abuse Allegations by Race and Sex 6 Table/Chart – Referrals by Age Group, Race and Sex 6 Table/Chart – Children Referred by Age, Race and Sex 8 Table/Chart – Children Referred by Race and Sex 8 Table/Chart – Children Referred by Race and Sex 9 Table/Chart – Children of Hispanic Origin by Race and Sex 10 Table/Chart – Children of Hispanic Origin by Race and Sex 13 Table – Children of Hispanic Origin by Race and Sex 13 Table – Children Enrolled in Special Education 14 Table – Children Enrolled in Special Education 15	Chart – Delinquent, Dependent/Neglect/Abuse, and Status/Unruly Referrals	2
Children and Referral Counts by Race and Sex 5 Table - Children with Delinquent Referrals by Race and Sex 5 Table - Children with Dependency/Neglect/Abuse Allegations by Race and Sex 6 Table - Referrals Delinquent Referrals by Race and Sex 6 Table - Referrals Dependency/Neglect/Abuse Allegations by Race and Sex 6 Table - Referrals Dependency/Neglect/Abuse Allegations by Race and Sex 6 Table/Chart - Referrals by Race and Sex 7 Table/Chart - Children Referred by Age, Race and Sex 9 Table/Chart - Children Referred by Race and Sex 9 Table/Chart - Children of Hispanic Origin by Race and Sex 9 Table/Chart - Children of Offense, Age Group, Race and Sex 9 Table/Chart - Children of Offense, Age Group, Race and Sex 10 Table - Referrals by Type of Offense, Age Group, Race and Sex 10 School Status of Individual Children at Time of Referral by Race and Sex 13 Table - Children Enrolled in School 13 Table - Children Enrolled in S	Chart – Referrals by Type of Offense	3
Table - Children with Delinquent Referrals by Race and Sex5Table - Children with Status/Unruly Referrals by Race and Sex5Table - Children with Dependency/Neglect/Abuse Allegations by Race and Sex6Table - Referrals Delinquent Referrals by Race and Sex6Table - Referrals Dependency/Neglect/Abuse Allegations by Race and Sex6Table - Referrals Dependency/Neglect/Abuse Allegations by Race and Sex6Table/Chart - Children Referred by Age, Race and Sex7Table/Chart - Children Referred by Age ace and Sex9Table/Chart - Children Referred by Race and Sex9Table/Chart - Children Referred by Race and Sex10Table/Chart - Children Referred by Race and Sex12School Status of Individual Children at Time of Referral by Lace and Sex13Table - Children Enrolled in School13Table - Children Enrolled in School13Table - Children Enrolled in Special Education16Referral Reasons by Type of Offense Race and Sex16Table - Referrals by Race and Sex16Table - Referrals by Race and Sex16Table - Children Enrolled in School13Table - Children Enrolled in Special Education16Referral Reasons by Type of Offense Race and Sex16Table - Referrals by Lace and Sex16Tab	Chart – Referrals for Status/Unruly Offenses	4
Table - Children with Status/Unruly Referrals by Race and Sex5Table - Children with Dependency/Neglect/Abuse Allegations by Race and Sex6Table - Referrals Delinquent Referrals by Race and Sex6Table - Referrals Status/Unruly Referrals by Race and Sex6Table - Referrals Status/Unruly Referrals by Race and Sex6Table/Chart - Referrals Dependency/Neglect/Abuse Allegations by Race and Sex6Table/Chart - Children Referred by Age, Race and Sex7Table/Chart - Children Referred by Race and Sex8Table/Chart - Children Referred by Race and Sex9Table/Chart - Children of Hispanic Origin by Race and Sex10Table/Chart - Children of Hispanic Origin by Race and Sex11Living Arrangement of the Child at Time of Referral to Juvenile Court12School Status of Individual Children at Time of Referral to Juvenile Court13Table - Children Enrolled in School13Table - Children Enrolled in School13Table - Children Enrolled in School13Table - Referrals by Type of Offense, Race and Sex14Table - Children Enrolled in School13Table - Referrals by Type of Offense, Race and Sex14Table - Children Enrolled in School13Table - Referrals by Type of Offense, Race and Sex16Table - Referral Reasons by Type of Offense, Race and Sex16Table - Referral Reasons by Sex, Race and Sex16Table - Top 4 Referral Reasons by Sex, Race and Sex19Table - Source of Referrals by Race and Sex20Table - Sou	Children and Referral Counts by Race and Sex	
Table - Children with Dependency/Neglect/Abuse Allegations by Race and Sex5Table - Referrals Delinquent Referrals by Race and Sex6Table - Referrals Dependency/Neglect/Abuse Allegations by Race and Sex6Table/Chart - Referrals by Age Group, Race and Sex7Table/Chart - Children Referred by Age, Race and Sex8Table/Chart - Children Referred by Race and Sex8Table/Chart - Children Referred by Race and Sex9Table/Chart - Children Referred by Race and Sex9Table/Chart - Children Referred by Race and Sex9Table/Chart - Children Referred by Race and Sex10Living Arrangement of the Child at Time of Referral12School Status of Individual Children at Time of Referral by Race and Sex13Table - Children Enrolled in School13Table - Referral Reasons by Type of Offense, Race and Sex14Table - Referral Reasons by Type of Offense, Race and Sex16Table - Children Enrolled in School16Table - Referral Reasons by Type of Offense, Race and Sex16Table - Referral Reasons by Sex, Race and Sex19Table - Source of Referrals by Sex and Race19Table - Source of Referrals b	Table – Children with Delinquent Referrals by Race and Sex	5
Table - Referrals Delinquent Referrals by Race and Sex6Table - Referrals Status/Unruly Referrals by Race and Sex6Table - Referrals Dependency/Neglect/Abuse Allegations by Race and Sex6Table/Chart - Referrals by Age Group, Race and Sex7Table/Chart - Children Referred by Age, Race and Sex8Table/Chart - Children Referred by Age, Race and Sex9Table/Chart - Children Referred by Race and Sex9Table/Chart - Children Referred by Race and Sex10Table/Chart - Children Referred by Race and Sex10Table/Chart - Children Referred by Race and Sex11Living Arrangement of the Child at Time of Referral12School Status of Individual Children by Race and Sex13Table - Last Grade Completed by Children by Race and Sex13Table - Children Enrolled in School13Table - Children Enrolled in School14Table - Children Enrolled in School15Referral Information by Race, Sex and Class of Referral/Offense16Table - Children Enrolled in Special Education18Referral Reasons by Type of Offense, Race and Sex16Table - Children Enrolled in Special Education18Referral Reasons by Type of Offense, Race and Sex16Table - Children Referral Sex Class and Type of Offense, Race and Sex16Table - Top 4 Referral Reasons by Sex and Race17Table - Top 4 Referral	Table – Children with Status/Unruly Referrals by Race and Sex	5
Table - Referrals Status/Unuly Referrals by Race and Sex6Table - Referrals Dependency/Neglect/Abuse Allegations by Race and Sex6Table/Chart - Referrals by Age Group, Race and Sex7Table/Chart - Children Referred by Age, Race and Sex9Table/Chart - Children Referred by Race and Sex9Table/Chart - Children Referred by Race and Sex9Table/Chart - Children of Hispanic Origin by Race and Sex10Table/Chart - Children of Hispanic Origin by Race and Sex11Living Arrangement of the Child at Time of Referral12School Status of Individual Children at Time of Referral to Juvenile Court13Table - Children Enrolled in School13Table - Children Enrolled in School13Table - Children Enrolled in School13Table - Children Enrolled in Special Education13Referral Information by Race, Sex and Class of Referral/Offense14Table - Referral so y Class and Type of Offense, Race and Sex16Table - Referral Reasons by Type, Race and Sex16Table - Referral Reasons by Type, Race and Sex16Table - Referral Reasons by Sex, Race and Sex16Table - Source of Referral Reasons by Sex, Race and Sex19Table - Source of Referral Reasons by Source, Race and Sex19Table - Source of Referral Reasons by Source, Race and Sex10Table - Source of Referral Reasons by Source, Race and Sex12Table - Source of Referral Reasons by Source, Race and Sex12Table - Source of Referral Sons Charges12Table - Sour	Table – Children with Dependency/Neglect/Abuse Allegations by Race and Sex	5
Table - Referrals Dependency/Neglect/Abuse Allegations by Race and Sex6Table/Chart - Referrals by Age Group, Race and Sex7Table/Chart - Children Referred by Age, Race and Sex8Table/Chart - Children Referred by Race and Sex9Table/Chart - Children Referred by Race and Sex10Table/Chart - Children Referred by Race and Sex11Living Arrangement of the Child at Time of Referral12School Status of Individual Children at Time of Referral to Juvenile Court13Table - Last Grade Completed by Children by Race and Sex13Table - Children Enrolled in School13Table - Children Enrolled in School13Table - Children Strade Completed by Children by Race and Sex14Table - Children Enrolled in School13Table - Children Enrolled in School13Table - Children Enrolled in Special Education13Referral Reasons by Type, Race and Sex14Table - Referrals by Class and Type of Offense by Race and Sex14Table - Referral Reasons by Type, Race and Sex15Referral Reasons by Type, Race and Sex16Table - Top 4 Referral Reasons by Sex, Race and Sex16Table - Top 4 Referral Reasons by Sex and Race17Table - Source of Referrals by Race and Sex19Table - Source of Referrals by Race and Sex19Table - Source of Referral Reasons by Source, Race and Sex20Table - Source of Referrals by Type of Offense, Race and Sex21Table - Source of Referrals by Type of Offense, Race and Sex21 <t< td=""><td>Table – Referrals Delinquent Referrals by Race and Sex</td><td>6</td></t<>	Table – Referrals Delinquent Referrals by Race and Sex	6
Table/Chart - Referrals by Age Group, Race and Sex7Table/Chart - Children Referred by Age, Race and Sex8Table/Chart - Children Referred by Race and Sex9Table/Chart - Children Referred by Race and Sex10Table - Referrals by Type of Offense, Age Group, Race and Sex11Living Arrangement of the Child at Time of Referral by Race and Sex12School Status of Individual Children at Time of Referral by Race and Sex13Table - Children Enrolled in School13Table - Children Enrolled in School13Table - Children Enrolled in Special Education13Referral Information by Race, Sex and Class of Referral/Offense14Table - Referrals by Class and Type of Offense, Race and Sex16Table - Referral Reasons by Type of Offense, Race and Sex16Table - Referral Reasons by Sex, Race and Sex17Table - Top 4 Referral Reasons by Sex, Race and Sex16Table - Top 4 Referral Reasons by Sex, Race and Sex19Table - Top 4 Referral Reasons by Sex, Race and Sex19Table - Source of Referrals by Race and Sex19Table - Source of Referrals by Tree of Offense, Race and Sex20Table - Source of Referral Reasons by Sex, Race and Sex21Children Referral Reasons by Sex, Race and Sex20Table - Top 4 Referral Reasons by Sex, Race and Sex20Table - Source of Referrals by Race and Sex20Table - Source of Referrals by Tree of Offense, Race and Sex21Table - Source of Referrals by Tree of Offense, Race and Sex22	Table – Referrals Status/Unruly Referrals by Race and Sex	6
Table/Chart - Children Referred by Age, Race and Sex8Table/Chart - Children Referred by Race and Sex9Table/Chart - Children of Hispanic Origin by Race and Sex10Table - Referrals by Type of Offense, Age Group, Race and Sex11Living Arrangement of the Child at Time of Referral12Table/Chart - Living Arrangement at Time of Referral by Race and Sex12School Status of Individual Children at Time of Referral to Juvenile Court13Table - Children Enrolled in School13Table - Children Enrolled in Special Education13Referral Information by Race, Sex and Class of Referral/Offense14Table - Referrals by Class and Type of Offense by Race and Sex16Table - Referral Reasons by Type, Race and Sex16Table - Top 4 Referral Reasons by Sex, Race and Sex16Table - Top 4 Referral Reasons by Sex, Race and Sex19Table - Source of Referrals by Race and Sex19Table - Source of Referral Reasons by Source, Race and Sex20Table - Source of Referral Reasons by Source, Race and Sex21Children Referred for Unlawful Carrying/Possession of a Weapon by Age, Race and Sex22Table/Chart - Children Referred for Carrying Weapons on School Property23Intable - Children Referreal23Intable - Children Referreal for Carrying Weapons on School Property23Intable - Children Referral for Carrying Weapons on School Property23Intable - Source of Referral Strate for Carrying Weapons on School Property23Intable - Children Referreal for Carrying Weapons	Table – Referrals Dependency/Neglect/Abuse Allegations by Race and Sex	6
Table/Chart - Children Referred by Race and Sex9Table/Chart - Children of Hispanic Origin by Race and Sex10Table - Referrals by Type of Offense, Age Group, Race and Sex11Living Arrangement of the Child at Time of Referral12School Status of Individual Children at Time of Referral by Race and Sex13Table - Last Grade Completed by Children by Race and Sex13Table - Children Enrolled in School13Table - Children Enrolled in School13Referral Information by Race, Sex and Class of Referral/Offense14Table - Referrals by Type of Offense by Race and Sex15Referral Reasons by Type, Race and Sex16Table - Children Enrolled in School13Table - Children Enrolled in Special Education13Referral Information by Race, Sex and Class of Referral/Offense14Table - Children Enrolled in Special Education15Referral Reasons by Type, Race and Sex16Table - Children Enrolled in Special Education16Table - Children Enrolled in Special Education17Table - Children Referral Reasons by Syse, Race and Sex16Table - Children Referral Reasons by Syse, Race and Sex16Table - Top 4 Referral Reasons by Syse, Race and Sex19Table - Source of Referrals by Race and Sex20Table - Source of Referrals by Type of Offense, Race and Sex20Table - Source of Referrals by Type of Offense, Race and Sex20Table - Source of Referrals by Type of Offense, Race and Sex20Table - Source of Referrals by Typ	Table/Chart – Referrals by Age Group, Race and Sex	7
Table/Chart - Children of Hispanic Origin by Race and Sex10Table - Referrals by Type of Offense, Age Group, Race and Sex11Living Arrangement of the Child at Time of Referral12Table/Chart - Living Arrangement at Time of Referral by Race and Sex12School Status of Individual Children at Time of Referral to Juvenile Court13Table - Last Grade Completed by Children by Race and Sex13Table - Children Enrolled in School13Table - Children Enrolled in Special Education13Referral Information by Race, Sex and Class of Referral/Offense14Table - Referrals by Class and Type of Offense by Race and Sex16Rable - Referral Reasons by Type, Race and Sex16Table - Corp 4 Referral Reasons by Sex and Race17Table - Top 4 Referral Reasons by Sex, Race and Sex18Source of Referrals to the Juvenile Court19Table - Source of Referrals by Race and Sex19Table - Source of Referrals Nace and Sex19Table - Source of Referrals Nace and Sex20Table - Source of Referrals Nace and Sex20Table - Source of Referrals Nace and Sex20Table - Source of Referrals Nace and Sex21Table - Source of Referrals Nace and Sex21Table - Source of Referrals Nace and Sex21Table - Source of Referrals Nace and Sex22Table - Source of Referrals Nace and Sex23Table - Source of Referrals Nace and Sex23Table - Source of Referrals Nace and Sex23Table - Source of Referrals Nace an	Table/Chart – Children Referred by Age, Race and Sex	8
Table - Referrals by Type of Offense, Age Group, Race and Sex11Living Arrangement of the Child at Time of Referral12Table/Chart - Living Arrangement at Time of Referral by Race and Sex12School Status of Individual Children at Time of Referral to Juvenile Court13Table - Last Grade Completed by Children by Race and Sex13Table - Children Enrolled in School13Table - Children Enrolled in Special Education13Referral Information by Race, Sex and Class of Referral/Offense14Table - Referrals by Class and Type of Offense by Race and Sex15Referral Reasons by Type, Race and Sex16Table - Referral Reasons by Type of Offense, Race and Sex16Table - Top 4 Referral Reasons by Sex, Race and Type of Offense18Source of Referrals to the Juvenile Court19Table - Source of Referral Reasons by Source, Race and Sex20Table - Source of Referrals by Type of Offense, Race and Sex20Table - Source of Referrals to the Juvenile Court21Children Referral Reasons by Type of Offense, Race and Sex20Table - Source of Referrals to the Juvenile Court21Table - Source of Referrals to the Juvenile Court21Children Referral Reasons by Type of Offense, Race and Sex20Table - Source of Referrals by Trequent Referral Reasons by Source, Race and Sex21Table - Source of Referrals to the Juvenile Court21Table - Source of Referrals by Type of Offense, Race and Sex22Table - Source of Referrals by Type of Offense, Race and Sex22 </td <td>Table/Chart – Children Referred by Race and Sex</td> <td>9</td>	Table/Chart – Children Referred by Race and Sex	9
Living Arrangement of the Child at Time of Referral Table/Chart – Living Arrangement at Time of Referral by Race and Sex 12 School Status of Individual Children at Time of Referral to Juvenile Court Table – Last Grade Completed by Children by Race and Sex 13 Table – Children Enrolled in School 13 Table – Children Enrolled in Special Education 13 Referral Information by Race, Sex and Class of Referral/Offense Table/Chart – Class of Referrals by Race and Sex 14 Table – Referrals by Class and Type of Offense by Race and Sex 15 Referral Reasons by Type, Race and Sex 16 Table – Referral Reasons by Type of Offense, Race and Sex 16 Table – Referral Reasons by Sex, and Race 177 Table – Top 4 Referral Reasons by Sex, Race and Sex 16 Table – Top 4 Referral Reasons by Sex, Race and Type of Offense 178 Table – Source of Referrals to the Juvenile Court 178 Table – Source of Referrals by Race and Sex 19 Table – Source of Referrals by Race and Sex 19 Table – Source of Referrals by Race and Sex 19 Table – Source of Referrals by Race and Sex 20 Table – Source of Referrals to the Juvenile Court 20 Table – Source of Referrals to the Juvenile Court 20 Table – Source of Referrals by Type of Offense, Race and Sex 20 Table – Source of Referrals by Type of Offense, Race and Sex 20 Table – Source of Referrals by Type of Offense, Race and Sex 20 Table – Source of Referrals by Type of Offense, Race and Sex 20 Table – Source of Referrals by Type of Offense, Race and Sex 20 Table – Source of Referrals by Type of Offense, Race and Sex 20 Table – Source of Referrals for Unlawful Carrying/Possession of a Weapon by Age, Race and Sex 22 Table/Chart – Children Referred for Carrying Weapons on School Property 23 Intake Actions at Referral Table/Chart – Intake Actions at Referral by Race and Sex 24	Table/Chart – Children of Hispanic Origin by Race and Sex	10
Table/Chart - Living Arrangement at Time of Referral by Race and Sex12School Status of Individual Children at Time of Referral to Juvenile Court13Table - Last Grade Completed by Children by Race and Sex13Table - Children Enrolled in School13Table - Children Enrolled in Special Education13Referral Information by Race, Sex and Class of Referral/Offense14Table - Referrals by Class and Type of Offense by Race and Sex14Table - Referral Reasons by Type, Race and Sex15Referral Reasons by Type, Race and Sex16Table - Top 4 Referral Reasons by Sex, Race and Sex16Table - Top 4 Referral Reasons by Sex, Race and Type of Offense18Source of Referrals to the Juvenile Court19Table - Source of Referrals by Race and Sex19Table - Source of Referrals by Type of Offense, Race and Sex20Table - Source of Referrals by Type of Offense, Race and Sex20Table - Source of Referrals by Race and Sex21Children Referred with Weapons Charges21Table/Chart - Children Referred for Unlawful Carrying/Possession of a Weapon by Age, Race and Sex22Table/Chart - Children Referred for Carrying Weapons on School Property23Intake Actions at Referral24	Table – Referrals by Type of Offense, Age Group, Race and Sex	11
School Status of Individual Children at Time of Referral to Juvenile Court 13 Table - Last Grade Completed by Children by Race and Sex 13 Table - Children Enrolled in School 13 Table - Children Enrolled in Special Education 13 Referral Information by Race, Sex and Class of Referral/Offense 14 Table - Referrals by Class and Type of Offense by Race and Sex 15 Referral Reasons by Type, Race and Sex 15 Table - Referral Reasons by Type of Offense, Race and Sex 16 Table - Top 4 Referral Reasons by Sex and Race 17 Table - Top 4 Referral Reasons by Sex, Race and Type of Offense 18 Source of Referrals to the Juvenile Court 13 Table - Source of Referrals by Race and Sex 19 Table - Source of Referrals by Race and Sex 19 Table - Source of Referrals by Type of Offense, Race and Sex 20 Table - Source of Referrals by Race and Sex 21 Children Referred with Weapons Charges 21 Table/Chart - Children Referred for Unlawful Carrying/Possession of a Weapon by Age, Race and Sex 22 Table/Chart - Children Referred for Carrying Weapons on School Property 23 Intake Actions at Referral 24	Living Arrangement of the Child at Time of Referral	
Table - Last Grade Completed by Children by Race and Sex13Table - Children Enrolled in School13Table - Children Enrolled in Special Education13Referral Information by Race, Sex and Class of Referral/Offense14Table/Chart - Class of Referrals by Race and Sex14Table - Referrals by Class and Type of Offense by Race and Sex15Referral Reasons by Type, Race and Sex16Table - Referral Reasons by Type of Offense, Race and Sex17Table - Top 4 Referral Reasons by Sex and Race17Table - Top 4 Referral Reasons by Sex, Race and Type of Offense18Source of Referrals to the Juvenile Court19Table - Source of Referrals by Race and Sex19Table - Source of Referrals by Race and Sex20Table - Source of Referrals by Type of Offense, Race and Sex21Children Referred Referral Reasons by Source, Race and Sex22Table - Source of Referrals by Race and Sex21Table - Source of Referrals by Type of Offense, Race and Sex21Table - Source of Referrals by Type of Offense, Race and Sex21Table - Source of Referrals by Type of Offense, Race and Sex21Table/Chart - Children Referred for Unlawful Carrying/Possession of a Weapon by Age, Race and Sex22Table/Chart - Children Referred for Carrying Weapons on School Property23Intake Actions at Referral24	Table/Chart – Living Arrangement at Time of Referral by Race and Sex	12
Table - Children Enrolled in School13Table - Children Enrolled in Special Education13Referral Information by Race, Sex and Class of Referral/Offense14Table/Chart - Class of Referrals by Race and Sex14Table - Referrals by Class and Type of Offense by Race and Sex15Referral Reasons by Type, Race and Sex16Table - Referral Reasons by Type of Offense, Race and Sex16Table - Top 4 Referral Reasons by Sex, and Race17Table - Top 4 Referral Reasons by Sex, Race and Type of Offense18Source of Referrals to the Juvenile Court19Table - Source of Referrals by Race and Sex20Table - Source of Referrals by Type of Offense, Race and Sex20Table - Source of Referrals by Type of Offense, Race and Sex20Table - Source of Referrals by Pace and Sex21Children Referred with Weapons Charges21Table/Chart - Children Referred for Unlawful Carrying/Possession of a Weapon by Age, Race and Sex22Table/Chart - Children Referred for Carrying Weapons on School Property23Intake Actions at Referral24	School Status of Individual Children at Time of Referral to Juvenile Court	
Table - Children Enrolled in Special Education13Referral Information by Race, Sex and Class of Referral/Offense14Table/Chart - Class of Referrals by Race and Sex14Table - Referrals by Class and Type of Offense by Race and Sex15Referral Reasons by Type, Race and Sex16Table - Referral Reasons by Type of Offense, Race and Sex16Table - Top 4 Referral Reasons by Sex and Race17Table - Top 4 Referral Reasons by Sex, Race and Type of Offense18Source of Referrals to the Juvenile Court13Table - Source of Referrals by Race and Sex19Table - Source of Referrals by Type of Offense, Race and Sex20Table - Source of Referrals by Type of Offense, Race and Sex20Table - Source of Referrals by Pace and Sex20Table - Source of Referrals by Type of Offense, Race and Sex20Table - Source of Referrals by Type of Offense, Race and Sex20Table - Source of Referrals by Type of Offense, Race and Sex20Table - Source of Referrals by Type of Offense, Race and Sex20Table - Source of Referrals by Type of Offense, Race and Sex20Table - Children Referred for Unlawful Carrying/Possession of a Weapon by Age, Race and Sex22Table/Chart - Children Referred for Carrying Weapons on School Property23Intake Actions at Referral24	Table – Last Grade Completed by Children by Race and Sex	13
Referral Information by Race, Sex and Class of Referral/Offense14Table/Chart - Class of Referrals by Race and Sex14Table - Referrals by Class and Type of Offense by Race and Sex15Referral Reasons by Type, Race and Sex16Table - Referral Reasons by Type of Offense, Race and Sex16Table - Top 4 Referral Reasons by Sex and Race17Table - Top 4 Referral Reasons by Sex, Race and Type of Offense18Source of Referrals to the Juvenile Court18Table - Source of Referrals by Race and Sex19Table - Source of Referrals by Race and Sex20Table - Source of Referrals by Type of Offense, Race and Sex20Table - Source of Referrals by Type of Offense, Race and Sex20Table - Source of Referrals by Tope of Offense, Race and Sex20Table - Source of Referrals by Tope of Offense, Race and Sex20Table - Source of Referrals by Tope of Offense, Race and Sex20Table - Source of Referrals by Tope of Offense, Race and Sex20Table - Source of Referrals by Tope of Offense, Race and Sex20Table - Source of Referrals by Tope of Offense, Race and Sex21Children Referred with Weapons Charges22Table/Chart - Children Referred for Unlawful Carrying/Possession of a Weapon by Age, Race and Sex22Table/Chart - Children Referred for Carrying Weapons on School Property23Intake Actions at Referral24	Table – Children Enrolled in School	13
Table/Chart - Class of Referrals by Race and Sex14Table - Referrals by Class and Type of Offense by Race and Sex15Referral Reasons by Type, Race and Sex16Table - Referral Reasons by Type of Offense, Race and Sex16Table - Top 4 Referral Reasons by Sex and Race17Table - Top 4 Referral Reasons by Sex, Race and Type of Offense18Source of Referrals to the Juvenile Court19Table - Source of Referrals by Race and Sex19Table - Source of Referrals by Race and Sex20Table - Source of Referrals by Type of Offense, Race and Sex20Table - Source of Referrals by Type of Offense, Race and Sex20Table - Source of Referrals by Race and Sex21Children Referred with Weapons Charges21Table/Chart - Children Referred for Unlawful Carrying/Possession of a Weapon by Age, Race and Sex22Table/Chart - Children Referred for Carrying Weapons on School Property23Intake Actions at Referral24	Table – Children Enrolled in Special Education	13
Table - Referrals by Class and Type of Offense by Race and Sex15Referral Reasons by Type, Race and Sex16Table - Referral Reasons by Type of Offense, Race and Sex16Table - Top 4 Referral Reasons by Sex and Race17Table - Top 4 Referral Reasons by Sex, Race and Type of Offense18Source of Referrals to the Juvenile Court19Table - Source of Referrals by Race and Sex19Table - Source of Referrals by Race and Sex20Table - Source of Referrals by Type of Offense, Race and Sex21Children Referred with Weapons Charges21Table/Chart - Children Referred for Unlawful Carrying/Possession of a Weapon by Age, Race and Sex22Table/Chart - Children Referred for Carrying Weapons on School Property23Intake Actions at Referral24	Referral Information by Race, Sex and Class of Referral/Offense	
Table - Referrals by Class and Type of Offense by Race and Sex15Referral Reasons by Type, Race and Sex16Table - Referral Reasons by Type of Offense, Race and Sex16Table - Top 4 Referral Reasons by Sex and Race17Table - Top 4 Referral Reasons by Sex, Race and Type of Offense18Source of Referrals to the Juvenile Court19Table - Source of Referrals by Race and Sex19Table - Source of Referrals by Race and Sex20Table - Source of Referrals by Type of Offense, Race and Sex21Children Referred with Weapons Charges21Table/Chart - Children Referred for Unlawful Carrying/Possession of a Weapon by Age, Race and Sex22Table/Chart - Children Referred for Carrying Weapons on School Property23Intake Actions at Referral24	Table/Chart – Class of Referrals by Race and Sex	14
Table - Referral Reasons by Type of Offense, Race and Sex16Table - Top 4 Referral Reasons by Sex and Race17Table - Top 4 Referral Reasons by Sex, Race and Type of Offense18Source of Referrals to the Juvenile Court19Table - Source of Referrals by Race and Sex19Table - Six Most Frequent Referral Reasons by Source, Race and Sex20Table - Source of Referrals by Type of Offense, Race and Sex21Children Referred with Weapons Charges21Table/Chart - Children Referred for Unlawful Carrying/Possession of a Weapon by Age, Race and Sex22Table/Chart - Children Referred for Carrying Weapons on School Property23Intake Actions at Referral24	Table - Referrals by Class and Type of Offense by Race and Sex	15
Table – Top 4 Referral Reasons by Sex and Race17Table – Top 4 Referral Reasons by Sex, Race and Type of Offense18Source of Referrals to the Juvenile Court19Table – Source of Referrals by Race and Sex19Table – Six Most Frequent Referral Reasons by Source, Race and Sex20Table – Source of Referrals by Type of Offense, Race and Sex21Children Referred with Weapons Charges21Table/Chart – Children Referred for Unlawful Carrying/Possession of a Weapon by Age, Race and Sex22Table/Chart – Children Referred for Carrying Weapons on School Property23Intake Actions at Referral24	Referral Reasons by Type, Race and Sex	
Table – Top 4 Referral Reasons by Sex and Race17Table – Top 4 Referral Reasons by Sex, Race and Type of Offense18Source of Referrals to the Juvenile Court19Table – Source of Referrals by Race and Sex19Table – Six Most Frequent Referral Reasons by Source, Race and Sex20Table – Source of Referrals by Type of Offense, Race and Sex21Children Referred with Weapons Charges21Table/Chart – Children Referred for Unlawful Carrying/Possession of a Weapon by Age, Race and Sex22Table/Chart – Children Referred for Carrying Weapons on School Property23Intake Actions at Referral24	Table – Referral Reasons by Type of Offense, Race and Sex	16
Table – Top 4 Referral Reasons by Sex, Race and Type of Offense18Source of Referrals to the Juvenile Court19Table – Source of Referrals by Race and Sex19Table – Six Most Frequent Referral Reasons by Source, Race and Sex20Table – Source of Referrals by Type of Offense, Race and Sex21Children Referred with Weapons Charges21Table/Chart – Children Referred for Unlawful Carrying/Possession of a Weapon by Age, Race and Sex22Table/Chart – Children Referred for Carrying Weapons on School Property23Intake Actions at Referral24		17
Table – Source of Referrals by Race and Sex19Table – Six Most Frequent Referral Reasons by Source, Race and Sex20Table – Source of Referrals by Type of Offense, Race and Sex21Children Referred with Weapons ChargesTable/Chart – Children Referred for Unlawful Carrying/Possession of a Weapon by Age, Race and Sex22Table/Chart – Children Referred for Carrying Weapons on School Property23Intake Actions at ReferralTable/Chart – Intake Actions at Referral by Race and Sex24		18
Table – Six Most Frequent Referral Reasons by Source, Race and Sex20Table – Source of Referrals by Type of Offense, Race and Sex21Children Referred with Weapons Charges21Table/Chart – Children Referred for Unlawful Carrying/Possession of a Weapon by Age, Race and Sex22Table/Chart – Children Referred for Carrying Weapons on School Property23Intake Actions at Referral24	Source of Referrals to the Juvenile Court	
Table – Six Most Frequent Referral Reasons by Source, Race and Sex20Table – Source of Referrals by Type of Offense, Race and Sex21Children Referred with Weapons Charges21Table/Chart – Children Referred for Unlawful Carrying/Possession of a Weapon by Age, Race and Sex22Table/Chart – Children Referred for Carrying Weapons on School Property23Intake Actions at Referral24	Table – Source of Referrals by Race and Sex	19
Table – Source of Referrals by Type of Offense, Race and Sex21Children Referred with Weapons Charges22Table/Chart – Children Referred for Unlawful Carrying/Possession of a Weapon by Age, Race and Sex22Table/Chart – Children Referred for Carrying Weapons on School Property23Intake Actions at Referral24	-	20
Children Referred with Weapons Charges Table/Chart – Children Referred for Unlawful Carrying/Possession of a Weapon by Age, Race and Sex 22 Table/Chart – Children Referred for Carrying Weapons on School Property 23 Intake Actions at Referral 24		21
Table/Chart – Children Referred for Unlawful Carrying/Possession of a Weapon by Age, Race and Sex22Table/Chart – Children Referred for Carrying Weapons on School Property23Intake Actions at Referral24		
Table/Chart – Children Referred for Carrying Weapons on School Property23Intake Actions at Referral23Table/Chart – Intake Actions at Referral by Race and Sex24		22
Intake Actions at Referral Table/Chart – Intake Actions at Referral by Race and Sex 24		23
Table/Chart – Intake Actions at Referral by Race and Sex 24		
		24
	Table/Chart – Intake Actions of Referrals by Class of Offense, Race and Sex	25

TABLE OF CONTENTS


Report Numbers Listed Below are shown at the Bottom of each Report, followed by the Report Page Number

	Report Number
Detention Statistics at Referral	
Table – Detention Statistics at Referral by Individual Child by Race and Sex	26
Table – Detention Statistics at Referral by Individual Case	26
Table – Placement After Secure Detention Hearing by Individual Child by Race and Sex	27
Table – Placement After Secure Detention Hearing by Individual Case	27
Dispositional Procedures	
Table – Procedures used to Dispose or Adjust All Referrals	28
Table – Referrals Disposed by Formal Adjudicatory Proceedings	28
Table – Referrals Disposed by Other Actions	28
Formal and Informal Actions	
Table/Chart – Formal and Informal Actions by Race and Sex	29
Table – Formal and Informal Actions by Type of Offense, Race and Sex	30
Table – Formal and Informal Actions by Class of Referral, Race and Sex	31
Children Transferred to Adult Court	
Table/Chart – Children Transferred to Adult Court by Age, Race and Sex	32
Outcomes by Type of Disposition	
Table – Outcomes by Type of Disposition, Race and Sex	33
Juvenile Court Referrals Disposed County-Wide Based on Number of Referrals	
Table/Chart – Breakdown of Referrals by Court Personnel Executing the Action	34

The Juvenile Court Referral Process for CY 2008



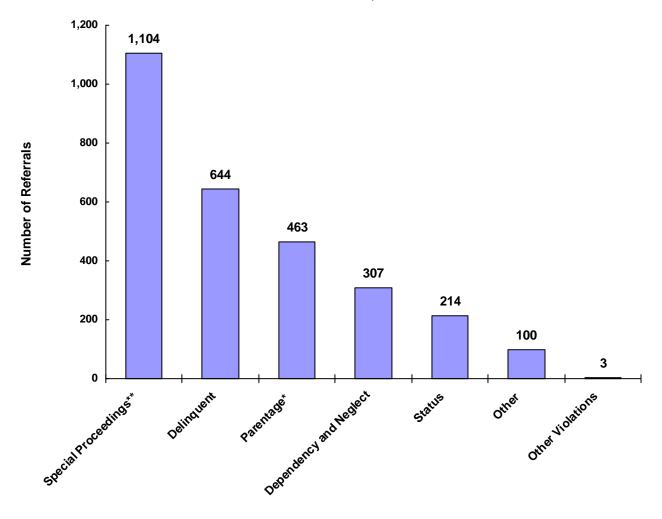
Delinquent, Dependent/Neglect/Abuse, and Status/Unruly Referrals for CY 2008 Total = 1.091



Total number of individual children for ALL referrals disposed by juvenile courts during CY 2008 equals 1,151

Children can have referrals in multiple categories. The drawing above shows that in the year 2008 there were 585 referrals to Jefferson County Juvenile Court for children with only delinquent offenses, 158 for those with only status/unruly behavior, and 278 for children with neglect, dependent or abuse referrals during the calendar year. There were 41 referrals for children that had a delinquent AND a status/unruly referral. There were 14 referrals for children with both delinquent behavior AND a neglect, dependent or abuse allegation. There were 11 referrals for children that had both a status/unruly referral AND a neglect, dependent or abuse allegation. Also, there were 4 referrals for children that had a delinquent referral, a status/unruly referral AND a neglect, dependent or abuse allegation.

Referrals by Type of Offense in CY 2008



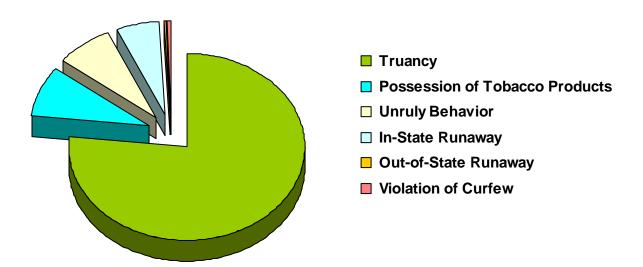
Total Referrals = 2,835

* Parentage includes: Custody, Visitation, Paternity/Legitimation and Child Support **Special Proceedings include: Judicial Review, Administrative Review, Foster Care Review, Request for Medical Treatment and Consent to Marry

Information from the Juvenile Court represents a total of 1,151 children and 2,608 cases that were reported to the TCJFCJ.

A Status offense is an offense committed by a child that if committed by an adult, would not be considered an offense or unlawful act. An example of this is smoking when not legally an adult.

Referrals for Status/Unruly Offenses in CY 2008 Total Status/Unruly Referrals = 214



Referral Reason	Count	Percent
Truancy	164	76.64%
Possession of Tobacco Products	19	8.88%
Unruly Behavior	17	7.94%
In-State Runaway	12	5.61%
Violation of Curfew	1	0.47%
Out-of-State Runaway	1	0.47%
Violation of a Valid Court Order	0	0.00%
Total	214	

Children* with Delinquent Referrals by Race and Sex for CY 2008

	White	African American	Native American	Asian	Mixed Race	Unknown Race	Total
Male	248	9	0	0	1	22	280
Female	128	6	0	0	1	13	148
Unknown Sex	2	0	0	0	0	29	31
Totals	378	15	0	0	2	64	459

Children* with Status/Unruly Referrals by Race and Sex for CY 2008

	White	African American	Native American	Asian	Mixed Race	Unknown Race	Total
Male	100	3	0	0	1	4	108
Female	86	4	0	0	0	6	96
Unknown Sex	0	0	0	0	0	1	1
Totals	186	7	0	0	1	11	205

Children* with Dependency/Neglect/Abuse Allegations by Race and Sex for CY 2008

	White	African American	Native American	Asian	Mixed Race	Unknown Race	Total
Male	94	4	0	0	6	8	112
Female	114	0	0	0	1	12	127
Unknown Sex	0	0	0	0	0	3	3
Totals	208	4	0	0	7	23	242

* A child may be counted in more than one category

Delinquent Referrals by Race and Sex for CY 2008

	White	African American	Native American	Asian	Mixed Race	Unknown Race	Total
Male	349	12	0	0	5	30	396
Female	179	9	0	0	2	15	205
Unknown Sex	4	0	0	0	0	39	43
Totals	532	21	0	0	7	84	644

Status/Unruly Referrals by Race and Sex for CY 2008

	White	African American	Native American	Asian	Mixed Race	Unknown Race	Total
Male	105	3	0	0	1	4	113
Female	90	4	0	0	0	6	100
Unknown Sex	0	0	0	0	0	1	1
Totals	195	7	0	0	1	11	214

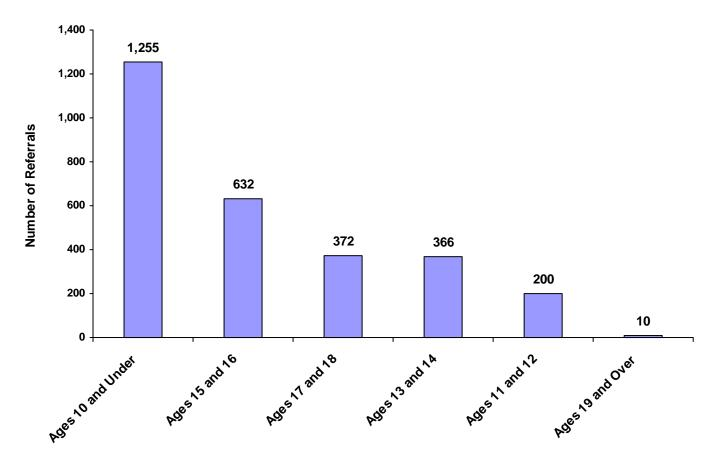
Dependency/Neglect/Abuse Allegations by Race and Sex for CY 2008

	White	African American	Native American	Asian	Mixed Race	Unknown Race	Total
Male	121	4	0	0	8	8	141
Female	143	0	0	0	2	18	163
Unknown Sex	0	0	0	0	0	3	3
Totals	264	4	0	0	10	29	307

	White Male	African American Male	Other Race Male	White Female	African American Female	Other Race Female	Unknown Race or Sex	Total	% of Total Referrals
Birth through Age 10	442	10	24	496	1	4	278	1,255	44.27%
Ages 11 and 12	91	5	0	86	0	0	18	200	7.05%
Ages 13 and 14	172	4	0	140	10	2	38	366	12.91%
Ages 15 and 16	359	8	0	215	14	0	36	632	22.29%
Ages 17 and 18	235	1	6	112	3	0	15	372	13.12%
Ages 19 and Over	7	0	0	3	0	0	0	10	0.35%
All Age Group Totals	1,306	28	30	1,052	28	6	385	2,835	

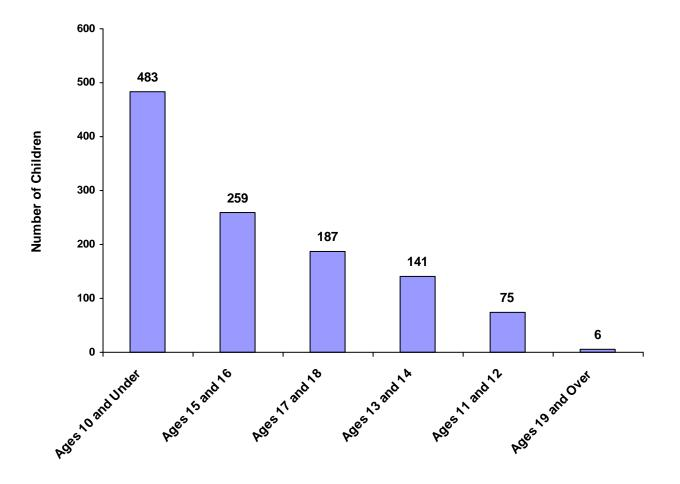
Referrals by Age Group, Race and Sex for CY 2008





	White Male	African American Male	Other Race Male	White Female	African American Female	Other Race Female	Unknown Race or Sex	Total	% of All Children Referred
Ages 10 and Under	169	6	6	193	1	1	107	483	41.96%
Ages 11 through 12	36	3	0	29	0	0	7	75	6.52%
Ages 13 through 14	68	3	0	54	5	1	10	141	12.25%
Ages 15 through 16	156	3	0	84	3	0	13	259	22.50%
Ages 17 through 18	110	1	1	67	1	0	7	187	16.25%
Ages 19 and Over	5	0	0	1	0	0	0	6	0.52%
Total	544	16	7	428	10	2	144	1,151	

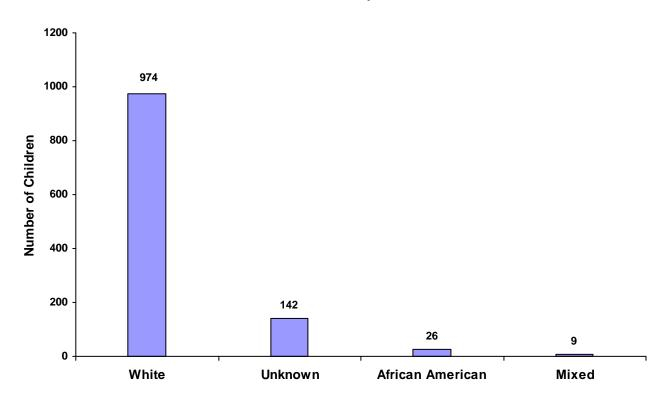
Children Referred by Age Group, Race and Sex for CY 2008



Total Children by Age Group

Children Referred by Race and Sex for CY 2008

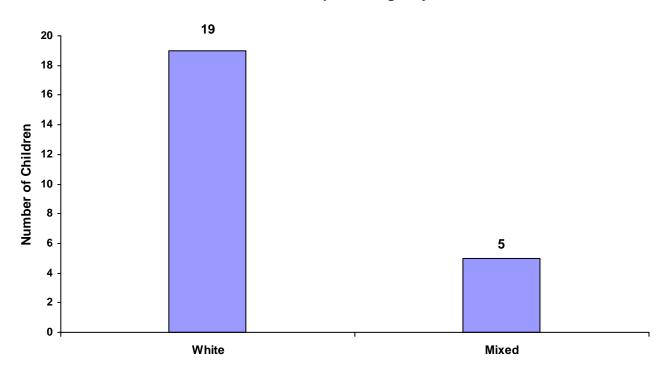
Race		Male	Female	Unknown	Total
White		544	428	2	974
African American		16	10	0	26
Native American		0	0	0	0
Asian		0	0	0	0
Mixed		7	2	0	9
Unknown		51	46	45	142
	Total	618	486	47	1,151





Children of Hispanic Origin by Race and Sex for CY 2008

Race	Male	Female	Unknown	Total
White	15	4	0	19
African American	0	0	0	0
Native American	0	0	0	0
Asian	0	0	0	0
Mixed	4	1	0	5
Unknown	0	0	0	0
Total	19	5	0	24



Total Children of Hispanic Origin by Race

Referrals by Type of Offense, Age Group, Race and Sex for CY 2008

		White Male	African American Male	Other Race Male	White Female	African American Female	Other Race Female	Unknown Race or Sex	Tota
Delinquent									
Ages 10 and Under		27	1	0	31	1	0	70	13
Ages 11 through 12		19	4	0	10	0	0	2	3
Ages 13 through 14		39	3	0	25	2	2	6	7
Ages 15 through 16		137	4	0	62	5	0	9	21
Ages 17 through 18		124	0	5	49	1	0	1	18
Ages 19 and Over		3	0	0	2	0	0	0	
	Total	349	12	5	179	9	2	88	64
Status									
Ages 10 and Under		15	0	0	17	0	0	1	3
Ages 11 through 12		4	0	0	4	0	0	1	
Ages 13 through 14		19	1	0	17	2	0	2	4
Ages 15 through 16		45	1	0	31	2	0	4	ε
Ages 17 through 18		22	1	1	21	0	0	3	4
Ages 19 and Over		0	0	0	0	0	0	0	
	Total	105	3	1	90	4	0	11	21
Dependency and Negle	ect								
Ages 10 and Under		81	2	8	107	0	2	21	22
Ages 11 through 12		12	0	0	10	0	0	2	2
Ages 13 through 14		12	0	0	12	0	0	2	2
Ages 15 through 16		12	2	0	13	0	0	3	3
Ages 17 through 18		4	0	0	1	0	0	1	
Ages 19 and Over		0	0	0	0	0	0	0	
	Total	121	4	8	143	0	2	29	30
Other Violations									
Ages 10 and Under		0	0	0	0	0	0	0	
Ages 11 through 12		0	0	0	0	0	0	0	
Ages 13 through 14		1	0	0	0	0	0	0	
Ages 15 through 16		1	0	0	0	0	0	0	
Ages 17 through 18		1	0	0	0	0	0	0	
Ages 19 and Over		0	0	0	0	0	0	0	
	Total	3	0	0	0	0	0	0	

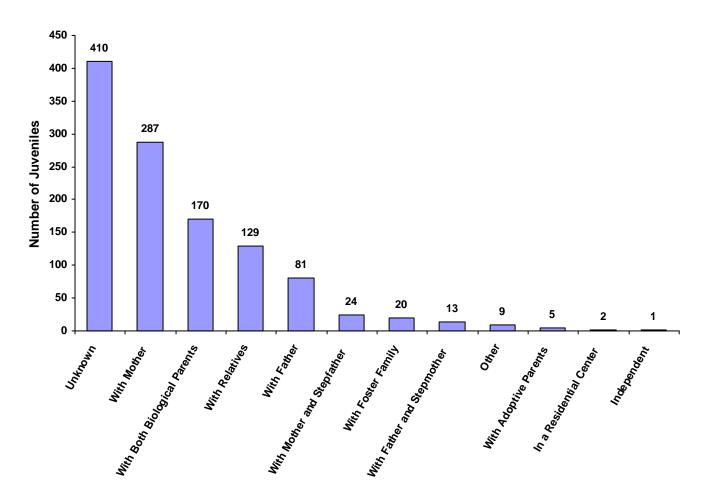
Referrals by Type of Offense, Age Group, Race and Sex for CY 2008

			_						
		White Male	African American Male	Other Race Male	White Female	African American Female	Other Race Female	Unknown Race or Sex	Total
Special Proceeding	S								
Ages 10 and Under		313	7	16	338	0	2	186	862
Ages 11 through 12		52	1	0	62	0	0	13	128
Ages 13 through 14		92	0	0	77	5	0	28	202
Ages 15 through 16		131	1	0	100	7	0	19	258
Ages 17 through 18		69	0	0	34	2	0	9	114
Ages 19 and Over		2	0	0	1	0	0	0	3
	Total	659	9	16	612	14	2	255	1,567
Other									
Ages 10 and Under		6	0	0	3	0	0	0	9
Ages 11 through 12		4	0	0	0	0	0	0	4
Ages 13 through 14		9	0	0	9	1	0	0	19
Ages 15 through 16		33	0	0	9	0	0	1	43
Ages 17 through 18		15	0	0	7	0	0	1	23
Ages 19 and Over		2	0	0	0	0	0	0	2
	Total	69	0	0	28	1	0	2	100
	Grand Total	1,306	28	30	1,052	28	6	385	2,835

	White Male	African American Male	Other Race Male	White Female	African American Female	Other Race Female	Unknown Race or Sex	Total	% of All Children Referred
With Both Biological Parents	85	1	0	62	0	0	22	170	14.77%
With Father and Stepmother	11	0	0	2	0	0	0	13	1.13%
With Mother and Stepfather	14	0	1	8	0	1	0	24	2.09%
With Mother	128	4	2	115	5	0	33	287	24.93%
With Father	50	1	0	28	0	0	2	81	7.04%
With Relatives	51	3	0	54	1	0	20	129	11.21%
With Adoptive Parents	4	0	0	1	0	0	0	5	0.43%
With Foster Family	10	0	0	9	1	0	0	20	1.74%
In a Group Home	0	0	0	0	0	0	0	0	0.00%
In a Residential Center	1	0	0	1	0	0	0	2	0.17%
In an Institution	0	0	0	0	0	0	0	0	0.00%
Independent	1	0	0	0	0	0	0	1	0.09%
Unknown	185	7	4	144	2	1	67	410	35.62%
Other	4	0	0	4	1	0	0	9	0.78%
Totals	544	16	7	428	10	2	144	1,151	

Living Arrangement of Juveniles by Race and Sex for CY 2008

Living Arrangement of Juveniles



	White Male	African American Male	Other Race Male	White Female	African American Female	Other Race Female	Unknown Race or Sex	Total	% of All Children Referred
Too Young for School	30	0	0	42	0	0	13	85	7.38%
Preschool	0	0	0	0	0	0	0	0	0.00%
Kindergarten	6	0	0	7	0	0	2	15	1.30%
1st Grade	4	1	0	7	0	0	1	13	1.13%
2nd Grade	3	0	0	4	0	0	0	7	0.61%
3rd Grade	4	1	0	2	1	0	2	10	0.87%
4th Grade	3	0	0	6	0	0	0	9	0.78%
5th Grade	4	2	0	6	0	0	3	15	1.30%
6th Grade	20	0	0	13	1	0	0	34	2.95%
7th Grade	26	1	0	15	2	0	0	44	3.82%
8th Grade	45	1	0	26	3	0	1	76	6.60%
9th Grade	41	2	0	29	0	0	5	77	6.69%
10th Grade	34	0	1	20	3	1	5	64	5.56%
11th Grade	15	0	0	17	0	0	0	32	2.78%
12th Grade	0	0	0	1	0	0	0	1	0.09%
Non-Graded Special Ed	0	0	0	0	0	0	0	0	0.00%
GED	1	0	0	0	0	0	0	1	0.09%
Graduated	1	0	0	0	0	0	0	1	0.09%
Never Attended School	5	1	0	11	0	0	3	20	1.74%
Unknown	297	7	6	219	0	1	106	636	55.26%
Other	5	0	0	3	0	0	3	11	0.96%
Totals	544	16	7	428	10	2	144	1,151	

Last Grade Completed by Children by Race and Sex for CY 2008

Children Enrolled in School

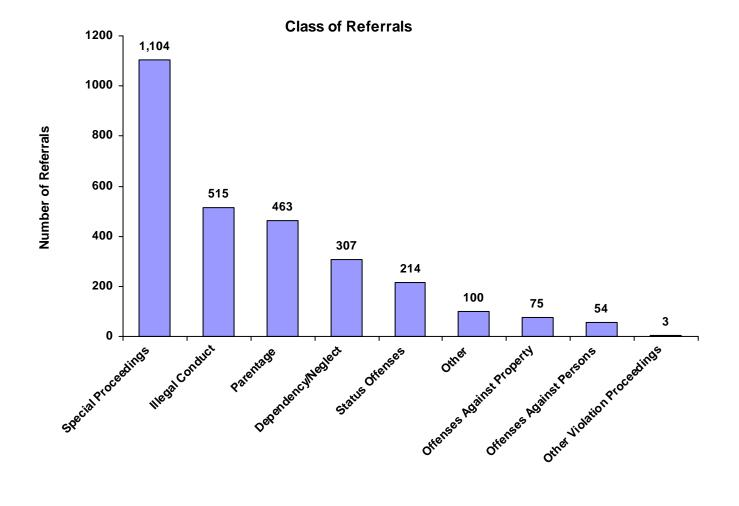
	Children	% of All Children
Enrolled	457	39.70%
Not Enrolled	128	11.12%
Unknown	566	49.17%
	1,151	

Children Enrolled in Special Education

	Children	% of All Children
Enrolled	32	2.78%
Not Enrolled	296	25.72%
Unknown	823	71.50%
	1,151	

	White	African American	Other Race	White	African American	Other Race	Unknown Race or	Tatal	% of Total
	Male	Male	Male	Female	Female	Female	Sex	Total	Referrals
Offenses Against Persons	38	3	0	9	3	0	1	54	1.90%
Offenses Against Property	47	0	0	22	2	0	4	75	2.65%
Illegal Conduct	264	9	5	148	4	2	83	515	18.17%
Status Offenses	105	3	1	90	4	0	11	214	7.55%
Dependency/Neglect	121	4	8	143	0	2	29	307	10.83%
Other Violation Proceedings	3	0	0	0	0	0	0	3	0.11%
Parentage	153	3	6	167	2	0	132	463	16.33%
Special Proceedings	506	6	10	445	12	2	123	1,104	38.94%
Other	69	0	0	28	1	0	2	100	3.53%
Totals	1,306	28	30	1,052	28	6	385	2,835	

Class of Referrals by Race and Sex for CY 2008



Referrals by Class and Type Of Offense by Race and Sex for CY 2008

	White Male	African American Male	Other Race Male	White Female	African American Female	Other Race Female	Unknown Race or Sex	Total
Offenses Against Persons								
Assault	19	3	0	5	3	0	1	31
Aggravated Assault	8	0	0	0	0	0	0	8
Sexual Abuse of a Child	3	0	0	4	0	0	0	7
Reckless Endangerment	3	0	0	0	0	0	0	3
Rape of a Child	2	0	0	0	0	0	0	2
Aggravated Robbery	2	0	0	0	0	0	0	2
Other Sexual Offenses	1	0	0	0	0	0	0	1
Criminal Homicide	0	0	0	0	0	0	0	0
1st Degree Murder	0	0	0	0	0	0	0	0
2nd Degree Murder	0	0	0	0	0	0	0	0
Aggravated Rape	0	0	0	0	0	0	0	0
Aggravated Vehicular Homicide	0	0	0	0	0	0	0	0
Esp. Aggravated Robbery	0	0	0	0	0	0	0	0
Esp. Aggravated Kidnapping	0	0	0	0	0	0	0	0
Aggravated Kidnapping	0	0	0	0	0	0	0	0
Aggravated Child Abuse / Neglect	0	0	0	0	0	0	0	0
Aggravated Sexual Battery	0	0	0	0	0	0	0	0
Rape	0	0	0	0	0	0	0	0
Voluntary Manslaughter	0	0	0	0	0	0	0	0
Vehicular Homicide	0	0	0	0	0	0	0	0
Robbery	0	0	0	0	0	0	0	0
Criminally Negligent Homicide	0	0	0	0	0	0	0	0
Attempted Crime Against a Person	0	0	0	0	0	0	0	0
Totals	38	3	0	9	3	0	1	54
Offenses Against Property								
Theft of Property	26	0	0	21	2	0	3	52
Vandalism	13	0	0	1	0	0	0	14
Aggravated Burglary	6	0	0	0	0	0	1	7
Burglary	1	0	0	0	0	0	0	1
Cruelty to Animals	1	0	0	0	0	0	0	1
Aggravated Arson	0	0	0	0	0	0	0	0
Arson	0	0	0	0	0	0	0	0
Forgery	0	0	0	0	0	0	0	0
Worthless Checks	0	0	0	0	0	0	0	0
Illegal Poss/Use of Credit/Debit Cards	0	0	0	0	0	0	0	0
Unauthorized Use of a Vehicle	0	0	0	0	0	0	0	0
Totals	47	0	0	22	2	0	4	75

Referrals by Class and Type Of Offense by Race and Sex for CY 2008

Illegal Conduct Contempt of Court 43 2 0 54 1 2 Traffic 106 4 0 49 1 0 Violation of Probation 35 1 3 8 2 0 Possession/Consumption of Alcohol 23 0 0 16 0 0 Other Drug Offenses 13 0 1 3 0 0 0 Public Intoxication 3 0 1 7 0 0 0 Local Ordinances 4 0 0 1 0 0 0 Resist Stop/Frisk/Halt/Arrest/Search 3 0 0 1 0 0 0 Violation of Wildlife Regulations 4 0 0 0 0 0 0 0 Violation of Aftercare 3 0 0 0 0 0 0 0 0 0 0 0 0	79 1 1 0 0	181 161 50 40
Traffic 106 4 0 49 1 0 Violation of Probation 35 1 3 8 2 0 Possession/Consumption of Alcohol 23 0 0 16 0 0 Other Drug Offenses 13 0 1 3 0 0 Possession of Controlled Substances 11 1 0 4 0 0 Public Intoxication 3 0 1 7 0 0 0 Disorderly Conduct 4 1 0 1 0	1 1 1 0 0	161 50 40
Traffic 106 4 0 49 1 0 Violation of Probation 35 1 3 8 2 0 Possession/Consumption of Alcohol 23 0 0 16 0 0 Other Drug Offenses 13 0 1 3 0 0 Possession of Controlled Substances 11 1 0 4 0 0 Public Intoxication 3 0 1 7 0 0 0 Disorderly Conduct 4 1 0 1 0	1 1 0 0	50 40
Possession/Consumption of Alcohol 23 0 0 16 0 0 Other Drug Offenses 13 0 1 3 0 0 Possession of Controlled Substances 11 1 0 4 0 0 Public Intoxication 3 0 1 7 0 0 Disorderly Conduct 4 1 0 1 0 0 Local Ordinances 4 0 0 1 0 0 Resist Stop/Frisk/Halt/Arrest/Search 3 0 0 1 0 0 Violation of Wildlife Regulations 4 0 0 0 0 0 Harassment 1 0 0 2 0 0 0 0 Violation of Aftercare 3 0 0 0 0 0 0 Unlawful Carrying / Poss of a Weapon 1 0 0 0 0 0 0 Unlaw	1 0 0	40
Other Drug Offenses 13 0 1 3 0 0 Possession of Controlled Substances 11 1 0 4 0 0 Public Intoxication 3 0 1 7 0 0 Disorderly Conduct 4 1 0 1 0 0 Local Ordinances 4 0 0 1 0 0 Resist Stop/Frisk/Halt/Arrest/Search 3 0 0 1 0 0 Criminal Impersonation 3 0 0 1 0 0 0 Violation of Wildlife Regulations 4 0 0 0 0 0 0 0 Violation of Aftercare 3 0 <td>0 0</td> <td>-</td>	0 0	-
Other Drug Offenses 13 0 1 3 0 0 Possession of Controlled Substances 11 1 0 4 0 0 Public Intoxication 3 0 1 7 0 0 Disorderly Conduct 4 1 0 1 0 0 Local Ordinances 4 0 0 1 0 0 Resist Stop/Frisk/Halt/Arrest/Search 3 0 0 1 0 0 Criminal Impersonation 3 0 0 1 0	0	47
Possession of Controlled Substances 11 1 0 4 0 0 Public Intoxication 3 0 1 7 0 0 Disorderly Conduct 4 1 0 1 0 0 Local Ordinances 4 0 0 1 0 0 Resist Stop/Frisk/Halt/Arrest/Search 3 0 0 1 0 0 Criminal Impersonation 3 0 0 1 0 0 0 Violation of Wildlife Regulations 4 0	-	17
Disorderly Conduct 4 1 0 1 0 0 Local Ordinances 4 0 0 1 0 0 Resist Stop/Frisk/Halt/Arrest/Search 3 0 0 1 0 0 Criminal Impersonation 3 0 0 1 0 0 Violation of Wildlife Regulations 4 0 0 0 0 0 Harassment 1 0 0 2 0 0 0 0 Criminal Trespass 3 0 0 0 0 0 0 0 0 0 Violation of Aftercare 3 0 <td< td=""><td></td><td>16</td></td<>		16
Local Ordinances 4 0 0 1 0 0 Resist Stop/Frisk/Halt/Arrest/Search 3 0 0 1 0 0 Criminal Impersonation 3 0 0 1 0 0 Violation of Wildlife Regulations 4 0 0 0 0 0 Harassment 1 0 0 2 0 0 0 0 Criminal Trespass 3 0	1	12
Local Ordinances 4 0 0 1 0 0 Resist Stop/Frisk/Halt/Arrest/Search 3 0 0 1 0 0 Criminal Impersonation 3 0 0 1 0 0 Violation of Wildlife Regulations 4 0 0 0 0 0 Harassment 1 0 0 2 0 0 0 0 Criminal Trespass 3 0	0	6
Criminal Impersonation 3 0 0 1 0 0 Violation of Wildlife Regulations 4 0	0	5
Criminal Impersonation 3 0 0 1 0 0 Violation of Wildlife Regulations 4 0	0	4
Violation of Wildlife Regulations 4 0 0 0 0 0 Harassment 1 0 0 2 0 0 Criminal Trespass 3 0 0 0 0 0 0 Violation of Aftercare 3 0	0	4
Harassment 1 0 0 2 0 0 Criminal Trespass 3 0 0 0 0 0 0 Violation of Aftercare 3 0	0	4
Criminal Trespass 3 0 0 0 0 0 Violation of Aftercare 3 0 0 0 0 0 0 Carrying Weapons on School Property 2 0<	0	3
Violation of Aftercare 3 0	0	3
Carrying Weapons on School Property 2 0 0 0 0 0 Unlawful Carrying / Poss of a Weapon 1 0 0 0 0 0 0 Evading Arrest 0 0 0 0 1 0 0 Driving Under Influence (DUI) 1 0 0 0 0 0 Filing a False Police Report 1 0 0 0 0 0 Sale of Controlled Substances 0 0 0 0 0 0	0	3
Unlawful Carrying / Poss of a Weapon 1 0	0	2
Evading Arrest000100Driving Under Influence (DUI)100000Filing a False Police Report100000Sale of Controlled Substances000000	0	1
Driving Under Influence (DUI)100000Filing a False Police Report100000Sale of Controlled Substances000000	0	1
Filing a False Police Report10000Sale of Controlled Substances00000	0	1
Sale of Controlled Substances00000	0	1
	0	0
	0	0
Escape 0 0 0 0 0 0	0	0
Aggravated Criminal Trespass00000	0	0
Failure to Appear000000	0	0
Gambling 0<	0	0
-		
Totals 264 9 5 148 4 2	83	515
Status Offenses		
Truancy 75 2 0 74 2 0	11	164
Possession of Tobacco Products 17 0 0 2 0 0	0	19
Unruly Behavior 9 0 1 7 0 0	0	17
In-State Runaway 3 1 0 7 1 0	0	12
Out-of-State Runaway 0 0 0 0 1 0	0	1
Violation of Curfew 1 0 0 0 0 0 0	0	1
Violation of a Valid Court Order 0 <	0	0
Totals 105 3 1 90 4 0	11	214
Dependency/Neglect		
Dependency / Neglect 102 4 8 117 0 2	22	255
Termination of Parental Rights 11 0 0 13 0 0	5	200
Physically Abused Child50700		
Sexually Abused Child 3 0 0 7 0 0	1	12
Totals 121 4 8 143 0 2	1	13 10

Referrals by Class and Type Of Offense by Race and Sex for CY 2008

	White Male	African American Male	Other Race Male	White Female	African American Female	Other Race Female	Unknown Race or Sex	Total
Other Violation Proceedings								
Violation of Pretrial Diversion	2	0	0	0	0	0	0	2
Violation of Informal Adjustment	1	0	0	0	0	0	0	1
Totals	3	0	0	0	0	0	0	3
Parentage								
Child Support	121	2	6	128	2	0	122	381
Custody	28	1	0	36	0	0	6	71
Visitation	3	0	0	3	0	0	2	8
Paternity / Legitimation	1	0	0	0	0	0	2	3
Totals	153	3	6	167	2	0	132	463
Special Proceedings								
Judicial Review	359	6	10	344	10	2	97	828
Foster Care Review	72	0	0	53	2	0	21	148
Administrative Review	75	0	0	48	0	0	5	128
Request for Medical Treatment	0	0	0	0	0	0	0	0
Consent to Marry	0	0	0	0	0	0	0	0
Totals	506	6	10	445	12	2	123	1,104
Other								
Other	69	0	0	28	1	0	2	100
Totals	69	0	0	28	1	0	2	100
All Referral Totals	1,306	28	30	1,052	28	6	385	2,835

Referral Reasons by Type of Offense, Race and Sex for CY 2008

	White Male	African American Male	Other Race Male	White Female	African American Female	Other Race Female	Unknown Race or Sex	Tota
<u>Delinguent</u>								
Contempt of Court	43	2	0	54	1	2	79	18
Traffic	106	4	0	49	1	0	1	16
Theft of Property	26	0	0	21	2	0	3	5
Violation of Probation	35	1	3	8	2	0	1	5
Possession/Consumption of Alcohol	23	0	0	16	0	0	1	4
Assault	19	3	0	5	3	0	1	3
Other Drug Offenses	13	0	1	3	0	0	0	1
Possession of Controlled Substances	11	1	0	4	0	0	0	1
Vandalism	13	0	0	1	0	0	0	1
Public Intoxication	3	0	1	7	0	0	1	1:
Aggravated Assault	8	0	0	0	0	0	0	
Sexual Abuse of a Child	3	0	0	4	0	0	0	
Aggravated Burglary	6	0	0	0	0	0	1	-
Disorderly Conduct	4	1	0	1	0	0	0	
Local Ordinances	4	0	0	1	0	0	0	:
Resist Stop/Frisk/Halt/Arrest/Search	4	0	0	1	0	0	0	
Criminal Impersonation	3	0	0	1	0	0	0	
Violation of Wildlife Regulations	3 4	0	0	0	0	0	0	
Reckless Endangerment	4	0			0	0	0	
Harassment		0	0	0		0	-	
	1	-	0	2	0	-	0	
Criminal Trespass	3	0	0	0	0	0	0	;
Violation of Aftercare	3	0	0	0	0	0	0	:
Rape of a Child	2	0	0	0	0	0	0	1
Aggravated Robbery	2	0	0	0	0	0	0	1
Carrying Weapons on School Property	2	0	0	0	0	0	0	2
Other Sexual Offenses	1	0	0	0	0	0	0	
Burglary	1	0	0	0	0	0	0	
Cruelty to Animals	1	0	0	0	0	0	0	
Unlawful Carrying / Poss of a Weapon	1	0	0	0	0	0	0	
Evading Arrest	0	0	0	1	0	0	0	
Driving Under Influence (DUI)	1	0	0	0	0	0	0	
Filing a False Police Report	1	0	0	0	0	0	0	
Criminal Homicide	0	0	0	0	0	0	0	
1st Degree Murder	0	0	0	0	0	0	0	
2nd Degree Murder	0	0	0	0	0	0	0	
Aggravated Rape	0	0	0	0	0	0	0	
Aggravated Vehicular Homicide	0	0	0	0	0	0	0	
Esp. Aggravated Robbery	0	0	0	0	0	0	0	
Esp. Aggravated Kidnapping	0	0	0	0	0	0	0	(
Aggravated Kidnapping	0	0	0	0	0	0	0	
Aggravated Child Abuse / Neglect	0	0	0	0	0	0	0	
Aggravated Sexual Battery	0	0	0	0	0	0	0	
Rape	0	0	0	0	0	0	0	
Voluntary Manslaughter	0	0	0	0	0	0	0	
Vehicular Homicide	0	0	0	0	0	0	0	
Robbery	0	0	0	0	0	0	0	
Criminally Negligent Homicide	0	0	0	0	0	0	0	
Attempted Crime Against a Person	0	0	0	0	0	0	0	
Aggravated Arson	0	0	0	0	0	0	0	
Arson	0	0	0	0	0	0	0	
Forgery	0	0	0	0	0	0	0	(
Worthless Checks	0	0	0	0	0	0	0	

Referral Reasons by Type of Offense, Race and Sex for CY 2008

			, , , , , , , , , , , , , , , , , , ,	,					
		White Male	African American Male	Other Race Male	White Female	African American Female	Other Race Female	Unknown Race or Sex	Total
<u>Delinguent</u>									
Illegal Poss/Use of Credit/Debit C	ards	0	0	0	0	0	0	0	0
Unauthorized Use of a Vehicle		0	0	0	0	0	0	0	0
Sale of Controlled Substances		0	0	0	0	0	0	0	0
Criminal Attempt		0	0	0	0	0	0	0	0
Escape		0	0	0	0	0	0	0	0
Aggravated Criminal Trespass		0	0	0	0	Ũ	0	0	(
Failure to Appear		0	0	0	0	0	0	0	Ċ
Gambling		0	0	0	0	0	0	0	(
Cambing	Totals	349	12	5	179	9	2	88	644
<u>Status</u>	Tetale	010		Ũ		Ū	-	00	•••
Truancy		75	2	0	74	2	0	11	164
Possession of Tobacco Products		75 17							
			0	0	2	0	0	0	19
Unruly Behavior		9	0	1	7	0	0	0	17
In-State Runaway		3	1	0	7	1	0	0	12
Out-of-State Runaway Violation of Curfew		0	0	0	0	1	0	0	1
		1	0	0	0	0	0	0	1
Violation of a Valid Court Order	Tatala	0	0	0	0	0	0	0	(
	Totals	105	3	1	90	4	0	11	214
Dependency and Neglect									
Dependency / Neglect		102	4	8	117	0	2	22	255
Termination of Parental Rights		11	0	0	13	0	0	5	29
Physically Abused Child		5	0	0	7	0	0	1	13
Sexually Abused Child		3	0	0	6	0	0	1	10
	Totals	121	4	8	143	0	2	29	307
<u>Other Violations</u>									
Violation of Pretrial Diversion		2	0	0	0	0	0	0	2
Violation of Informal Adjustment		1	0	0	0	0	0	0	1
	Totals	3	0	0	0	0	0	0	3
Special Proceedings	Tetale	Ū	Ŭ	Ũ	Ū	Ŭ	Ũ	Ũ	•
Judicial Review		359	6	10	344	10	2	97	828
Child Support		121	2	6	128	2	2	122	381
Foster Care Review		72	0	0	53	2	0	21	148
Administrative Review		72	0	0	48	2	0		140
Custody		75 28		0	48 36	0	0	5 6	71
Visitation			1						
Paternity / Legitimation		3	0	0	3	0	0	2	8
Request for Medical Treatment		1	0	0	0	0	0	2	3
		0	0	0	0	0	0	0	0
Consent to Marry	Totolo	0	0	0	612	0	0	0	1 567
Other	Totals	659	9	16	612	14	2	255	1,567
<u>Other</u> Other		00	0	0	00	4	0	0	4.04
Uner		69	0	0	28	1	0	2	100
	Totals	69	0	0	28	1	0	2	100
All Referra	I Totals	1,306	28	30	1,052	28	6	385	2,835
All Neiella	10(013	1,000	20	50	1,002	20	0	505	2,000

Top 4 Referral Reasons b	y Race and Sex for	CY 2008
--------------------------	--------------------	---------

Sex	Race	Referral Reason	Total
Male			
	White	1. Judicial Review	359
		2. Child Support	121
		3. Traffic	106
		4. Dependency / Neglect	102
	African American	1. Judicial Review	6
		2. Dependency / Neglect	4
		3. Traffic	4
		4. Assault	3
	Other Race	1. Judicial Review	10
		2. Dependency / Neglect	8
		3. Child Support	6
		4. Violation of Probation	3
Female			
	White	1. Judicial Review	344
		2. Child Support	128
		Dependency / Neglect	117
		4. Truancy	74
	African American	1. Judicial Review	10
		2. Assault	3
		3. Truancy	2
		4. Violation of Probation	2
	Other Race	1. Contempt of Court	2
		2. Dependency / Neglect	2
		3. Judicial Review	2
Unknown			
	Unknown	1. Child Support	122
		2. Judicial Review	97
		3. Contempt of Court	79
		4. Dependency / Neglect	22

Sex	Race	Referral Type	Referral Reason	Tota
Male	White	Delinquent	1. Traffic	10
		· · · · · · · · · · · · · · · · · · ·	2. Contempt of Court	4
			3. Violation of Probation	3
			4. Theft of Property	2
		Status	1. Truancy	7
			2. Possession of Tobacco Products	1
			3. Unruly Behavior	
			4. In-State Runaway	
		Dependency and Neglect	1. Dependency / Neglect	10
			2. Termination of Parental Rights	1
			3. Physically Abused Child	
			4. Sexually Abused Child	
		Other Violations	1. Violation of Pretrial Diversion	
			2. Violation of Informal Adjustment	
		Special Proceedings	1. Judicial Review	35
			2. Child Support	12
			3. Administrative Review	7
			4. Foster Care Review	7
		Other	1. Other	6
Male	African American	Delinquent	1. Traffic	
			2. Assault	
			3. Contempt of Court	
			4. Possession of Controlled Substances	
		Status	1. Truancy	
			2. In-State Runaway	
		Dependency and Neglect	 Dependency / Neglect 	
		Special Proceedings	1. Judicial Review	
			2. Child Support	
			3. Custody	
Male	Other Race	Delinquent	1. Violation of Probation	
			2. Other Drug Offenses	
			3. Public Intoxication	
		Status	1. Unruly Behavior	
		Dependency and Neglect	1. Dependency / Neglect	
		Special Proceedings	1. Judicial Review	1
			Child Support	

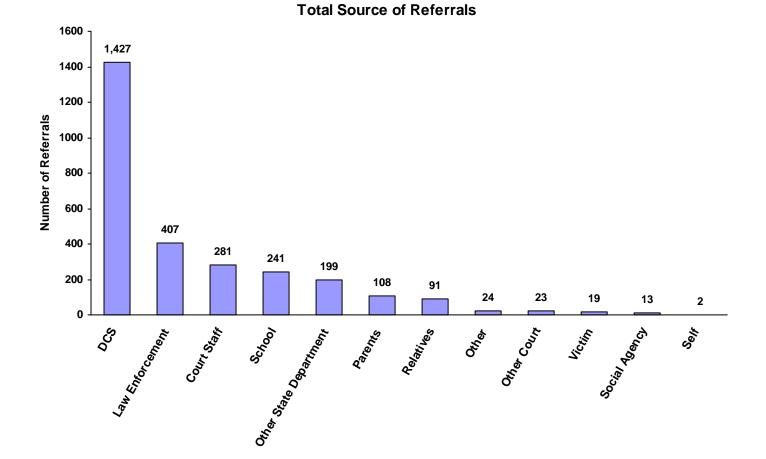
Top 4 Referral Reasons by Race and Sex and by Type of Offense for CY 2008

Sex	Race	Referral Type	Referral Reason	Tota
Female	White	Delinquent	1. Contempt of Court	5
			2. Traffic	4
			3. Theft of Property	2
			4. Possession/Consumption of Alcohol	1
		Status	1. Truancy	7
			2. In-State Runaway	
			3. Unruly Behavior	
			4. Possession of Tobacco Products	
		Dependency and Neglect	1. Dependency / Neglect	11
			2. Termination of Parental Rights	1
			3. Physically Abused Child	
			4. Sexually Abused Child	
		Special Proceedings	1. Judicial Review	34
			2. Child Support	12
			3. Foster Care Review	į
			4. Administrative Review	4
		Other	1. Other	2
emale	ale African American Delinquent	Delinquent	1. Assault	
			2. Violation of Probation	
			3. Theft of Property	
			4. Traffic	
		Status	1. Truancy	
			2. In-State Runaway	
			3. Out-of-State Runaway	
		Special Proceedings	1. Judicial Review	
			2. Foster Care Review	
			3. Child Support	
		Other	1. Other	
emale	Other Race	Delinquent	1. Contempt of Court	
		Dependency and Neglect	1. Dependency / Neglect	
		Special Proceedings	1. Judicial Review	
Inknowr	u Unknown	Delinquent	1. Contempt of Court	-
		Domiquent	2. Theft of Property	
			3. Traffic	
			4. Violation of Probation	
		Status	1. Truancy	
		Dependency and Neglect	1. Dependency / Neglect	2
			2. Termination of Parental Rights	-
			3. Sexually Abused Child	
			4. Physically Abused Child	
		Special Proceedings	1. Child Support	12
		opecial i Toceedings	2. Judicial Review	14
			3. Foster Care Review	2
			4. Custody	
			4 CUSTODV	

Top 4 Referral Reasons by Race and Sex and by Type of Offense for CY 2008

	White Male	African American Male	Other Race Male	White Female	African American Female	Other Race Female	Unknown Race or Sex	Total	% of Total Referrals
Law Enforcement	276	7	2	111	5	0	6	407	14.36%
Parents	35	1	1	53	2	0	16	108	3.81%
Relatives	27	0	4	47	1	0	12	91	3.21%
Self	2	0	0	0	0	0	0	2	0.07%
School	110	2	0	105	2	0	22	241	8.50%
CSA	0	0	0	0	0	0	0	0	0.00%
DCS	581	11	21	560	8	6	240	1,427	50.34%
Other State Department	59	2	0	67	0	0	71	199	7.02%
District Attorney's Office	0	0	0	0	0	0	0	0	0.00%
Court Staff	172	3	2	87	7	0	10	281	9.91%
Social Agency	11	0	0	2	0	0	0	13	0.46%
Other Court	14	0	0	7	0	0	2	23	0.81%
Victim	9	2	0	3	2	0	3	19	0.67%
Child & Parent	0	0	0	0	0	0	0	0	0.00%
Hospital	0	0	0	0	0	0	0	0	0.00%
Unknown	0	0	0	0	0	0	0	0	0.00%
Other	10	0	0	10	1	0	3	24	0.85%
Totals	1,306	28	30	1,052	28	6	385	2,835	

Source of Referrals by Race and Sex for CY 2008



Six Most Frequent Referral Reasons by Source, Race and Sex for CY 2008

	White Male	African American Male	Other Race Male	White Female	African American Female	Other Race Female	Unknown Race or Sex	Tota
Law Enforcement								
1. Traffic	104	4	0	49	1	0	1	15
2. Theft of Property	21	0	0	19	1	0	1	4
3. Possession / Consumption of Alcohol	22	0	0	14	0	0	1	3
4. Assault	15	1	0	2	1	0	0	19
5. Other Drug Offenses	13	0	1	3	0	0	0	1
6. Possession of Controlled Substances	10	1	0	4	0	0	0	1
Parents								
I.Judicial Review	13	0	0	14	1	0	3	3
2. Custody	9	1	0	15	0	0	2	2
3. Unruly Behavior	5	0	1	5	0	0	0	1
Dependency / Neglect	1	0	0	7	0	0	2	1
5. Child Support	3	0	0	3	0	0	2	
6. Contempt of Court	1	0	0	3	0	0	4	
<u>Relatives</u>								
. Judicial Review	7	0	2	21	0	0	6	3
2. Custody	12	0	0	15	0	0	2	2
 Dependency / Neglect 	4	0	2	8	0	0	2	1
L. Unruly Behavior	1	0	0	2	0	0	0	
5. Child Support	1	0	0	0	0	0	1	
5. Assault	1	0	0	0	0	0	0	
Self								
. Judicial Review	1	0	0	0	0	0	0	
2. Other	1	0	0	0	0	0	0	
3. NO REFERRAL SUBMITTED	0	0	0	0	0	0	0	
School								
. Truancy	74	2	0	73	2	0	11	16
. Judicial Review	28	0	0	31	0	0	11	7
. Possession of Tobacco Products	5	0	0	0	0	0	0	
. Other	2	0	0	0	0	0	0	
5. Administrative Review	0	0	0	1	0	0	0	
S. Unruly Behavior	1	0	0	0	0	0	0	
Community Service Agencies								
I. NO REFERRAL SUBMITTED	0	0	0	0	0	0	0	
Department of Children's Services	<u>5</u>							
. Judicial Review	239	5	8	253	0	2	70	57
2. Child Support	74	0	6	76	2	0	80	23
B. Dependency / Neglect	95	3	6	102	0	2	17	22
Foster Care Review	72	0	0	53	2	0	21	14
5. Contempt of Court	25	2	0	30	1	2	43	10
6. Other	33	0	0	7	0	0	0	4

Six Most Frequent Referral Reasons by Source, Race and Sex for CY 2008

	White Male	African American Male	Other Race Male	White Female	African American Female	Other Race Female	Unknown Race or Sex	Total
Other State Department								
1. Child Support	42	2	0	46	0	0	39	129
2. Contempt of Court	17	0	0	21	0	0	31	69
3. Dependency / Neglect	0	0	0	0	0	0	1	1
4. NO REFERRAL SUBMITTED	0	0	0	0	0	0	0	0
District Attorney's Office								
1. NO REFERRAL SUBMITTED	0	0	0	0	0	0	0	0
Court Staff								
1. Administrative Review	71	0	0	45	0	0	5	121
2. Judicial Review	53	1	0	18	6	0	2	80
3. Other	26	0	0	18	1	0	2	47
4. Violation of Probation	18	1	2	4	0	0	1	26
5. Child Support	1	0	0	1	0	0	0	2
6. Violation of Pretrial Diversion	2	0	0	0	0	0	0	2
Social Agency								
1. Judicial Review	8	0	0	0	0	0	0	8
2. Violation of Probation	3	0	0	1	0	0	0	4
3. Other	0	0	0	1	0	0	0	1
4. NO REFERRAL SUBMITTED	0	0	0	0	0	0	0	0
Other Court								
1. Theft of Property	4	0	0	2	0	0	2	8
2. Possession / Consumption of Alcohol	1	0	0	2	0	0	0	3
3. Disorderly Conduct	1	0	0	1	0	0	0	2
4. Traffic5. Assault	2	0	0	0	0	0	0	2
 Assault Carrying Weapons on School Property 	1	0	0	0	0	0	0	1
6. Carrying weapons on School Property	1	0	0	0	0	0	0	1
Victim	0	0	0	0	â	0		•
1. Assault	2	2	0	2	2	0	1	9
 Aggravated Assault Harassment 	2 1	0 0	0 0	0 1	0	0 0	0	2
4. Judicial Review	0	0	0	0	0	0	2	2
5. Other	2	0	0	0	0	0	0	2
6. Criminal Trespass	1	0	0	0	0	0	0	1
·		0	0	0	0	0	0	
<u>Child & Parent</u> 1. NO REFERRAL SUBMITTED	0	0	0	0	0	0	0	•
	0	0	0	0	0	0	0	0
Hospital	~	2	-	2	2	2	2	-
1. NO REFERRAL SUBMITTED	0	0	0	0	0	0	0	0
Unknown		_	_	_	_		_	
1. NO REFERRAL SUBMITTED	0	0	0	0	0	0	0	0

	White Male	African American Male	Other Race Male	White Female	African American Female	Other Race Female	Unknown Race or Sex	Total
<u>Other</u>								
1. Judicial Review	3	0	0	5	1	0	2	11
2. Custody	3	0	0	4	0	0	1	8
3. Dependency / Neglect	2	0	0	0	0	0	0	2
4. In-State Runaway	1	0	0	0	0	0	0	1
5. Termination of Parental Rights	0	0	0	1	0	0	0	1
6. Violation of Probation	1	0	0	0	0	0	0	1

Source of Referrals by Type of Offense, Race and Sex for CY 2008

		White Male	African American Male	Other Race Male	White Female	African American Female	Other Race Female	Unknown Race or Sex	Total
Delinquent									
Law Enforcement		245	7	2	103	3	0	5	365
DCS		44	2	1	36	3	2	43	131
Other State Department		17	0	0	21	0	0	31	69
Court Staff		18	1	2	4	0	0	1	26
Other Court		12	0	0	7	0	0	2	21
Victim		7	2	0	3	2	0	1	15
Parents		1	0	0	4	0	0	4	9
Social Agency		3	0	0	1	0	0	0	4
Relatives		1	0	0	0	1	0	1	3
Other		1	0	0	0	0	0	0	1
Child & Parent		0	0	0	0	0	0	0	0
CSA		0	0	0	0	0	0	0	0
District Attorney's Office		0	0	0	0	0	0	0	0
Hospital		0	0	0	0	0	0	0	0
School		0	0	0	0	0	0	0	0
Self		0	0	0	0	0	0	0	0
Unknown		0	0	0	0	0	0	0	0
	Totals	349	12	5	179	9	2	88	644
Of a face // Income in a									
School		00	0	0	70	0	0	4.4	400
Law Enforcement		80	2	0	73	2	0	11	168
Parents		15 5	0	0	2	0	0	0	17
DCS			0	1 0	6	1	0	0	13
Relatives		1		-	6		0		9
Other Court		1 2	0	0 0	2 0	0	0	0	3
Court Staff			-	-	-	-	0	-	2
Other		0 1	0 0	0 0	1 0	0 0	0 0	0	1
Child & Parent								-	
CSA CSA		0	0	0	0	0	0	0	0
District Attorney's Office		0 0	0	0	0	0	0	0	0
Hospital			0	0	0	0	0	0 0	0
Other State Department		0 0	0	0 0	0 0	0	0 0	0	0
Self				0					
Social Agency		0 0	0		0	0	0	0	0
Unknown			0 0	0	0	0	0	0	0
		0		0	0	0	0	0	0
Victim		0	0	0	0	0	0	0	0
	Totals	105	3	1	90	4	0	11	214

Source of Referrals by Type of Offense, Race and Sex for CY 2008

	White Male	African American Male	Other Race Male	White Female	African American Female	Other Race Female	Unknown Race or Sex	Total
Dependency and Neglect								
DCS	113	3	6	127	0	2	24	275
Relatives	5	0	2	8	0	0	2	17
Parents	1	0	0	7	0	0	2	10
Other	2	0	0	1	0	0	0	3
Court Staff	0	1	0	0	0	0	0	1
Other State Department	0	0	0	0	0	0	1	1
Child & Parent	0	0	0	0	0	0	0	0
CSA	0	0	0	0	0	0	0	0
District Attorney's Office	0	0	0	0	0	0	0	0
Hospital	0	0	0	0	0	0	0	0
Law Enforcement	0	0	0	0	0	0	0	0
Other Court	0	0	0	0	0	0	0	0
School	0	0	0	0	0	0	0	0
Self	0	0	0	0	0	0	0	0
Social Agency	0	0	0	0	0	0	0	0
Unknown	0	0	0	0	0	0	0	0
Victim	0	0	0	0	0	0	0	0
Totals	121	4	8	143	0	2	29	307
Other Violations								
Court Staff	3	0	0	0	0	0	0	3
Child & Parent	0	0	0	0	0	0	0	0
CSA	0	0	0	0	0	0	0	0
DCS	0	0	0	0	0	0	0	0
District Attorney's Office	0	0	0	0	0	0	0	0
Hospital	0	0	0	0	0	0	0	0
Law Enforcement	0	0	0	0	0	0	0	0
Other	0	0	0	0	0	0	0	0
Other Court	0	0	0	0	0	0	0	0
Other State Department	0	0	0	0	0	0	0	0
Parents	0	0	0	0	0	0	0	0
Relatives	0	0	0	0	0	0	0	0
School	0	0	0	0	0	0	0	0
Self	0	0	0	0	0	0	0	0
Social Agency	0	0	0	0	0	0	0	0
Unknown	0	0	0	0	0	0	0	0
Victim	0	0	0	0	0	0	0	0
Totals	3	0	0	0	0	0	0	3

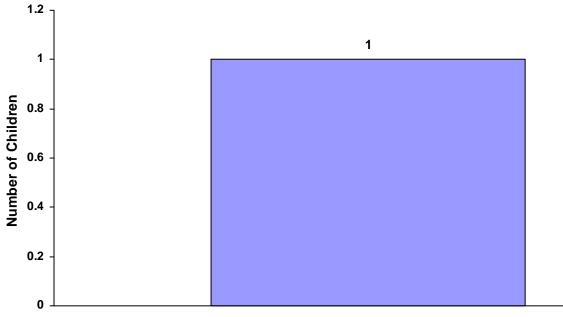
Source of Referrals by Type of Offense, Race and Sex for CY 2008

	White Male	African American Male	Other Race Male	White Female	African American Female	Other Race Female	Unknown Race or Sex	Total
Special Proceedings								
DCS	390	5	14	384	4	2	173	972
Court Staff	125	1	0	64	6	0	7	203
Other State Department	42	2	0	46	0	0	39	129
Parents	28	1	0	35	1	0	10	75
School	28	0	0	32	0	0	11	71
Relatives	20	0	2	36	0	0	9	67
Law Enforcement	11	0	0	6	2	0	1	20
Other	6	0	0	9	1	0	3	19
Social Agency	8	0	0	0	0	0	0	8
Victim	0	0	0	0	0	0	2	2
Self	1	0	0	0	0	0	0	1
Child & Parent	0	0	0	0	0	0	0	0
CSA	0	0	0	0	0	0	0	0
District Attorney's Office	0	0	0	0	0	0	0	0
Hospital	0	0	0	0	0	0	0	0
Other Court	0	0	0	0	0	0	0	0
Unknown	0	0	0	0	0	0	0	0
Totals	659	9	16	612	14	2	255	1,567
Other Court Staff	26	0	0	18	1	0	2	47
DCS	33	0	0	7	0	0	2	47
Law Enforcement	5	0	0	0	0	0	0	40
School	2	0	0	0	0	0	0	2
Victim	2	0	0	0	0	0	0	2
Parents	0	0	0	1	0	0	0	1
Relatives	0	0	0	1	0	0	0	1
Self	1	0	0	0	0	0	0	1
Social Agency	0	0	0	1	0	0	0	1
Child & Parent	0	0	0	0	0	0	0	0
CSA	0	0	0	0	0	0	0	0
District Attorney's Office	0	0	0	0	0	0	0	0
Hospital	0	0	0	0	0	0	0	0
Other	0	0	0	0	0	0	0	0
Other Court	0	0	0	0	0	0	0	0
Other State Department	0	0	0	0	0	0	0	0
Unknown	0	0	0	0	0	0	0	0
Totals	69	0	0	28	1	0	2	100
All Referral Source Totals	1,306		30	1,052	28	6	385	2,835

Children Referred for Unlawful Carrying/Possession of a Weapon for CY 2008 Total Children = 1,151

	White Male	African American Male	Other Race Male	White Female	African American Female	Other Race Female	Unknown Race or Sex	Total	% of All Children Referred
Age Under 1	0	0	0	0	0	0	0	0	0.00%
Age 1	0	0	0	0	0	0	0	0	0.00%
Age 2	0	0	0	0	0	0	0	0	0.00%
Age 3	0	0	0	0	0	0	0	0	0.00%
Age 4	0	0	0	0	0	0	0	0	0.00%
Age 5	0	0	0	0	0	0	0	0	0.00%
Age 6	0	0	0	0	0	0	0	0	0.00%
Age 7	0	0	0	0	0	0	0	0	0.00%
Age 8	0	0	0	0	0	0	0	0	0.00%
Age 9	0	0	0	0	0	0	0	0	0.00%
Age 10	0	0	0	0	0	0	0	0	0.00%
Age 11	0	0	0	0	0	0	0	0	0.00%
Age 12	0	0	0	0	0	0	0	0	0.00%
Age 13	0	0	0	0	0	0	0	0	0.00%
Age 14	1	0	0	0	0	0	0	1	0.09%
Age 15	0	0	0	0	0	0	0	0	0.00%
Age 16	0	0	0	0	0	0	0	0	0.00%
Age 17	0	0	0	0	0	0	0	0	0.00%
Age 18	0	0	0	0	0	0	0	0	0.00%
Age 19 and Over	0	0	0	0	0	0	0	0	0.00%
Totals	1	0	0	0	0	0	0	1	

Total Children Referred for Unlawfully Carrying/Possessing Weapons

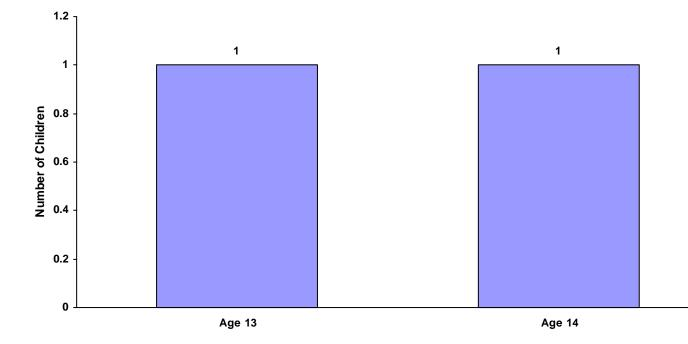




Children Referred for Carrying Weapons on School Property for CY 2008 Total Children = 1,151

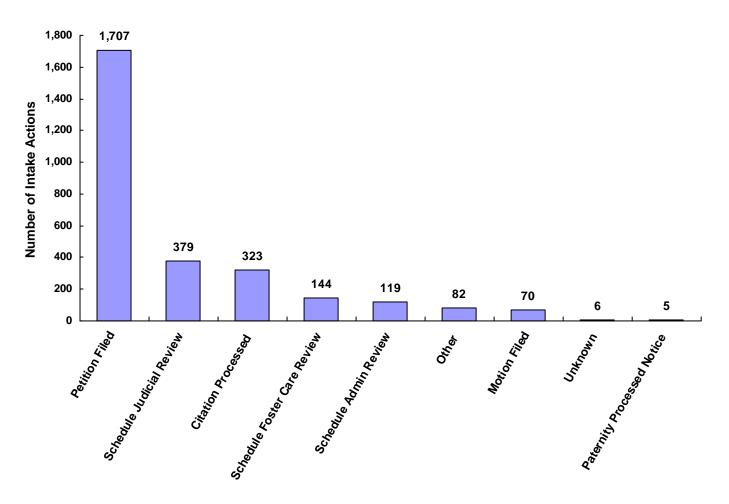
	White Male	African American Male	Other Race Male	White Female	African American Female	Other Race Female	Unknown Race or Sex	Total	% of Children Referred
Age Under 1	0	0	0	0	0	0	0	0	0.00%
Age 1	0	0	0	0	0	0	0	0	0.00%
Age 2	0	0	0	0	0	0	0	0	0.00%
Age 3	0	0	0	0	0	0	0	0	0.00%
Age 4	0	0	0	0	0	0	0	0	0.00%
Age 5	0	0	0	0	0	0	0	0	0.00%
Age 6	0	0	0	0	0	0	0	0	0.00%
Age 7	0	0	0	0	0	0	0	0	0.00%
Age 8	0	0	0	0	0	0	0	0	0.00%
Age 9	0	0	0	0	0	0	0	0	0.00%
Age 10	0	0	0	0	0	0	0	0	0.00%
Age 11	0	0	0	0	0	0	0	0	0.00%
Age 12	0	0	0	0	0	0	0	0	0.00%
Age 13	1	0	0	0	0	0	0	1	0.09%
Age 14	1	0	0	0	0	0	0	1	0.09%
Age 15	0	0	0	0	0	0	0	0	0.00%
Age 16	0	0	0	0	0	0	0	0	0.00%
Age 17	0	0	0	0	0	0	0	0	0.00%
Age 18	0	0	0	0	0	0	0	0	0.00%
Age 19 and Over	0	0	0	0	0	0	0	0	0.00%
Тс	otals 2	0	0	0	0	0	0	2	

Total Children Referred for Carrying Weapons on School Property



Intake Actions at Referral by Race and Sex for CY 2008

	White Male	African American Male	Other Race Male	White Female	African American Female	Other Race Female	Unknown Race or Sex	Total	% of Total Referrals
Petition Filed	682	19	26	673	12	6	289	1,707	60.21%
Motion Filed	32	0	0	26	0	0	12	70	2.47%
Citation Processed	212	5	0	96	5	0	5	323	11.39%
Paternity Processed Notice	1	0	0	0	0	0	4	5	0.18%
Schedule Judicial Review	190	3	4	130	10	0	42	379	13.37%
Schedule Admin Review	71	0	0	44	0	0	4	119	4.20%
Schedule Foster Care Review	68	0	0	61	1	0	14	144	5.08%
Unknown	2	0	0	2	0	0	2	6	0.21%
Does Not Apply	0	0	0	0	0	0	0	0	0.00%
Other	48	1	0	20	0	0	13	82	2.89%
Totals	1,306	28	30	1,052	28	6	385	2,835	



Total Intake Actions at Referral

Intake Actions of Referrals by Class of Offense, Race and Sex for CY 2008

	White Male	African American Male	Other Race Male	White Female	African American Female	Other Race Female	Unknown Race or Sex	Total
Offenses Against Persons								
Petition Filed	28	2	0	8	2	0	1	41
Citation Processed	9	1	0	1	1	0	0	12
Other	1	0	0	0	0	0	0	1
Motion Filed	0	0	0	0	0	0	0	C
Notification of Paternity Processed	0	0	0	0	0	0	0	(
Scheduling of Judicial Review	0	0	0	0	0	0	0	(
Scheduling of Administrative Review	0	0	0	0	0	0	0	C
Scheduling of Foster Care Review	0	0	0	0	0	0	0	C
Unknown	0	0	0	0	0	0	0	C
Does Not Apply	0	0	0	0	0	0	0	0
Totals	38	3	0	9	3	0	1	54
Petition Filed Other Motion Filed Notification of Paternity Processed Scheduling of Judicial Review Scheduling of Administrative Review Scheduling of Foster Care Review Unknown	24 4 0 0 0 0 0 0 0	0 0 0 0 0 0 0 0 0	0 0 0 0 0 0 0 0 0	2 2 0 0 0 0 0 0 0 0 0	0 0 0 0 0 0 0 0 0	0 0 0 0 0 0 0 0 0	1 2 0 0 0 0 0 0 0 0	
Does Not Apply	0	0	0	0	0	0	0	0
Totals	47	0	0	22	2	0	4	75
Illegal Conduct								
Petition Filed	91	5	5	67	3	2	74	247
Citation Processed	157	4	0	74	1	0	3	239
Other	12	0	0	5	0	0	5	22
Motion Filed	2	0	0	0	0	0	1	3
Notification of Paternity Processed	1	0	0	0	0	0	0	1
Scheduling of Judicial Review	1	0	0	0	0	0	0	1
Scheduling of Foster Care Review	0	0	0	1	0	0	0	1
Unknown	0	0	0	1	0	0	0	1
Scheduling of Administrative Review	0	0	0	0	0	0	0	C
Does Not Apply	0	0	0	0	0	0	0	
Totals	264	9	5	148	4	2	83	515

Intake Actions of Referrals by Class of Offense, Race and Sex for CY 2008

	White Male	African American Male	Other Race Male	White Female	African American Female	Other Race Female	Unknown Race or Sex	Total
Status Offenses								
Petition Filed	85	3	1	88	4	0	10	191
Citation Processed	17	0	0	1	0	0	0	18
Unknown	1	0	0	1	0	0	1	3
Other	2	0	0	0	0	0	0	2
Motion Filed	0	0	0	0	0	0	0	0
Notification of Paternity Processed	0	0	0	0	0	0	0	0
Scheduling of Judicial Review	0	0	0	0	0	0	0	0
Scheduling of Administrative Review	0	0	0	0	0	0	0	0
Scheduling of Foster Care Review	0	0	0	0	0	0	0	0
Does Not Apply	0	0	0	0	0	0	0	0
Totals	105	3	1	90	4	0	11	214
Dependency/Neglect Petition Filed	117	3	8	141	0	2	26	297
Motion Filed	3	0	0	0	0	0	1	4
Scheduling of Judicial Review	1	0	0	0	0	0	1	2
Scheduling of Foster Care Review	0	0	0	2	0	0	0	2
Other	0	1	0	0	0	0	1	2
Citation Processed	0	0	0	0	0	0	0	0
Notification of Paternity Processed	0	0	0	0	0	0	0	0
Scheduling of Administrative Review	0	0	0	0	0	0	0	0
Unknown	0	0	0	0	0	0	0	0
Does Not Apply	0	0	0	0	0	0	0	0
Totals	121	4	8	143	0	2	29	307
Other Violation Proceedings		0	0		2	2		
Petition Filed	3	0	0	0	0	0	0	3
Motion Filed	0	0	0	0	0	0	0	0
Citation Processed	0	0	0	0	0	0	0	0
Notification of Paternity Processed	0	0	0	0	0	0	0	0
Scheduling of Judicial Review	0	0	0	0	0	0	0	0
Scheduling of Administrative Review	0	0	0	0	0	0	0	0
Scheduling of Foster Care Review	0	0	0	0	0	0	0	0
Unknown	0	0	0	0	0	0	0	0
Does Not Apply	0	0	0	0	0	0	0	0
Other	0	0	0	0	0	0	0	0
Totals	3	0	0	0	0	0	0	3

Intake Actions of Referrals by Class of Offense, Race and Sex for CY 2008

	White Male	African American Male	Other Race Male	White Female	African American Female	Other Race Female	Unknown Race or Sex	Total
Parentage								
Petition Filed	137	3	6	154	2	0	117	419
Other	7	0	0	5	0	0	5	17
Motion Filed	4	0	0	5	0	0	1	10
Scheduling of Judicial Review	2	0	0	1	0	0	4	7
Notification of Paternity Processed	0	0	0	0	0	0	4	4
Scheduling of Foster Care Review	2	0	0	2	0	0	0	4
Unknown	1	0	0	0	0	0	1	2
Citation Processed	0	0	0	0	0	0	0	0
Scheduling of Administrative Review	0	0	0	0	0	0	0	0
Does Not Apply	0	0	0	0	0	0	0	0
Totals	153	3	6	167	2	0	132	463
Special Proceedings								
Petition Filed	191	3	6	211	1	2	60	474
Scheduling of Judicial Review	143	3	4	112	9	0	35	306
Scheduling of Foster Care Review	66	0	0	56	1	0	14	137
Scheduling of Administrative Review	71	0	0	43	0	0	4	118
Motion Filed	20	0	0	21	0	0	9	50
Citation Processed	7	0	0	2	1	0	1	11
Other	8	0	0	0	0	0	0	8
Notification of Paternity Processed	0	0	0	0	0	0	0	0
Unknown	0	0	0	0	0	0	0	0
Does Not Apply	0	0	0	0	0	0	0	0
Totals	506	6	10	445	12	2	123	1,104
<u>Other</u>								
Scheduling of Judicial Review	43	0	0	17	1	0	2	63
Other	14	0	0	8	0	0	0	22
Petition Filed	6	0	0	2	0	0	0	8
Motion Filed	3	0	0	0	0	0	0	3
Citation Processed	3	0	0	0	0	0	0	3
Scheduling of Administrative Review	0	0	0	1	0	0	0	1
Notification of Paternity Processed	0	0	0	0	0	0	0	0
Scheduling of Foster Care Review	0	0	0	0	0	0	0	0
Unknown	0	0	0	0	0	0	0	0
Does Not Apply	0	0	0	0	0	0	0	0
Totals	69	0	0	28	1	0	2	100

	White Male	African American Male	Other Race Male	White Female	African American Female	Other Race Female	Unknown Race or Sex	Total	% of Total Children
Does Not Apply	530	15	7	424	9	1	143	1,129	98.09%
Juvenile Detention Facility	14	1	0	2	1	0	0	18	1.56%
Non-Secure Placement	0	0	0	1	0	1	0	2	0.17%
Unknown	0	0	0	1	0	0	1	2	0.17%
Jail - Complete Separation	0	0	0	0	0	0	0	0	0.00%
Jail - Partial Separation	0	0	0	0	0	0	0	0	0.00%
Jail - No Separation	0	0	0	0	0	0	0	0	0.00%
Psychiatric Hospital	0	0	0	0	0	0	0	0	0.00%
Other	0	0	0	0	0	0	0	0	0.00%
Totals	544	16	7	428	10	2	144	1,151	

Detention Statistics at Referral by Individual Child by Race and Sex for CY 2008

Detention Statistics at Referral by Individual Case for CY 2008

	Cases	% of Total Cases
Does Not Apply	2,549	97.74%
Juvenile Detention Facility	53	2.03%
Non-Secure Placement	4	0.15%
Unknown	2	0.08%
Jail - Complete Separation	0	0.00%
Jail - Partial Separation	0	0.00%
Jail - No Separation	0	0.00%
Psychiatric Hospital	0	0.00%
Other	0	0.00%
	2,608	100.00%

Detention Statistics above are reported separately by Child and by Case. One child may have multiple cases.

Does Not Apply: Refers to cases not eligible for detention due to the type of Referral or the decision not to detain.

	White Male	African American Male	Other Race Male	White Female	African American Female	Other Race Female	Unknown Race or Sex	Total	% of Total Children
Does Not Apply	532	15	7	424	9	1	143	1,131	98.26%
Returned to Prior Living Arr	8	0	0	0	0	1	0	9	0.78%
Juvenile Detention Facility	2	1	0	1	0	0	0	4	0.35%
Unknown	1	0	0	1	1	0	1	4	0.35%
Shelter / Group Home	0	0	0	2	0	0	0	2	0.17%
Psychiatric Hospital	1	0	0	0	0	0	0	1	0.09%
Jail	0	0	0	0	0	0	0	0	0.00%
Foster Family Home	0	0	0	0	0	0	0	0	0.00%
Other	0	0	0	0	0	0	0	0	0.00%
Totals	544	16	7	428	10	2	144	1,151	

Placement after Secure Detention Hearing by Individual Child by Race and Sex for CY 2008

Placement after Secure Detention Hearing by Individual Case for CY 2008

	Cases	% of Total Cases
Does Not Apply	2,551	97.81%
Returned to Prior Living Arrangement	18	0.69%
Juvenile Detention Facility	15	0.58%
Unknown	10	0.38%
Shelter / Group Home	6	0.23%
Foster Family Home	4	0.15%
Psychiatric Hospital	4	0.15%
Jail	0	0.00%
Other	0	0.00%
	2,608	100.00%

Detention Statistics above are reported separately by Child and by Case. One child may have multiple cases.

Does Not Apply: Refers to cases not eligible for detention due to the type of Referral or the decision not to detain.

Dispositional Procedures for CY 2008

Procedures used to Dispose or Adjust all Referrals

	Number	% of All Referrals
Formally Adjudicated	729	25.71%
Informally Adjusted	68	2.40%
Transfer to Adult Court Hearings and Charges Cleared	3	0.11%
Otherwise Handled	2,035	71.78%
	2,835	100.00%

Referrals Disposed by Formal Adjudicatory Proceedings

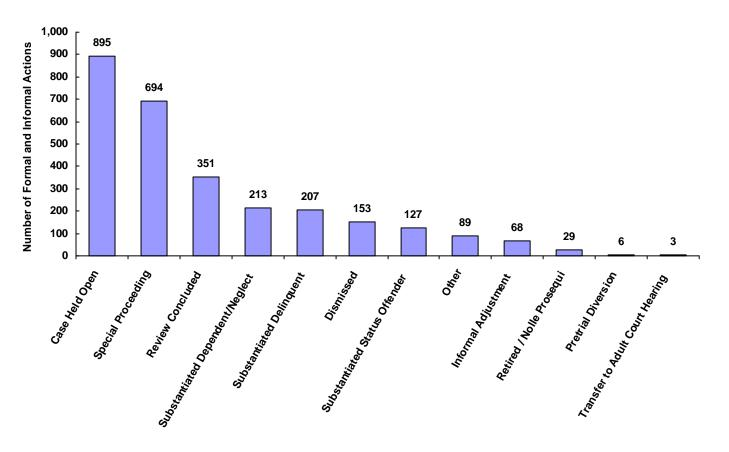
	Number	% of All Referrals
Dismissed	153	5.40%
Retired / Nolle Prosequi	29	1.02%
Complaint Substantiated Delinquent	207	7.30%
Complaint Substantiated Status Offender	127	4.48%
Complaint Substantiated Dependent/Neglect	213	7.51%
Complaint Substantiated Abused	0	0.00%
Complaint Substantiated Mentally III	0	0.00%
	729	25.71%

Referrals Disposed by Other Actions

	Number	% of All Referrals
Informal Adjustment	68	2.40%
Transfer to Adult Court Hearing	3	0.11%
Charges Cleared by Transfer to Adult Court	0	0.00%
Pretrial Diversion	6	0.21%
Special Proceeding	694	24.48%
Review Concluded	351	12.38%
Case Held Open	895	31.57%
Other	89	3.14%
Unknown	0	0.00%
	2,106	74.29%

	White Male	African American Male	Other Race Male	White Female	African American Female	Other Race Female	Unknown Race or Sex	Total	% of Total Referrals
Dismissed	92	4	0	52	2	0	3	153	5.40%
Retired / Nolle Prosequi	9	4	0	15	0	0	1	29	1.02%
Substantiated Delinquent	138	2	4	56	2	0	5	207	7.30%
Substantiated Status Offender	64	1	1	50	3	0	8	127	4.48%
Substantiated Dependent/Neglect	87	1	4	101	0	1	19	213	7.51%
Substantiated Abused	0	0	0	0	0	0	0	0	0.00%
Substantiated Mentally III	0	0	0	0	0	0	0	0	0.00%
Informal Adjustment	43	2	0	22	0	0	1	68	2.40%
Pretrial Diversion	6	0	0	0	0	0	0	6	0.21%
Transfer to Adult Court Hearing	2	0	0	1	0	0	0	3	0.11%
Cleared by Transfer to Adult Court	0	0	0	0	0	0	0	0	0.00%
Special Proceeding	255	5	6	221	4	1	202	694	24.48%
Review Concluded	176	2	5	132	4	1	31	351	12.38%
Case Held Open	377	7	10	376	12	3	110	895	31.57%
Unknown	0	0	0	0	0	0	0	0	0.00%
Other	57	0	0	26	1	0	5	89	3.14%
Totals	1,306	28	30	1,052	28	6	385	2,835	

Total Formal and Informal Actions



Formal and Informal Actions by Type of Offense, Race and Sex for CY 2008

	White Male	African American Male	Other Race Male	White Female	African American Female	Other Race Female	Unknown Race or Sex	Total
<u>Delinquent</u>								
Complaint Substantiated Delinguent	132	2	4	53	1	0	5	197
Special Proceeding	43	2	0	57	1	1	74	178
Dismissed	59	3	0	21	2	0	1	86
Informal Adjustment	36	2	0	20	0	0	1	59
Other	40	0	0	15	1	0	2	58
Case Held Open	22	1	0	9	4	1	5	42
Review Concluded	4	0	1	2	0	0	0	7
Retired / Nolle Prosequi	3	2	0	0	0	0	0	5
Complaint Substantiated Status Offender	5	0	0	0	0	0	0	5
Pretrial Diversion	3	0	0	0	0	0	0	3
Complaint Substantiated Dependent/Neglect	0	0	0	2	0	0	0	2
Transfer to Adult Court Hearing	2	0	0	0	0	0	0	2
Complaint Substantiated Abused	0	0	0	0	0	0	0	0
Complaint Substantiated Mentally III	0	0	0	0	0	0	0	0
Charges Cleared by Transfer to Adult Court	0	0	0	0	0	0	0	0
Unknown	0	0	0	0	0	0	0	0
Totals	349	12	5	179	9	2	88	644
Totals	349	12	J	179	3	2	00	044
<u>Status</u>								
Complaint Substantiated Status Offender	53	1	1	49	3	0	8	115
Complaint Substantiated Dependent/Neglect	12	0	0	14	0	0	0	26
Dismissed	13	1	0	9	0	0	0	23
Case Held Open	5	1	0	8	1	0	2	17
Other	7	0	0	3	0	0	0	10
Informal Adjustment	6	0	0	1	0	0	0	7
Complaint Substantiated Delinquent	1	0	0	3	0	0	0	4
Review Concluded	3	0	0	1	0	0	0	4
Retired / Nolle Prosequi	1	0	0	1	0	0	1	3
Pretrial Diversion	2	0	0	0	0	0	0	2
		0	0	0	0	0	0	2
Special Proceeding	2			-			0	1
Special Proceeding		0	0	1	0	0	0	
	2 0 0		0 0	1 0	0	0	0	0
Special Proceeding Transfer to Adult Court Hearing	0	0			-			
Special Proceeding Transfer to Adult Court Hearing Complaint Substantiated Abused	0 0 0	0 0	0 0	0	0	0	0	0
Special Proceeding Transfer to Adult Court Hearing Complaint Substantiated Abused Complaint Substantiated Mentally III	0 0	0 0 0	0	0 0	0	0 0	0	0 0

Formal and Informal Actions by Type of Offense, Race and Sex for CY 2008

	White Male	African American Male	Other Race Male	White Female	African American Female	Other Race Female	Unknown Race or Sex	Total
Dependency and Neglect								
Case Held Open	72	3	6	98	0	2	18	199
Complaint Substantiated Dependent/Neglect	26	1	2	27	0	0	6	62
Special Proceeding	11	0	0	6	0	0	5	22
Retired / Nolle Prosequi	2	0	0	5	0	0	0	7
Review Concluded	4	0	0	3	0	0	0	7
Dismissed	2	0	0	4	0	0	0	6
Other	2	0	0	0	0	0	0	2
Complaint Substantiated Status Offender	1	0	0	0	0	0	0	1
Informal Adjustment	. 1	0	0	0	0	0	0	1
Complaint Substantiated Delinquent	0	0	0	0	0	0	0	0
Complaint Substantiated Abused	0	0	0	0	0	0	0	0
Complaint Substantiated Mentally III	0	0	0	0	0	0	0	C
Pretrial Diversion	0	0	0	0	0	0	0	C
Transfer to Adult Court Hearing	0	0	0	0	0	0	0	C
Charges Cleared by Transfer to Adult Court	0	0	0	0	0	0	0	C
Unknown	0	0	0	0	0	0	0	C
Totals	121	4	8	143	0	2	29	307
Totais	121	4	0	143	U	Z	23	307
Other Violations								
Dismissed	1	0	0	0	0	0	0	1
Retired / Nolle Prosequi	1	0	0	0	0	0	0	1
Other	1	0	0	0	0	0	0	1
Complaint Substantiated Delinguent	0	0	0	0	0	0	0	0
Complaint Substantiated Status Offender	0	0	0	0	0	0	0	0
Complaint Substantiated Dependent/Neglect	0	0	0	0	0	0	0	0
Complaint Substantiated Abused	0	0	0	0	0	0	0	C
Complaint Substantiated Mentally III	0	0	0	0	0	0	0	0
Informal Adjustment	0	0	0	0	0	0	0	C
Pretrial Diversion	0	0	0	0	0	0	0	Q
Transfer to Adult Court Hearing	0	0	0	0	0	0	0	C
Charges Cleared by Transfer to Adult Court	0	0	0	0	0	0	0	0
Special Proceeding	0	0	0	0	0	0	0	0
Review Concluded	0	0	0	0	0	0	0	(
Case Held Open	0	0	0	0	0	0	0	(
•	0	0	0	0	0	0	0	0
Unknown	U	0	0		0		0	U U
Totals	3	0	0	0	0	0	0	3

Formal and Informal Actions by Type of Offense, Race and Sex for CY 2008

	White Male	African American Male	Other Race Male	White Female	African American Female	Other Race Female	Unknown Race or Sex	Total
Special Proceedings								
Case Held Open	277	2	4	260	7	0	85	635
Special Proceeding	154	3	6	144	2	0	121	430
Review Concluded	154	2	4	119	4	1	31	315
Complaint Substantiated Dependent/Neglect	49	0	2	57	0	1	13	122
Dismissed	13	0	0	16	0	0	2	31
Retired / Nolle Prosequi	2	2	0	9	0	0	0	13
Other	5	0	0	5	0	0	3	13
Complaint Substantiated Status Offender	4	0	0	1	0	0	0	5
Complaint Substantiated Delinquent	1	0	0	0	1	0	0	2
Informal Adjustment	0	0	0	1	0	0	0	1
Complaint Substantiated Abused	0	0	0	0	0	0	0	0
Complaint Substantiated Mentally III	0	0	0	0	0	0	0	0
Pretrial Diversion	0	0	0	0	0	0	0	0
Transfer to Adult Court Hearing	0	0	0	0	0	0	0	0
Charges Cleared by Transfer to Adult Court	0	0	0	0	0	0	0	0
Unknown	0	0	0	0	0	0	0	0
Totals	659	9	16	612	14	2	255	1,567
011								
<u>Other</u>								
Special Proceeding	45	0	0	14	1	0	2	62
Review Concluded	11	0	0	7	0	0	0	18
Dismissed	4	0	0	2	0	0	0	6
Other	2	0	0	3	0	0	0	5
Complaint Substantiated Delinquent	4	0	0	0	0	0	0	4
Case Held Open	1	0	0	1	0	0	0	2
Complaint Substantiated Status Offender	1	0	0	0	0	0	0	1
Complaint Substantiated Dependent/Neglect	0	0	0	1	0	0	0	1
Pretrial Diversion	1	0	0	0	0	0	0	1
Retired / Nolle Prosequi	0	0	0	0	0	0	0	0
Complaint Substantiated Abused	0	0	0	0	0	0	0	0
Complaint Substantiated Mentally III	0	0	0	0	0	0	0	0
Informal Adjustment	0	0	0	0	0	0	0	0
Transfer to Adult Court Hearing	0	0	0	0	0	0	0	0
Charges Cleared by Transfer to Adult Court	0	0	0	0	0	0	0	0
Unknown	0	0	0	0	0	0	0	0
Totals	69	0	0	28	1	0	2	100

	White Male	African American Male	Other Race Male	White Female	African American Female	Other Race Female	Unknown Race or Sex	Total
Offenses Against Persons								
Complaint Substantiated Delinquent	25	1	0	4	0	0	0	30
Case Held Open	7	1	0	1	1	0	1	11
Dismissed	5	1	0	1	2	0	0	9
Complaint Substantiated Dependent/Neglect	0	0	0	2	0	0	0	2
Retired / Nolle Prosequi	1	0	0	0	0	0	0	1
Special Proceeding	0	0	0	1	0	0	0	1
Complaint Substantiated Status Offender	0	0	0	0	0	0	0	0
Complaint Substantiated Abused	0	0	0	0	0	0	0	0
Complaint Substantiated Mentally III	0	0	0	0	0	0	0	0
Informal Adjustment	0	0	0	0	0	0	0	0
Pretrial Diversion	0	0	0	0	0	0	0	0
Transfer to Adult Court Hearing	0	0	0	0	0	0	0	0
Charges Cleared by Transfer to Adult Court	0	0	0	0	0	0	0	0
Review Concluded	0	0	0	0	0	0	0	0
Unknown	0	0	0	0	0	0	0	0
Other	0	0	0	0	0	0	0	0
Totals	38	3	0	9	3	0	1	54
Offenses Against Property Complaint Substantiated Delinquent Dismissed	30 8	0 0	0 0	17 3	1 0	0 0	2	50
Case Held Open	5	0					0	11
04		0	0	1	1	0	0	
Other	2	0	0 0	1 1	1 0			7
Other Transfer to Adult Court Hearing	2 1					0	0	7 5
		0	0	1	0	0 0	0 2	7 5 1
Transfer to Adult Court Hearing	1	0 0	0 0	1 0	0 0	0 0 0	0 2 0	7 5 1 1
Transfer to Adult Court Hearing Special Proceeding	1 1	0 0 0	0 0 0	1 0 0	0 0 0	0 0 0 0	0 2 0 0	7 5 1 1 0
Transfer to Adult Court Hearing Special Proceeding Retired / Nolle Prosequi	1 1 0	0 0 0	0 0 0	1 0 0 0	0 0 0	0 0 0 0	0 2 0 0 0	7 5 1 1 0 0
Transfer to Adult Court Hearing Special Proceeding Retired / Nolle Prosequi Complaint Substantiated Status Offender	1 1 0 0	0 0 0 0 0	0 0 0 0	1 0 0 0	0 0 0 0	0 0 0 0 0	0 2 0 0 0 0	7 5 1 1 0 0
Transfer to Adult Court Hearing Special Proceeding Retired / Nolle Prosequi Complaint Substantiated Status Offender Complaint Substantiated Dependent/Neglect	1 1 0 0 0	0 0 0 0 0 0	0 0 0 0 0	1 0 0 0 0 0	0 0 0 0 0	0 0 0 0 0 0 0	0 2 0 0 0 0 0 0	7 5 1 1 0 0 0 0
Transfer to Adult Court Hearing Special Proceeding Retired / Nolle Prosequi Complaint Substantiated Status Offender Complaint Substantiated Dependent/Neglect Complaint Substantiated Abused	1 1 0 0 0 0	0 0 0 0 0 0 0	0 0 0 0 0 0 0	1 0 0 0 0 0 0	0 0 0 0 0 0 0	0 0 0 0 0 0 0 0 0	0 2 0 0 0 0 0 0 0	7 5 1 1 0 0 0 0
Transfer to Adult Court Hearing Special Proceeding Retired / Nolle Prosequi Complaint Substantiated Status Offender Complaint Substantiated Dependent/Neglect Complaint Substantiated Abused Complaint Substantiated Mentally III	1 1 0 0 0 0 0 0	0 0 0 0 0 0 0 0	0 0 0 0 0 0 0 0	1 0 0 0 0 0 0 0 0 0	0 0 0 0 0 0 0 0	0 0 0 0 0 0 0 0 0 0	0 2 0 0 0 0 0 0 0 0	7 5 1 1 0 0 0 0 0 0 0 0 0 0 0
Transfer to Adult Court Hearing Special Proceeding Retired / Nolle Prosequi Complaint Substantiated Status Offender Complaint Substantiated Dependent/Neglect Complaint Substantiated Abused Complaint Substantiated Mentally III Informal Adjustment Pretrial Diversion Charges Cleared by Transfer to Adult Court	1 1 0 0 0 0 0 0 0 0	0 0 0 0 0 0 0 0 0 0	0 0 0 0 0 0 0 0 0 0	1 0 0 0 0 0 0 0 0 0 0 0	0 0 0 0 0 0 0 0 0 0 0	0 0 0 0 0 0 0 0 0 0 0 0 0	0 2 0 0 0 0 0 0 0 0 0 0 0	7 5 1 1 0 0 0 0 0 0 0 0 0 0 0
Transfer to Adult Court Hearing Special Proceeding Retired / Nolle Prosequi Complaint Substantiated Status Offender Complaint Substantiated Dependent/Neglect Complaint Substantiated Abused Complaint Substantiated Mentally III Informal Adjustment Pretrial Diversion	1 1 0 0 0 0 0 0 0 0 0 0	0 0 0 0 0 0 0 0 0 0 0 0 0	0 0 0 0 0 0 0 0 0 0 0 0	1 0 0 0 0 0 0 0 0 0 0 0 0	0 0 0 0 0 0 0 0 0 0 0 0	0 0 0 0 0 0 0 0 0 0 0 0 0	0 2 0 0 0 0 0 0 0 0 0 0 0 0 0	7 5 1 0 0 0 0 0 0 0 0 0 0 0 0 0 0 0 0 0 0
Transfer to Adult Court Hearing Special Proceeding Retired / Nolle Prosequi Complaint Substantiated Status Offender Complaint Substantiated Dependent/Neglect Complaint Substantiated Abused Complaint Substantiated Mentally III Informal Adjustment Pretrial Diversion Charges Cleared by Transfer to Adult Court	1 1 0 0 0 0 0 0 0 0 0 0 0 0	0 0 0 0 0 0 0 0 0 0 0 0 0 0 0	0 0 0 0 0 0 0 0 0 0 0 0 0 0 0	1 0 0 0 0 0 0 0 0 0 0 0 0 0 0	0 0 0 0 0 0 0 0 0 0 0 0 0 0 0	0 0 0 0 0 0 0 0 0 0 0 0 0 0 0 0	0 2 0 0 0 0 0 0 0 0 0 0 0 0 0 0 0	11 7 5 1 0 0 0 0 0 0 0 0 0 0 0 0 0 0 0 0 0 0

	White Male	African American Male	Other Race Male	White Female	African American Female	Other Race Female	Unknown Race or Sex	Total
Illegal Conduct								
Special Proceeding	42	2	0	56	1	1	74	176
Complaint Substantiated Delinquent	77	1	4	32	0	0	3	117
Dismissed	46	2	0	17	0	0	1	66
Informal Adjustment	36	2	0	20	0	0	1	59
Other	38	0	0	14	1	0	0	53
Case Held Open	10	0	0	7	2	1	4	24
Review Concluded	4	0	1	2	0	0	0	7
Complaint Substantiated Status Offender	5	0	0	0	0	0	0	5
Retired / Nolle Prosequi	2	2	0	0	0	0	0	4
Pretrial Diversion	3	0	0	0	0	0	0	3
Transfer to Adult Court Hearing	1	0	0	0	0	0	0	1
Complaint Substantiated Dependent/Neglect	0	0	0	0	0	0	0	0
Complaint Substantiated Abused	0	0	0	0	0	0	0	0
Complaint Substantiated Mentally III	0	0	0	0	0	0	0	0
Charges Cleared by Transfer to Adult Court	0	0	0	0	0	0	0	0
Unknown	0	0	0	0	0	0	0	0
Totals	264	9	5	148	4	2	83	515
Status Offenses Complaint Substantiated Status Offender Complaint Substantiated Dependent/Neglect	53 12	1 0	1 0	49 14	3 0	0 0	8 0	115 26
Dismissed	13	1	0	9	0	0	0	23
Case Held Open	5	1	0	8	1	0	2	17
Other	7	0	0	3	0	0	0	10
Informal Adjustment	6	0	0	1	0	0	0	7
Complaint Substantiated Delinquent	1	0	0	3	0	0	0	4
Review Concluded	3	0	0	1	0	0	0	4
Retired / Nolle Prosequi	1	0	0	1	0	0	1	3
Pretrial Diversion	2	0	0	0	0	0	0	2
	2	0	0	0	0	0	0	2
Special Proceeding		0	0	1	0	0	0	1
Special Proceeding Transfer to Adult Court Hearing	0	0						
	0 0	0	0	0	0	0	0	0
Transfer to Adult Court Hearing				0 0	0 0	0 0	0 0	
Transfer to Adult Court Hearing Complaint Substantiated Abused	0	0	0					0
Transfer to Adult Court Hearing Complaint Substantiated Abused Complaint Substantiated Mentally III	0 0	0 0	0 0	0	0	0	0	0 0 0 0

	White Male	African American Male	Other Race Male	White Female	African American Female	Other Race Female	Unknown Race or Sex	Total
Dependency/Neglect								
Case Held Open	72	3	6	98	0	2	18	199
Complaint Substantiated Dependent/Neglect	26	1	2	27	0	0	6	62
Special Proceeding	11	0	0	6	0	0	5	22
Retired / Nolle Prosequi	2	0	0	5	0	0	0	7
Review Concluded	4	0	0	3	0	0	0	7
Dismissed	2	0	0	4	0	0	0	6
Other	2	0	0	0	0	0	0	2
Complaint Substantiated Status Offender	1	0	0	0	0	0	0	1
Informal Adjustment	1	0	0	0	0	0	0	1
Complaint Substantiated Delinquent	0	0	0	0	0	0	0	0
Complaint Substantiated Abused	0	0	0	0	0	0	0	0
Complaint Substantiated Mentally III	0	0	0	0	0	0	0	0
Pretrial Diversion	0	0	0	0	0	0	0	0
Transfer to Adult Court Hearing	0	0	0	0	0	0	0	0
Charges Cleared by Transfer to Adult Court	0	0	0	0	0	0	0	0
Unknown	0	0	0	0	0	0	0	0
Totals	121	4	8	143	0	2	29	307
Other Violation Proceedings								
Dismissed Retired / Nolle Prosequi	1 1	0 0	0 0	0 0	0 0	0 0	0 0	
			-		-		-	1
Retired / Nolle Prosequi	1	0	0	0	0	0	0	1 1
Retired / Nolle Prosequi Other	1 1	0	0	0	0	0 0	0	1 1 0
Retired / Nolle Prosequi Other Complaint Substantiated Delinquent	1 1 0	0 0 0	0 0 0	0 0 0	0 0 0	0 0 0	0 0 0	1 1 0 0
Retired / Nolle Prosequi Other Complaint Substantiated Delinquent Complaint Substantiated Status Offender	1 1 0 0	0 0 0 0	0 0 0 0	0 0 0 0	0 0 0 0	0 0 0	0 0 0 0	1 1 0 0 0
Retired / Nolle Prosequi Other Complaint Substantiated Delinquent Complaint Substantiated Status Offender Complaint Substantiated Dependent/Neglect	1 1 0 0 0	0 0 0 0 0	0 0 0 0 0	0 0 0 0 0	0 0 0 0 0	0 0 0 0	0 0 0 0 0	1 1 0 0 0
Retired / Nolle Prosequi Other Complaint Substantiated Delinquent Complaint Substantiated Status Offender Complaint Substantiated Dependent/Neglect Complaint Substantiated Abused	1 1 0 0 0 0	0 0 0 0 0 0	0 0 0 0 0	0 0 0 0 0 0	0 0 0 0 0 0	0 0 0 0 0	0 0 0 0 0 0	1 1 0 0 0 0 0 0
Retired / Nolle Prosequi Other Complaint Substantiated Delinquent Complaint Substantiated Status Offender Complaint Substantiated Dependent/Neglect Complaint Substantiated Abused Complaint Substantiated Mentally III	1 1 0 0 0 0 0 0	0 0 0 0 0 0 0	0 0 0 0 0 0 0	0 0 0 0 0 0 0	0 0 0 0 0 0 0 0	0 0 0 0 0 0	0 0 0 0 0 0 0	1 1 0 0 0 0 0 0 0 0 0 0
Retired / Nolle Prosequi Other Complaint Substantiated Delinquent Complaint Substantiated Status Offender Complaint Substantiated Dependent/Neglect Complaint Substantiated Abused Complaint Substantiated Mentally III Informal Adjustment	1 1 0 0 0 0 0 0 0 0					0 0 0 0 0 0 0 0	0 0 0 0 0 0 0 0	1 1 0 0 0 0 0 0 0 0 0
Retired / Nolle Prosequi Other Complaint Substantiated Delinquent Complaint Substantiated Status Offender Complaint Substantiated Dependent/Neglect Complaint Substantiated Abused Complaint Substantiated Mentally III Informal Adjustment Pretrial Diversion	1 1 0 0 0 0 0 0 0 0 0 0 0					0 0 0 0 0 0 0 0 0 0 0		1 1 0 0 0 0 0 0 0 0 0 0 0 0 0 0 0
Retired / Nolle Prosequi Other Complaint Substantiated Delinquent Complaint Substantiated Status Offender Complaint Substantiated Dependent/Neglect Complaint Substantiated Abused Complaint Substantiated Mentally III Informal Adjustment Pretrial Diversion Transfer to Adult Court Hearing	1 1 0 0 0 0 0 0 0 0 0 0 0 0					0 0 0 0 0 0 0 0 0 0 0 0		1 1 0 0 0 0 0 0 0 0 0 0 0 0 0 0 0
Retired / Nolle Prosequi Other Complaint Substantiated Delinquent Complaint Substantiated Status Offender Complaint Substantiated Dependent/Neglect Complaint Substantiated Abused Complaint Substantiated Mentally III Informal Adjustment Pretrial Diversion Transfer to Adult Court Hearing Charges Cleared by Transfer to Adult Court	1 1 0 0 0 0 0 0 0 0 0 0 0 0 0 0					0 0 0 0 0 0 0 0 0 0 0 0 0 0		1 1 0 0 0 0 0 0 0 0 0 0 0 0 0 0 0
Retired / Nolle Prosequi Other Complaint Substantiated Delinquent Complaint Substantiated Status Offender Complaint Substantiated Dependent/Neglect Complaint Substantiated Abused Complaint Substantiated Mentally III Informal Adjustment Pretrial Diversion Transfer to Adult Court Hearing Charges Cleared by Transfer to Adult Court Special Proceeding	1 1 0 0 0 0 0 0 0 0 0 0 0 0 0 0 0 0					0 0 0 0 0 0 0 0 0 0 0 0 0 0 0 0		1 1 0 0 0 0 0 0 0 0 0 0 0 0 0 0 0 0 0 0
Retired / Nolle Prosequi Other Complaint Substantiated Delinquent Complaint Substantiated Status Offender Complaint Substantiated Dependent/Neglect Complaint Substantiated Abused Complaint Substantiated Mentally III Informal Adjustment Pretrial Diversion Transfer to Adult Court Hearing Charges Cleared by Transfer to Adult Court Special Proceeding Review Concluded	1 1 0 0 0 0 0 0 0 0 0 0 0 0 0 0 0 0 0 0					0 0 0 0 0 0 0 0 0 0 0 0 0 0 0 0 0 0		1 1 0 0 0 0 0

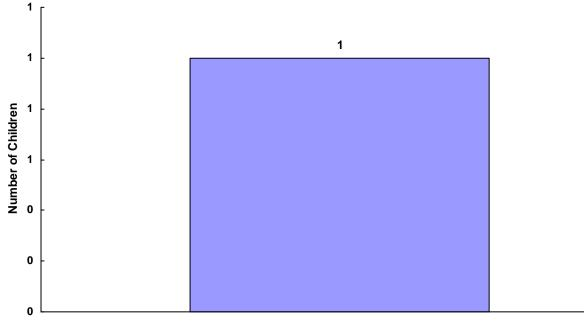
	White Male	African American Male	Other Race Male	White Female	African American Female	Other Race Female	Unknown Race or Sex	Total
Parentage								
Special Proceeding	123	3	6	129	2	0	115	378
Case Held Open	20	0	0	18	0	0	10	48
Dismissed	4	0	0	9	0	0	1	14
Complaint Substantiated Dependent/Neglect	4	0	0	4	0	0	3	11
Other	2	0	0	5	0	0	3	10
Retired / Nolle Prosequi	0	0	0	2	0	0	0	2
Complaint Substantiated Delinquent	0	0	0	0	0	0	0	0
Complaint Substantiated Status Offender	0	0	0	0	0	0	0	0
Complaint Substantiated Abused	0	0	0	0	0	0	0	0
Complaint Substantiated Mentally III	0	0	0	0	0	0	0	0
Informal Adjustment	0	0	0	0	0	0	0	0
Pretrial Diversion	0	0	0	0	0	0	0	0
Transfer to Adult Court Hearing	0	0	0	0	0	0	0	0
Charges Cleared by Transfer to Adult Court	0	0	0	0	0	0	0	0
Review Concluded	0	0	0	0	0	0	0	0
Unknown	0	0	0	0	0	0	0	0
Totals	153	3	6	167	2	0	132	463
Special Proceedings Case Held Open Review Concluded	257 154	2 2	4	242 119	7 4	0 1	75 31	587 315
Complaint Substantiated Dependent/Neglect	45	0	2	53	- 0	1	10	111
Special Proceeding	31	0	0	15	0	0	6	52
Dismissed	9	0	0	7	0	0	1	17
Retired / Nolle Prosequi	2	2	0	7	0	0	0	11
	4	0	0	1	0	0	0	5
Complaint Substantiated Status Offender			0		0			
Complaint Substantiated Status Offender Other			0	0	0	0	0	
Other	3	0	0	0	0	0	0	3
Other Complaint Substantiated Delinquent	3 1	0 0	0	0	1	0	0	3 2
Other	3 1 0	0 0 0	0 0	0 1	1 0	0 0	0 0	3 2 1
Other Complaint Substantiated Delinquent Informal Adjustment Complaint Substantiated Abused	3 1 0 0	0 0 0	0 0 0	0 1 0	1 0 0	0 0 0	0 0 0	3 2 1
Other Complaint Substantiated Delinquent Informal Adjustment	3 1 0 0 0	0 0 0 0 0	0 0 0	0 1 0 0	1 0 0 0	0 0 0 0	0 0 0 0	3 2 1 0 0
Other Complaint Substantiated Delinquent Informal Adjustment Complaint Substantiated Abused Complaint Substantiated Mentally III Pretrial Diversion	3 1 0 0 0 0	0 0 0 0 0 0	0 0 0 0	0 1 0 0 0	1 0 0 0	0 0 0 0	0 0 0 0 0	3 2 1 0 0
Other Complaint Substantiated Delinquent Informal Adjustment Complaint Substantiated Abused Complaint Substantiated Mentally III	3 1 0 0 0 0 0	0 0 0 0 0 0 0	0 0 0 0 0	0 1 0 0	1 0 0 0 0 0	0 0 0 0 0	0 0 0 0 0 0	3 2 1 0 0 0 0
Other Complaint Substantiated Delinquent Informal Adjustment Complaint Substantiated Abused Complaint Substantiated Mentally III Pretrial Diversion Transfer to Adult Court Hearing	3 1 0 0 0 0	0 0 0 0 0 0	0 0 0 0	0 1 0 0 0 0	1 0 0 0	0 0 0 0	0 0 0 0 0	3 2 1 0 0 0 0 0 0 0 0 0

	White Male	African American Male	Other Race Male	White Female	African American Female	Other Race Female	Unknown Race or Sex	Total
Other								
Special Proceeding	45	0	0	14	1	0	2	62
Review Concluded	11	0	0	7	0	0	0	18
Dismissed	4	0	0	2	0	0	0	6
Other	2	0	0	3	0	0	0	5
Complaint Substantiated Delinquent	4	0	0	0	0	0	0	4
Case Held Open	1	0	0	1	0	0	0	2
Complaint Substantiated Status Offender	1	0	0	0	0	0	0	1
Complaint Substantiated Dependent/Neglect	0	0	0	1	0	0	0	1
Pretrial Diversion	1	0	0	0	0	0	0	1
Retired / Nolle Prosequi	0	0	0	0	0	0	0	0
Complaint Substantiated Abused	0	0	0	0	0	0	0	0
Complaint Substantiated Mentally III	0	0	0	0	0	0	0	0
Informal Adjustment	0	0	0	0	0	0	0	0
Transfer to Adult Court Hearing	0	0	0	0	0	0	0	0
Charges Cleared by Transfer to Adult Court	0	0	0	0	0	0	0	0
Unknown	0	0	0	0	0	0	0	0
Totals	69	0	0	28	1	0	2	100
All Action Totals	1,306	28	30	1,052	28	6	385	2,835

Children Transferred to Adult Court by Age at Disposition Date, Race and Sex for CY 2008 Total Children = 1,151

	White Male	African American Male	Other Race Male	White Female	African American Female	Other Race Female	Unknown Race or Sex	Total	% of All Children Referred
Age Under 1	0	0	0	0	0	0	0	0	0.00%
Age 1	0	0	0	0	0	0	0	0	0.00%
Age 2	0	0	0	0	0	0	0	0	0.00%
Age 3	0	0	0	0	0	0	0	0	0.00%
Age 4	0	0	0	0	0	0	0	0	0.00%
Age 5	0	0	0	0	0	0	0	0	0.00%
Age 6	0	0	0	0	0	0	0	0	0.00%
Age 7	0	0	0	0	0	0	0	0	0.00%
Age 8	0	0	0	0	0	0	0	0	0.00%
Age 9	0	0	0	0	0	0	0	0	0.00%
Age 10	0	0	0	0	0	0	0	0	0.00%
Age 11	0	0	0	0	0	0	0	0	0.00%
Age 12	0	0	0	0	0	0	0	0	0.00%
Age 13	0	0	0	0	0	0	0	0	0.00%
Age 14	0	0	0	0	0	0	0	0	0.00%
Age 15	0	0	0	0	0	0	0	0	0.00%
Age 16	0	0	0	0	0	0	0	0	0.00%
Age 17	1	0	0	0	0	0	0	1	0.09%
Age 18	0	0	0	0	0	0	0	0	0.00%
Age 19 and Over	0	0	0	0	0	0	0	0	0.00%
Totals	1	0	0	0	0	0	0	1	

Total Children Transferred to Adult Court



Age 17

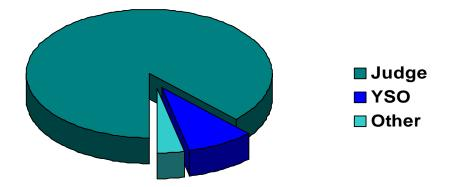
Outcomes by Type Of Disposition, Race and Sex for CY 2008

	White Male	African American Male	Other Race Male	White Female	African American Female	Other Race Female	Unknown Race or Sex	Total
General Action Codes								
Held Open For Review	511	12	18	536	13	5	274	1,369
Fine	157	1	4	80	3	0	11	256
Public Service	139	0	4	81	2	0	12	238
No Contact Order	93	1	2	73	2	0	6	177
Case Dismissed	84	4	0	45	2	0	3	138
Supervision / Probation to Juvenile Court	49	2	2	33	1	0	4	91
Dismissed from Informal Adjustment	39	2	0	20	0	0	0	61
Referred for Alcohol and Drug Counseling	32	0	3	17	0	0	4	50
Referred to Defensive Driving School	28	0	0	14	0	0	1	4:
Referred for Mental Health Counseling	24	0	0	12	1	0	2	39
Case Retired or Nolle Prosequi	9	3	0	17	1	0	1	3
Restitution	19	0	0	8	1	0	0	2
Narned / Counseled	11	2	0	6	0	0	2	2
njunction Other than No Contact Order	14	0	0	3	0	0	0	1
Court Defined Curfew	10	0	2	3	0	0	1	10
Placement with Relative / Other Individual	5	0	0	8	0	0	2	1
Driver's License Held Informally	6	0	0	4	0	0	0	10
Private Mental Health Placement	8	0	0	0	0	0	1	9
Referred to Alternative School	3	0	0	1	0	0	0	4
Placement with City/Cnty Agcy/Facility	1	0	0	0	3	0	0	
Referral to Juvenile Court Educ-Based Pgm	0	0	0	2	0	0	0	2
Referral to Another Entity for Superv/Servc	1	0	0	0	0	0	0	
House Arrest	1	0	0	0	0	0	0	
Dismissed from Pretrial Diversion	1	0	0	0	0	0	0	
Probation to Parents	0	0	0	0	0	0	0	(
Referred to Private Child Agency	0	0	0	0	0	0	0	(
Referred to Alcohol Safety School	0	0	0	0	0	0	0	(
oluntary Placement with DMHMR	0	0	0	0	0	0	0	(
Private MR Placement	0	0	0	0	0	0	0	(
Runaway Returned	0	0	0	0	0	0	0	(
Released from Probation	0	0	0	0	0	0	0	(
Totals	1,245	27	35	963	29	5	324	2,628

Outcomes by Type Of Disposition, Race and Sex for CY 2008

Totals 544 8 17 484 13 4 188 1		White Male	African American Male	Other Race Male	White Female	African American Female	Other Race Female	Unknown Race or Sex	Tota
Transfer to Another Juvenile Court for Dispo 23 0 0 24 3 0 3 DCS Commitment - Custody 23 1 0 10 0 0 0 DCS Probation 21 0 2 6 0 0 2 Other Intensive Probation 18 0 3 0 0 1 Parental Rights Terminated 11 0 0 0 0 0 DCS Commitment - Suspended 17 0 0 0 0 0 0 DCS Commitment - Determinate 3 0 <	Formal Action Codes								
DCS Commitment - Custody 23 1 0 10 0 0 0 DCS Probation 21 0 2 6 0 0 2 DCS Probation 18 0 3 0 0 1 Parental Rights Terminated 11 0 0 6 0 0 DCS Commitment - Suspended 17 0 0 0 0 0 DCS Commitment - Suspended 17 0 0 0 0 0 DCS Commitment - Suspende 0 0 0 0 0 0 0 0 DCS Interview Probation 0 <td>Supervision by DCS</td> <td>56</td> <td>2</td> <td>2</td> <td>57</td> <td>4</td> <td>0</td> <td>13</td> <td>134</td>	Supervision by DCS	56	2	2	57	4	0	13	134
DCS Probation 21 0 2 6 0 0 2 Other Intensive Probation 18 0 0 3 0 0 1 Parental Rights Terminated 11 0 0 6 0 0 4 DCS Commitment - Suspended 17 0 0 1 0 0 0 0 DCS Commitment - Determinate 3 0 </td <td>Transfer to Another Juvenile Court for Dispo</td> <td>23</td> <td>0</td> <td>0</td> <td>24</td> <td>3</td> <td>0</td> <td>3</td> <td>53</td>	Transfer to Another Juvenile Court for Dispo	23	0	0	24	3	0	3	53
Other Intensive Probation 18 0 0 3 0 0 1 Parental Rights Terminated 11 0 0 6 0 0 4 DCS Commitment - Determinate 3 0	DCS Commitment - Custody	23	1	0	10	0	0	0	34
Parental Rights Terminated 11 0 0 6 0 0 4 DCS Commitment - Determinate 3 0 0 0 0 0 0 DS Charmitment - Determinate 0	DCS Probation	21	0	2	6	0	0	2	31
DCS Commitment - Buspended 17 0 0 1 0 0 0 DCS Commitment - Determinate 3 0	Other Intensive Probation	18	0	0	3	0	0	1	22
DCS Commitment - Determinate 3 0 0 0 0 0 Transferred to Adult Court 1 0 0 0 0 0 DMMR Involutinary Commitment 0 0 0 0 0 0 DCS Intensive Probation 0 0 0 0 0 0 0 Placed Under a Valid Court Order 0 0 0 0 0 0 0 Parental Rights Not Terminated 0 0 0 0 0 0 0 Special Proceedings 185 2 3 103 5 0 14 Coust Costs 185 2 3 103 5 0 14 Visitation Changed 25 2 2 50 0 12 Foster Care Terminated 21 0 15 0 0 5 Child Support Amended 4 0 0 5 0 0 Child Support Amended 2 0 0 0 0 0	Parental Rights Terminated	11	0	0	6	0	0	4	21
Transferred to Adult Court 1 0 0 0 0 0 DMHMR Involuntary Commitment 0 0 0 0 0 0 DSI Intensive Probation 0 0 0 0 0 0 0 Placed Under a Valid Court Order 0 0 0 0 0 0 0 0 Parental Rights Not Terminated 0 0 0 0 0 0 0 0 0 Special Proceedings 185 2 3 103 5 0 14 Court Costs 185 2 3 103 5 0 12 Court Costs 185 2 3 103 5 0 12 Court Costs 185 2 2 50 0 0 12 Court Costs 185 0 0 15 0 0 12 Court Costs 185 0 0 14 0 2 0 0 0 0 0 0 <td< td=""><td>DCS Commitment - Suspended</td><td>17</td><td>0</td><td>0</td><td>1</td><td>0</td><td>0</td><td>0</td><td>18</td></td<>	DCS Commitment - Suspended	17	0	0	1	0	0	0	18
DMHMR Involuntary Commitment 0	DCS Commitment - Determinate	3	0	0	0	0	0	0	3
DCS Intensive Probation 0 <td>Transferred to Adult Court</td> <td>1</td> <td>0</td> <td>0</td> <td>0</td> <td>0</td> <td>0</td> <td>0</td> <td>1</td>	Transferred to Adult Court	1	0	0	0	0	0	0	1
Placed Under a Valid Court Order 0 0 0 0 0 0 0 Parental Rights Not Terminated 0 0 0 0 0 0 0 0 0 Special Proceedings IT3 3 4 107 7 0 23 Special Proceedings Court Costs 185 2 3 103 5 0 14 Custody Changed 52 0 4 10 2 11 Visitation Changed 25 2 250 0 0 12 Child Support Terminated 19 0 0 15 0 0 12 Foster Care Terminated 21 0 0 15 0 0 3 Custody Unchanged 1 0 0 6 0 0 0 Custody Unchanged 0 0 0 0 0 0 0 0 Custody Unchanged 0 0 0 0 0 0 0 0 0 0 0	DMHMR Involuntary Commitment	0	0	0	0	0	0	0	C
Parental Rights Not Terminated 0 23 Special Proceedings Court Costs 185 2 3 103 5 0 14 Custody Changed 2 11 Visitation Changed 2 11 Visitation Changed 2 10 0 15 0 0 12 Foster Care Terminated 21 0 0 15 0 0 3 Custody Unchanged 1 0 0 6 0 0 0 0 0 0 0 0 0 0 0 0 0 0 0 0 0 0	DCS Intensive Probation	0	0	0	0	0	0	0	(
Totals 173 3 4 107 7 0 23 Special Proceedings Court Costs 185 2 3 103 5 0 14 Custody Changed 52 0 4 41 0 2 11 Visitation Changed 25 2 2 50 0 0 9 Child Support Terminated 19 0 0 15 0 0 5 Child Support Granted 21 0 0 15 0 0 5 Child Support Amended 2 0 0 6 0 0 6 Custody Unchanged 1 0 0 6 0 0 0 Coder of Reference to DCS 3 0 0 2 0 0 0 0 Voluntary Acknowledgement of Paternity 0 0 0 0 0 0 0 0 0 0	Placed Under a Valid Court Order	0	0	0	0	0	0	0	(
Special Proceedings Court Costs 185 2 3 103 5 0 14 Custody Changed 52 0 4 41 0 2 11 Visitation Changed 25 2 2 50 0 0 9 Child Support Terminated 19 0 0 15 0 0 5 Child Support Granted 21 0 0 6 0 0 6 Child Support Amended 4 0 0 5 0 3 0 0 2 0	Parental Rights Not Terminated	0	0	0	0	0	0	0	(
Special Proceedings Court Costs 185 2 3 103 5 0 14 Custody Changed 52 0 4 41 0 2 11 Visitation Changed 25 2 2 50 0 0 9 Child Support Terminated 19 0 0 15 0 0 5 Child Support Granted 21 0 0 6 0 0 6 Child Support Amended 4 0 0 5 0 3 0 0 2 0	Totals	173	3	4	107	7	0	23	317
Visitation Changed 25 2 2 50 0 0 12 Child Support Terminated 19 0 0 15 0 0 12 Foster Care Terminated 21 0 0 15 0 0 5 Child Support Granted 2 0 0 6 0 0 3 Custody Unchanged 1 0 0 6 0 0 3 Custody Unchanged 1 0 0 6 0 0 0 Order of Reference to DCS 3 0 0 2 0 0 0 Foster Care Continued 2 0 0 0 0 0 0 0 Voluntary Acknowledgement of Paternity 0 0 0 0 0 0 0 0 Paternity Acknowledgement of Paternity 0 0 0 0 0 0 0 0 Paternity Not Determ/Child Legitimated 0 0 0 0 0 0 0 0<									31 11
Visitation Changed 25 2 2 50 0 0 12 Child Support Terminated 19 0 0 15 0 0 12 Foster Care Terminated 21 0 0 15 0 0 5 Child Support Granted 2 0 0 6 0 0 3 Custody Unchanged 1 0 0 6 0 0 3 Custody Unchanged 1 0 0 6 0 0 0 Order of Reference to DCS 3 0 0 2 0 0 0 Foster Care Continued 2 0 0 0 0 0 0 0 Voluntary Acknowledgement of Paternity 0 0 0 0 0 0 0 0 Paternity Acknowledgement of Paternity 0 0 0 0 0 0 0 0 Paternity Not Determ/Child Legitimated 0 0 0 0 0 0 0 0<									312
Child Support Terminated 19 0 15 0 12 Foster Care Terminated 21 0 0 15 0 0 5 Child Support Granted 2 0 0 6 0 0 6 Child Support Armended 4 0 0 5 0 0 3 Custody Unchanged 1 0 0 6 0 0 0 Order of Reference to DCS 3 0 0 2 0 0 0 0 Yolatary Acknowledgement of Paternity 0 0 0 0 0 0 1 0 0 Paternity Not Determ/Child Legitimated 0									88
Foster Care Terminated 21 0 0 15 0 0 5 Child Support Granted 2 0 0 6 0 0 6 Child Support Amended 4 0 0 5 0 0 3 Custody Unchanged 1 0 0 6 0 0 0 Order of Reference to DCS 3 0 0 2 0 0 0 Foster Care Continued 2 0 0 0 0 0 0 Visitation Unchanged 0 0 0 0 0 0 0 Visitation Unchanged 0 0 0 0 0 0 0 Visitation Unchanged 0 0 0 0 0 0 0 Voluntary Acknowledgement of Paternity 0 0 0 0 0 0 0 0 Paternity Acknowledgement of Paternity 0 0 0 0 0 0 0 0 0 0 0									46
Child Support Granted 2 0 0 6 0 0 6 Child Support Amended 4 0 0 5 0 0 3 Custody Unchanged 1 0 0 6 0 0 0 Order of Reference to DCS 3 0 0 2 0 0 0 Foster Care Continued 2 0 0 0 0 0 0 Visitation Unchanged 0 0 0 0 0 0 0 0 Voluntary Acknowledgement of Paternity 0 0 0 0 0 0 1 0 Voluntary Acknowledgement of Paternity 0 0 0 0 0 1 0 Paternity Not Determ/Child Legitimated 0 0 0 0 0 0 0 0 Request for Medical Treatment Denied 0 0 0 0 0 0 0 0 0 0 0 0 0 0 0 0 0 <t< td=""><td></td><td></td><td></td><td></td><td></td><td>-</td><td></td><td></td><td>41</td></t<>						-			41
Child Support Amended 4 0 0 5 0 0 3 Custody Unchanged 1 0 0 6 0 0 0 Order of Reference to DCS 3 0 0 2 0 0 0 Foster Care Continued 2 0 0 0 0 0 0 Visitation Unchanged 0 0 0 1 0 0 0 Voluntary Acknowledgement of Paternity 0 0 0 0 0 1 0 0 0 Paternity Determined / Child Legitimated 0									14
Custody Unchanged 1 0 0 6 0 0 0 Order of Reference to DCS 3 0 0 2 0 0 0 Foster Care Continued 2 0 0 0 0 0 0 0 Visitation Unchanged 0 0 0 0 0 0 0 0 0 Voluntary Acknowledgement of Paternity 0 0 0 0 0 0 1 0 0 0 Paternity Determined / Child Legitimated 0 <									12
Order of Reference to DCS 3 0 0 2 0 0 0 Foster Care Continued 2 0 </td <td></td> <td></td> <td></td> <td></td> <td></td> <td></td> <td></td> <td></td> <td>7</td>									7
Foster Care Continued 2 0 1 0 0 0 0 1 0 0 0 0 1 0 0 0 1 0 0 0 0 1 0 0 1 0 0 0 0 0 0 0 1 0									Ę
Visitation Unchanged 0 0 0 1 0 0 0 Voluntary Acknowledgement of Paternity 0 0 0 0 0 1 Paternity Determined / Child Legitimated 0 0 0 0 0 0 1 Paternity Not Determ/Child Not Legitimated 0 0 0 0 0 0 0 0 Child Support Denied 0 0 0 0 0 0 0 0 0 Request for Medical Treatment Granted 0									2
Voluntary Acknowledgement of Paternity 0 0 0 0 0 1 Paternity Determined / Child Legitimated 0 0 0 0 0 1 Paternity Not Determ/Child Not Legitimated 0 0 0 0 0 0 0 0 Child Support Denied 0 0 0 0 0 0 0 0 Request for Medical Treatment Granted 0 0 0 0 0 0 0 0 Request for Medical Treatment Denied 0									-
Paternity Determined / Child Legitimated 0 0 0 0 0 1 Paternity Not Determ/Child Not Legitimated 0 0 0 0 0 0 0 Child Support Denied 0 0 0 0 0 0 0 0 Request for Medical Treatment Granted 0 0 0 0 0 0 0 Request for Medical Treatment Denied 0 0 0 0 0 0 0 Consent to Marry Granted 0 0 0 0 0 0 0 0 Consent to Marry Denied 0 </td <td>-</td> <td></td> <td></td> <td></td> <td></td> <td></td> <td></td> <td></td> <td>1</td>	-								1
Paternity Not Determ/Child Not Legitimated 0<									1
Child Support Denied 0		-			-		-		C
Request for Medical Treatment Granted 0									(
Request for Medical Treatment Denied 0									(
Consent to Marry Granted 0 </td <td></td> <td></td> <td></td> <td></td> <td></td> <td>0</td> <td>0</td> <td></td> <td>(</td>						0	0		(
Totals 314 4 9 244 5 2 62 Other Outcome Codes Other 544 8 17 484 13 4 188 1 Other 544 8 17 484 13 4 188 1	Consent to Marry Granted	0			0	0	0	0	(
Other Outcome Codes Other 544 8 17 484 13 4 188 1 Totals 544 8 17 484 13 4 188 1	Consent to Marry Denied	0	0	0	0	0	0	0	(
Other Outcome Codes Other 544 8 17 484 13 4 188 1 Totals 544 8 17 484 13 4 188 1	Totals	314	4	9	244	5	2	62	640
Other 544 8 17 484 13 4 188 1 Totals 544 8 17 484 13 4 188 1	Consent to Marry Granted Consent to Marry Denied	0 0	0 0	0 0	0 0	0 0	0 0	0 0	
Other 544 8 17 484 13 4 188 1 Totals 544 8 17 484 13 4 188 1	Other Outcome Codes								
Totals 544 8 17 484 13 4 188 1		544	8	17	484	13	4	188	1,25
									1,25
	ιυιαισ	344	0	17	404	13	4	100	1,230
All Outcome Totale 2 276 42 65 4 700 54 44 507 4	All Outcome Totals	2,276	42	65	1,798	54	11	597	4,843

Breakdown of Referrals by Court Personnel Executing the Action in CY 2008



	Referrals	% of Referrals
Judge	2,479	87.44%
Referee	0	0.00%
YSO	253	8.92%
Other	103	3.63%
Total	2,835	100.00%