

2008

State of Tennessee

Annual Juvenile Court Statistical Report

Robertson County Breakdown

TABLE OF CONTENTS

Report Numbers Listed Below are shown at the Bottom of each Report, followed by the Report Page Number

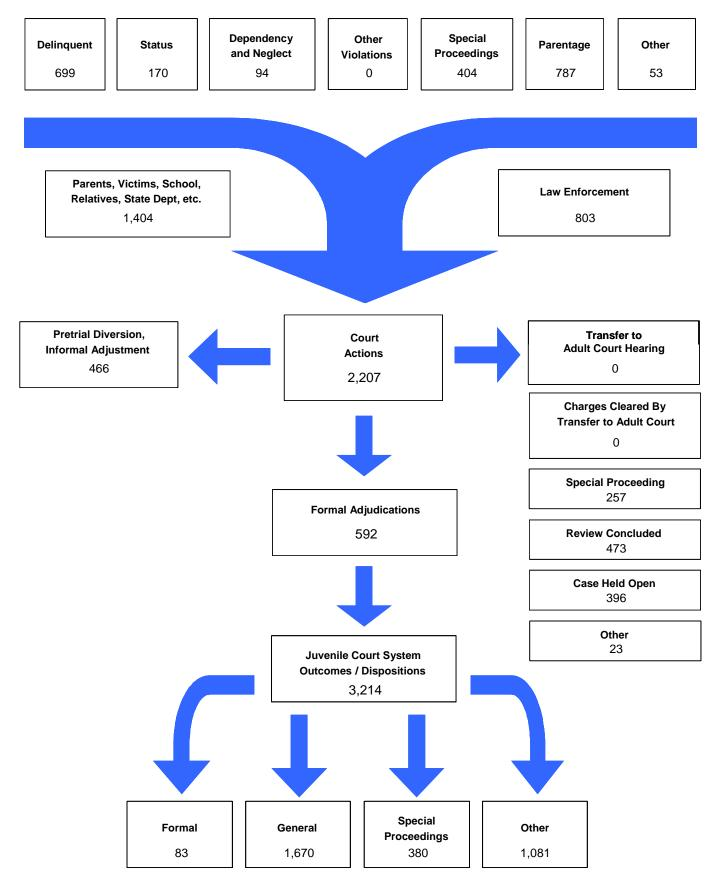
	Number
Juvenile Court Referral Process	
Chart – The Juvenile Court Referral Process	1
Chart – Delinquent, Dependent/Neglect/Abuse, and Status/Unruly Referrals	2
Chart – Referrals by Type of Offense	3
Chart – Referrals for Status/Unruly Offenses	4
Children and Referral Counts by Race and Sex	
Table – Children with Delinquent Referrals by Race and Sex	5
Table - Children with Status/Unruly Referrals by Race and Sex	5
Table – Children with Dependency/Neglect/Abuse Allegations by Race and Sex	5
Table – Referrals Delinquent Referrals by Race and Sex	6
Table – Referrals Status/Unruly Referrals by Race and Sex	6
Table – Referrals Dependency/Neglect/Abuse Allegations by Race and Sex	6
Table/Chart – Referrals by Age Group, Race and Sex	7
Table/Chart - Children Referred by Age, Race and Sex	8
Table/Chart - Children Referred by Race and Sex	9
Table/Chart – Children of Hispanic Origin by Race and Sex	10
Table – Referrals by Type of Offense, Age Group, Race and Sex	11
Living Arrangement of the Child at Time of Referral	
Table/Chart – Living Arrangement at Time of Referral by Race and Sex	12
School Status of Individual Children at Time of Referral to Juvenile Court	
Table – Last Grade Completed by Children by Race and Sex	13
Table – Children Enrolled in School	13
Table – Children Enrolled in Special Education	13
Referral Information by Race, Sex and Class of Referral/Offense	
Table/Chart – Class of Referrals by Race and Sex	14
Table - Referrals by Class and Type of Offense by Race and Sex	15
Referral Reasons by Type, Race and Sex	
Table – Referral Reasons by Type of Offense, Race and Sex	16
Table – Top 4 Referral Reasons by Sex and Race	17
Table – Top 4 Referral Reasons by Sex, Race and Type of Offense	18
Source of Referrals to the Juvenile Court	
Table – Source of Referrals by Race and Sex	19
Table – Six Most Frequent Referral Reasons by Source, Race and Sex	20
Table – Source of Referrals by Type of Offense, Race and Sex	21
Children Referred with Weapons Charges	
Table/Chart - Children Referred for Unlawful Carrying/Possession of a Weapon by Age, Race and Sex	22
Table/Chart – Children Referred for Carrying Weapons on School Property	23
ntake Actions at Referral	
Table/Chart – Intake Actions at Referral by Race and Sex	24
Table/Chart – Intake Actions of Referrals by Class of Offense, Race and Sex	25

TABLE OF CONTENTS

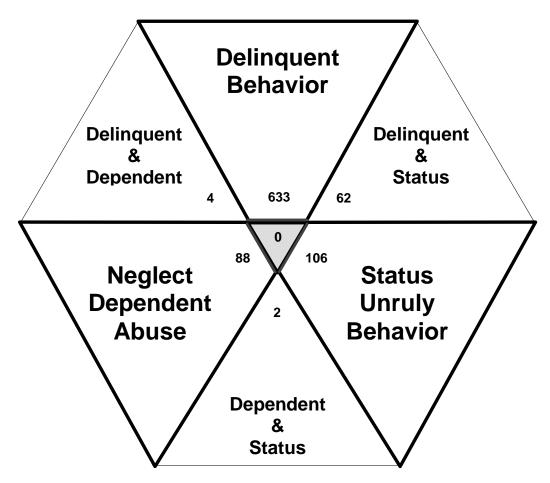
Report Numbers Listed Below are shown at the Bottom of each Report, followed by the Report Page Number

	Report Number
Detention Statistics at Referral	
Table – Detention Statistics at Referral by Individual Child by Race and Sex	26
Table – Detention Statistics at Referral by Individual Case	26
Table – Placement After Secure Detention Hearing by Individual Child by Race and Sex	27
Table – Placement After Secure Detention Hearing by Individual Case	27
Dispositional Procedures	
Table – Procedures used to Dispose or Adjust All Referrals	28
Table – Referrals Disposed by Formal Adjudicatory Proceedings	28
Table – Referrals Disposed by Other Actions	28
Formal and Informal Actions	
Table/Chart – Formal and Informal Actions by Race and Sex	29
Table – Formal and Informal Actions by Type of Offense, Race and Sex	30
Table – Formal and Informal Actions by Class of Referral, Race and Sex	31
Children Transferred to Adult Court	
Table/Chart - Children Transferred to Adult Court by Age, Race and Sex	32
Outcomes by Type of Disposition	
Table – Outcomes by Type of Disposition, Race and Sex	33
Juvenile Court Referrals Disposed County-Wide Based on Number of Referrals	
Table/Chart – Breakdown of Referrals by Court Personnel Executing the Action	34

The Juvenile Court Referral Process for CY 2008



Delinquent, Dependent/Neglect/Abuse, and Status/Unruly Referrals for CY 2008 Total = 895



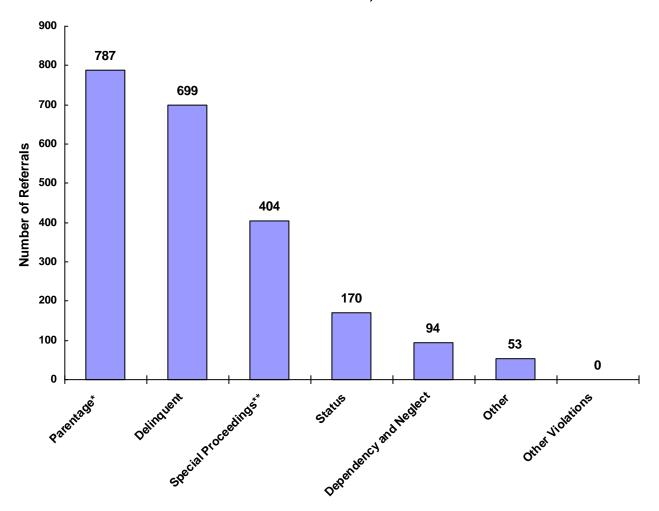
The remaining referrals are for: Custody, Visitation, Paternity/Legitimation, Child Support, Special Procedures and Other Referrals Each child may be counted in more than one category

Total number of individual children for ALL referrals disposed by juvenile courts during CY 2008 equals 1,348

Children can have referrals in multiple categories. The drawing above shows that in the year 2008 there were 633 referrals to Robertson County Juvenile Court for children with only delinquent offenses, 106 for those with only status/unruly behavior, and 88 for children with neglect, dependent or abuse referrals during the calendar year. There were 62 referrals for children that had a delinquent AND a status/unruly referral. There were 4 referrals for children with both delinquent behavior AND a neglect, dependent or abuse allegation. There were 2 referrals for children that had both a status/unruly referral AND a neglect, dependent or abuse allegation. Also, there were 0 referrals for children that had a delinquent referral, a status/unruly referral AND a neglect, dependent or abuse allegation.

Referrals by Type of Offense in CY 2008





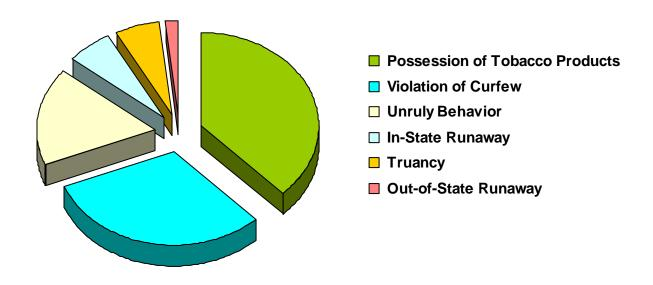
^{*} Parentage includes: Custody, Visitation, Paternity/Legitimation and Child Support

Information from the Juvenile Court represents a total of 1,348 children and 1,996 cases that were reported to the TCJFCJ.

A Status offense is an offense committed by a child that if committed by an adult, would not be considered an offense or unlawful act. An example of this is smoking when not legally an adult.

^{**}Special Proceedings include: Judicial Review, Administrative Review, Foster Care Review, Request for Medical Treatment and Consent to Marry

Referrals for Status/Unruly Offenses in CY 2008 Total Status/Unruly Referrals = 170



Referral Reason	Count	Percent
Possession of Tobacco Products	64	37.65%
Violation of Curfew	53	31.18%
Unruly Behavior	29	17.06%
In-State Runaway	11	6.47%
Truancy	10	5.88%
Out-of-State Runaway	3	1.76%
Violation of a Valid Court Order	0	0.00%
Total	170	

Children* with Delinquent Referrals by Race and Sex for CY 2008

	White	African American	Native American	Asian	Mixed Race	Unknown Race	Total
Male	254	54	0	0	0	14	322
Female	114	27	0	0	0	5	146
Unknown Sex	0	1	0	0	0	2	3
Totals	368	82	0	0	0	21	471

Children* with Status/Unruly Referrals by Race and Sex for CY 2008

	White	African American	Native American	Asian	Mixed Race	Unknown Race	Total
Male	82	9	0	0	0	4	95
Female	41	5	0	0	0	1	47
Unknown Sex	0	0	0	0	0	1	1
Totals	123	14	0	0	0	6	143

Children* with Dependency/Neglect/Abuse Allegations by Race and Sex for CY 2008

	White	African American	Native American	Asian	Mixed Race	Unknown Race	Total
Male	22	7	0	0	2	4	35
Female	18	4	0	0	4	8	34
Unknown Sex	1	0	0	0	0	0	1
Totals	41	11	0	0	6	12	70

^{*} A child may be counted in more than one category

Delinquent Referrals by Race and Sex for CY 2008

	White	African American	Native American	Asian	Mixed Race	Unknown Race	Total
Male	399	86	0	0	0	19	504
Female	138	48	0	0	0	6	192
Unknown Sex	0	1	0	0	0	2	3
Totals	537	135	0	0	0	27	699

Status/Unruly Referrals by Race and Sex for CY 2008

	White	African American	Native American	Asian	Mixed Race	Unknown Race	Total
Male	100	9	0	0	0	5	114
Female	46	8	0	0	0	1	55
Unknown Sex	0	0	0	0	0	1	1
Totals	146	17	0	0	0	7	170

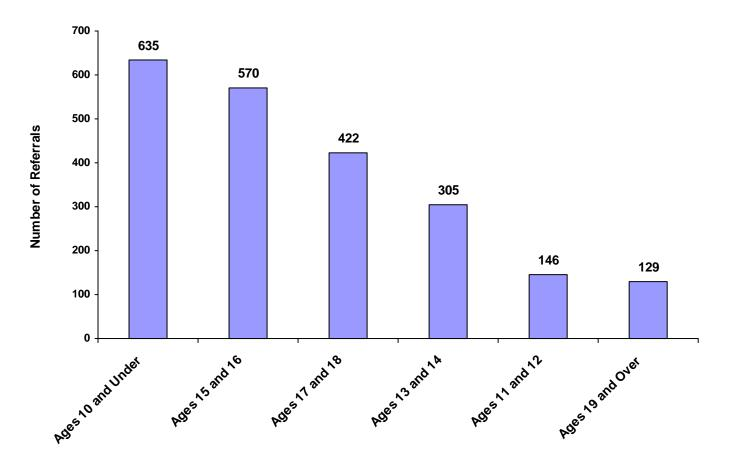
Dependency/Neglect/Abuse Allegations by Race and Sex for CY 2008

		African	Native		Mixed	Unknown	
	White	American	American	Asian	Race	Race	Total
Male	30	9	0	0	3	5	47
Female	24	5	0	0	8	9	46
Unknown Sex	1	0	0	0	0	0	1
Totals	55	14	0	0	11	14	94

Referrals by Age Group, Race and Sex for CY 2008

	White Male	African American Male	Other Race Male	White Female	African American Female	Other Race Female	Unknown Race or Sex	Total	% of Total Referrals
Birth through Age 10	203	135	4	77	17	6	193	635	28.77%
Ages 11 and 12	67	31	0	13	7	2	26	146	6.62%
Ages 13 and 14	134	56	0	62	42	1	10	305	13.82%
Ages 15 and 16	323	49	0	111	47	0	40	570	25.83%
Ages 17 and 18	232	46	0	109	16	0	19	422	19.12%
Ages 19 and Over	27	34	2	8	4	0	54	129	5.85%
All Age Group Totals	986	351	6	380	133	9	342	2,207	

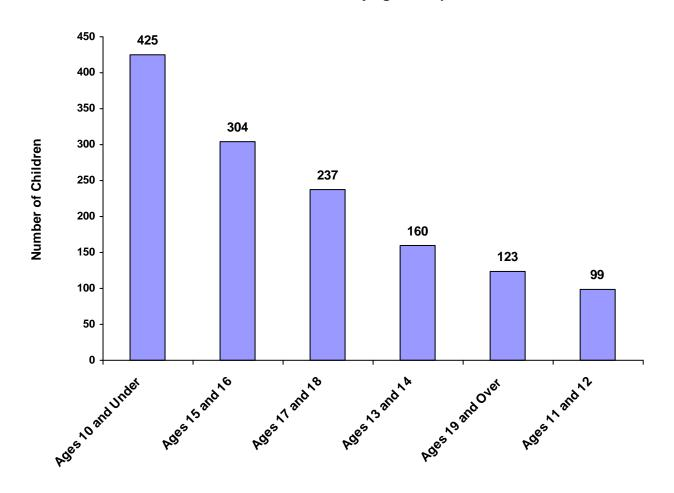
Total Referrals by Age Group



Children Referred by Age Group, Race and Sex for CY 2008

	White Male	African American Male	Other Race Male	White Female	African American Female	Other Race Female	Unknown Race or Sex	Total	% of All Children Referred
Ages 10 and Under	136	89	2	47	12	3	136	425	31.53%
Ages 11 through 12	40	21	0	10	7	1	20	99	7.34%
Ages 13 through 14	72	27	0	34	18	1	8	160	11.87%
Ages 15 through 16	150	31	0	78	20	0	25	304	22.55%
Ages 17 through 18	120	24	0	68	11	0	14	237	17.58%
Ages 19 and Over	25	34	2	8	4	0	50	123	9.12%
Total	543	226	4	245	72	5	253	1,348	

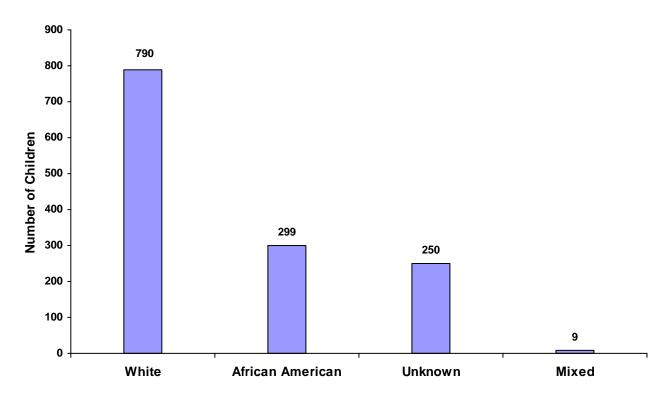
Total Children by Age Group



Children Referred by Race and Sex for CY 2008

Race		Male	Female	Unknown	Total
White		543	245	2	790
African American		226	72	1	299
Native American		0	0	0	0
Asian		0	0	0	0
Mixed		4	5	0	9
Unknown		201	44	5	250
	Total	974	366	8	1,348

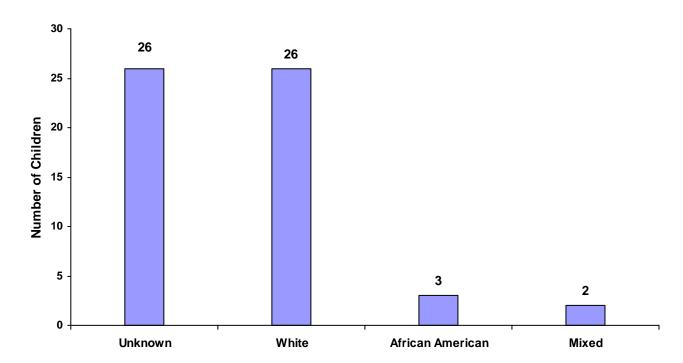
Total Children by Race



Children of Hispanic Origin by Race and Sex for CY 2008

Race	Male	Female	Unknown	Total
White	19	7	0	26
African American	3	0	0	3
Native American	0	0	0	0
Asian	0	0	0	0
Mixed	2	0	0	2
Unknown	20	6	0	26
Total	44	13	0	57

Total Children of Hispanic Origin by Race



Referrals by Type of Offense, Age Group, Race and Sex for CY 2008

		White Male	African American Male	Other Race Male	White Female	African American Female	Other Race Female	Unknown Race or Sex	Tota
Delinquent									
Ages 10 and Under		12	0	0	1	1	0	1	15
Ages 11 through 12		23	3	0	3	1	0	6	36
Ages 13 through 14		68	30	0	29	16	0	2	14
Ages 15 through 16		157	25	0	46	24	0	17	269
Ages 17 through 18		139	28	0	59	6	0	2	23
Ages 19 and Over		0	0	0	0	0	0	0	
	Total	399	86	0	138	48	0	28	699
Status									
Ages 10 and Under		2	0	0	0	0	0	0	:
Ages 11 through 12		2	0	0	3	0	0	0	;
Ages 13 through 14		21	2	0	9	4	0	2	3
Ages 15 through 16		59	3	0	17	3	0	4	8
Ages 17 through 18		16	4	0	17	1	0	1	3
Ages 19 and Over		0	0	0	0	0	0	0	
	Total	100	9	0	46	8	0	7	170
Dependency and Negle	ect								
Ages 10 and Under		21	7	3	16	3	6	8	6
Ages 11 through 12		1	0	0	1	0	2	0	
Ages 13 through 14		4	2	0	0	1	0	0	
Ages 15 through 16		4	0	0	3	0	0	2	
Ages 17 through 18		0	0	0	4	1	0	5	1
Ages 19 and Over		0	0	0	0	0	0	0	
	Total	30	9	3	24	5	8	15	9
Other Violations									
Ages 10 and Under		0	0	0	0	0	0	0	
Ages 11 through 12		0	0	0	0	0	0	0	(
Ages 13 through 14		0	0	0	0	0	0	0	
Ages 15 through 16		0	0	0	0	0	0	0	
Ages 17 through 18		0	0	0	0	0	0	0	
Ages 19 and Over		0	0	0	0	0	0	0	
	Total	0	0	0	0	0	0	0	

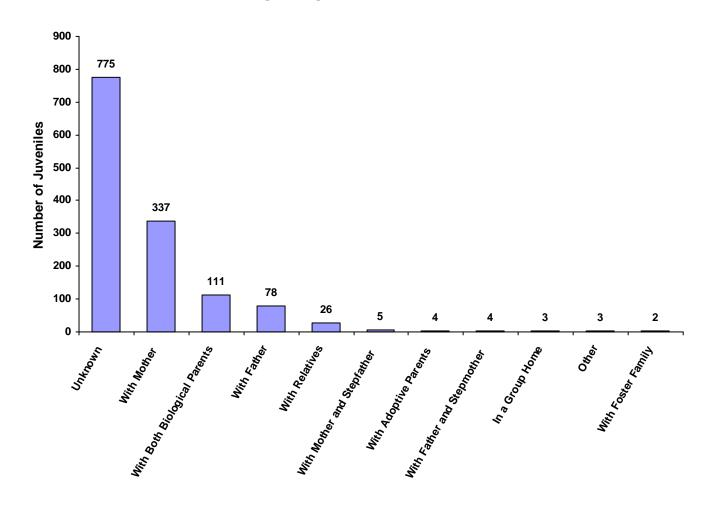
Referrals by Type of Offense, Age Group, Race and Sex for CY 2008

			_						
		White Male	African American Male	Other Race Male	White Female	African American Female	Other Race Female	Unknown Race or Sex	Tota
Special Proceedings									
Ages 10 and Under		164	128	1	57	13	0	180	543
Ages 11 through 12		39	28	0	6	1	0	20	94
Ages 13 through 14		39	22	0	21	18	1	6	107
Ages 15 through 16		95	20	0	40	17	0	16	188
Ages 17 through 18		69	14	0	29	8	0	10	130
Ages 19 and Over		27	34	2	8	4	0	54	129
	Total	433	246	3	161	61	1	286	1,191
Other									
Ages 10 and Under		4	0	0	3	0	0	4	11
Ages 11 through 12		2	0	0	0	5	0	0	7
Ages 13 through 14		2	0	0	3	3	0	0	;
Ages 15 through 16		8	1	0	5	3	0	1	18
Ages 17 through 18		8	0	0	0	0	0	1	9
Ages 19 and Over		0	0	0	0	0	0	0	(
	Total	24	1	0	11	11	0	6	53
	Grand Total	986	351	6	380	133	9	342	2,207

Living Arrangement of Juveniles by Race and Sex for CY 2008

		African	Other		African	Other	Unknown		% of All
	White Male	American Male	Race Male	White Female	American Female	Race Female	Race or Sex	Total	Children Referred
With Both Biological Parents	70	4	0	27	5	0	5	111	8.23%
With Father and Stepmother	3	0	0	1	0	0	0	4	0.30%
With Mother and Stepfather	3	0	0	2	0	0	0	5	0.37%
With Mother	159	48	0	81	29	1	19	337	25.00%
With Father	50	7	0	18	1	0	2	78	5.79%
With Relatives	16	3	0	4	0	0	3	26	1.93%
With Adoptive Parents	2	0	0	0	1	0	1	4	0.30%
With Foster Family	2	0	0	0	0	0	0	2	0.15%
In a Group Home	0	0	0	3	0	0	0	3	0.22%
In a Residential Center	0	0	0	0	0	0	0	0	0.00%
In an Institution	0	0	0	0	0	0	0	0	0.00%
Independent	0	0	0	0	0	0	0	0	0.00%
Unknown	237	163	4	108	36	4	223	775	57.49%
Other	1	1	0	1	0	0	0	3	0.22%
Totals	543	226	4	245	72	5	253	1,348	

Living Arrangement of Juveniles



Last Grade Completed by Children by Race and Sex for CY 2008

	White Male	African American Male	Other Race Male	White Female	African American Female	Other Race Female	Unknown Race or Sex	Total	% of All Children Referred
Too Young for School	1	2	0	1	0	0	0	4	0.30%
Preschool	0	0	0	0	0	0	0	0	0.00%
Kindergarten	1	0	0	0	0	0	0	1	0.07%
1st Grade	0	0	0	0	0	0	0	0	0.00%
2nd Grade	1	1	0	0	0	0	0	2	0.15%
3rd Grade	2	0	0	0	0	0	0	2	0.15%
4th Grade	4	2	0	0	0	0	0	6	0.45%
5th Grade	11	5	0	1	5	0	5	27	2.00%
6th Grade	16	5	0	8	8	0	4	41	3.04%
7th Grade	35	13	0	15	1	0	1	65	4.82%
8th Grade	33	8	0	24	6	0	6	77	5.71%
9th Grade	58	5	0	14	7	0	5	89	6.60%
10th Grade	45	2	0	22	3	0	0	72	5.34%
11th Grade	51	10	0	28	2	0	2	93	6.90%
12th Grade	6	2	0	5	0	0	0	13	0.96%
Non-Graded Special Ed	1	0	0	0	0	0	0	1	0.07%
GED	0	0	0	0	0	0	0	0	0.00%
Graduated	0	0	0	0	0	0	0	0	0.00%
Never Attended School	2	0	0	3	0	0	1	6	0.45%
Unknown	273	171	4	123	40	5	229	845	62.69%
Other	3	0	0	1	0	0	0	4	0.30%
Totals	543	226	4	245	72	5	253	1,348	

Children Enrolled in School

	Children	% of All Children
Enrolled	518	38.43%
Not Enrolled	23	1.71%
Unknown	807	59.87%

1,348

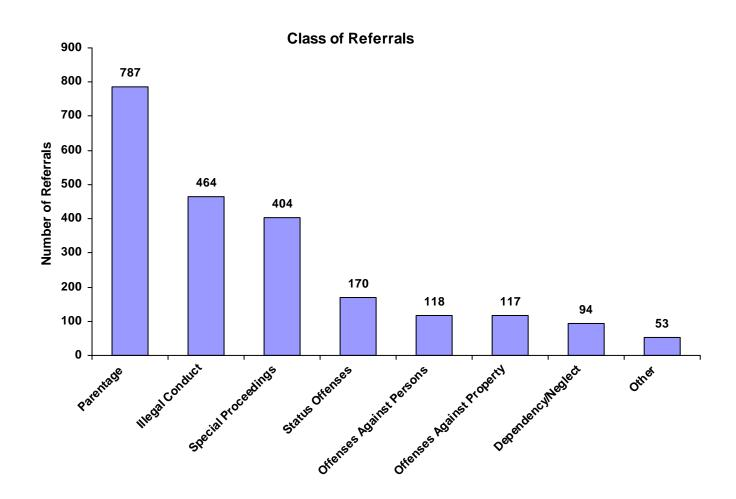
Children Enrolled in Special Education

	Children	% of All Children
Enrolled	8	0.59%
Not Enrolled	21	1.56%
Unknown	1,319	97.85%

1,348

Class of Referrals by Race and Sex for CY 2008

	White Male	African American Male	Other Race Male	White Female	African American Female	Other Race Female	Unknown Race or Sex	Total	% of Total Referrals
Offenses Against Persons	54	20	0	25	9	0	10	118	5.35%
Offenses Against Property	74	15	0	19	8	0	1	117	5.30%
Illegal Conduct	271	51	0	94	31	0	17	464	21.02%
Status Offenses	100	9	0	46	8	0	7	170	7.70%
Dependency/Neglect	30	9	3	24	5	8	15	94	4.26%
Other Violation Proceedings	0	0	0	0	0	0	0	0	0.00%
Parentage	224	202	2	66	32	0	261	787	35.66%
Special Proceedings	209	44	1	95	29	1	25	404	18.31%
Other	24	1	0	11	11	0	6	53	2.40%
Totals	986	351	6	380	133	9	342	2,207	



Referrals by Class and Type Of Offense by Race and Sex for CY 2008

	White Male	African American Male	Other Race Male	White Female	African American Female	Other Race Female	Unknown Race or Sex	Total
Offenses Against Persons								
Assault	42	15	0	24	9	0	7	97
Aggravated Assault	4	3	0	1	0	0	2	10
Other Sexual Offenses	4	0	0	0	0	0	1	5
Rape of a Child	2	0	0	0	0	0	0	2
Aggravated Robbery	0	1	0	0	0	0	0	1
Aggravated Sexual Battery	1	0	0	0	0	0	0	1
Rape	1	0	0	0	0	0	0	1
Attempted Crime Against a Person	0	1	0	0	0	0	0	1
Criminal Homicide	0	0	0	0	0	0	0	0
1st Degree Murder	0	0	0	0	0	0	0	0
2nd Degree Murder	0	0	0	0	0	0	0	0
Aggravated Rape	0	0	0	0	0	0	0	0
Aggravated Vehicular Homicide	0	0	0	0	0	0	0	0
Esp. Aggravated Robbery	0	0	0	0	0	0	0	0
Esp. Aggravated Kidnapping	0	0	0	0	0	0	0	0
Aggravated Kidnapping	0	0	0	0	0	0	0	0
Aggravated Child Abuse / Neglect	0	0	0	0	0	0	0	0
Voluntary Manslaughter	0	0	0	0	0	0	0	0
Vehicular Homicide	0	0	0	0	0	0	0	0
Sexual Abuse of a Child	0	0	0	0	0	0	0	0
Robbery	0	0	0	0	0	0	0	0
Criminally Negligent Homicide	0	0	0	0	0	0	0	0
Reckless Endangerment	0	0	0	0	0	0	0	0
Totals	54	20	0	25	9	0	10	118
Offenses Against Property								
Theft of Property	35	6	0	13	7	0	1	62
Vandalism	22	6	0	4	1	0	0	33
Burglary	11	1	0	0	0	0	0	12
Aggravated Burglary	3	2	0	0	0	0	0	5
Forgery	0	0	0	2	0	0	0	2
Cruelty to Animals	2	0	0	0	0	0	0	2
Worthless Checks	1	0	0	0	0	0	0	1
Aggravated Arson	0	0	0	0	0	0	0	0
Arson	0	0	0	0	0	0	0	0
Illegal Poss/Use of Credit/Debit Cards	0	0	0	0	0	0	0	0
Unauthorized Use of a Vehicle	0	0	0	0	0	0	0	0
Totals	74	15	0	19	8	0	1	117

Referrals by Class and Type Of Offense by Race and Sex for CY 2008

	White Male	African American Male	Other Race Male	White Female	African American Female	Other Race Female	Unknown Race or Sex	Total
Illegal Conduct								
Traffic	107	20	0	60	3	0	4	194
Violation of Probation	43	8	0	8	16	0	2	77
Disorderly Conduct	20	7	0	9	10	0	7	53
Other Drug Offenses	26	0	0	7	0	0	1	34
Possession/Consumption of Alcohol	21	2	0	3	0	0	1	27
Possession of Controlled Substances	15	1	0	3	0	0	0	19
Criminal Trespass	10	1	0	0	0	0	0	11
Public Intoxication	6	0	0	3	0	0	0	9
Local Ordinances	3	5	0	0	0	0	1	9
Failure to Appear	3	0	0	0	1	0	1	5
Contempt of Court	3	0	0	1	1	0	0	5
Unlawful Carrying / Poss of a Weapon	2	2	0	0	0	0	0	4
Evading Arrest	1	3	0	0	0	0	0	4
Carrying Weapons on School Property	3	0	0	0	0	0	0	3
Resist Stop/Frisk/Halt/Arrest/Search	1	2	0	0	0	0	0	3
Criminal Impersonation	3	0	0	0	0	0	0	3
Filing a False Police Report	2	0	0	0	0	0	0	2
Driving Under Influence (DUI)	1	0	0	0	0	0	0	1
Harassment	1	0	0	0	0	0	0	1
Sale of Controlled Substances	0	0	0	0	0	0	0	0
Criminal Attempt	0	0	0	0	0	0	0	0
Escape	0	0	0	0	0	0	0	0
Aggravated Criminal Trespass	0	0	0	0	0	0	0	0
Gambling	0	0	0	0	0	0	0	0
Violation of Wildlife Regulations	0	0	0	0	0	0	0	0
Violation of Aftercare	0	0	0	0	0	0	0	0
Totals	271	51	0	94	31	0	17	464
Status Offenses								
Possession of Tobacco Products	47	0	0	11	2	0	2	64
Violation of Curfew	24	0 7	0	11 22	3	0	3 0	53
			0			-		
Unruly Behavior	18 3	1	0	8	2 1	0	0 4	29 11
In-State Runaway	7	1	0	0	2	0	0	10
Truancy Out-of-State Runaway	1	0	0	2	0	0	0	3
Violation of a Valid Court Order	0	0	0	0	0	0	0	0
Totals	100	9	0	46	8	0	7	170
	100	<u> </u>	<u> </u>		<u> </u>	<u> </u>		170
Dependency/Neglect								
Dependency / Neglect	28	9	3	22	5	8	14	89
Termination of Parental Rights	0	0	0	2	0	0	1	3
Sexually Abused Child	2	0	0	0	0	0	0	2
Physically Abused Child	0	0	0	0	0	0	0	0
Totals	30	9	3	24	5	8	15	94

Referrals by Class and Type Of Offense by Race and Sex for CY 2008

	White Male	African American Male	Other Race Male	White Female	African American Female	Other Race Female	Unknown Race or Sex	Total
Other Violation Proceedings								
Violation of Pretrial Diversion	0	0	0	0	0	0	0	0
Violation of Informal Adjustment	0	0	0	0	0	0	0	0
Total	s 0	0	0	0	0	0	0	0
<u>Parentage</u>								
Child Support	192	181	2	46	29	0	217	667
Paternity / Legitimation	18	19	0	2	1	0	28	68
Custody	12	1	0	15	0	0	12	40
Visitation	2	1	0	3	2	0	4	12
Total	s 224	202	2	66	32	0	261	787
Special Proceedings								
Judicial Review	120	29	1	57	23	1	19	250
Administrative Review	79	11	0	35	5	0	6	136
Foster Care Review	10	4	0	3	1	0	0	18
Request for Medical Treatment	0	0	0	0	0	0	0	0
Consent to Marry	0	0	0	0	0	0	0	0
Total	s 209	44	1	95	29	1	25	404
<u>Other</u>								
Other	24	1	0	11	11	0	6	53
Total	s 24	1	0	11	11	0	6	53
All Referral Total	s 986	351	6	380	133	9	342	2,207

Referral Reasons by Type of Offense, Race and Sex for CY 2008

	White Male	African American Male	Other Race Male	White Female	African American Female	Other Race Female	Unknown Race or Sex	Tota
<u>Delinguent</u>								
Traffic	107	20	0	60	3	0	4	19
Assault	42	15	0	24	9	0	7	9
Violation of Probation	43	8	0	8	16	0	2	7
Theft of Property	35	6	0	13	7	0	1	6
Disorderly Conduct	20	7	0	9	10	0	7	ţ
Other Drug Offenses	26	0	0	7	0	0	1	:
√andalism	22	6	0	4	1	0	0	(
Possession/Consumption of Alcohol	21	2	0	3	0	0	1	- 2
Possession of Controlled Substances	15	1	0	3	0	0	0	•
Burglary	11	1	0	0	0	0	0	
Criminal Trespass	10	1	0	0	0	0	0	
Aggravated Assault	4	3	0	1	0	0	2	
Public Intoxication	6	0	0	3	0	0	0	
ocal Ordinances	3	5	0	0	0	0	1	
Other Sexual Offenses	4	0	0	0	0	0	1	
Aggravated Burglary	3	2	0	0	0	0	0	
Failure to Appear	3	0	0	0	1	0	1	
Contempt of Court	3	0	0	1	1	0	0	
Jnlawful Carrying / Poss of a Weapon	2	2	0	0	0	0	0	
Evading Arrest	1	3	0	0	0	0	0	
Carrying Weapons on School Property	3	0	0	0	0	0	0	
Resist Stop/Frisk/Halt/Arrest/Search	1	2	0	0		0	0	
•					0			
Criminal Impersonation	3	0	0	0	0	0	0	
Rape of a Child	2	0	0	0	0	0	0	
Forgery	0	0	0	2	0	0	0	
Cruelty to Animals	2	0	0	0	0	0	0	
Filing a False Police Report	2	0	0	0	0	0	0	
Aggravated Robbery	0	1	0	0	0	0	0	
Aggravated Sexual Battery	1	0	0	0	0	0	0	
Rape	1	0	0	0	0	0	0	
Attempted Crime Against a Person	0	1	0	0	0	0	0	
Vorthless Checks	1	0	0	0	0	0	0	
Priving Under Influence (DUI)	1	0	0	0	0	0	0	
Harassment	1	0	0	0	0	0	0	
Criminal Homicide	0	0	0	0	0	0	0	
st Degree Murder	0	0	0	0	0	0	0	
2nd Degree Murder	0	0	0	0	0	0	0	
Aggravated Rape	0	0	0	0	0	0	0	
Aggravated Vehicular Homicide	0	0	0	0	0	0	0	
Esp. Aggravated Robbery	0	0	0	0	0	0	0	
Esp. Aggravated Kidnapping	0	0	0	0	0	0	0	
Aggravated Kidnapping	0	0	0	0	0	0	0	
aggravated Child Abuse / Neglect	0	0	0	0	0	0	0	
oluntary Manslaughter	0	0	0	0	0	0	0	
/ehicular Homicide	0	0	0	0	0	0	0	
Sexual Abuse of a Child	0	0	0	0	0	0	0	
Robbery	0	0	0	0	0	0	0	
Criminally Negligent Homicide	0	0	0	0	0	0	0	
Reckless Endangerment	0	0	0	0	0	0	0	
Aggravated Arson	0	0	0	0	0	0	0	
Arson	0	0	0	0	0	0	0	
llegal Poss/Use of Credit/Debit Cards	0	0	0	0	0	0	0	

Referral Reasons by Type of Offense, Race and Sex for CY 2008

		White Male	African American Male	Other Race Male	White Female	African American Female	Other Race Female	Unknown Race or Sex	Tota
Delinguent									
Unauthorized Use of a Vehicle		0	0	0	0	0	0	0	(
Sale of Controlled Substances		0	0	0	0	0	0	0	Ò
Criminal Attempt		0	0	0	0	0	0	0	
Escape		0	0	0	0	0	0	0	
Aggravated Criminal Trespass		0	0	0	0	0	0	0	
Gambling		0	0	0	0	0	0	0	
Violation of Wildlife Regulations		0	0	0	0	0	0	0	
Violation of Aftercare		0	0	0	0	0	0	0	
violation of Attoroard	Totals	399	86	0	138	48	0	28	69
Status				· ·	.00	.0	· ·		
Possession of Tobacco Products		47	0	0	11	3	0	3	6
Violation of Curfew		24	7	0	22	0	0	0	5
Unruly Behavior		18	1	0	8	2	0	0	2
In-State Runaway		3	0	0	3	1	0	4	1
Truancy		7	1	0	0	2	0	0	1
Out-of-State Runaway		1	0	0	2	0	0	0	•
Violation of a Valid Court Order		0	0	0	0	0	0	0	
violation of a valid Court Order	Totals	100	9	0	46	8	0	7	17
Dependency and Neglect		100	· ·	Ü	10	Ü	Ü	,	•••
Dependency / Neglect		28	9	3	22	5	8	14	8
Termination of Parental Rights		0	0	0	2	0	0	1	Ū
Sexually Abused Child		2	0	0	0	0	0	0	
Physically Abused Child		0	0	0	0	0	0	0	
Trysically Abasea Offilia	Totals	30	9	3	24	5	8	15	9
Other Violations			· ·	•			· ·	. •	
Violation of Pretrial Diversion		0	0	0	0	0	0	0	
Violation of Informal Adjustment		0	0	0	0	0	0	0	
Violation of informal Adjustment									
	Totals	0	0	0	0	0	0	0	
Special Proceedings									
Child Support		192	181	2	46	29	0	217	66
Judicial Review		120	29	1	57	23	1	19	25
Administrative Review		79	11	0	35	5	0	6	13
Paternity / Legitimation		18	19	0	2	1	0	28	6
Custody		12	1	0	15	0	0	12	4
Foster Care Review		10	4	0	3	1	0	0	1
Visitation		2	1	0	3	2	0	4	1.
Request for Medical Treatment		0	0	0	0	0	0	0	
Consent to Marry		0	0	0	0	0	0	0	
	Totals	433	246	3	161	61	1	286	1,19
<u>Other</u>									
Other		24	1	0	11	11	0	6	5
	Totals	24	1	0	11	11	0	6	5
All Referra	l Totala	986	251		380	133	0	240	2,20
All Kelerra	ıı ı UlaiS	900	351	6	300	133	9	342	۷,۷۵

Top 4 Referral Reasons by Race and Sex for CY 2008

Sex	Race	Referral Reason	Total
Male			
	White	Child Support	192
		2. Judicial Review	120
		3. Traffic	107
		4. Administrative Review	79
	African American	Child Support	181
		2. Judicial Review	29
		3. Traffic	20
		4. Paternity / Legitimation	19
	Other Race	Dependency / Neglect	3
		Child Support	2
		3. Judicial Review	1
Female			
	White	1. Traffic	60
		Judicial Review	57
		Child Support	46
		4. Administrative Review	35
	African American	Child Support	29
		2. Judicial Review	23
		Violation of Probation	16
		4. Other	11
	Other Race	1. Dependency / Neglect	8
		Judicial Review	1
Unknown			
	Unknown	Child Support	217
		2. Paternity / Legitimation	28
		3. Judicial Review	19
		4. Dependency / Neglect	14

Top 4 Referral Reasons by Race and Sex and by Type of Offense for CY 2008

Sex	Race	Referral Type	Referral Reason	Tota
Male	White	Delinquent	1. Traffic	10
		•	2. Violation of Probation	4
			3. Assault	4
			4. Theft of Property	3
		Status	Possession of Tobacco Products	4
			2. Violation of Curfew	2
			3. Unruly Behavior	1
			4. Truancy	
		Dependency and Neglect	Dependency / Neglect	2
			2. Sexually Abused Child	
		Special Proceedings	Child Support	19
			2. Judicial Review	12
			3. Administrative Review	7
			4. Paternity / Legitimation	1
		Other	1. Other	2
Male	African American	Delinquent	1. Traffic	2
			2. Assault	1
			3. Violation of Probation	
			4. Disorderly Conduct	
		Status	Violation of Curfew	
			2. Unruly Behavior	
			3. Truancy	
		Dependency and Neglect	Dependency / Neglect	
		Special Proceedings	Child Support	18
			2. Judicial Review	2
			3. Paternity / Legitimation	1
			4. Administrative Review	1
		Other	1. Other	
Male	Other Race	Dependency and Neglect	Dependency / Neglect	
		Special Proceedings	Child Support	
			Judicial Review	

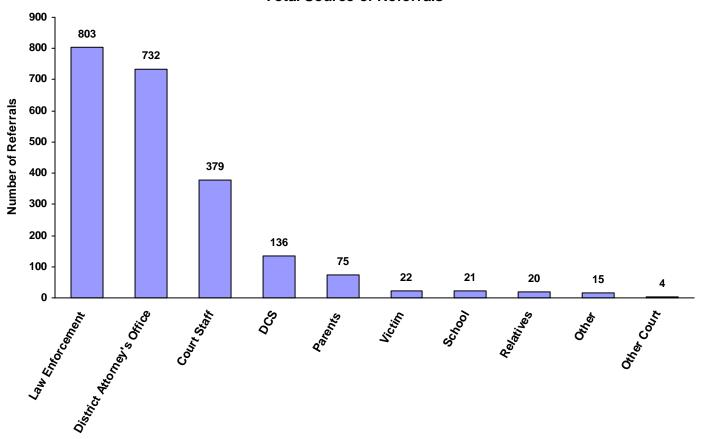
Top 4 Referral Reasons by Race and Sex and by Type of Offense for CY 2008

Sex	Race	Referral Type	Referral Reason	Tota
Female	White	Delinquent	1. Traffic	6
		·	2. Assault	2
			3. Theft of Property	1
			4. Disorderly Conduct	
		Status	Violation of Curfew	2
			2. Possession of Tobacco Products	1
			Unruly Behavior	
			4. In-State Runaway	
		Dependency and Neglect	 Dependency / Neglect 	2
		•	2. Termination of Parental Rights	
		Special Proceedings	1. Judicial Review	5
		,	2. Child Support	4
			Administrative Review	3
			4. Custody	1
		Other	1. Other	1
emale	African American	Delinquent	Violation of Probation	1
			2. Disorderly Conduct	1
			3. Assault	
			4. Theft of Property	
		Status	Possession of Tobacco Products	
			2. Truancy	
			3. Unruly Behavior	
			4. In-State Runaway	
		Dependency and Neglect	Dependency / Neglect	
		Special Proceedings	Child Support	2
		Special Freedomings	2. Judicial Review	2
			Administrative Review	_
			4. Visitation	
		Other	1. Other	1
emale	Other Race	Dependency and Neglect	Dependency / Neglect	
		Special Proceedings	Judicial Review	
		D :: .	4. Discretely Conduct	
ınknowr	Unknown	Delinquent	Disorderly Conduct	
			2. Assault	
			3. Traffic	
		0	Aggravated Assault	
		Status	In-State Runaway	
		B 1 1 1 1 1 1	Possession of Tobacco Products Possession of Tobacco Products	
		Dependency and Neglect	Dependency / Neglect	1
			2. Termination of Parental Rights	
		Special Proceedings	1. Child Support	21
			2. Paternity / Legitimation	2
			3. Judicial Review	1
			4. Custody	1
		Other	1. Other	

Source of Referrals by Race and Sex for CY 2008

	White Male	African American Male	Other Race Male	White Female	African American Female	Other Race Female	Unknown Race or Sex	Total	% of Total Referrals
Law Enforcement	451	87	2	189	44	0	30	803	36.38%
Parents	28	1	0	26	3	0	17	75	3.40%
Relatives	3	1	0	14	0	0	2	20	0.91%
Self	0	0	0	0	0	0	0	0	0.00%
School	13	2	0	2	3	0	1	21	0.95%
CSA	0	0	0	0	0	0	0	0	0.00%
DCS	58	15	2	27	8	8	18	136	6.16%
Other State Department	0	0	0	0	0	0	0	0	0.00%
District Attorney's Office	210	200	2	45	29	0	246	732	33.17%
Court Staff	203	42	0	68	41	1	24	379	17.17%
Social Agency	0	0	0	0	0	0	0	0	0.00%
Other Court	1	0	0	1	2	0	0	4	0.18%
Victim	16	1	0	1	3	0	1	22	1.00%
Child & Parent	0	0	0	0	0	0	0	0	0.00%
Hospital	0	0	0	0	0	0	0	0	0.00%
Unknown	0	0	0	0	0	0	0	0	0.00%
Other	3	2	0	7	0	0	3	15	0.68%
Totals	986	351	6	380	133	9	342	2,207	

Total Source of Referrals



Six Most Frequent Referral Reasons by Source, Race and Sex for CY 2008

	White Male	African American Male	Other Race Male	White Female	African American Female	Other Race Female	Unknown Race or Sex	Tota
Law Enforcement								
1 . Traffic	107	20	0	59	3	0	4	193
2 . Assault	33	14	0	21	7	0	6	8
3 . Possession of Tobacco Products	45	0	0	11	3	0	3	6
4. Theft of Property	31	6	0	12	7	0	1	5
5 . Disorderly Conduct	20	7	0	9	10	0	7	5
6. Violation of Curfew	24	7	0	22	0	0	0	5
Parents Parents								
1 . Custody	10	1	0	5	0	0	6	2
2 . Judicial Review	2	0	0	7	0	0	2	1
3. Other	4	0	0	2	0	0	4	1
4. Visitation	2	0	0	1	2	0	4	
5. Unruly Behavior	5	0	0	1	0	0	0	
6 . Dependency / Neglect	3	0	0	2	0	0	0	
Relatives								
1 . Custody	1	0	0	9	0	0	2	1
2. Judicial Review	0	0	0	3	0	0	0	
3 . Dependency / Neglect	0	1	0	0	0	0	0	
4. Theft of Property	1	0	0	0	0	0	0	
5. Traffic	0	0	0	1	0	0	0	
6 . Vandalism	1	0	0	0	0	0	0	
<u>Self</u>								
1 . NO REFERRAL SUBMITTED	0	0	0	0	0	0	0	
<u>School</u>								
1. Truancy	7	1	0	0	2	0	0	1
2. Judicial Review	4	1	0	2	1	0	1	
3. Possession of Tobacco Products	2	0	0	0	0	0	0	
4. NO REFERRAL SUBMITTED	0	0	0	0	0	0	0	
Community Service Agencies								
1. NO REFERRAL SUBMITTED	0	0	0	0	0	0	0	
Department of Children's Service								
1 . Dependency / Neglect	25	8	1	19	5	8	13	7
2 . Judicial Review	15	2	1	5	1	0	1	2
3 . Foster Care Review	9	4	0	3	1	0	0	1
4 . In-State Runaway	2	0	0	0	1	0	3	
5. Violation of Probation	4	1	0	0	0	0	0	
6 . Other	1	0	0	0	0	0	0	
Other State Department								
1. NO REFERRAL SUBMITTED	0	0	0	0	0	0	0	

Six Most Frequent Referral Reasons by Source, Race and Sex for CY 2008

	White Male	African American Male	Other Race Male	White Female	African American Female	Other Race Female	Unknown Race or Sex	Tota
District Attorney's Office								
1 . Child Support	190	181	2	45	28	0	217	66
2 . Paternity / Legitimation	18	19	0	0	1	0	28	6
3. Other	2	0	0	0	0	0	0	
4. Custody	0	0	0	0	0	0	1	
5. NO REFERRAL SUBMITTED	0	0	0	0	0	0	0	
Court Staff								
1 . Judicial Review	87	23	0	34	18	1	15	17
2 . Administrative Review	70	10	0	25	5	0	6	11
3. Violation of Probation	34	7	0	8	15	0	2	6
4 . Failure to Appear	3	0	0	0	1	0	1	
5. Other	4	0	0	0	1	0	0	
6 . Contempt of Court	2	0	0	1	1	0	0	
Social Agency								
1 . NO REFERRAL SUBMITTED	0	0	0	0	0	0	0	
Other Court								
1. Violation of Probation	1	0	0	0	1	0	0	
2 . Judicial Review	0	0	0	0	1	0	0	
3 . Theft of Property	0	0	0	1	0	0	0	
4. NO REFERRAL SUBMITTED	0	0	0	0	0	0	0	
<u>Victim</u>								
1. Assault	9	1	0	1	2	0	1	1
2 . Theft of Property	3	0	0	0	0	0	0	
3 . Cruelty to Animals	2	0	0	0	0	0	0	
4 . Harassment	1	0	0	0	0	0	0	
5. Other	0	0	0	0	1	0	0	
6 . Vandalism	1	0	0	0	0	0	0	
Child & Parent								
1 . NO REFERRAL SUBMITTED	0	0	0	0	0	0	0	
Hospital		_						
1. NO REFERRAL SUBMITTED	0	0	0	0	0	0	0	
<u>Unknown</u>								
1. NO REFERRAL SUBMITTED	0	0	0	0	0	0	0	
<u>Other</u>								
1 . Administrative Review	1	0	0	3	0	0	0	
2. Custody	0	0	0	1	0	0	2	
3. Other	1	0	0	1	0	0	1	
4 . Judicial Review	0	2	0	0	0	0	0	
5 . Termination of Parental Rights	0	0	0	2	0	0	0	
6. Violation of Probation	1	0	0	0	0	0	0	

Source of Referrals by Type of Offense, Race and Sex for CY 2008

		White Male	African American Male	Other Race Male	White Female	African American Female	Other Race Female	Unknown Race or Sex	Total
<u>Delinquent</u>									
Law Enforcement		333	76	0	124	28	0	24	585
Court Staff		40	8	0	9	17	0	3	77
Victim		16	1	0	1	2	0	1	21
DCS		5	1	0	0	0	0	0	6
Other Court		1	0	0	1	1	0	0	3
Parents		1	0	0	2	0	0	0	3
Relatives		2	0	0	1	0	0	0	3
Other		1	0	0	0	0	0	0	1
Child & Parent		0	0	0	0	0	0	0	0
CSA		0	0	0	0	0	0	0	0
District Attorney's Office		0	0	0	0	0	0	0	0
Hospital		0	0	0	0	0	0	0	0
Other State Department		0	0	0	0	0	0	0	0
School		0	0	0	0	0	0	0	0
Self		0	0	0	0	0	0	0	0
Social Agency		0	0	0	0	0	0	0	0
Unknown		0	0	0	0	0	0	0	0
	Totals	399	86	0	138	48	0	28	699
	Totalo	000			100			20	000
Status/Unruly									
Law Enforcement		84	8	0	42	5	0	3	142
School		9	1	0	0	2	0	0	12
Parents		5	0	0	4	0	0	1	10
DCS		2	0	0	0	1	0	3	6
Child & Parent		0	0	0	0	0	0	0	0
Court Staff		0	0	0	0	0	0	0	0
CSA		0	0	0	0	0	0	0	0
District Attorney's Office		0	0	0	0	0	0	0	0
Hospital		0	0	0	0	0	0	0	0
Other		0	0	0	0	0	0	0	0
Other Court		0	0	0	0	0	0	0	0
Other State Department		0	0	0	0	0	0	0	0
Relatives		0	0	0	0	0	0	0	0
Self		0	0	0	0	0	0	0	0
Social Agency		0	0	0	0	0	0	0	0
		n	(1)	(1	(1)		(1)	(1)	
Unknown Victim		0	0	0	0	0	0	0	0

Source of Referrals by Type of Offense, Race and Sex for CY 2008

		White Male	African American Male	Other Race Male	White Female	African American Female	Other Race Female	Unknown Race or Sex	Total
Dependency and Negle	<u>ect</u>								
DCS		26	8	1	19	5	8	14	81
Law Enforcement		1	0	2	1	0	0	1	5
Parents		3	0	0	2	0	0	0	5
Other		0	0	0	2	0	0	0	2
Relatives		0	1	0	0	0	0	0	1
Child & Parent		0	0	0	0	0	0	0	0
Court Staff		0	0	0	0	0	0	0	0
CSA		0	0	0	0	0	0	0	0
District Attorney's Office		0	0	0	0	0	0	0	0
Hospital		0	0	0	0	0	0	0	0
Other Court		0	0	0	0	0	0	0	0
Other State Department		0	0	0	0	0	0	0	0
School		0	0	0	0	0	0	0	0
Self		0	0	0	0	0	0	0	0
Social Agency		0	0	0	0	0	0	0	0
Unknown		0	0	0	0	0	0	0	0
Victim		0	0	0	0	0	0	0	0
	Totals	30	9	3	24	5	8	15	94
Other Violations Child & Parent		0	0	0	0	0	0	0	0
Court Staff		0	0	0	0	0	0	0	0
CSA		0	0	0	0	0	0	0	0
DCS		0	0	0	0	0	0	0	0
District Attorney's Office		0	0	0	0	0	0	0	0
Hospital		0	0	0	0	0	0	0	0
Law Enforcement		0	0	0	0	0	0	0	0
Other		0	0	0	0	0	0	0	0
Other Court		0	0	0	0	0	0	0	0
Other State Department		0	0	0	0	0	0	0	0
		0	0	0	0	0	0	0	0
Parents		0	0	0	0	0	0	0	0
Parents Relatives			U	U					0
Relatives				Ω	Ω	Ω	Λ	Λ	
Relatives School		0	0	0	0	0	0	0	
Relatives School Self		0	0	0	0	0	0	0	0
Relatives School Self Social Agency		0 0 0	0 0 0	0 0	0 0	0 0	0 0	0 0	0
Relatives School Self		0	0	0	0	0	0	0	0 0

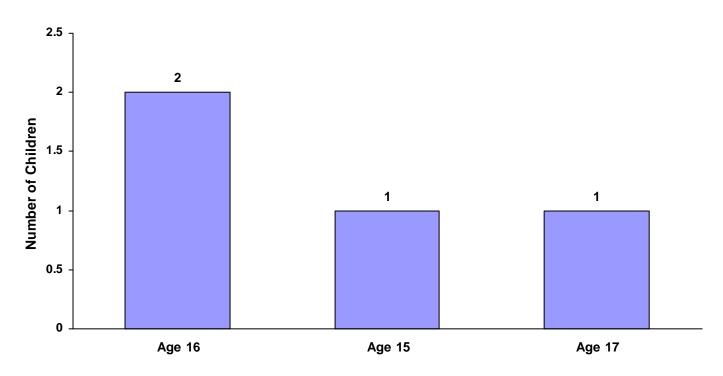
Source of Referrals by Type of Offense, Race and Sex for CY 2008

		White Male	African American Male	Other Race Male	White Female	African American Female	Other Race Female	Unknown Race or Sex	Total
Special Proceedings									
District Attorney's Office		208	200	2	45	29	0	246	730
Court Staff		159	34	0	59	23	1	21	297
Parents		15	1	0	16	3	0	12	47
DCS		24	6	1	8	2	0	1	42
Law Enforcement		21	2	0	14	2	0	1	40
Relatives		1	0	0	13	0	0	2	16
Other		1	2	0	4	0	0	2	9
School		4	1	0	2	1	0	1	9
Other Court		0	0	0	0	1	0	0	1
Child & Parent		0	0	0	0	0	0	0	0
CSA		0	0	0	0	0	0	0	0
Hospital		0	0	0	0	0	0	0	0
Other State Department		0	0	0	0	0	0	0	0
Self		0	0	0	0	0	0	0	0
Social Agency		0	0	0	0	0	0	0	0
Unknown		0	0	0	0	0	0	0	C
Victim		0	0	0	0	0	0	0	0
	Totals	433	246	3	161	61	1	286	1,191
Other Law Enforcement		12	1	0	8	0	0	1	31
Parents		4	0	0	2	9	0	4	10
Court Staff		4	0	0	0	1	0	0	5
Other		1	0	0	1	0	0	1	3
District Attorney's Office		2	0	0	0	0	0	0	2
DCS		1	0	0	0	0	0	0	1
Victim		0	0	0	0	1	0	0	1
Child & Parent		0	0	0	0	0	0	0	Ċ
CSA		0	0	0	0	0	0	0	
Hospital		0	0	0	0	0	0	0	(
Other Court		0	0	0	0	0	0	0	0
Other State Department		0	0	0	0	0	0	0	(
Relatives		0	0	0	0	0	0	0	(
School		0	0	0	0	0	0	0	ď
Self		0	0	0	0	0	0	0	(
Social Agency		0	0	0	0	0	0	0	C
Unknown		0	0	0	0	0	0	0	(
OTHEROWIT	Tatala								
	Totals	24	1	0	11	11	0	6	53
All Referral Sourc	e Totals	986	351	6	380	133	9	342	2,207

Children Referred for Unlawful Carrying/Possession of a Weapon for CY 2008 Total Children = 1,348

	White Male	African American Male	Other Race Male	White Female	African American Female	Other Race Female	Unknown Race or Sex	Total	% of All Children Referred
Age Under 1	0	0	0	0	0	0	0	0	0.00%
Age 1	0	0	0	0	0	0	0	0	0.00%
Age 2	0	0	0	0	0	0	0	0	0.00%
Age 3	0	0	0	0	0	0	0	0	0.00%
Age 4	0	0	0	0	0	0	0	0	0.00%
Age 5	0	0	0	0	0	0	0	0	0.00%
Age 6	0	0	0	0	0	0	0	0	0.00%
Age 7	0	0	0	0	0	0	0	0	0.00%
Age 8	0	0	0	0	0	0	0	0	0.00%
Age 9	0	0	0	0	0	0	0	0	0.00%
Age 10	0	0	0	0	0	0	0	0	0.00%
Age 11	0	0	0	0	0	0	0	0	0.00%
Age 12	0	0	0	0	0	0	0	0	0.00%
Age 13	0	0	0	0	0	0	0	0	0.00%
Age 14	0	0	0	0	0	0	0	0	0.00%
Age 15	1	0	0	0	0	0	0	1	0.07%
Age 16	0	2	0	0	0	0	0	2	0.15%
Age 17	1	0	0	0	0	0	0	1	0.07%
Age 18	0	0	0	0	0	0	0	0	0.00%
Age 19 and Over	0	0	0	0	0	0	0	0	0.00%
Totals	2	2	0	0	0	0	0	4	

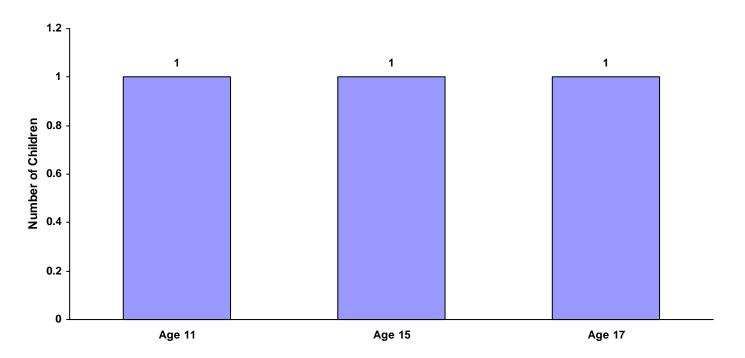
Total Children Referred for Unlawfully Carrying/Possessing Weapons



Children Referred for Carrying Weapons on School Property for CY 2008 Total Children = 1,348

	White Male	,	Other Race Male	White Female	African American Female	Other Race Female	Unknown Race or Sex	Total	% of Children Referred
Age Under 1	0	0	0	0	0	0	0	0	0.00%
Age 1	0	0	0	0	0	0	0	0	0.00%
Age 2	0	0	0	0	0	0	0	0	0.00%
Age 3	0	0	0	0	0	0	0	0	0.00%
Age 4	0	0	0	0	0	0	0	0	0.00%
Age 5	0	0	0	0	0	0	0	0	0.00%
Age 6	0	0	0	0	0	0	0	0	0.00%
Age 7	0	0	0	0	0	0	0	0	0.00%
Age 8	0	0	0	0	0	0	0	0	0.00%
Age 9	0	0	0	0	0	0	0	0	0.00%
Age 10	0	0	0	0	0	0	0	0	0.00%
Age 11	1	0	0	0	0	0	0	1	0.07%
Age 12	0	0	0	0	0	0	0	0	0.00%
Age 13	0	0	0	0	0	0	0	0	0.00%
Age 14	0	0	0	0	0	0	0	0	0.00%
Age 15	1	0	0	0	0	0	0	1	0.07%
Age 16	0	0	0	0	0	0	0	0	0.00%
Age 17	1	0	0	0	0	0	0	1	0.07%
Age 18	0	0	0	0	0	0	0	0	0.00%
Age 19 and Over	0	0	0	0	0	0	0	0	0.00%
7	Totals 3	0	0	0	0	0	0	3	

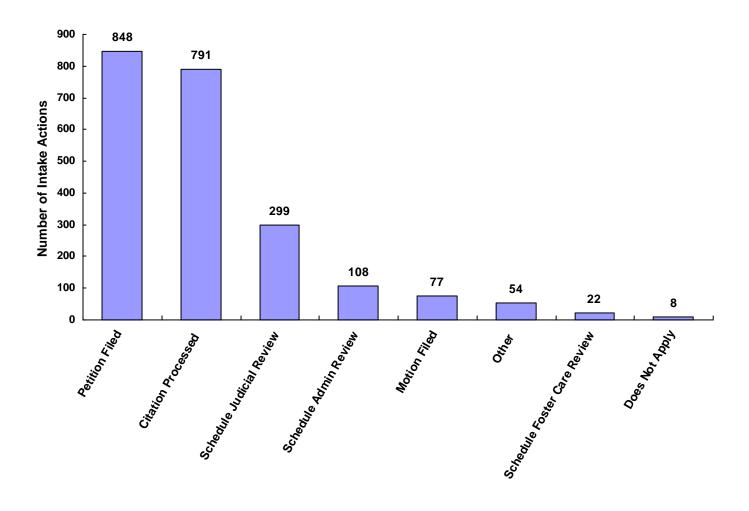
Total Children Referred for Carrying Weapons on School Property



Intake Actions at Referral by Race and Sex for CY 2008

	White Male	African American Male	Other Race Male	White Female	African American Female	Other Race Female	Unknown Race or Sex	Total	% of Total Referrals
Petition Filed	294	180	5	103	65	8	193	848	38.42%
Motion Filed	20	8	0	16	6	0	27	77	3.49%
Citation Processed	451	85	0	184	42	0	29	791	35.84%
Paternity Processed Notice	0	0	0	0	0	0	0	0	0.00%
Schedule Judicial Review	122	56	1	35	13	1	71	299	13.55%
Schedule Admin Review	62	9	0	27	4	0	6	108	4.89%
Schedule Foster Care Review	13	4	0	4	1	0	0	22	1.00%
Unknown	0	0	0	0	0	0	0	0	0.00%
Does Not Apply	2	0	0	1	1	0	4	8	0.36%
Other	22	9	0	10	1	0	12	54	2.45%
Totals	986	351	6	380	133	9	342	2,207	

Total Intake Actions at Referral



Intake Actions of Referrals by Class of Offense, Race and Sex for CY 2008

	White Male	African American Male	Other Race Male	White Female	African American Female	Other Race Female	Unknown Race or Sex	Total
Offenses Against Persons								
Citation Processed	41	18	0	19	6	0	9	93
Petition Filed	11	2	0	5	3	0	1	22
Scheduling of Judicial Review	0	0	0	1	0	0	0	1
Does Not Apply	1	0	0	0	0	0	0	1
Other	1	0	0	0	0	0	0	•
Motion Filed	0	0	0	0	0	0	0	(
Notification of Paternity Processed	0	0	0	0	0	0	0	(
Scheduling of Administrative Review	0	0	0	0	0	0	0	(
Scheduling of Foster Care Review	0	0	0	0	0	0	0	(
Unknown	0	0	0	0	0	0	0	(
Totals	54	20	0	25	9	0	10	118
Offenses Against Property Citation Processed Petition Filed	64 8	15 0	0	18 0	8	0	1	100
Petition Filed	8	0	0	0	0	0	0	
Other	2	0	0	1	0	0	0	;
Motion Filed	0	0	0	0	0	0	0	(
Notification of Paternity Processed	0	0	0	0	0	0	0	
Scheduling of Judicial Review	0	0	0	0	0	0	0	(
Scheduling of Administrative Review	0	0	0	0	0	0	0	
Scheduling of Foster Care Review	0	0	0	0	0	0	0	(
Unknown	0	0	0	0	0	0	0	
Does Not Apply	0	0	0	0	0	0	0	(
Totals	74	15	0	19	8	0	1	117
Illegal Conduct				0.5	40			
Citation Processed	221	40	0	85	12	0	14	372
Petition Filed	47	8	0	8	17	0	3	8
Scheduling of Judicial Review	2	1	0	0	1	0	0	4
Other	1	2	0	0	0	0	0	;
Scheduling of Administrative Review	0	0	0	1	0	0	0	'
Does Not Apply	0	0	0	0	1	0	0	
Motion Filed	0	0	0	0	0	0	0	
Notification of Paternity Processed	0	0	0	0	0	0	0	(
Scheduling of Foster Care Review	0	0	0	0	0	0	0	
Unknown	0	0	0	0	0	0	0	
Totals	271	51	0	94	31	0	17	464

Intake Actions of Referrals by Class of Offense, Race and Sex for CY 2008

	White Male	African American Male	Other Race Male	White Female	African American Female	Other Race Female	Unknown Race or Sex	Tota
Status Offenses								
Citation Processed	85	8	0	40	5	0	4	142
Petition Filed	15	1	0	6	3	0	3	28
Motion Filed	0	0	0	0	0	0	0	(
Notification of Paternity Processed	0	0	0	0	0	0	0	(
Scheduling of Judicial Review	0	0	0	0	0	0	0	(
Scheduling of Administrative Review	0	0	0	0	0	0	0	(
Scheduling of Foster Care Review	0	0	0	0	0	0	0	
Unknown	0	0	0	0	0	0	0	(
Does Not Apply	0	0	0	0	0	0	0	
Other	0	0	0	0	0	0	0	
Totals	100	9	0	46	8	0	7	170
Petition Filed Motion Filed	25 1	9	3 0	20 2	3 2	8 0	14 0	8
								O.
Citation Processed	4	0	0	0	0	0	0	
Other	0	0	0	2	0	0	1	
Notification of Paternity Processed	0	0	0	0	0	0	0	
Scheduling of Judicial Review	0	0	0	0	0	0	0	
Scheduling of Administrative Review	0	0	0	0	0	0	0	
Scheduling of Foster Care Review	0	0	0	0	0	0	0	
Unknown	0	0	0	0	0	0	0	
Does Not Apply	0	0	0	0	0	0	0	
Totals	30	9	3	24	5	8	15	9
Other Violation Proceedings Petition Filed	0	0	0	0	0	0	0	
	0	0	0	0	0	0	0	
Motion Filed Citation Processed	0	0	0	0	0	0	0	
	0	0	0	0	0	0	0	(
Notification of Paternity Processed	0	0	0	0	0	0	U	
Scheduling of Administrative Review	0	0	0	0	0	0	0	
Scheduling of Administrative Review	0	0	0	0	0	0	0	
Scheduling of Foster Care Review	0	0	0	0	0	0	0	
Unknown	0	0	0	0	0	0	0	
Does Not Apply	0	0	0	0	0	0	0	
Other	0	0	0	0	0	0	0	
Totals	0	0	0	0	0	0	0	

Intake Actions of Referrals by Class of Offense, Race and Sex for CY 2008

	White Male	African American Male	Other Race Male	White Female	African American Female	Other Race Female	Unknown Race or Sex	Total
<u>Parentage</u>								
Petition Filed	158	148	1	51	28	0	169	555
Scheduling of Judicial Review	51	41	1	7	0	0	57	157
Motion Filed	9	8	0	6	4	0	21	48
Other	6	5	0	1	0	0	10	22
Does Not Apply	0	0	0	0	0	0	4	4
Citation Processed	0	0	0	1	0	0	0	1
Notification of Paternity Processed	0	0	0	0	0	0	0	C
Scheduling of Administrative Review	0	0	0	0	0	0	0	C
Scheduling of Foster Care Review	0	0	0	0	0	0	0	C
Unknown	0	0	0	0	0	0	0	(
Totals	224	202	2	66	32	0	261	787
Scheduling of Judicial Review	64	14	0	27	11	1	14	131
Scheduling of Administrative Review	62	9	0	26	4	0	6	107
Petition Filed	29	12	1	13	11	0	2	68
Citation Processed	25	3	0	13	2	0	0	43
Scheduling of Foster Care Review	13	4	0	4	1	0	0	22
Other	12	2	0	5	0	0	1	20
Motion Filed	3	0	0	7	0	0	2	12
Does Not Apply	1	0	0	0	0	0	0	,
Notification of Paternity Processed	0	0	0	0	0	0	0	(
Unknown	0	0	0	0	0	0	0	(
Totals	209	44	1	95	29	1	25	404
<u>Other</u>								
Citation Processed	11	1	0	8	9	0	1	30
Motion Filed	7	0	0	1	0	0	4	12
Scheduling of Judicial Review	5	0	0	0	1	0	0	(
Petition Filed	1	0	0	0	0	0	1	2
Other	0	0	0	1	1	0	0	2
Does Not Apply	0	0	0	1	0	0	0	1
Notification of Paternity Processed	0	0	0	0	0	0	0	(
Scheduling of Administrative Review	0	0	0	0	0	0	0	(
Scheduling of Foster Care Review	0	0	0	0	0	0	0	(
Unknown	0	0	0	0	0	0	0	(
Totals	24	1	0	11	11	0	6	53

Detention Statistics at Referral by Individual Child by Race and Sex for CY 2008

	White Male	African American Male	Other Race Male	White Female	African American Female	Other Race Female	Unknown Race or Sex	Total	% of Total Children
Does Not Apply	542	226	4	243	72	5	252	1,344	99.70%
Non-Secure Placement	0	0	0	2	0	0	1	3	0.22%
Juvenile Detention Facility	1	0	0	0	0	0	0	1	0.07%
Jail - Complete Separation	0	0	0	0	0	0	0	0	0.00%
Jail - Partial Separation	0	0	0	0	0	0	0	0	0.00%
Jail - No Separation	0	0	0	0	0	0	0	0	0.00%
Psychiatric Hospital	0	0	0	0	0	0	0	0	0.00%
Unknown	0	0	0	0	0	0	0	0	0.00%
Other	0	0	0	0	0	0	0	0	0.00%
Totals	543	226	4	245	72	5	253	1,348	

Detention Statistics at Referral by Individual Case for CY 2008

	Cases	% of Total Cases
Does Not Apply	1,988	99.60%
Non-Secure Placement	4	0.20%
Juvenile Detention Facility	4	0.20%
Jail - Complete Separation	0	0.00%
Jail - Partial Separation	0	0.00%
Jail - No Separation	0	0.00%
Psychiatric Hospital	0	0.00%
Unknown	0	0.00%
Other	0	0.00%
	1,996	100.00%

Detention Statistics above are reported separately by Child and by Case. One child may have multiple cases.

Does Not Apply: Refers to cases not eligible for detention due to the type of Referral or the decision not to detain.

Placement after Secure Detention Hearing by Individual Child by Race and Sex for CY 2008

	White Male	African American Male	Other Race Male	White Female	African American Female	Other Race Female	Unknown Race or Sex	Total	% of Total Children
Does Not Apply	541	225	4	243	72	5	252	1,342	99.55%
Returned to Prior Living Arr	1	0	0	0	0	0	1	2	0.15%
Juvenile Detention Facility	1	0	0	0	0	0	0	1	0.07%
Shelter / Group Home	0	1	0	0	0	0	0	1	0.07%
Unknown	0	0	0	1	0	0	0	1	0.07%
Other	0	0	0	1	0	0	0	1	0.07%
Jail	0	0	0	0	0	0	0	0	0.00%
Foster Family Home	0	0	0	0	0	0	0	0	0.00%
Psychiatric Hospital	0	0	0	0	0	0	0	0	0.00%
Totals	543	226	4	245	72	5	253	1,348	

Placement after Secure Detention Hearing by Individual Case for CY 2008

	Cases	% of Total Cases
Does Not Apply	1,986	99.50%
Juvenile Detention Facility	4	0.20%
Returned to Prior Living Arrangement	3	0.15%
Shelter / Group Home	1	0.05%
Unknown	1	0.05%
Other	1	0.05%
Jail	0	0.00%
Foster Family Home	0	0.00%
Psychiatric Hospital	0	0.00%
	1,996	100.00%

Detention Statistics above are reported separately by Child and by Case. One child may have multiple cases.

Does Not Apply: Refers to cases not eligible for detention due to the type of Referral or the decision not to detain.

Dispositional Procedures for CY 2008

Procedures used to Dispose or Adjust all Referrals

	Number	% of All Referrals
Formally Adjudicated	592	26.82%
Informally Adjusted	322	14.59%
Transfer to Adult Court Hearings and Charges Cleared	0	0.00%
Otherwise Handled	1,293	58.59%
	2,207	100.00%

Referrals Disposed by Formal Adjudicatory Proceedings

	Number	% of All Referrals
Dismissed	243	11.01%
Retired / Nolle Prosequi	88	3.99%
Complaint Substantiated Delinquent	175	7.93%
Complaint Substantiated Status Offender	45	2.04%
Complaint Substantiated Dependent/Neglect	41	1.86%
Complaint Substantiated Abused	0	0.00%
Complaint Substantiated Mentally III	0	0.00%
	592	26.83%

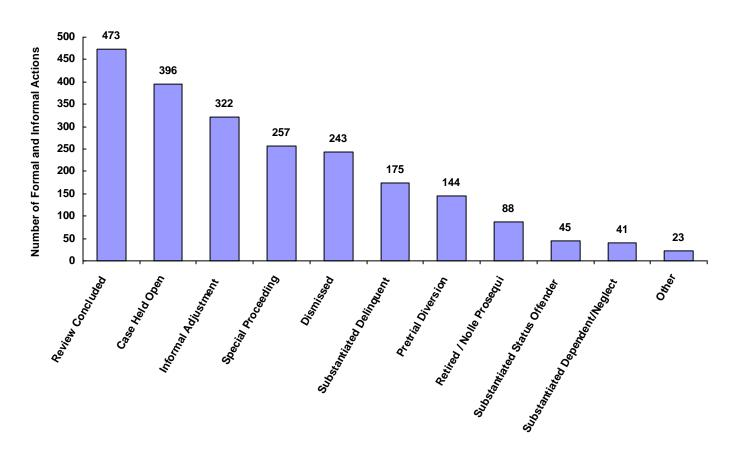
Referrals Disposed by Other Actions

	Number	% of All Referrals
Informal Adjustment	322	14.59%
Transfer to Adult Court Hearing	0	0.00%
Charges Cleared by Transfer to Adult Court	0	0.00%
Pretrial Diversion	144	6.52%
Special Proceeding	257	11.64%
Review Concluded	473	21.43%
Case Held Open	396	17.94%
Other	23	1.04%
Unknown	0	0.00%
	1,615	73.16%

Formal and Informal Actions by Race and Sex for CY 2008

	White Male	African American Male	Other Race Male	White Female	African American Female	Other Race Female	Unknown Race or Sex	Total	% of Total Referrals
Dismissed	86	31	0	40	23	0	63	243	11.01%
Retired / Nolle Prosequi	52	7	0	21	5	0	3	88	3.99%
Substantiated Delinquent	100	23	0	23	23	0	6	175	7.93%
Substantiated Status Offender	25	7	0	7	3	0	3	45	2.04%
Substantiated Dependent/Neglect	12	4	2	10	1	4	8	41	1.86%
Substantiated Abused	0	0	0	0	0	0	0	0	0.00%
Substantiated Mentally III	0	0	0	0	0	0	0	0	0.00%
Informal Adjustment	163	29	0	100	15	0	15	322	14.59%
Pretrial Diversion	98	15	0	19	5	0	7	144	6.52%
Transfer to Adult Court Hearing	0	0	0	0	0	0	0	0	0.00%
Cleared by Transfer to Adult Court	0	0	0	0	0	0	0	0	0.00%
Special Proceeding	84	62	0	27	10	0	74	257	11.64%
Review Concluded	217	71	4	86	33	5	57	473	21.43%
Case Held Open	137	102	0	41	13	0	103	396	17.94%
Unknown	0	0	0	0	0	0	0	0	0.00%
Other	12	0	0	6	2	0	3	23	1.04%
Totals	986	351	6	380	133	9	342	2,207	

Total Formal and Informal Actions



Formal and Informal Actions by Type of Offense, Race and Sex for CY 2008

	White Male	African American Male	Other Race Male	White Female	African American Female	Other Race Female	Unknown Race or Sex	Total
<u>Delinquent</u>								
Informal Adjustment	118	23	0	63	7	0	12	223
Complaint Substantiated Delinquent	89	23	0	21	21	0	6	160
Pretrial Diversion	86	14	0	18	5	0	6	129
Dismissed	43	12	0	11	3	0	3	72
Retired / Nolle Prosequi	30	4	0	13	5	0	0	52
Case Held Open	21	7	0	6	3	0	0	37
Complaint Substantiated Status Offender	5	3	0	1	2	0	0	11
Other	5	0	0	3	1	0	1	10
Complaint Substantiated Dependent/Neglect	1	0	0	1	0	0	0	2
Review Concluded	0	0	0	1	1	0	0	2
Special Proceeding	1	0	0	0	0	0	0	1
Complaint Substantiated Abused	0	0	0	0	0	0	0	0
Complaint Substantiated Mentally III	0	0	0	0	0	0	0	0
Transfer to Adult Court Hearing	0	0	0	0	0	0	0	0
Charges Cleared by Transfer to Adult Court	0	0	0	0	0	0	0	0
Unknown	0	0	0	0	0	0	0	0
Totals	399	86	0	138	48	0	28	699
<u>Status</u>								
Informal Adjustment	34	4	0	27	1	0	2	68
Complaint Substantiated Status Offender	0-7		U	21		_	_	34
	20	4	0	6	1	0	3	
	20 15	4 0	0	6 7	1	0	3 1	
Retired / Nolle Prosequi	15	0	0	7	0	0	1	23
Retired / Nolle Prosequi Dismissed	15 9	0 0	0	7	0 3	0	1	23 16
Retired / Nolle Prosequi Dismissed Pretrial Diversion	15 9 10	0 0 1	0 0	7 4 0	0 3 0	0 0 0	1 0 1	23 16 12
Retired / Nolle Prosequi Dismissed Pretrial Diversion Complaint Substantiated Delinquent	15 9 10 5	0 0 1 0	0 0 0 0	7 4 0 0	0 3 0 2	0 0 0 0	1 0 1 0	23 16 12 7
Retired / Nolle Prosequi Dismissed Pretrial Diversion Complaint Substantiated Delinquent Case Held Open	15 9 10 5 4	0 0 1 0	0 0 0 0	7 4 0 0 2	0 3 0 2 1	0 0 0 0	1 0 1 0	23 16 12 7
Retired / Nolle Prosequi Dismissed Pretrial Diversion Complaint Substantiated Delinquent	15 9 10 5 4 2	0 0 1 0 0	0 0 0 0 0	7 4 0 0 2 0	0 3 0 2 1 0	0 0 0 0 0	1 0 1 0 0	23 16 12 7 7
Retired / Nolle Prosequi Dismissed Pretrial Diversion Complaint Substantiated Delinquent Case Held Open Complaint Substantiated Dependent/Neglect Other	15 9 10 5 4 2	0 0 1 0 0 0	0 0 0 0 0	7 4 0 0 2 0 0	0 3 0 2 1 0	0 0 0 0 0 0	1 0 1 0 0 0	23 16 12 7 7 2
Retired / Nolle Prosequi Dismissed Pretrial Diversion Complaint Substantiated Delinquent Case Held Open Complaint Substantiated Dependent/Neglect Other Complaint Substantiated Abused	15 9 10 5 4 2 1	0 0 1 0 0 0	0 0 0 0 0 0	7 4 0 0 2 0 0 0	0 3 0 2 1 0 0	0 0 0 0 0 0	1 0 1 0 0 0 0	23 16 12 7 7 2 1
Retired / Nolle Prosequi Dismissed Pretrial Diversion Complaint Substantiated Delinquent Case Held Open Complaint Substantiated Dependent/Neglect Other Complaint Substantiated Abused Complaint Substantiated Mentally III	15 9 10 5 4 2 1 0	0 0 1 0 0 0 0	0 0 0 0 0 0 0	7 4 0 0 2 0 0 0 0	0 3 0 2 1 0 0 0	0 0 0 0 0 0 0	1 0 1 0 0 0 0 0	23 16 12 7 7 2 1 0
Retired / Nolle Prosequi Dismissed Pretrial Diversion Complaint Substantiated Delinquent Case Held Open Complaint Substantiated Dependent/Neglect Other Complaint Substantiated Abused Complaint Substantiated Mentally III Transfer to Adult Court Hearing	15 9 10 5 4 2 1 0 0	0 0 1 0 0 0 0 0	0 0 0 0 0 0 0 0	7 4 0 0 2 0 0 0 0 0	0 3 0 2 1 0 0 0	0 0 0 0 0 0 0 0	1 0 1 0 0 0 0 0 0	23 16 12 7 7 2 1 0 0
Retired / Nolle Prosequi Dismissed Pretrial Diversion Complaint Substantiated Delinquent Case Held Open Complaint Substantiated Dependent/Neglect Other Complaint Substantiated Abused Complaint Substantiated Mentally III	15 9 10 5 4 2 1 0 0	0 0 1 0 0 0 0 0 0	0 0 0 0 0 0 0 0	7 4 0 0 2 0 0 0 0 0 0	0 3 0 2 1 0 0 0 0	0 0 0 0 0 0 0 0	1 0 1 0 0 0 0 0 0	23 16 12 7 7 2 1 0 0
Retired / Nolle Prosequi Dismissed Pretrial Diversion Complaint Substantiated Delinquent Case Held Open Complaint Substantiated Dependent/Neglect Other Complaint Substantiated Abused Complaint Substantiated Mentally III Transfer to Adult Court Hearing Charges Cleared by Transfer to Adult Court	15 9 10 5 4 2 1 0 0	0 0 1 0 0 0 0 0 0 0	0 0 0 0 0 0 0 0 0	7 4 0 0 2 0 0 0 0 0 0 0	0 3 0 2 1 0 0 0 0 0	0 0 0 0 0 0 0 0 0	1 0 1 0 0 0 0 0 0 0	23 16 12 7 7 2 1 0 0 0
Retired / Nolle Prosequi Dismissed Pretrial Diversion Complaint Substantiated Delinquent Case Held Open Complaint Substantiated Dependent/Neglect Other Complaint Substantiated Abused Complaint Substantiated Mentally III Transfer to Adult Court Hearing Charges Cleared by Transfer to Adult Court Special Proceeding	15 9 10 5 4 2 1 0 0 0	0 0 1 0 0 0 0 0 0	0 0 0 0 0 0 0 0	7 4 0 0 2 0 0 0 0 0 0	0 3 0 2 1 0 0 0 0	0 0 0 0 0 0 0 0	1 0 1 0 0 0 0 0 0	23 16 12 7 7 2 1 0 0 0 0

Formal and Informal Actions by Type of Offense, Race and Sex for CY 2008

	White Male	African American Male	Other Race Male	White Female	African American Female	Other Race Female	Unknown Race or Sex	Total
Dependency and Neglect								
Complaint Substantiated Dependent/Neglect	8	3	2	8	1	4	8	34
Case Held Open	13	5	0	10	3	0	3	34
Dismissed	4	0	0	2	0	0	2	8
Review Concluded	2	0	1	1	0	4	0	8
Special Proceeding	1	1	0	2	1	0	1	6
Complaint Substantiated Delinquent	1	0	0	1	0	0	0	2
Other	1	0	0	0	0	0	1	2
Retired / Nolle Prosequi	0	0	0	0	0	0	0	0
Complaint Substantiated Status Offender	0	0	0	0	0	0	0	0
Complaint Substantiated Abused	0	0	0	0	0	0	0	0
Complaint Substantiated Mentally III	0	0	0	0	0	0	0	0
Informal Adjustment	0	0	0	0	0	0	0	0
Pretrial Diversion	0	0	0	0	0	0	0	0
Transfer to Adult Court Hearing	0	0	0	0	0	0	0	0
Charges Cleared by Transfer to Adult Court	0	0	0	0	0	0	0	0
Unknown	0	0	0	0	0	0	0	0
UHKHUWH	U	0	0		•			
								94
Totals	30	9	3	24	5	8	15	94
Totals								94
Totals <u>Other Violations</u>	30	9	3	24	5	8	15	
Totals Other Violations Dismissed	30	9	3	24	5	8	15	0
Totals Other Violations Dismissed Retired / Nolle Prosequi	30 0 0	0 0	0 0	0 0	5 0 0	0 0	0 0	0
Totals Other Violations Dismissed Retired / Nolle Prosequi Complaint Substantiated Delinquent	0 0 0	9 0 0 0	0 0 0	0 0 0	0 0 0	0 0 0	0 0 0	0 0
Totals Other Violations Dismissed Retired / Nolle Prosequi Complaint Substantiated Delinquent Complaint Substantiated Status Offender	0 0 0 0	9 0 0 0 0	0 0 0 0	0 0 0 0	0 0 0 0	8 0 0 0 0	0 0 0 0	0 0 0
Totals Other Violations Dismissed Retired / Nolle Prosequi Complaint Substantiated Delinquent Complaint Substantiated Status Offender Complaint Substantiated Dependent/Neglect	0 0 0 0	9 0 0 0 0	0 0 0 0 0	0 0 0 0 0	0 0 0 0 0	8 0 0 0 0	0 0 0 0 0	0 0 0 0
Totals Other Violations Dismissed Retired / Nolle Prosequi Complaint Substantiated Delinquent Complaint Substantiated Status Offender Complaint Substantiated Dependent/Neglect Complaint Substantiated Abused	0 0 0 0 0	9 0 0 0 0 0	0 0 0 0 0	0 0 0 0 0 0	0 0 0 0 0 0	0 0 0 0 0 0	0 0 0 0 0 0	0 0 0 0
Totals Other Violations Dismissed Retired / Nolle Prosequi Complaint Substantiated Delinquent Complaint Substantiated Status Offender Complaint Substantiated Dependent/Neglect Complaint Substantiated Abused Complaint Substantiated Mentally III	0 0 0 0 0 0	9 0 0 0 0 0 0	0 0 0 0 0 0	0 0 0 0 0 0 0	0 0 0 0 0 0	8 0 0 0 0 0 0	0 0 0 0 0 0 0	0 0 0 0 0
Totals Other Violations Dismissed Retired / Nolle Prosequi Complaint Substantiated Delinquent Complaint Substantiated Status Offender Complaint Substantiated Dependent/Neglect Complaint Substantiated Abused	0 0 0 0 0 0 0	9 0 0 0 0 0 0 0	0 0 0 0 0 0 0	0 0 0 0 0 0 0 0	0 0 0 0 0 0 0	8 0 0 0 0 0 0 0	0 0 0 0 0 0 0 0	0 0 0 0 0 0
Totals Other Violations Dismissed Retired / Nolle Prosequi Complaint Substantiated Delinquent Complaint Substantiated Status Offender Complaint Substantiated Dependent/Neglect Complaint Substantiated Abused Complaint Substantiated Mentally III Informal Adjustment	0 0 0 0 0 0 0 0	9 0 0 0 0 0 0 0 0	0 0 0 0 0 0 0 0	0 0 0 0 0 0 0 0 0	0 0 0 0 0 0 0 0	8 0 0 0 0 0 0 0	0 0 0 0 0 0 0 0	0 0 0 0 0 0 0
Totals Other Violations Dismissed Retired / Nolle Prosequi Complaint Substantiated Delinquent Complaint Substantiated Status Offender Complaint Substantiated Dependent/Neglect Complaint Substantiated Abused Complaint Substantiated Mentally III Informal Adjustment Pretrial Diversion Transfer to Adult Court Hearing	0 0 0 0 0 0 0	9 0 0 0 0 0 0 0	0 0 0 0 0 0 0	0 0 0 0 0 0 0 0	0 0 0 0 0 0 0	8 0 0 0 0 0 0 0	0 0 0 0 0 0 0 0	0 0 0 0 0 0 0
Totals Other Violations Dismissed Retired / Nolle Prosequi Complaint Substantiated Delinquent Complaint Substantiated Status Offender Complaint Substantiated Dependent/Neglect Complaint Substantiated Abused Complaint Substantiated Mentally III Informal Adjustment Pretrial Diversion	0 0 0 0 0 0 0 0 0	9 0 0 0 0 0 0 0 0	0 0 0 0 0 0 0 0 0	0 0 0 0 0 0 0 0 0 0	0 0 0 0 0 0 0 0 0 0	8 0 0 0 0 0 0 0 0	0 0 0 0 0 0 0 0 0 0	0 0 0 0 0 0 0 0
Complaint Substantiated Dependent/Neglect Complaint Substantiated Dependent/Neglect Complaint Substantiated Dependent/Neglect Complaint Substantiated Dependent/Neglect Complaint Substantiated Abused Complaint Substantiated Mentally III Informal Adjustment Pretrial Diversion Transfer to Adult Court Hearing Charges Cleared by Transfer to Adult Court	0 0 0 0 0 0 0 0 0 0	9 0 0 0 0 0 0 0 0 0	0 0 0 0 0 0 0 0	0 0 0 0 0 0 0 0 0 0	0 0 0 0 0 0 0 0 0 0	8 0 0 0 0 0 0 0 0 0	0 0 0 0 0 0 0 0 0 0	0 0 0 0 0 0 0 0 0
Complaint Substantiated Delinquent Complaint Substantiated Delinquent Complaint Substantiated Status Offender Complaint Substantiated Dependent/Neglect Complaint Substantiated Abused Complaint Substantiated Mentally III Informal Adjustment Pretrial Diversion Transfer to Adult Court Hearing Charges Cleared by Transfer to Adult Court Special Proceeding	0 0 0 0 0 0 0 0 0	9 0 0 0 0 0 0 0 0 0	0 0 0 0 0 0 0 0 0 0	0 0 0 0 0 0 0 0 0 0 0	0 0 0 0 0 0 0 0 0 0	8 0 0 0 0 0 0 0 0 0 0	0 0 0 0 0 0 0 0 0 0 0	0 0 0 0 0 0 0 0 0
Complaint Substantiated Delinquent Complaint Substantiated Delinquent Complaint Substantiated Status Offender Complaint Substantiated Dependent/Neglect Complaint Substantiated Abused Complaint Substantiated Mentally III Informal Adjustment Pretrial Diversion Transfer to Adult Court Hearing Charges Cleared by Transfer to Adult Court Special Proceeding Review Concluded	0 0 0 0 0 0 0 0 0 0 0	9 0 0 0 0 0 0 0 0 0 0	0 0 0 0 0 0 0 0 0 0	0 0 0 0 0 0 0 0 0 0 0 0	0 0 0 0 0 0 0 0 0 0	8 0 0 0 0 0 0 0 0 0 0	0 0 0 0 0 0 0 0 0 0 0 0	0
Cother Violations Dismissed Retired / Nolle Prosequi Complaint Substantiated Delinquent Complaint Substantiated Status Offender Complaint Substantiated Dependent/Neglect Complaint Substantiated Abused Complaint Substantiated Mentally III Informal Adjustment Pretrial Diversion Transfer to Adult Court Hearing Charges Cleared by Transfer to Adult Court Special Proceeding Review Concluded Case Held Open	0 0 0 0 0 0 0 0 0 0 0	9 0 0 0 0 0 0 0 0 0 0 0	0 0 0 0 0 0 0 0 0 0 0	0 0 0 0 0 0 0 0 0 0 0 0 0	0 0 0 0 0 0 0 0 0 0 0	8 0 0 0 0 0 0 0 0 0 0 0	0 0 0 0 0 0 0 0 0 0 0 0	0 0 0 0 0 0 0 0 0 0

Formal and Informal Actions by Type of Offense, Race and Sex for CY 2008

	White Male	African American Male	Other Race Male	White Female	African American Female	Other Race Female	Unknown Race or Sex	Total
Special Proceedings								
Review Concluded	211	71	3	83	29	1	57	455
Case Held Open	93	90	0	21	6	0	100	310
Special Proceeding	78	60	0	22	9	0	68	237
Dismissed	29	19	0	23	17	0	58	146
Informal Adjustment	11	2	0	8	0	0	1	22
Retired / Nolle Prosequi	5	3	0	1	0	0	2	11
Other	5	0	0	2	0	0	0	7
Complaint Substantiated Dependent/Neglect	1	1	0	1	0	0	0	3
Complaint Substantiated Delinquent	0	0	0	0	0	0	0	O
Complaint Substantiated Status Offender	0	0	0	0	0	0	0	O
Complaint Substantiated Abused	0	0	0	0	0	0	0	C
Complaint Substantiated Mentally III	0	0	0	0	0	0	0	Ċ
Pretrial Diversion	0	0	0	0	0	0	0	(
Transfer to Adult Court Hearing	0	0	0	0	0	0	0	Ċ
Charges Cleared by Transfer to Adult Court	0	0	0	0	0	0	0	(
Unknown	0	0	0	0	0	0	0	(
Totals	433	246	3	161	61	1	286	1,191
Other Special Proceeding	4	4	0	2	0	0	E	45
Special Proceeding	4	1	0	3	0	0	5	13
Informal Adjustment	0	0	0	2	7	0	0	9
Review Concluded	4	0	0	1	3	0	0	3
Case Held Open	6	0	0	2	0	0	0	3
Complaint Substantiated Delinquent	5	0	0	1	0	0	0	6
Pretrial Diversion	2	0	0	1	0	0	0	3
Other Petirod / Nella Procequi	0	0	0	1	1	0	1	3
Retired / Nolle Prosequi	2	0	0	0	0	0	0	2
Dismissed Complaint Substantiated Status Offender	1	0	0	0	0	0	0	1
Complaint Substantiated Status Offender Complaint Substantiated Dependent/Neglect	0	0	0	0	0	0	0	(
Complaint Substantiated Dependent/Negrect	0	0	0	0	0	0	0	(
Complaint Substantiated Abused Complaint Substantiated Mentally III	0	0	0	0	0	0	0	(
Transfer to Adult Court Hearing	0	0	0			0		
Charges Cleared by Transfer to Adult Court	0	0	0	0	0	0	0	(
Unknown	0	0	0	0	0	0	0	(
	24	1	0	11	11	0	6	53
Totals	24	<u> </u>						

	White Male	African American Male	Other Race Male	White Female	African American Female	Other Race Female	Unknown Race or Sex	Total
Offenses Against Persons								
Complaint Substantiated Delinquent	12	6	0	5	2	0	2	27
Informal Adjustment	11	2	0	7	2	0	2	24
Pretrial Diversion	14	3	0	1	1	0	3	22
Dismissed	6	4	0	3	2	0	2	17
Retired / Nolle Prosequi	4	3	0	4	2	0	0	13
Case Held Open	7	2	0	4	0	0	0	13
Complaint Substantiated Dependent/Neglect	0	0	0	1	0	0	0	1
Other	0	0	0	0	0	0	1	1
Complaint Substantiated Status Offender	0	0	0	0	0	0	0	0
Complaint Substantiated Abused	0	0	0	0	0	0	0	0
Complaint Substantiated Mentally III	0	0	0	0	0	0	0	0
Transfer to Adult Court Hearing	0	0	0	0	0	0	0	0
Charges Cleared by Transfer to Adult Court	0	0	0	0	0	0	0	0
Special Proceeding	0	0	0	0	0	0	0	0
Review Concluded	0	0	0	0	0	0	0	0
Unknown	0	0	0	0	0	0	0	0
Totals	54	20	0	25	9	0	10	118
Offenses Against Property Pretrial Diversion								
	30 25	5 7	0	6	4	0	1	
Complaint Substantiated Delinquent	25	7	0	4	2	0	0	38
Complaint Substantiated Delinquent Informal Adjustment	25 7	7 3	0 0	4 1	2 0	0 0	0 0	38 11
Complaint Substantiated Delinquent Informal Adjustment Dismissed	25 7 7	7 3 0	0 0 0	4 1 3	2 0 0	0 0 0	0 0 0	38 11 10
Complaint Substantiated Delinquent Informal Adjustment Dismissed Retired / Nolle Prosequi	25 7 7 2	7 3 0 0	0 0 0 0	4 1 3 4	2 0 0 1	0 0 0 0	0 0 0 0	38 11 10 7
Complaint Substantiated Delinquent Informal Adjustment Dismissed Retired / Nolle Prosequi Other	25 7 7 2 2	7 3 0 0	0 0 0 0	4 1 3 4 1	2 0 0 1 0	0 0 0 0	0 0 0 0	38 11 10 7 3
Complaint Substantiated Delinquent Informal Adjustment Dismissed Retired / Nolle Prosequi Other Complaint Substantiated Status Offender	25 7 7 2 2 2	7 3 0 0 0	0 0 0 0 0	4 1 3 4 1	2 0 0 1 0	0 0 0 0 0	0 0 0 0 0	38 11 10 7 3
Complaint Substantiated Delinquent Informal Adjustment Dismissed Retired / Nolle Prosequi Other Complaint Substantiated Status Offender Complaint Substantiated Dependent/Neglect	25 7 7 2 2 2 1	7 3 0 0 0 0	0 0 0 0 0	4 1 3 4 1 0	2 0 0 1 0 1	0 0 0 0 0 0	0 0 0 0 0 0	38 11 10 7 3 2
Complaint Substantiated Delinquent Informal Adjustment Dismissed Retired / Nolle Prosequi Other Complaint Substantiated Status Offender Complaint Substantiated Dependent/Neglect Complaint Substantiated Abused	25 7 7 2 2 1 0	7 3 0 0 0 0 0 0	0 0 0 0 0 0	4 1 3 4 1 0 0	2 0 0 1 0 1 0	0 0 0 0 0 0	0 0 0 0 0 0	38 11 10 7 3 2 0
Complaint Substantiated Delinquent Informal Adjustment Dismissed Retired / Nolle Prosequi Other Complaint Substantiated Status Offender Complaint Substantiated Dependent/Neglect Complaint Substantiated Abused Complaint Substantiated Mentally III	25 7 7 2 2 1 0 0	7 3 0 0 0 0 0 0	0 0 0 0 0 0 0	4 1 3 4 1 0 0 0	2 0 0 1 0 1 0 0 0	0 0 0 0 0 0 0	0 0 0 0 0 0 0	38 11 10 7 3 2 0 0
Complaint Substantiated Delinquent Informal Adjustment Dismissed Retired / Nolle Prosequi Other Complaint Substantiated Status Offender Complaint Substantiated Dependent/Neglect Complaint Substantiated Abused Complaint Substantiated Mentally III Transfer to Adult Court Hearing	25 7 7 2 2 1 0 0 0	7 3 0 0 0 0 0 0 0	0 0 0 0 0 0 0 0	4 1 3 4 1 0 0 0 0	2 0 0 1 0 1 0 0 0 0	0 0 0 0 0 0 0 0	0 0 0 0 0 0	38 11 10 7 3 2 0 0
Complaint Substantiated Delinquent Informal Adjustment Dismissed Retired / Nolle Prosequi Other Complaint Substantiated Status Offender Complaint Substantiated Dependent/Neglect Complaint Substantiated Abused Complaint Substantiated Mentally III Transfer to Adult Court Hearing Charges Cleared by Transfer to Adult Court	25 7 7 2 2 1 0 0 0 0	7 3 0 0 0 0 0 0 0 0	0 0 0 0 0 0 0 0 0	4 1 3 4 1 0 0 0 0 0	2 0 0 1 0 1 0 0 0 0	0 0 0 0 0 0 0 0 0	0 0 0 0 0 0 0 0	38 11 10 7 3 2 0 0 0 0
Complaint Substantiated Delinquent Informal Adjustment Dismissed Retired / Nolle Prosequi Other Complaint Substantiated Status Offender Complaint Substantiated Dependent/Neglect Complaint Substantiated Abused Complaint Substantiated Mentally III Transfer to Adult Court Hearing Charges Cleared by Transfer to Adult Court Special Proceeding	25 7 7 2 2 1 0 0 0 0 0	7 3 0 0 0 0 0 0 0 0	0 0 0 0 0 0 0 0 0	4 1 3 4 1 0 0 0 0 0 0	2 0 0 1 0 1 0 0 0 0 0	0 0 0 0 0 0 0 0 0	0 0 0 0 0 0 0 0 0	38 11 10 7 3 2 0 0 0 0
Complaint Substantiated Delinquent Informal Adjustment Dismissed Retired / Nolle Prosequi Other Complaint Substantiated Status Offender Complaint Substantiated Dependent/Neglect Complaint Substantiated Abused Complaint Substantiated Mentally III Transfer to Adult Court Hearing Charges Cleared by Transfer to Adult Court Special Proceeding Review Concluded	25 7 7 2 2 1 0 0 0 0 0 0	7 3 0 0 0 0 0 0 0 0 0	0 0 0 0 0 0 0 0 0	4 1 3 4 1 0 0 0 0 0 0 0	2 0 0 1 0 1 0 0 0 0 0 0	0 0 0 0 0 0 0 0 0	0 0 0 0 0 0 0 0 0	38 11 10 7 3 2 0 0 0 0 0 0
Complaint Substantiated Delinquent Informal Adjustment Dismissed Retired / Nolle Prosequi Other Complaint Substantiated Status Offender Complaint Substantiated Dependent/Neglect Complaint Substantiated Abused Complaint Substantiated Mentally III Transfer to Adult Court Hearing Charges Cleared by Transfer to Adult Court Special Proceeding	25 7 7 2 2 1 0 0 0 0 0	7 3 0 0 0 0 0 0 0 0	0 0 0 0 0 0 0 0 0	4 1 3 4 1 0 0 0 0 0 0	2 0 0 1 0 1 0 0 0 0 0	0 0 0 0 0 0 0 0 0	0 0 0 0 0 0 0 0 0	46 38 11 10 7 3 2 0 0 0 0 0 0 0

	White Male	African American Male	Other Race Male	White Female	African American Female	Other Race Female	Unknown Race or Sex	Total
Illegal Conduct								
Informal Adjustment	100	18	0	55	5	0	10	188
Complaint Substantiated Delinquent	52	10	0	12	17	0	4	95
Pretrial Diversion	42	6	0	11	0	0	2	61
Dismissed	30	8	0	5	1	0	1	45
Retired / Nolle Prosequi	24	1	0	5	2	0	0	32
Case Held Open	14	5	0	2	3	0	0	24
Complaint Substantiated Status Offender	4	3	0	1	1	0	0	9
Other	3	0	0	2	1	0	0	6
Review Concluded	0	0	0	1	1	0	0	2
Complaint Substantiated Dependent/Neglect	1	0	0	0	0	0	0	1
Special Proceeding	1	0	0	0	0	0	0	1
Complaint Substantiated Abused	0	0	0	0	0	0	0	0
Complaint Substantiated Mentally III	0	0	0	0	0	0	0	0
Transfer to Adult Court Hearing	0	0	0	0	0	0	0	0
Charges Cleared by Transfer to Adult Court	0	0	0	0	0	0	0	0
,								
Unknown	0	0	0	0	0	0	0	0
Unknown Totals		0 51	0 0	9 4	31	0	0 17	464
Unknown Totals Status Offenses Informal Adjustment Complaint Substantiated Status Offender	0 271 34 20	51 4 4	0 0	94 27 6	1 1	0 0	17 2 3	464 68 34
Unknown Totals Status Offenses Informal Adjustment Complaint Substantiated Status Offender Retired / Nolle Prosequi	0 271 34 20 15	51 4 4 0	0 0 0	94 27 6 7	1 1 0	0 0 0 0	17 2 3 1	464 68 34 23
Unknown Totals Status Offenses Informal Adjustment Complaint Substantiated Status Offender Retired / Nolle Prosequi Dismissed	0 271 34 20 15 9	51 4 4 0 0	0 0 0 0	94 27 6 7 4	31 1 1 0 3	0 0 0 0 0	17 2 3 1 0	464 68 34 23 16
Unknown Totals Status Offenses Informal Adjustment Complaint Substantiated Status Offender Retired / Nolle Prosequi Dismissed Pretrial Diversion	0 271 34 20 15 9	51 4 4 0 0 1	0 0 0 0 0	94 27 6 7 4 0	1 1 0 3 0	0 0 0 0 0	17 2 3 1 0	464 68 34 23 16 12
Unknown Totals Status Offenses Informal Adjustment Complaint Substantiated Status Offender Retired / Nolle Prosequi Dismissed Pretrial Diversion Complaint Substantiated Delinquent	34 20 15 9 10 5	51 4 4 0 0 1 0	0 0 0 0 0	94 27 6 7 4 0	31 1 1 0 3 0 2	0 0 0 0 0 0	17 2 3 1 0 1 0	464 68 34 23 16 12 7
Unknown Totals Status Offenses Informal Adjustment Complaint Substantiated Status Offender Retired / Nolle Prosequi Dismissed Pretrial Diversion Complaint Substantiated Delinquent Case Held Open	0 271 34 20 15 9 10 5 4	51 4 4 0 0 1 0 0	0 0 0 0 0 0	94 27 6 7 4 0 0	1 1 0 3 0 2	0 0 0 0 0 0 0	17 2 3 1 0 1 0 0	464 68 34 23 16 12 7
Unknown Totals Status Offenses Informal Adjustment Complaint Substantiated Status Offender Retired / Nolle Prosequi Dismissed Pretrial Diversion Complaint Substantiated Delinquent Case Held Open Complaint Substantiated Dependent/Neglect	0 271 34 20 15 9 10 5 4 2	51 4 4 0 0 0 1 0 0	0 0 0 0 0 0 0	94 27 6 7 4 0 0 2	31 1 1 0 3 0 2 1	0 0 0 0 0 0 0	17 2 3 1 0 1 0 0 0	464 68 34 23 16 12 7
Unknown Totals Status Offenses Informal Adjustment Complaint Substantiated Status Offender Retired / Nolle Prosequi Dismissed Pretrial Diversion Complaint Substantiated Delinquent Case Held Open Complaint Substantiated Dependent/Neglect Other	0 271 34 20 15 9 10 5 4 2 1	51 4 4 0 0 0 1 0 0 0	0 0 0 0 0 0 0	94 27 6 7 4 0 0 2 0	31 1 1 0 3 0 2 1 0 0	0 0 0 0 0 0 0 0	17 2 3 1 0 1 0 0 0 0	464 68 34 23 16 12 7 7 2
Unknown Totals Status Offenses Informal Adjustment Complaint Substantiated Status Offender Retired / Nolle Prosequi Dismissed Pretrial Diversion Complaint Substantiated Delinquent Case Held Open Complaint Substantiated Dependent/Neglect Other Complaint Substantiated Abused	0 271 34 20 15 9 10 5 4 2 1	51 4 4 0 0 0 1 0 0 0 0 0	0 0 0 0 0 0 0 0	94 27 6 7 4 0 0 2 0 0	31 1 1 0 3 0 2 1 0 0 0	0 0 0 0 0 0 0 0	17 2 3 1 0 1 0 0 0 0 0	464 68 34 23 16 12 7 7 2
Unknown Totals Status Offenses Informal Adjustment Complaint Substantiated Status Offender Retired / Nolle Prosequi Dismissed Pretrial Diversion Complaint Substantiated Delinquent Case Held Open Complaint Substantiated Dependent/Neglect Other Complaint Substantiated Abused Complaint Substantiated Mentally III	0 271 34 20 15 9 10 5 4 2 1 0 0	51 4 4 0 0 1 0 0 0 0 0 0	0 0 0 0 0 0 0 0 0	94 27 6 7 4 0 0 2 0 0 0	31 1 1 0 3 0 2 1 0 0 0 0	0 0 0 0 0 0 0 0 0	17 2 3 1 0 1 0 0 0 0 0 0	464 68 34 23 16 12 7 7 2 1 0
Unknown Totals Status Offenses Informal Adjustment Complaint Substantiated Status Offender Retired / Nolle Prosequi Dismissed Pretrial Diversion Complaint Substantiated Delinquent Case Held Open Complaint Substantiated Dependent/Neglect Other Complaint Substantiated Abused Complaint Substantiated Mentally III Transfer to Adult Court Hearing	0 271 34 20 15 9 10 5 4 2 1 0 0	51 4 4 0 0 0 1 0 0 0 0 0 0	0 0 0 0 0 0 0 0 0	94 27 6 7 4 0 0 2 0 0 0 0	31 1 1 0 3 0 2 1 0 0 0 0 0	0 0 0 0 0 0 0 0 0	17 2 3 1 0 1 0 0 0 0 0 0 0 0 0 0	464 68 34 23 16 12 7 7 2 1 0 0
Unknown Totals Status Offenses Informal Adjustment Complaint Substantiated Status Offender Retired / Nolle Prosequi Dismissed Pretrial Diversion Complaint Substantiated Delinquent Case Held Open Complaint Substantiated Dependent/Neglect Other Complaint Substantiated Abused Complaint Substantiated Mentally III Transfer to Adult Court Hearing Charges Cleared by Transfer to Adult Court	0 271 34 20 15 9 10 5 4 2 1 0 0 0	51 4 4 0 0 0 1 0 0 0 0 0 0 0 0	0 0 0 0 0 0 0 0 0	94 27 6 7 4 0 0 2 0 0 0 0 0	31 1 1 0 3 0 2 1 0 0 0 0 0	0 0 0 0 0 0 0 0 0 0	17 2 3 1 0 1 0 0 0 0 0 0 0 0	464 68 34 23 16 12 7 7 2 1 0 0
Unknown Totals Status Offenses Informal Adjustment Complaint Substantiated Status Offender Retired / Nolle Prosequi Dismissed Pretrial Diversion Complaint Substantiated Delinquent Case Held Open Complaint Substantiated Dependent/Neglect Other Complaint Substantiated Abused Complaint Substantiated Mentally III Transfer to Adult Court Hearing Charges Cleared by Transfer to Adult Court Special Proceeding	0 271 34 20 15 9 10 5 4 2 1 0 0 0 0	51 4 4 0 0 0 1 0 0 0 0 0 0 0 0 0 0 0 0 0	0 0 0 0 0 0 0 0 0 0 0	94 27 6 7 4 0 0 0 0 0 0 0 0 0 0 0 0	31 1 1 0 3 0 2 1 0 0 0 0 0 0	0 0 0 0 0 0 0 0 0 0 0	17 2 3 1 0 1 0 0 0 0 0 0 0 0 0 0 0 0	464 68 34 23 16 12 7 7 2 1 0 0 0
Unknown Totals Status Offenses Informal Adjustment Complaint Substantiated Status Offender Retired / Nolle Prosequi Dismissed Pretrial Diversion Complaint Substantiated Delinquent Case Held Open Complaint Substantiated Dependent/Neglect Other Complaint Substantiated Abused Complaint Substantiated Mentally III Transfer to Adult Court Hearing Charges Cleared by Transfer to Adult Court	0 271 34 20 15 9 10 5 4 2 1 0 0 0	51 4 4 0 0 0 1 0 0 0 0 0 0 0 0	0 0 0 0 0 0 0 0 0	94 27 6 7 4 0 0 2 0 0 0 0 0	31 1 1 0 3 0 2 1 0 0 0 0 0	0 0 0 0 0 0 0 0 0 0	17 2 3 1 0 1 0 0 0 0 0 0 0 0	464 68 34 23 16 12 7 7 2 1 0 0

	White Male	African American Male	Other Race Male	White Female	African American Female	Other Race Female	Unknown Race or Sex	Total
Dependency/Neglect								
Complaint Substantiated Dependent/Neglect	8	3	2	8	1	4	8	34
Case Held Open	13	5	0	10	3	0	3	34
Dismissed	4	0	0	2	0	0	2	8
Review Concluded	2	0	1	1	0	4	0	8
Special Proceeding	1	1	0	2	1	0	1	6
Complaint Substantiated Delinquent	1	0	0	1	0	0	0	2
Other	1	0	0	0	0	0	1	2
Retired / Nolle Prosequi	0	0	0	0	0	0	0	(
Complaint Substantiated Status Offender	0	0	0	0	0	0	0	(
Complaint Substantiated Abused	0	0	0	0	0	0	0	C
Complaint Substantiated Mentally III	0	0	0	0	0	0	0	(
Informal Adjustment	0	0	0	0	0	0	0	(
Pretrial Diversion	0	0	0	0	0	0	0	C
Transfer to Adult Court Hearing	0	0	0	0	0	0	0	(
Charges Cleared by Transfer to Adult Court	0	0	0	0	0	0	0	(
Unknown	0	0	0	0	0	0	0	(
Totals	30	9	3	24	5	8	15	94
Dismissed	0	0	0	0	0	0	0	
Dismissed Retired / Nolle Prosequi								(
Dismissed Retired / Nolle Prosequi Complaint Substantiated Delinquent	0	0	0	0	0	0	0	(
Dismissed Retired / Nolle Prosequi Complaint Substantiated Delinquent Complaint Substantiated Status Offender	0	0 0	0 0	0 0	0 0	0	0 0	(
Dismissed Retired / Nolle Prosequi Complaint Substantiated Delinquent Complaint Substantiated Status Offender Complaint Substantiated Dependent/Neglect	0 0 0	0 0 0	0 0 0	0 0 0	0 0 0	0 0 0	0 0 0	(
Dismissed Retired / Nolle Prosequi Complaint Substantiated Delinquent Complaint Substantiated Status Offender Complaint Substantiated Dependent/Neglect Complaint Substantiated Abused	0 0 0 0	0 0 0 0	0 0 0 0	0 0 0 0	0 0 0 0	0 0 0 0	0 0 0 0	(
Dismissed Retired / Nolle Prosequi Complaint Substantiated Delinquent Complaint Substantiated Status Offender Complaint Substantiated Dependent/Neglect Complaint Substantiated Abused Complaint Substantiated Mentally III	0 0 0 0	0 0 0 0	0 0 0 0	0 0 0 0	0 0 0 0	0 0 0 0	0 0 0 0	(
Dismissed Retired / Nolle Prosequi Complaint Substantiated Delinquent Complaint Substantiated Status Offender Complaint Substantiated Dependent/Neglect Complaint Substantiated Abused Complaint Substantiated Mentally III Informal Adjustment	0 0 0 0 0	0 0 0 0 0	0 0 0 0 0	0 0 0 0 0	0 0 0 0 0	0 0 0 0 0	0 0 0 0 0	
Dismissed Retired / Nolle Prosequi Complaint Substantiated Delinquent Complaint Substantiated Status Offender Complaint Substantiated Dependent/Neglect Complaint Substantiated Abused Complaint Substantiated Mentally III Informal Adjustment Pretrial Diversion	0 0 0 0 0 0	0 0 0 0 0	0 0 0 0 0	0 0 0 0 0 0	0 0 0 0 0 0	0 0 0 0 0 0	0 0 0 0 0 0	
Dismissed Retired / Nolle Prosequi Complaint Substantiated Delinquent Complaint Substantiated Status Offender Complaint Substantiated Dependent/Neglect Complaint Substantiated Abused Complaint Substantiated Mentally III Informal Adjustment Pretrial Diversion Transfer to Adult Court Hearing	0 0 0 0 0 0	0 0 0 0 0 0 0	0 0 0 0 0 0	0 0 0 0 0 0	0 0 0 0 0 0 0	0 0 0 0 0 0	0 0 0 0 0 0 0	
Dismissed Retired / Nolle Prosequi Complaint Substantiated Delinquent Complaint Substantiated Status Offender Complaint Substantiated Dependent/Neglect Complaint Substantiated Abused Complaint Substantiated Mentally III Informal Adjustment Pretrial Diversion Transfer to Adult Court Hearing Charges Cleared by Transfer to Adult Court	0 0 0 0 0 0 0	0 0 0 0 0 0 0	0 0 0 0 0 0 0	0 0 0 0 0 0 0	0 0 0 0 0 0 0	0 0 0 0 0 0 0	0 0 0 0 0 0 0	
Dismissed Retired / Nolle Prosequi Complaint Substantiated Delinquent Complaint Substantiated Status Offender Complaint Substantiated Dependent/Neglect Complaint Substantiated Abused Complaint Substantiated Mentally III Informal Adjustment Pretrial Diversion Transfer to Adult Court Hearing Charges Cleared by Transfer to Adult Court Special Proceeding	0 0 0 0 0 0 0 0	0 0 0 0 0 0 0 0	0 0 0 0 0 0 0 0	0 0 0 0 0 0 0 0	0 0 0 0 0 0 0 0	0 0 0 0 0 0 0 0	0 0 0 0 0 0 0	
Dismissed Retired / Nolle Prosequi Complaint Substantiated Delinquent Complaint Substantiated Status Offender Complaint Substantiated Dependent/Neglect Complaint Substantiated Abused Complaint Substantiated Mentally III Informal Adjustment Pretrial Diversion Transfer to Adult Court Hearing Charges Cleared by Transfer to Adult Court Special Proceeding Review Concluded	0 0 0 0 0 0 0 0	0 0 0 0 0 0 0 0	0 0 0 0 0 0 0 0 0	0 0 0 0 0 0 0 0 0	0 0 0 0 0 0 0 0	0 0 0 0 0 0 0 0 0	0 0 0 0 0 0 0 0	
Other Violation Proceedings Dismissed Retired / Nolle Prosequi Complaint Substantiated Delinquent Complaint Substantiated Status Offender Complaint Substantiated Dependent/Neglect Complaint Substantiated Abused Complaint Substantiated Mentally III Informal Adjustment Pretrial Diversion Transfer to Adult Court Hearing Charges Cleared by Transfer to Adult Court Special Proceeding Review Concluded Case Held Open Unknown	0 0 0 0 0 0 0 0 0	0 0 0 0 0 0 0 0 0	0 0 0 0 0 0 0 0 0	0 0 0 0 0 0 0 0 0	0 0 0 0 0 0 0 0 0	0 0 0 0 0 0 0 0 0	0 0 0 0 0 0 0 0 0	
Dismissed Retired / Nolle Prosequi Complaint Substantiated Delinquent Complaint Substantiated Status Offender Complaint Substantiated Dependent/Neglect Complaint Substantiated Abused Complaint Substantiated Mentally III Informal Adjustment Pretrial Diversion Transfer to Adult Court Hearing Charges Cleared by Transfer to Adult Court Special Proceeding Review Concluded Case Held Open	0 0 0 0 0 0 0 0 0 0	0 0 0 0 0 0 0 0 0	0 0 0 0 0 0 0 0 0	0 0 0 0 0 0 0 0 0 0	0 0 0 0 0 0 0 0 0 0	0 0 0 0 0 0 0 0 0	0 0 0 0 0 0 0 0 0	

	White Male	African American Male	Other Race Male	White Female	African American Female	Other Race Female	Unknown Race or Sex	Total
<u>Parentage</u>								
Case Held Open	85	90	0	18	6	0	100	299
Special Proceeding	78	58	0	17	9	0	68	230
Dismissed	28	18	0	23	16	0	58	143
Review Concluded	29	34	2	8	1	0	35	109
Retired / Nolle Prosequi	2	2	0	0	0	0	0	4
Other	2	0	0	0	0	0	0	2
Complaint Substantiated Delinquent	0	0	0	0	0	0	0	0
Complaint Substantiated Status Offender	0	0	0	0	0	0	0	0
Complaint Substantiated Dependent/Neglect	0	0	0	0	0	0	0	0
Complaint Substantiated Abused	0	0	0	0	0	0	0	0
Complaint Substantiated Mentally III	0	0	0	0	0	0	0	0
Informal Adjustment	0	0	0	0	0	0	0	0
Pretrial Diversion	0	0	0	0	0	0	0	0
Transfer to Adult Court Hearing	0	0	0	0	0	0	0	0
Charges Cleared by Transfer to Adult Court	0	0	0	0	0	0	0	0
				_			_	_
Unknown	0	0	0	0	0	0	0	U
Totals	0 224	0 202	0 2	66 66	3 2	0	2 61	787
					-			787
Totals Special Proceedings Review Concluded	224 182	202 37	2	66 75	32 28	0	261	787
Totals Special Proceedings Review Concluded Informal Adjustment	224 182 11	202 37 2	2 1 0	75 8 3 1	28 0	0 1 0	261 22 1	787 346 22
Totals Special Proceedings Review Concluded Informal Adjustment Case Held Open	182 11 8	37 2 0	1 0 0	75 8 3	28 0 0	1 0 0	22 1 0	787 346 22 11 7
Totals Special Proceedings Review Concluded Informal Adjustment Case Held Open Retired / Nolle Prosequi	182 11 8 3	37 2 0 1	1 0 0	75 8 3 1	28 0 0	1 0 0 0	22 1 0 2	787 346 22 11 7
Special Proceedings Review Concluded Informal Adjustment Case Held Open Retired / Nolle Prosequi Special Proceeding	182 11 8 3 0	37 2 0 1 2	1 0 0 0	75 8 3 1 5	28 0 0 0	1 0 0 0 0	22 1 0 2 0	787 346 22 11 7 7
Special Proceedings Review Concluded Informal Adjustment Case Held Open Retired / Nolle Prosequi Special Proceeding Other	182 11 8 3 0 3	37 2 0 1 2 0	1 0 0 0 0	75 8 3 1 5	28 0 0 0 0	1 0 0 0 0 0	22 1 0 2 0 0	787 346 22 11 7 7 5
Special Proceedings Review Concluded Informal Adjustment Case Held Open Retired / Nolle Prosequi Special Proceeding Other Dismissed	182 11 8 3 0 3 1	37 2 0 1 2 0 1	1 0 0 0 0 0	75 8 3 1 5 2 0 1	28 0 0 0 0 0	0 1 0 0 0 0 0 0 0	22 1 0 2 0 0	787 346 22 11 7 7 5 3 3
Special Proceedings Review Concluded Informal Adjustment Case Held Open Retired / Nolle Prosequi Special Proceeding Other Dismissed Complaint Substantiated Dependent/Neglect Complaint Substantiated Delinquent Complaint Substantiated Status Offender	182 11 8 3 0 3 1	37 2 0 1 2 0 1 1	1 0 0 0 0 0 0	75 8 3 1 5 2 0	28 0 0 0 0 0 1	0 1 0 0 0 0 0 0	22 1 0 2 0 0 0 0	787 346 22 11 7 7 5 3 3
Special Proceedings Review Concluded Informal Adjustment Case Held Open Retired / Nolle Prosequi Special Proceeding Other Dismissed Complaint Substantiated Dependent/Neglect Complaint Substantiated Delinquent	182 11 8 3 0 3 1 1	37 2 0 1 2 0 1 1 1 0	1 0 0 0 0 0 0 0	75 8 3 1 5 2 0 1	28 0 0 0 0 0 1 0	0 1 0 0 0 0 0 0 0	22 1 0 2 0 0 0 0	787 346 22 11 7 7 5 3 3
Special Proceedings Review Concluded Informal Adjustment Case Held Open Retired / Nolle Prosequi Special Proceeding Other Dismissed Complaint Substantiated Dependent/Neglect Complaint Substantiated Delinquent Complaint Substantiated Status Offender	182 11 8 3 0 3 1 1 1 0 0	37 2 0 1 2 0 1 1 0 0	1 0 0 0 0 0 0 0 0 0	75 8 3 1 5 2 0 1 0 0	28 0 0 0 0 0 1 0 0	0 0 0 0 0 0 0 0 0 0 0	22 1 0 2 0 0 0 0 0	787 346 22 11 7 7 5 3 3 0
Special Proceedings Review Concluded Informal Adjustment Case Held Open Retired / Nolle Prosequi Special Proceeding Other Dismissed Complaint Substantiated Dependent/Neglect Complaint Substantiated Delinquent Complaint Substantiated Status Offender Complaint Substantiated Abused	182 11 8 3 0 3 1 1 0 0	37 2 0 1 2 0 1 1 0 0 0	1 0 0 0 0 0 0 0 0	75 8 3 1 5 2 0 1 0 0	28 0 0 0 0 0 1 0 0 0	0 0 0 0 0 0 0 0 0 0	22 1 0 2 0 0 0 0 0 0	787 346 22 11 7 7 5 3 3 0 0
Special Proceedings Review Concluded Informal Adjustment Case Held Open Retired / Nolle Prosequi Special Proceeding Other Dismissed Complaint Substantiated Dependent/Neglect Complaint Substantiated Delinquent Complaint Substantiated Status Offender Complaint Substantiated Abused Complaint Substantiated Mentally III Pretrial Diversion Transfer to Adult Court Hearing	182 11 8 3 0 3 1 1 1 0 0	37 2 0 1 2 0 1 1 1 0 0 0 0 0	1 0 0 0 0 0 0 0 0 0 0 0	66 75 8 3 1 5 2 0 1 0 0 0 0 0 0 0	28 0 0 0 0 0 1 0 0 0 0	0 0 1 0 0 0 0 0 0 0 0 0 0 0 0	22 1 0 2 0 0 0 0 0 0	787 346 22 11 7 7 5 3 0 0 0
Special Proceedings Review Concluded Informal Adjustment Case Held Open Retired / Nolle Prosequi Special Proceeding Other Dismissed Complaint Substantiated Dependent/Neglect Complaint Substantiated Delinquent Complaint Substantiated Status Offender Complaint Substantiated Abused Complaint Substantiated Mentally III Pretrial Diversion Transfer to Adult Court Hearing Charges Cleared by Transfer to Adult Court	182 11 8 3 0 3 1 1 0 0 0 0 0	37 2 0 1 2 0 1 1 0 0 0 0 0 0 0	1 0 0 0 0 0 0 0 0 0 0 0	75 8 3 1 5 2 0 1 0 0 0 0	28 0 0 0 0 0 1 0 0 0 0 0 0	0 0 1 0 0 0 0 0 0 0 0 0 0 0 0 0	22 1 0 2 0 0 0 0 0 0 0 0 0 0	787 346 22 11 7 7 5 3 0 0 0 0 0 0 0 0
Special Proceedings Review Concluded Informal Adjustment Case Held Open Retired / Nolle Prosequi Special Proceeding Other Dismissed Complaint Substantiated Dependent/Neglect Complaint Substantiated Delinquent Complaint Substantiated Status Offender Complaint Substantiated Abused Complaint Substantiated Mentally III Pretrial Diversion Transfer to Adult Court Hearing	182 11 8 3 0 3 1 1 1 0 0 0 0	37 2 0 1 2 0 1 1 1 0 0 0 0 0	1 0 0 0 0 0 0 0 0 0 0 0	66 75 8 3 1 5 2 0 1 0 0 0 0 0 0 0	28 0 0 0 0 0 1 0 0 0 0 0 0	0 0 1 0 0 0 0 0 0 0 0 0 0 0 0	22 1 0 2 0 0 0 0 0 0 0 0	346 22 11 7 7 5 3 3 0 0 0

	White Male	African American Male	Other Race Male	White Female	African American Female	Other Race Female	Unknown Race or Sex	Total
<u>Other</u>								
Special Proceeding	4	1	0	3	0	0	5	13
Informal Adjustment	0	0	0	2	7	0	0	9
Review Concluded	4	0	0	1	3	0	0	8
Case Held Open	6	0	0	2	0	0	0	8
Complaint Substantiated Delinquent	5	0	0	1	0	0	0	6
Pretrial Diversion	2	0	0	1	0	0	0	3
Other	0	0	0	1	1	0	1	3
Retired / Nolle Prosequi	2	0	0	0	0	0	0	2
Dismissed	1	0	0	0	0	0	0	1
Complaint Substantiated Status Offender	0	0	0	0	0	0	0	0
Complaint Substantiated Dependent/Neglect	0	0	0	0	0	0	0	0
Complaint Substantiated Abused	0	0	0	0	0	0	0	0
Complaint Substantiated Mentally III	0	0	0	0	0	0	0	0
Transfer to Adult Court Hearing	0	0	0	0	0	0	0	0
Charges Cleared by Transfer to Adult Court	0	0	0	0	0	0	0	0
Unknown	0	0	0	0	0	0	0	0
Totals	24	1	0	11	11	0	6	53
All Action Totals	986	351	6	380	133	9	342	2,207

Children Transferred to Adult Court by Age at Disposition Date, Race and Sex for CY 2008 Total Children = 1,348

	White Male	African American Male	Other Race Male	White Female	African American Female	Other Race Female	Unknown Race or Sex	Total	% of All Children Referred
Age Under 1	0	0	0	0	0	0	0	0	0.00%
Age 1	0	0	0	0	0	0	0	0	0.00%
Age 2	0	0	0	0	0	0	0	0	0.00%
Age 3	0	0	0	0	0	0	0	0	0.00%
Age 4	0	0	0	0	0	0	0	0	0.00%
Age 5	0	0	0	0	0	0	0	0	0.00%
Age 6	0	0	0	0	0	0	0	0	0.00%
Age 7	0	0	0	0	0	0	0	0	0.00%
Age 8	0	0	0	0	0	0	0	0	0.00%
Age 9	0	0	0	0	0	0	0	0	0.00%
Age 10	0	0	0	0	0	0	0	0	0.00%
Age 11	0	0	0	0	0	0	0	0	0.00%
Age 12	0	0	0	0	0	0	0	0	0.00%
Age 13	0	0	0	0	0	0	0	0	0.00%
Age 14	0	0	0	0	0	0	0	0	0.00%
Age 15	0	0	0	0	0	0	0	0	0.00%
Age 16	0	0	0	0	0	0	0	0	0.00%
Age 17	0	0	0	0	0	0	0	0	0.00%
Age 18	0	0	0	0	0	0	0	0	0.00%
Age 19 and Over	0	0	0	0	0	0	0	0	0.00%
Totals	0	0	0	0	0	0	0	0	

Total Children Transferred to Adult Court

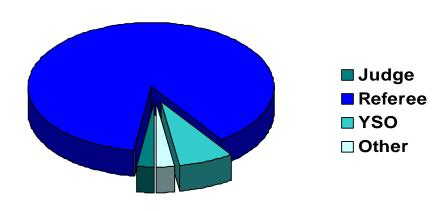
Outcomes by Type Of Disposition, Race and Sex for CY 2008

	White Male	African American Male	Other Race Male	White Female	African American Female	Other Race Female	Unknown Race or Sex	Tota
General Action Codes								
Held Open For Review	127	91	0	34	11	0	87	350
Case Dismissed	92	31	0	43	23	0	62	25
Supervision / Probation to Juvenile Court	134	26	0	34	18	1	13	22
Public Service	113	19	0	26	16	0	10	18
Case Retired or Nolle Prosequi	75	15	0	48	5	0	5	14
Fine	80	12	0	15	2	0	4	11
Released from Probation	61	10	0	22	7	0	5	10
Referred to Defensive Driving School	36	3	0	31	0	0	1	7
No Contact Order	31	12	0	18	5	0	4	7
Restitution	30	6	0	5	7	0	1	4
Referral to Juvenile Court Educ-Based Pgm	26	2	0	7	4	0	6	4
Referred for Alcohol and Drug Counseling	19	0	0	0	3	0	0	2
Warned / Counseled	5	1	0	7	0	0	0	1
House Arrest	6	0	0	3	4	0	0	1
Placement with City/Cnty Agcy/Facility	5	0	0	0	0	0	0	
Referral to Another Entity for Superv/Servc	0	1	0	0	0	0	1	
Referred for Mental Health Counseling	1	0	0	0	0	0	0	
Placement with Relative / Other Individual	0	0	0	1	0	0	0	
Court Defined Curfew	1	0	0	0	0	0	0	
Probation to Parents	0	0	0	0	0	0	0	
Referred to Alternative School	0	0	0	0	0	0	0	
Referred to Private Child Agency	0	0	0	0	0	0	0	
Referred to Alcohol Safety School	0	0	0	0	0	0	0	
Driver's License Held Informally	0	0	0	0	0	0	0	
Voluntary Placement with DMHMR	0	0	0	0	0	0	0	
Private Mental Health Placement	0	0	0	0	0	0	0	
Private MR Placement	0	0	0	0	0	0	0	
Runaway Returned	0	0	0	0	0	0	0	
Injunction Other than No Contact Order	0	0	0	0	0	0	0	
Dismissed from Informal Adjustment	0	0	0	0	0	0	0	
Dismissed from Pretrial Diversion	0	0	0	0	0	0	0	
Totals	842	229	0	294	105	1	199	1.67

Outcomes by Type Of Disposition, Race and Sex for CY 2008

Formal Action Codes DCS Commitment - Custody DCS Probation	White Male	African American Male	Other Race Male	White Female	African American Female	Other Race Female	Unknown Race or Sex	Tota
•								
DCS Probation	17	11	0	6	5	0	0	39
	12	0	0	1	1	0	0	14
DCS Intensive Probation	2	6	0	3	0	0	1	1:
Transfer to Another Juvenile Court for Dispo	3	2	0	2	1	0	3	1.
Other Intensive Probation	2	0	0	0	4	0	0	
Parental Rights Terminated	0	0	0	0	0	0	1	
Transferred to Adult Court	0	0	0	0	0	0	0	
DMHMR Involuntary Commitment	0	0	0	0	0	0	0	
DCS Commitment - Determinate	0	0	0	0	0	0	0	
DCS Commitment - Suspended	0	0	0	0	0	0	0	
Placed Under a Valid Court Order	0	0	0	0	0	0	0	
Supervision by DCS	0	0	0	0	0	0	0	
Parental Rights Not Terminated	0	0	0	0	0	0	0	
Totals	36	19	0	12	11	0	5	8:
Special Proceedings Child Support Granted	<i>4</i> 8	36	0	5	6	0	33	12
	48	36	0	5	6	0	33	12
Court Costs	76	10	0	17	1	0	4	10
Paternity Determined / Child Legitimated	16	11	0	0	1	0	23	5
Child Support Amended	10	17	0	3	1	0	12	4:
Foster Care Continued	10	4	0	3	1	0	0	18
Custody Changed	7	0	0	5	1	1	2	10
Voluntary Acknowledgement of Paternity	4	6	0	0	0	0	1	11
Custody Unchanged	0	0	0	1	0	0	1	1
Visitation Changed	1	0	0	1	0	0	0	
Paternity Not Determ/Child Not Legitimated	0	0	0	0	0	0	1	•
Order of Reference to DCS	0	0	0	0	0	0	0	
Foster Care Terminated	0	0	0	0	0	0	0	(
Visitation Unchanged	0	0	0	0	0	0	0	
Child Support Denied	0	0	0	0	0	0	0	(
Child Support Larminated	0	0	0	0	0	0	0	
Child Support Terminated	0	0	0	0	0	0	0	
Request for Medical Treatment Granted	0	0	0	0	0	0	0	
Request for Medical Treatment Granted Request for Medical Treatment Denied		0	0	0	0	0	0	•
Request for Medical Treatment Granted Request for Medical Treatment Denied Consent to Marry Granted	0		•	_		_		
Request for Medical Treatment Granted Request for Medical Treatment Denied	0 0 172	0 84	0 0	3 5	0 11	1	77	38

Breakdown of Referrals by Court Personnel Executing the Action in CY 2008



	Referrals	% of Referrals
Judge	46	2.08%
Referee	1,945	88.13%
YSO	163	7.39%
Other	53	2.40%
Total	2,207	100.00%