

2008

State of Tennessee

Annual Juvenile Court Statistical Report

Rutherford County Breakdown

TABLE OF CONTENTS

Report Numbers Listed Below are shown at the Bottom of each Report, followed by the Report Page Number

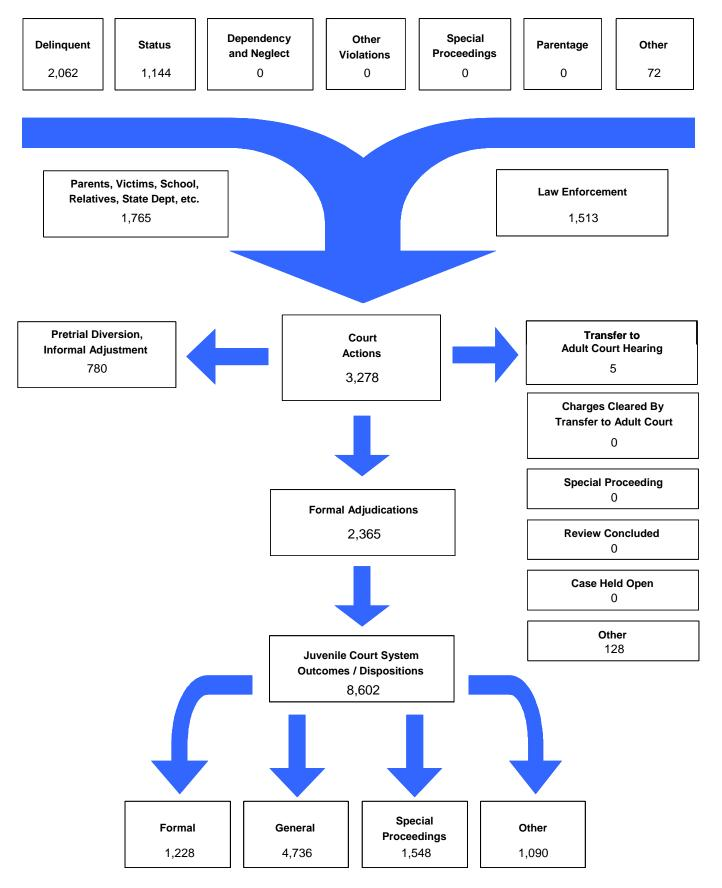
	Number
Juvenile Court Referral Process	
Chart – The Juvenile Court Referral Process	1
Chart – Delinquent, Dependent/Neglect/Abuse, and Status/Unruly Referrals	2
Chart – Referrals by Type of Offense	3
Chart – Referrals for Status/Unruly Offenses	4
Children and Referral Counts by Race and Sex	
Table – Children with Delinquent Referrals by Race and Sex	5
Table – Children with Status/Unruly Referrals by Race and Sex	5
Table – Children with Dependency/Neglect/Abuse Allegations by Race and Sex	5
Table – Referrals Delinquent Referrals by Race and Sex	6
Table – Referrals Status/Unruly Referrals by Race and Sex	6
Table – Referrals Dependency/Neglect/Abuse Allegations by Race and Sex	6
Table/Chart – Referrals by Age Group, Race and Sex	7
Table/Chart - Children Referred by Age, Race and Sex	8
Table/Chart - Children Referred by Race and Sex	9
Table/Chart – Children of Hispanic Origin by Race and Sex	10
Table – Referrals by Type of Offense, Age Group, Race and Sex	11
Living Arrangement of the Child at Time of Referral	
Table/Chart – Living Arrangement at Time of Referral by Race and Sex	12
School Status of Individual Children at Time of Referral to Juvenile Court	
Table – Last Grade Completed by Children by Race and Sex	13
Table – Children Enrolled in School	13
Table – Children Enrolled in Special Education	13
Referral Information by Race, Sex and Class of Referral/Offense	
Table/Chart – Class of Referrals by Race and Sex	14
Table - Referrals by Class and Type of Offense by Race and Sex	15
Referral Reasons by Type, Race and Sex	
Table – Referral Reasons by Type of Offense, Race and Sex	16
Table – Top 4 Referral Reasons by Sex and Race	17
Table – Top 4 Referral Reasons by Sex, Race and Type of Offense	18
Source of Referrals to the Juvenile Court	
Table – Source of Referrals by Race and Sex	19
Table – Six Most Frequent Referral Reasons by Source, Race and Sex	20
Table – Source of Referrals by Type of Offense, Race and Sex	21
Children Referred with Weapons Charges	
Table/Chart - Children Referred for Unlawful Carrying/Possession of a Weapon by Age, Race and Sex	22
Table/Chart – Children Referred for Carrying Weapons on School Property	23
ntake Actions at Referral	
Table/Chart – Intake Actions at Referral by Race and Sex	24
Table/Chart – Intake Actions of Referrals by Class of Offense, Race and Sex	25

TABLE OF CONTENTS

Report Numbers Listed Below are shown at the Bottom of each Report, followed by the Report Page Number

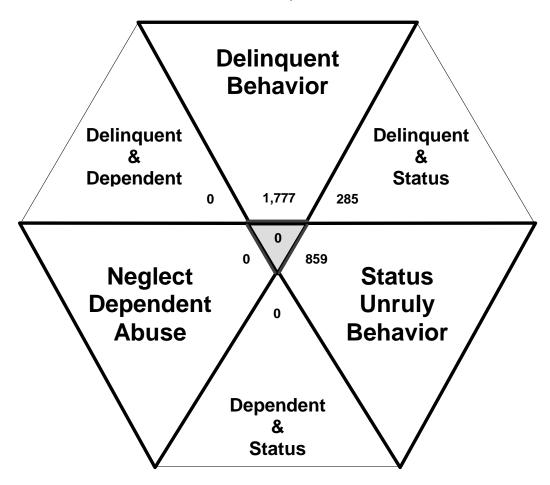
	Report Number
Detention Statistics at Referral	
Table – Detention Statistics at Referral by Individual Child by Race and Sex	26
Table – Detention Statistics at Referral by Individual Case	26
Table – Placement After Secure Detention Hearing by Individual Child by Race and Sex	27
Table – Placement After Secure Detention Hearing by Individual Case	27
Dispositional Procedures	
Table – Procedures used to Dispose or Adjust All Referrals	28
Table – Referrals Disposed by Formal Adjudicatory Proceedings	28
Table – Referrals Disposed by Other Actions	28
Formal and Informal Actions	
Table/Chart – Formal and Informal Actions by Race and Sex	29
Table – Formal and Informal Actions by Type of Offense, Race and Sex	30
Table – Formal and Informal Actions by Class of Referral, Race and Sex	31
Children Transferred to Adult Court	
Table/Chart - Children Transferred to Adult Court by Age, Race and Sex	32
Outcomes by Type of Disposition	
Table – Outcomes by Type of Disposition, Race and Sex	33
Juvenile Court Referrals Disposed County-Wide Based on Number of Referrals	
Table/Chart – Breakdown of Referrals by Court Personnel Executing the Action	34

The Juvenile Court Referral Process for CY 2008



Delinquent, Dependent/Neglect/Abuse, and Status/Unruly Referrals for CY 2008

Total = 2,921



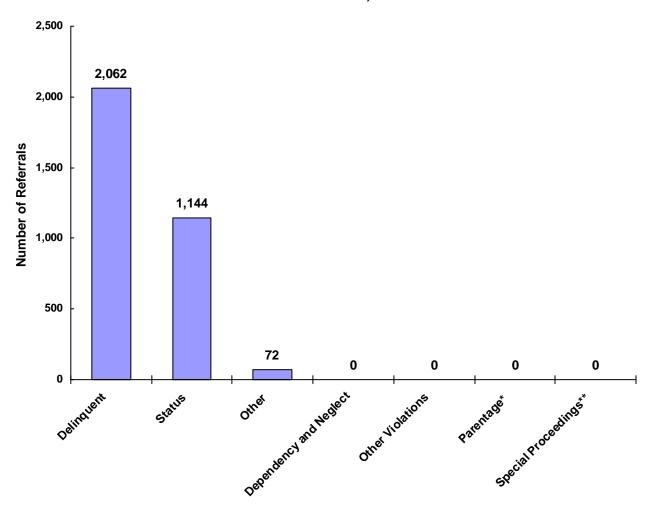
The remaining referrals are for: Custody, Visitation, Paternity/Legitimation, Child Support, Special Procedures and Other Referrals Each child may be counted in more than one category

Total number of individual children for ALL referrals disposed by juvenile courts during CY 2008 equals 1,847

Children can have referrals in multiple categories. The drawing above shows that in the year 2008 there were 1,777 referrals to Rutherford County Juvenile Court for children with only delinquent offenses, 859 for those with only status/unruly behavior, and 0 for children with neglect, dependent or abuse referrals during the calendar year. There were 285 referrals for children that had a delinquent AND a status/unruly referral. There were 0 referrals for children with both delinquent behavior AND a neglect, dependent or abuse allegation. There were 0 referrals for children that had both a status/unruly referral AND a neglect, dependent or abuse allegation. Also, there were 0 referrals for children that had a delinquent referral, a status/unruly referral AND a neglect, dependent or abuse allegation.

Referrals by Type of Offense in CY 2008





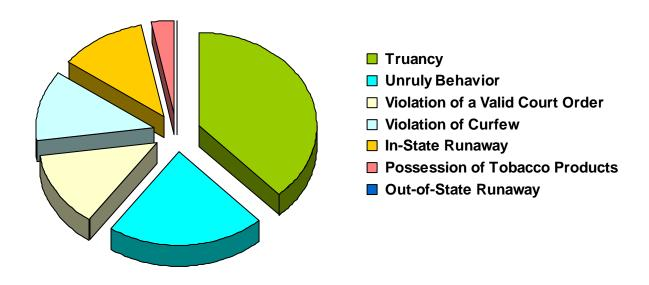
^{*} Parentage includes: Custody, Visitation, Paternity/Legitimation and Child Support

Information from the Juvenile Court represents a total of 1,847 children and 2,581 cases that were reported to the TCJFCJ.

A Status offense is an offense committed by a child that if committed by an adult, would not be considered an offense or unlawful act. An example of this is smoking when not legally an adult.

^{**}Special Proceedings include: Judicial Review, Administrative Review, Foster Care Review, Request for Medical Treatment and Consent to Marry

Referrals for Status/Unruly Offenses in CY 2008 Total Status/Unruly Referrals = 1,144



Referral Reason	Count	Percent
Truancy	434	37.94%
Unruly Behavior	248	21.68%
Violation of a Valid Court Order	151	13.20%
Violation of Curfew	140	12.24%
In-State Runaway	135	11.80%
Possession of Tobacco Products	35	3.06%
Out-of-State Runaway	1	0.09%
Total	1,144	

Children* with Delinquent Referrals by Race and Sex for CY 2008

	White	African American	Native American	Asian	Mixed Race	Unknown Race	Total
Male	547	236	0	14	7	38	842
Female	263	88	0	3	3	36	393
Unknown Sex	1	0	0	0	0	2	3
Totals	811	324	0	17	10	76	1,238

Children* with Status/Unruly Referrals by Race and Sex for CY 2008

	White	African American	Native American	Asian	Mixed Race	Unknown Race	Total
Male	370	95	0	12	1	51	529
Female	232	57	0	10	4	37	340
Unknown Sex	2	0	0	0	0	8	10
Totals	604	152	0	22	5	96	879

Children* with Dependency/Neglect/Abuse Allegations by Race and Sex for CY 2008

	White	African American	Native American	Asian	Mixed Race	Unknown	Total
	wnite	American	American	ASian	Race	Race	Total
Male	0	0	0	0	0	0	
Female	0	0	0	0	0	0	
Unknown Sex	0	0	0	0	0	0	
Totals	0	0	0	0	0	0	

^{*} A child may be counted in more than one category

Delinquent Referrals by Race and Sex for CY 2008

	White	African American	Native American	Asian	Mixed Race	Unknown Race	Total
Male	1,013	454	0	19	9	53	1,548
Female	347	114	0	3	4	42	510
Unknown Sex	2	0	0	0	0	2	4
Totals	1,362	568	0	22	13	97	2,062

Status/Unruly Referrals by Race and Sex for CY 2008

	White	African American	Native American	Asian	Mixed Race	Unknown Race	Total
Male	485	127	0	24	1	58	695
Female	296	74	0	16	9	41	436
Unknown Sex	4	0	0	0	0	9	13
Totals	785	201	0	40	10	108	1,144

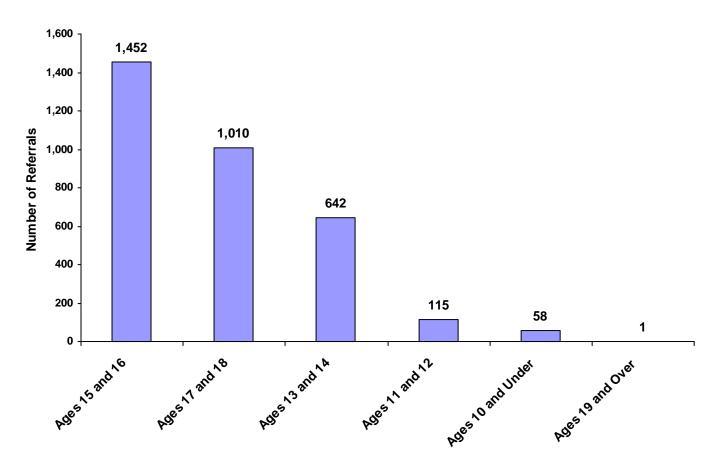
Dependency/Neglect/Abuse Allegations by Race and Sex for CY 2008

		African	Native		Mixed	Unknown	
	White	American	American	Asian	Race	Race	Total
Male	0	0	0	0	0	0	0
Female	0	0	0	0	0	0	0
Unknown Sex	0	0	0	0	0	0	0
Totals	0	0	0	0	0	0	0

Referrals by Age Group, Race and Sex for CY 2008

	White Male	African American Male	Other Race Male	White Female	African American Female	Other Race Female	Unknown Race or Sex	Total	% of Total Referrals
Birth through Age 10	22	5	0	17	3	1	10	58	1.77%
Ages 11 and 12	55	12	2	21	7	1	17	115	3.51%
Ages 13 and 14	259	130	16	129	47	11	50	642	19.59%
Ages 15 and 16	637	291	26	310	92	12	84	1,452	44.30%
Ages 17 and 18	562	161	11	175	41	7	53	1,010	30.81%
Ages 19 and Over	0	0	0	1	0	0	0	1	0.03%
All Age Group Totals	1,535	599	55	653	190	32	214	3,278	

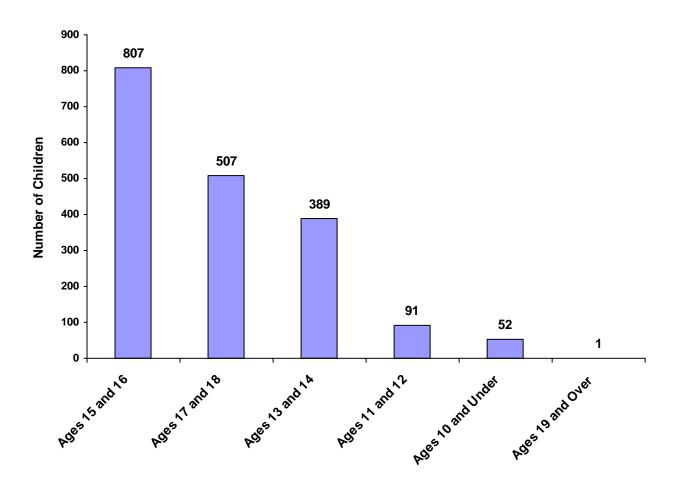
Total Referrals by Age Group



Children Referred by Age Group, Race and Sex for CY 2008

	White Male	African American Male	Other Race Male	White Female	African American Female	Other Race Female	Unknown Race or Sex	Total	% of All Children Referred
Ages 10 and Under	19	4	0	15	3	1	10	52	2.82%
Ages 11 through 12	40	9	2	17	6	1	16	91	4.93%
Ages 13 through 14	153	63	7	87	35	5	39	389	21.06%
Ages 15 through 16	316	148	13	190	67	8	65	807	43.69%
Ages 17 through 18	247	71	8	116	26	4	35	507	27.45%
Ages 19 and Over	0	0	0	1	0	0	0	1	0.05%
Total	775	295	30	426	137	19	165	1,847	

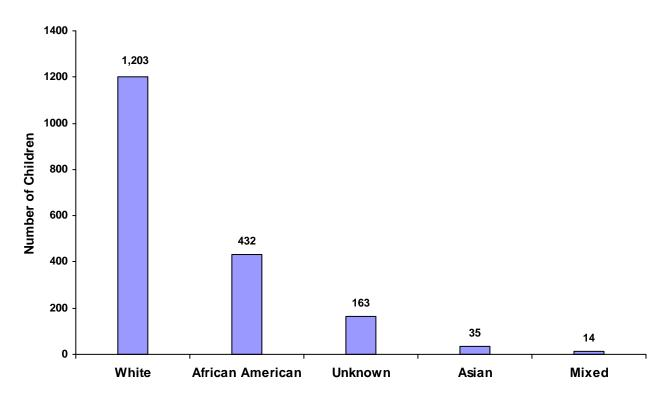
Total Children by Age Group



Children Referred by Race and Sex for CY 2008

Race		Male	Female	Unknown	Total
White		775	426	2	1,203
African American		295	137	0	432
Native American		0	0	0	0
Asian		22	13	0	35
Mixed		8	6	0	14
Unknown		85	68	10	163
	Total	1,185	650	12	1,847

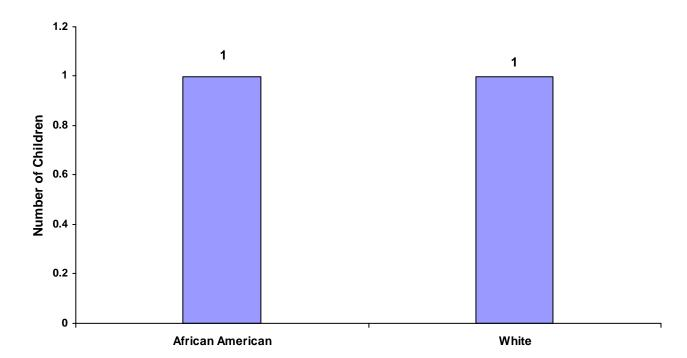
Total Children by Race



Children of Hispanic Origin by Race and Sex for CY 2008

Race	Male	Female	Unknown	Total
White	0	1	0	1
African American	1	0	0	1
Native American	0	0	0	0
Asian	0	0	0	0
Mixed	0	0	0	0
Unknown	0	0	0	0
Total	1	1	0	2

Total Children of Hispanic Origin by Race



Referrals by Type of Offense, Age Group, Race and Sex for CY 2008

		White Male	African American Male	Other Race Male	White Female	African American Female	Other Race Female	Unknown Race or Sex	Tota
Delinquent									
Ages 10 and Under		12	4	0	2	0	0	2	20
Ages 11 through 12		36	11	2	9	5	0	7	7
Ages 13 through 14		168	96	7	72	33	3	20	39
Ages 15 through 16		415	229	12	163	48	1	38	90
Ages 17 through 18		382	114	7	101	28	3	32	66
Ages 19 and Over		0	0	0	0	0	0	0	
	Total	1,013	454	28	347	114	7	99	2,06
Status									
Ages 10 and Under		10	1	0	15	3	1	8	3
Ages 11 through 12		19	0	0	12	2	1	10	4
Ages 13 through 14		90	29	8	54	14	8	29	23
Ages 15 through 16		204	58	13	143	43	11	44	51
Ages 17 through 18		162	39	4	71	12	4	21	31
Ages 19 and Over		0	0	0	1	0	0	0	
	Total	485	127	25	296	74	25	112	1,14
Dependency and Negle	ect								
Ages 10 and Under		0	0	0	0	0	0	0	
Ages 11 through 12		0	0	0	0	0	0	0	
Ages 13 through 14		0	0	0	0	0	0	0	
Ages 15 through 16		0	0	0	0	0	0	0	
Ages 17 through 18		0	0	0	0	0	0	0	
Ages 19 and Over		0	0	0	0	0	0	0	
	Total	0	0	0	0	0	0	0	
Other Violations									
Ages 10 and Under		0	0	0	0	0	0	0	
Ages 11 through 12		0	0	0	0	0	0	0	
Ages 13 through 14		0	0	0	0	0	0	0	
Ages 15 through 16		0	0	0	0	0	0	0	
Ages 17 through 18		0	0	0	0	0	0	0	
Ages 19 and Over		0	0	0	0	0	0	0	

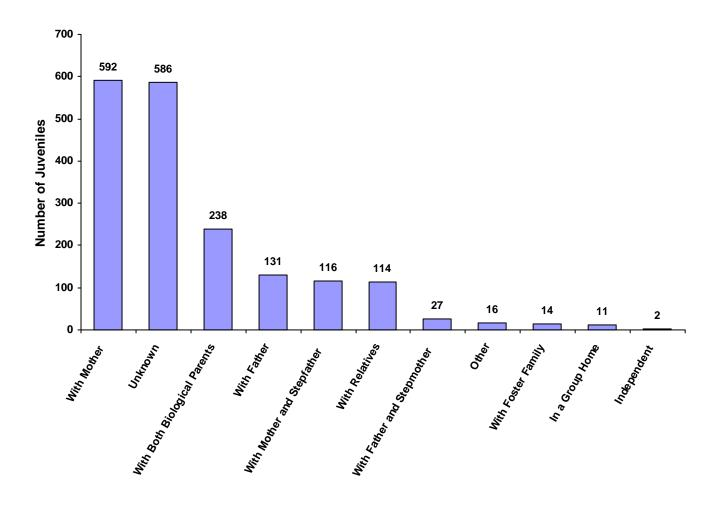
Referrals by Type of Offense, Age Group, Race and Sex for CY 2008

			. •						
		White Male	African American Male	Other Race Male	White Female	African American Female	Other Race Female	Unknown Race or Sex	Total
Special Proceeding	s								
Ages 10 and Under		0	0	0	0	0	0	0	0
Ages 11 through 12		0	0	0	0	0	0	0	0
Ages 13 through 14		0	0	0	0	0	0	0	0
Ages 15 through 16		0	0	0	0	0	0	0	0
Ages 17 through 18		0	0	0	0	0	0	0	0
Ages 19 and Over		0	0	0	0	0	0	0	0
	Total	0	0	0	0	0	0	0	0
Other									
Ages 10 and Under		0	0	0	0	0	0	0	0
Ages 11 through 12		0	1	0	0	0	0	0	1
Ages 13 through 14		1	5	1	3	0	0	1	11
Ages 15 through 16		18	4	1	4	1	0	2	30
Ages 17 through 18		18	8	0	3	1	0	0	30
Ages 19 and Over		0	0	0	0	0	0	0	0
	Total	37	18	2	10	2	0	3	72
	Grand Total	1,535	599	55	653	190	32	214	3,278

Living Arrangement of Juveniles by Race and Sex for CY 2008

	White Male	African American Male	Other Race Male	White Female	African American Female	Other Race Female	Unknown Race or Sex	Total	% of All Children Referred
		IVIAIC	IVIAIC	· omaio	Гентале	Гентале	Jex		Kelelleu
With Both Biological Parents	105	26	7	50	7	6	37	238	12.89%
With Father and Stepmother	15	4	0	5	1	1	1	27	1.46%
With Mother and Stepfather	53	18	3	26	10	1	5	116	6.28%
With Mother	241	128	9	132	47	3	32	592	32.05%
With Father	60	7	1	45	4	3	11	131	7.09%
With Relatives	55	27	3	20	6	1	2	114	6.17%
With Adoptive Parents	0	0	0	0	0	0	0	0	0.00%
With Foster Family	3	3	0	6	1	1	0	14	0.76%
In a Group Home	1	6	0	3	1	0	0	11	0.60%
In a Residential Center	0	0	0	0	0	0	0	0	0.00%
In an Institution	0	0	0	0	0	0	0	0	0.00%
Independent	1	1	0	0	0	0	0	2	0.11%
Unknown	235	71	7	137	57	3	76	586	31.73%
Other	6	4	0	2	3	0	1	16	0.87%
Totals	775	295	30	426	137	19	165	1,847	

Living Arrangement of Juveniles



Last Grade Completed by Children by Race and Sex for CY 2008

	White Male	African American Male	Other Race Male	White Female	African American Female	Other Race Female	Unknown Race or Sex	Total	% of All Children Referred
Too Young for School	0	0	0	0	0	0	0	0	0.00%
Preschool	0	0	0	0	0	0	0	0	0.00%
Kindergarten	0	0	0	0	0	0	0	0	0.00%
1st Grade	1	0	0	0	0	0	0	1	0.05%
2nd Grade	1	0	0	1	0	0	0	2	0.11%
3rd Grade	1	1	0	0	0	0	0	2	0.11%
4th Grade	5	1	0	2	0	0	0	8	0.43%
5th Grade	10	2	1	4	1	1	4	23	1.25%
6th Grade	21	18	2	11	2	1	8	63	3.41%
7th Grade	57	24	6	18	4	2	8	119	6.44%
8th Grade	101	46	2	54	14	4	15	236	12.78%
9th Grade	101	42	4	35	9	4	15	210	11.37%
10th Grade	80	47	5	32	13	3	12	192	10.40%
11th Grade	42	14	4	24	9	0	6	99	5.36%
12th Grade	6	4	0	4	1	0	0	15	0.81%
Non-Graded Special Ed	0	0	0	0	0	0	0	0	0.00%
GED	0	0	0	0	0	0	0	0	0.00%
Graduated	0	0	0	0	0	0	0	0	0.00%
Never Attended School	0	0	1	0	0	0	0	1	0.05%
Unknown	349	96	5	241	84	4	97	876	47.43%
Other	0	0	0	0	0	0	0	0	0.00%
Totals	775	295	30	426	137	19	165	1,847	

Children Enrolled in School

	Children	% of All Children
Enrolled	1,476	79.91%
Not Enrolled	117	6.33%
Unknown	254	13.75%

1,847

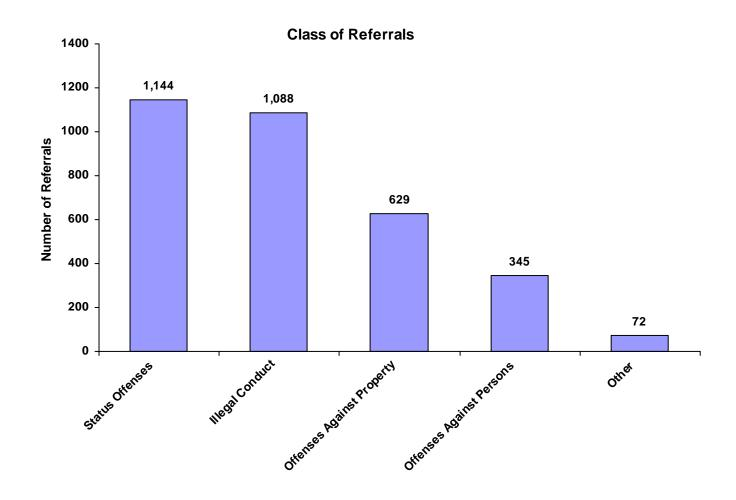
Children Enrolled in Special Education

	Children	% of All Children
Enrolled	0	0.00%
Not Enrolled	1,847	100.00%
Unknown	0	0.00%

1,847

Class of Referrals by Race and Sex for CY 2008

	White Male	African American Male	Other Race Male	White Female	African American Female	Other Race Female	Unknown Race or Sex	Total	% of Total Referrals
Offenses Against Persons	156	98	9	52	19	3	8	345	10.52%
Offenses Against Property	303	112	6	133	41	2	32	629	19.19%
Illegal Conduct	554	244	13	162	54	2	59	1,088	33.19%
Status Offenses	485	127	25	296	74	25	112	1,144	34.90%
Dependency/Neglect	0	0	0	0	0	0	0	0	0.00%
Other Violation Proceedings	0	0	0	0	0	0	0	0	0.00%
Parentage	0	0	0	0	0	0	0	0	0.00%
Special Proceedings	0	0	0	0	0	0	0	0	0.00%
Other	37	18	2	10	2	0	3	72	2.20%
Totals	1,535	599	55	653	190	32	214	3,278	



Referrals by Class and Type Of Offense by Race and Sex for CY 2008

	White Male	African American Male	Other Race Male	White Female	African American Female	Other Race Female	Unknown Race or Sex	Total
Offenses Against Persons								
Assault	94	68	7	45	16	3	7	240
Aggravated Assault	23	11	1	2	2	0	0	39
Reckless Endangerment	16	10	0	3	1	0	1	31
Other Sexual Offenses	8	2	0	1	0	0	0	11
Robbery	6	0	1	0	0	0	0	7
Rape of a Child	5	0	0	1	0	0	0	6
Aggravated Robbery	1	2	0	0	0	0	0	3
Rape	1	2	0	0	0	0	0	3
Aggravated Kidnapping	0	2	0	0	0	0	0	2
Aggravated Rape	1	0	0	0	0	0	0	1
Aggravated Sexual Battery	1	0	0	0	0	0	0	1
Vehicular Homicide	0	1	0	0	0	0	0	1
Criminal Homicide	0	0	0	0	0	0	0	0
1st Degree Murder	0	0	0	0	0	0	0	0
2nd Degree Murder	0	0	0	0	0	0	0	0
Aggravated Vehicular Homicide	0	0	0	0	0	0	0	0
Esp. Aggravated Robbery	0	0	0	0	0	0	0	0
Esp. Aggravated Kidnapping	0	0	0	0	0	0	0	0
Aggravated Child Abuse / Neglect	0	0	0	0	0	0	0	0
Voluntary Manslaughter	0	0	0	0	0	0	0	0
Sexual Abuse of a Child	0	0	0	0	0	0	0	0
Criminally Negligent Homicide	0	0	0	0	0	0	0	0
Attempted Crime Against a Person	0	0	0	0	0	0	0	0
Totals	156	98	9	52	19	3	8	345
Offenses Against Property								
Theft of Property	148	60	4	110	35	2	21	380
Vandalism	74	26	1	10	3	0	9	123
Aggravated Burglary	30	22	0	3	0	0	0	55
Burglary	34	3	0	0	0	0	1	38
Unauthorized Use of a Vehicle	7	0	0	7	2	0	0	16
Arson	5	1	0	0	0	0	0	6
Forgery	2	0	1	1	1	0	0	5
Illegal Poss/Use of Credit/Debit Cards	3	0	0	2	0	0	0	5
Worthless Checks	0	0	0	0	0	0	1	1
Aggravated Arson	0	0	0	0	0	0	0	0
Cruelty to Animals	0	0	0	0	0	0	0	0
Totals	303	112	6	133	41	2	32	629

Referrals by Class and Type Of Offense by Race and Sex for CY 2008

	White Male	African American Male	Other Race Male	White Female	African American Female	Other Race Female	Unknown Race or Sex	Total
Illegal Conduct								
Disorderly Conduct	50	65	3	28	38	2	14	200
Possession of Controlled Substances	118	29	1	24	1	0	19	192
Violation of Probation	56	56	3	14	5	0	0	134
Traffic	70	13	4	19	3	0	3	112
Possession/Consumption of Alcohol	52	7	0	36	0	0	8	103
Other Drug Offenses	51	4	0	7	0	0	7	69
Resist Stop/Frisk/Halt/Arrest/Search	25	19	0	6	1	0	2	53
Sale of Controlled Substances	34	5	0	9	3	0	1	52
Evading Arrest	22	15	1	2	0	0	0	40
Criminal Trespass	18	15	0	2	0	0	3	38
Unlawful Carrying / Poss of a Weapon	18	9	0	1	0	0	0	28
Public Intoxication	15	0	0	6	1	0	1	23
Carrying Weapons on School Property	7	4	1	3	1	0	1	17
Driving Under Influence (DUI)	10	0	0	1	0	0	0	11
Harassment	5	1	0	3	1	0	0	10
Filing a False Police Report	1	1	0	1	0	0	0	3
Criminal Attempt	2	0	0	0	0	0	0	2
Local Ordinances	0	1	0	0	0	0	0	1
Escape	0	0	0	0	0	0	0	0
Aggravated Criminal Trespass	0	0	0	0	0	0	0	0
Failure to Appear	0	0	0	0	0	0	0	0
Criminal Impersonation	0	0	0	0	0	0	0	0
Gambling	0	0	0	0	0	0	0	0
Violation of Wildlife Regulations	0	0	0	0	0	0	0	0
Contempt of Court	0	0	0	0	0	0	0	0
Violation of Aftercare	0	0	0	0	0	0	0	0
Totals	554	244	13	162	54	2	59	1,088
Status Officers								
Status Offenses Truesey	181	34	10	114	19	0	67	424
Truancy	_		10		-	9	-	434
Unruly Behavior	103	33	1	55 35	24	7	25	248
Violation of a Valid Court Order Violation of Curfew	70 65	17 21	5	35 35	14 4	4	6	151 140
	65 46		6			1	8	
In-State Runaway	46	19	3	45	13	4	5	135
Possession of Tobacco Products	20	3	0	11	0	0	1	35
Out-of-State Runaway Totals	0 485	0 127	0 25	296	7 4	0 25	0 112	1,144
	+03	121	23	230	/	23	112	1,144
Dependency/Neglect							_	
Sexually Abused Child	0	0	0	0	0	0	0	0
Physically Abused Child	0	0	0	0	0	0	0	0
Dependency / Neglect	0	0	0	0	0	0	0	0
Termination of Parental Rights	0	0	0	0	0	0	0	0
Totals	0	0	0	0	0	0	0	0

Referrals by Class and Type Of Offense by Race and Sex for CY 2008

	White Male	African American Male	Other Race Male	White Female	African American Female	Other Race Female	Unknown Race or Sex	Total
Other Violation Proceedings								
Violation of Pretrial Diversion	0	0	0	0	0	0	0	0
Violation of Informal Adjustment	0	0	0	0	0	0	0	0
Totals	0	0	0	0	0	0	0	0
<u>Parentage</u>								
Custody	0	0	0	0	0	0	0	0
Visitation	0	0	0	0	0	0	0	0
Paternity / Legitimation	0	0	0	0	0	0	0	0
Child Support	0	0	0	0	0	0	0	0
Totals	0	0	0	0	0	0	0	0
Special Proceedings								
Judicial Review	0	0	0	0	0	0	0	0
Administrative Review	0	0	0	0	0	0	0	0
Foster Care Review	0	0	0	0	0	0	0	0
Request for Medical Treatment	0	0	0	0	0	0	0	0
Consent to Marry	0	0	0	0	0	0	0	0
Totals	0	0	0	0	0	0	0	0
<u>Other</u>								
Other	37	18	2	10	2	0	3	72
Totals	37	18	2	10	2	0	3	72
All Referral Totals	1,535	599	55	653	190	32	214	3,278

Referral Reasons by Type of Offense, Race and Sex for CY 2008

	White Male	African American Male	Other Race Male	White Female	African American Female	Other Race Female	Unknown Race or Sex	Tota
<u>Delinquent</u>								
Theft of Property	148	60	4	110	35	2	21	380
Assault	94	68	7	45	16	3	7	24
Disorderly Conduct	50	65	3	28	38	2	14	20
Possession of Controlled Substances	118	29	1	24	1	0	19	19
Violation of Probation	56	56	3	14	5	0	0	13
Vandalism	74	26	1	10	3	0	9	12
Traffic	70	13	4	19	3	0	3	11
Possession/Consumption of Alcohol	52	7	0	36	0	0	8	10
Other Drug Offenses	51	4	0	7	0	0	7	6
Aggravated Burglary	30	22	0	3	0	0	0	5
Resist Stop/Frisk/Halt/Arrest/Search	25	19	0	6	1	0	2	5
Sale of Controlled Substances	34	5	0	9	3	0	1	5
Evading Arrest	22	15	1	2	0	0	0	4
Aggravated Assault	23	11	1	2	2	0	0	3
Burglary	34	3	0	0	0	0	1	3
Criminal Trespass	18	15	0	2	0	0	3	3
Reckless Endangerment	16	10	0	3	1	0	1	3
Unlawful Carrying / Poss of a Weapon	18	9	0	3 1	0	0	0	2
Public Intoxication						0		
Carrying Weapons on School Property	15	0	0	6	1	-	1	1
	7	4	1	3	1	0	1	
Unauthorized Use of a Vehicle	7	0	0	7	2	0	0	1
Other Sexual Offenses	8	2	0	1	0	0	0	1
Driving Under Influence (DUI)	10	0	0	1	0	0	0	1
Harassment	5	1	0	3	1	0	0	1
Robbery	6	0	1	0	0	0	0	
Rape of a Child	5	0	0	1	0	0	0	
Arson	5	1	0	0	0	0	0	
Forgery	2	0	1	1	1	0	0	
llegal Poss/Use of Credit/Debit Cards	3	0	0	2	0	0	0	
Aggravated Robbery	1	2	0	0	0	0	0	
Rape	1	2	0	0	0	0	0	
Filing a False Police Report	1	1	0	1	0	0	0	
Aggravated Kidnapping	0	2	0	0	0	0	0	
Criminal Attempt	2	0	0	0	0	0	0	
Aggravated Rape	1	0	0	0	0	0	0	
Aggravated Sexual Battery	1	0	0	0	0	0	0	
Vehicular Homicide	0	1	0	0	0	0	0	
Worthless Checks	0	0	0	0	0	0	1	
Local Ordinances	0	1	0	0	0	0	0	
Criminal Homicide	0	0	0	0	0	0	0	
1st Degree Murder	0	0	0	0	0	0	0	
2nd Degree Murder	0	0	0	0	0	0	0	
Aggravated Vehicular Homicide	0	0	0	0	0	0	0	
Esp. Aggravated Robbery	0	0	0	0	0	0	0	
Esp. Aggravated Kidnapping	0	0	0	0	0	0	0	
Aggravated Child Abuse / Neglect	0	0	0	0	0	0	0	
Voluntary Manslaughter	0	0	0	0	0	0	0	
Sexual Abuse of a Child		0	-	-				
	0		0	0	0	0	0	
Criminally Negligent Homicide Attempted Crime Against a Person	0	0	0	0	0	0	0	
Allembied Crime Adainst a Person	0	0	0	0	0	0	0	
Aggravated Arson	0	0	0	0	0	0	0	

Referral Reasons by Type of Offense, Race and Sex for CY 2008

Delinquent Escape	2,06 43 24
Aggravated Criminal Trespass 0 0 0 0 0 0 0 0 0 0 0 0 0 0 0 0 0 <	2,06 43 24
Aggravated Criminal Trespass 0 0 0 0 0 0 0 0 0 0 0 0 0 0 0 0 0 0	2,06 43 24
Failure to Appear 0 0 0 0 0 0 0 0 0 0 0 0 0 0 0 0 0 0 0	2,06 43 24
Criminal Impersonation 0	2,06 43 24
Gambling 0<	2,06 43 24
Violation of Wildlife Regulations 0	2,06 43 24
Contempt of Court 0	2,06 43 24
Violation of Aftercare 0	2,06 43 24
Totals 1,013 454 28 347 114 7 99 Status Truancy 181 34 10 114 19 9 67 Unruly Behavior 103 33 1 55 24 7 25 Violation of a Valid Court Order 70 17 5 35 14 4 6	2,06 43 24
Truancy 181 34 10 114 19 9 67 Unruly Behavior 103 33 1 55 24 7 25 Violation of a Valid Court Order 70 17 5 35 14 4 6	24
Unruly Behavior 103 33 1 55 24 7 25 Violation of a Valid Court Order 70 17 5 35 14 4 6	24
Violation of a Valid Court Order 70 17 5 35 14 4 6	
	15
Violation of Curfew 65 21 6 35 4 1 8	
20 21 0 00 1 1	14
In-State Runaway 46 19 3 45 13 4 5	13
Possession of Tobacco Products 20 3 0 11 0 0 1	3
Out-of-State Runaway 0 0 0 1 0 0	
Totals 485 127 25 296 74 25 112	1,14
Dependency and Neglect	
Sexually Abused Child 0 0 0 0 0 0 0	
Physically Abused Child 0 0 0 0 0 0	
Dependency / Neglect 0 0 0 0 0 0	
Termination of Parental Rights 0 0 0 0 0 0	
Totals 0 0 0 0 0 0	
Other Violations	
Violation of Pretrial Diversion 0 0 0 0 0 0 0	
Violation of Informal Adjustment 0 0 0 0 0 0	
Totals 0 0 0 0 0 0	
Special Proceedings	
Judicial Review 0 0 0 0 0 0 0	
Administrative Review 0 0 0 0 0 0 0	
Foster Care Review 0 0 0 0 0 0 0	
Custody 0 0 0 0 0 0	
Visitation 0 0 0 0 0 0 0	
Paternity / Legitimation 0 0 0 0 0 0 0	
Child Support 0 0 0 0 0 0 0	
Request for Medical Treatment 0 0 0 0 0 0 0	
Consent to Marry 0 0 0 0 0 0 0	
Totals 0 0 0 0 0 0 0	
Other	
Other 37 18 2 10 2 0 3	7
Totals 37 18 2 10 2 0 3	
All Referral Totals 1,535 599 55 653 190 32 214	3,27

Top 4 Referral Reasons by Race and Sex for CY 2008

Sex	Race	Referral Reason	Total
Male			
	White	1. Truancy	181
		2. Theft of Property	148
		Possession of Controlled Substances	118
		4. Unruly Behavior	103
	African American	1. Assault	68
		2. Disorderly Conduct	65
		Theft of Property	60
		4. Violation of Probation	56
	Other Race	1. Truancy	10
		2. Assault	7
		3. Violation of Curfew	6
		4. Violation of a Valid Court Order	5
Female			
	White	1. Truancy	114
		2. Theft of Property	110
		3. Unruly Behavior	55
		4. Assault	45
	African American	Disorderly Conduct	38
		2. Theft of Property	35
		Unruly Behavior	24
		4. Truancy	19
	Other Race	1. Truancy	9
		Unruly Behavior	7
		Violation of a Valid Court Order	4
		4. In-State Runaway	4
Unknown			
	Unknown	1. Truancy	67
		2. Unruly Behavior	25
		3. Theft of Property	21
		4. Possession of Controlled Substances	19

Top 4 Referral Reasons by Race and Sex and by Type of Offense for CY 2008

Sex	Race	Referral Type	Referral Reason	Total
Male	White	Delinquent	Theft of Property	148
		•	2. Possession of Controlled Substances	118
			3. Assault	94
			4. Vandalism	74
		Status	1. Truancy	181
			2. Unruly Behavior	103
			3. Violation of a Valid Court Order	70
			4. Violation of Curfew	65
		Other	1. Other	37
Male	African American	Delinquent	1. Assault	68
		•	Disorderly Conduct	65
			3. Theft of Property	60
			4. Violation of Probation	56
		Status	1. Truancy	34
			2. Unruly Behavior	33
			3. Violation of Curfew	21
			4. In-State Runaway	19
		Other	1. Other	18
Male	Other Race	Delinquent	1. Assault	7
		•	2. Theft of Property	4
			3. Traffic	4
			4. Disorderly Conduct	3
		Status	1. Truancy	10
			2. Violation of Curfew	6
			3. Violation of a Valid Court Order	5
			4. In-State Runaway	3
		Other	1. Other	2

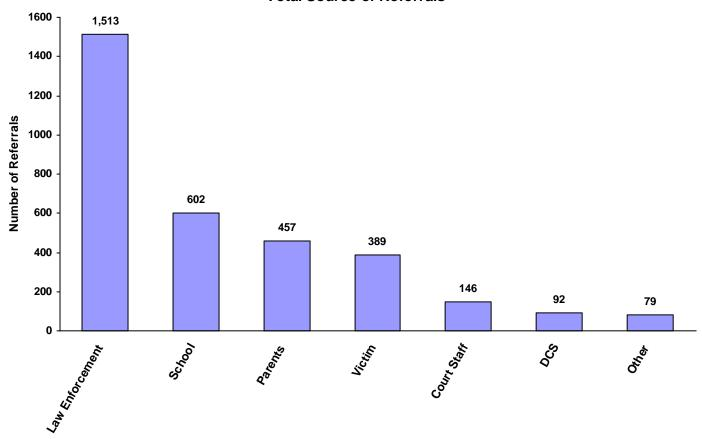
Top 4 Referral Reasons by Race and Sex and by Type of Offense for CY 2008

Sex	Race	Referral Type	Referral Reason	Tota
Female	White	Delinquent	Theft of Property	11
		·	2. Assault	4
			Possession/Consumption of Alcoho	ا 3
			Disorderly Conduct	2
		Status	1. Truancy	11
			Unruly Behavior	5
			In-State Runaway	4
			 Violation of a Valid Court Order 	3
		Other	1. Other	1
emale		Disorderly Conduct	3	
			Theft of Property	3
			3. Assault	1
			Violation of Probation	
		Status	 Unruly Behavior 	2
			2. Truancy	1
			Violation of a Valid Court Order	1
			In-State Runaway	1
		Other	1. Other	
emale	Other Race	Delinquent	1. Assault	
			Theft of Property	
			Disorderly Conduct	
		Status	1. Truancy	
			Unruly Behavior	
			Violation of a Valid Court Order	
			In-State Runaway	
La las acco	. Halmann	Deliamont	4 Theft of Droports	
ואוועווטWl	n Unknown	Delinquent	Theft of Property Possession of Controlled Substance	2
				-
			Disorderly Conduct Vandalism	1
		Ctatua		
		Status	Truancy Unruly Behavior	6
			Unruly Benavior Violation of Curfew	2
		Othor	Violation of a Valid Court Order Other	
		Other	1. Other	

Source of Referrals by Race and Sex for CY 2008

White Male	African American Male	Other Race Male	White Female	African American Female	Other Race Female	Unknown Race or Sex	Total	% of Total Referrals
811	318	23	241	43	4	73	1,513	46.16%
199	51	7	122	41	10	27	457	13.94%
0	0	0	0	0	0	0	0	0.00%
0	0	0	0	0	0	0	0	0.00%
243	80	14	133	46	10	76	602	18.36%
0	0	0	0	0	0	0	0	0.00%
36	37	0	11	6	2	0	92	2.81%
0	0	0	0	0	0	0	0	0.00%
0	0	0	0	0	0	0	0	0.00%
60	28	5	30	15	4	4	146	4.45%
0	0	0	0	0	0	0	0	0.00%
0	0	0	0	0	0	0	0	0.00%
152	63	5	105	38	1	25	389	11.87%
0	0	0	0	0	0	0	0	0.00%
0	0	0	0	0	0	0	0	0.00%
0	0	0	0	0	0	0	0	0.00%
34	22	1	11	1	1	9	79	2.41%
1,535	599	55	653	190	32	214	3,278	
	Male 811 199 0 0 243 0 36 0 0 60 0 152 0 0 34	White Male American Male 811 318 199 51 0 0 0 0 243 80 0 0 36 37 0 0 0 0 60 28 0 0 0 0 152 63 0 0 0 0 0 0 0 0 34 22	White Male American Male Race Male 811 318 23 199 51 7 0 0 0 0 0 0 243 80 14 0 0 0 36 37 0 0 0 0 0 0 0 60 28 5 0 0 0 0 0 0 152 63 5 0 0 0 0 0 0 0 0 0 0 0 0 0 0 0 0 0 0 0 0 0 0 0 0 0 0 0 0 0 0 0 0 0 0 0 0 <td< td=""><td>White Male American Male Race Male White Female 811 318 23 241 199 51 7 122 0 0 0 0 0 0 0 0 243 80 14 133 0 0 0 0 36 37 0 11 0 0 0 0 0 0 0 0 0 0 0 0 0 0 0 0 0 0 0 0 0 0 0 0 0 0 0 0 0 0 0 0 0 0 0 0 0 0 0 0 0 0 0 0 0 0 0 0 0 0 0 0</td></td<> <td>White Male American Male Race Male White Female American Female 811 318 23 241 43 199 51 7 122 41 0 0 0 0 0 0 0 0 0 0 243 80 14 133 46 0 0 0 0 0 36 37 0 11 6 0 0 0 0 0 0 0 0 0 0 0 0 0 0 0 0 0 0 0 0 0 0 0 0 0 0 0 0 0 0 0 0 0 0 0 0 0 0 0 0 0 0 0 0 0 0</td> <td>White Male American Male Race Male White Female American Female Race Female 811 318 23 241 43 4 199 51 7 122 41 10 0 0 0 0 0 0 0 0 0 0 0 0 243 80 14 133 46 10 0 0 0 0 0 0 36 37 0 11 6 2 0 0 0 0 0 0 0 0 0 0 0 0 0 0 0 0 0 0 0 0 0 0 0 0 0 0 0 0 0 0 0 0 0 0 0 0 0 0 0 0</td> <td>White Male American Male Race Male White Female American Female Race Female Race Female Race or Female 811 318 23 241 43 4 73 199 51 7 122 41 10 27 0 0 0 0 0 0 0 0 0 0 0 0 0 0 243 80 14 133 46 10 76 0 0 0 0 0 0 0 0 36 37 0 11 6 2 0 0 0 0 0 0 0 0 0 0 0 0 0 0 0 0 0 0 0 0 0 0 0 0 0 0 0 0 0 0 0 0 0 0</td> <td>White Male American Male Race Male White Female American Female Race Female Total 811 318 23 241 43 4 73 1,513 199 51 7 122 41 10 27 457 0</td>	White Male American Male Race Male White Female 811 318 23 241 199 51 7 122 0 0 0 0 0 0 0 0 243 80 14 133 0 0 0 0 36 37 0 11 0 0 0 0 0 0 0 0 0 0 0 0 0 0 0 0 0 0 0 0 0 0 0 0 0 0 0 0 0 0 0 0 0 0 0 0 0 0 0 0 0 0 0 0 0 0 0 0 0 0 0 0	White Male American Male Race Male White Female American Female 811 318 23 241 43 199 51 7 122 41 0 0 0 0 0 0 0 0 0 0 243 80 14 133 46 0 0 0 0 0 36 37 0 11 6 0 0 0 0 0 0 0 0 0 0 0 0 0 0 0 0 0 0 0 0 0 0 0 0 0 0 0 0 0 0 0 0 0 0 0 0 0 0 0 0 0 0 0 0 0 0	White Male American Male Race Male White Female American Female Race Female 811 318 23 241 43 4 199 51 7 122 41 10 0 0 0 0 0 0 0 0 0 0 0 0 243 80 14 133 46 10 0 0 0 0 0 0 36 37 0 11 6 2 0 0 0 0 0 0 0 0 0 0 0 0 0 0 0 0 0 0 0 0 0 0 0 0 0 0 0 0 0 0 0 0 0 0 0 0 0 0 0 0	White Male American Male Race Male White Female American Female Race Female Race Female Race or Female 811 318 23 241 43 4 73 199 51 7 122 41 10 27 0 0 0 0 0 0 0 0 0 0 0 0 0 0 243 80 14 133 46 10 76 0 0 0 0 0 0 0 0 36 37 0 11 6 2 0 0 0 0 0 0 0 0 0 0 0 0 0 0 0 0 0 0 0 0 0 0 0 0 0 0 0 0 0 0 0 0 0 0	White Male American Male Race Male White Female American Female Race Female Total 811 318 23 241 43 4 73 1,513 199 51 7 122 41 10 27 457 0

Total Source of Referrals



Six Most Frequent Referral Reasons by Source, Race and Sex for CY 2008

	White Male	African American Male	Other Race Male	White Female	African American Female	Other Race Female	Unknown Race or Sex	Tota
Law Enforcement								
Possession of Controlled Substances	113	28	1	24	1	0	17	18
2 . Violation of Curfew	65	21	6	35	4	1	8	14
3. Theft of Property	62	35	3	18	6	1	5	13
4. Traffic	64	11	4	19	3	0	3	10
5. Disorderly Conduct	25	37	1	15	14	0	8	10
6 . Possession / Consumption of Alcohol	50	7	0	35	0	0	8	10
Parents Parents								
1. Unruly Behavior	97	32	1	49	24	7	18	22
2 . In-State Runaway	41	12	3	43	9	2	5	11
3. Assault	44	7	3	19	6	1	0	8
4. Other	4	0	0	2	0	0	0	
5. Theft of Property	3	0	0	1	0	0	2	
6. Vandalism	3	0	0	1	1	0	0	
Relatives								
I . NO REFERRAL SUBMITTED	0	0	0	0	0	0	0	
<u>Self</u>								
1. NO REFERRAL SUBMITTED	0	0	0	0	0	0	0	
<u>School</u>								
1 . Truancy	173	34	9	109	18	9	62	41
2. Disorderly Conduct	23	24	1	12	24	1	6	Ş
3. Violation of a Valid Court Order	34	10	4	10	3	0	2	6
4. Assault	4	10	0	2	0	0	2	1
5. Unruly Behavior	3	0	0	0	0	0	2	
6. Carrying Weapons on School Property	3	0	0	0	0	0	0	
Community Service Agencies								
1 . NO REFERRAL SUBMITTED	0	0	0	0	0	0	0	
Department of Children's Services								
I. Violation of Probation	29	29	0	6	1	0	0	6
2 . In-State Runaway	3	6	0	1	4	2	0	1
3. Unruly Behavior	2	0	0	3	0	0	0	
1. Assault	0	1	0	0	1	0	0	
5. Violation of a Valid Court Order	1	1	0	0	0	0	0	
6. Aggravated Assault	1	0	0	0	0	0	0	
Other State Department								
1. NO REFERRAL SUBMITTED	0	0	0	0	0	0	0	
District Attorney's Office								

Six Most Frequent Referral Reasons by Source, Race and Sex for CY 2008

	White Male	African American Male	Other Race Male	White Female	African American Female	Other Race Female	Unknown Race or Sex	Tota
0								
Court Staff								
Violation of a Valid Court Order	34	6	1	25	11	4	3	8
2. Violation of Probation	26	22	3	5	4	0	0	6
3. Truancy	0	0	1	0	0	0	1	:
Social Agency								
1. NO REFERRAL SUBMITTED	0	0	0	0	0	0	0	
Other Court								
1 . NO REFERRAL SUBMITTED	0	0	0	0	0	0	0	
<u>Victim</u>								
1 . Theft of Property	81	25	1	90	28	1	13	23
2 . Assault	20	24	2	8	7	0	4	6
3 . Vandalism	23	2	0	0	1	0	6	3
4 . Aggravated Assault	8	4	1	0	1	0	0	1
5 . Criminal Trespass	6	3	0	1	0	0	1	1
6. Harassment	4	1	0	3	1	0	0	
Child & Parent								
1. NO REFERRAL SUBMITTED	0	0	0	0	0	0	0	
<u>Hospital</u>								
1. NO REFERRAL SUBMITTED	0	0	0	0	0	0	0	
<u>Unknown</u>								
1. NO REFERRAL SUBMITTED	0	0	0	0	0	0	0	
<u>Other</u>								
1 . Vandalism	5	2	0	1	1	0	0	
2 . Traffic	6	2	0	0	0	0	0	
3. Violation of Probation	1	4	0	3	0	0	0	
4. Assault	2	2	0	2	0	0	1	
5. Other	2	5	0	0	0	0	0	
6. Truancy	0	0	0	2	0	0	3	

Source of Referrals by Type of Offense, Race and Sex for CY 2008

		White Male	African American Male	Other Race Male	White Female	African American Female	Other Race Female	Unknown Race or Sex	Total
<u>Delinquent</u>									
Law Enforcement		688	280	15	184	37	3	59	1,266
Victim		151	63	5	105	38	1	25	388
School		33	36	1	14	25	1	10	120
Parents		57	7	3	25	7	1	2	102
DCS		30	30	0	6	2	0	0	68
Court Staff		26	22	3	5	4	0	0	60
Other		28	16	1	8	1	1	3	58
Child & Parent		0	0	0	0	0	0	0	0
CSA		0	0	0	0	0	0	0	0
District Attorney's Office		0	0	0	0	0	0	0	0
Hospital		0	0	0	0	0	0	0	0
Other Court		0	0	0	0	0	0	0	0
Other State Department		0	0	0	0	0	0	0	C
Relatives		0	0	0	0	0	0	0	0
Self		0	0	0	0	0	0	0	(
Social Agency		0	0	0	0	0	0	0	(
Unknown		0	0	0	0	0	0	0	(
	Totals	1,013	454	28	347	114	7	99	2,062
Status/Unruly									
School		210	44	13	119	21	9	66	482
Parents		138	44	4	95	34	9	25	349
Law Enforcement		93	25	6	50	4	1	11	190
Court Staff		34	6	2	25	11	4	4	86
DCS		6	7	0	4	4	2	0	23
Other		4	1	0	3	0	0	6	14
Child & Parent		0	0	0	0	0	0	0	(
CSA		0	0	0	0	0	0	0	C
District Attorney's Office		0	0	0	0	0	0	0	C
Hospital		0	0	0	0	0	0	0	C
Other Court		0	0	0	0	0	0	0	C
Other State Department		0	0	0	0	0	0	0	C
		0	0	0	0	0	0	0	C
Relatives				0	0	0	0	0	0
		0	0	U	U				
Self		0							C
Self Social Agency		0	0	0	0	0	0	0	
Relatives Self Social Agency Unknown Victim									0

Source of Referrals by Type of Offense, Race and Sex for CY 2008

	White Male	African American Male	Other Race Male	White Female	African American Female	Other Race Female	Unknown Race or Sex	Total
Dependency and Neglect								
Child & Parent	0	0	0	0	0	0	0	0
Court Staff	0	0	0	0	0	0	0	0
CSA	0	0	0	0	0	0	0	0
DCS	0	0	0	0	0	0	0	0
District Attorney's Office	0	0	0	0	0	0	0	0
Hospital	0	0	0	0	0	0	0	0
Law Enforcement	0	0	0	0	0	0	0	0
Other	0	0	0	0	0	0	0	0
Other Court	0	0	0	0	0	0	0	0
Other State Department	0	0	0	0	0	0	0	0
Parents	0	0	0	0	0	0	0	0
Relatives	0	0	0	0	0	0	0	0
School	0	0	0	0	0	0	0	0
Self	0	0	0	0	0	0	0	0
Social Agency	0	0	0	0	0	0	0	0
Unknown	0	0	0	0	0	0	0	0
Victim	0	0	0	0	0	0	0	0
Totals	0	0	0	0	0	0	0	0
Other Violations Child & Parent	0	0	0	0	0	0	0	0
Court Staff	0	0	0	0	0	0	0	0
CSA	0	0	0	0	0	0	0	0
DCS	0	0	0	0	0	0	0	0
District Attorney's Office	0	0	0	0	0	0	0	0
Hospital	0	0	0	0	0	0	0	0
Law Enforcement	0	0	0	0	0	0	0	0
Other	0	0	0	0	0	0	0	0
Other Court	0	0	0	0	0	0	0	0
Other State Department	0	0	0	0	0	0	0	0
Parents	0	0	0	0	0	0	0	0
Relatives	0	0	0	0	0	0	0	0
School	0	0	0	0	0	0	0	0
Self	0	0	0	0	0	0	0	0
Social Agency	0	0	0	0	0	0	0	0
Unknown	0	0	0	0	0	0	0	0
Victim	0	0	0	0	0	0	0	0
Totals	0	0	0	0	0	0	0	0

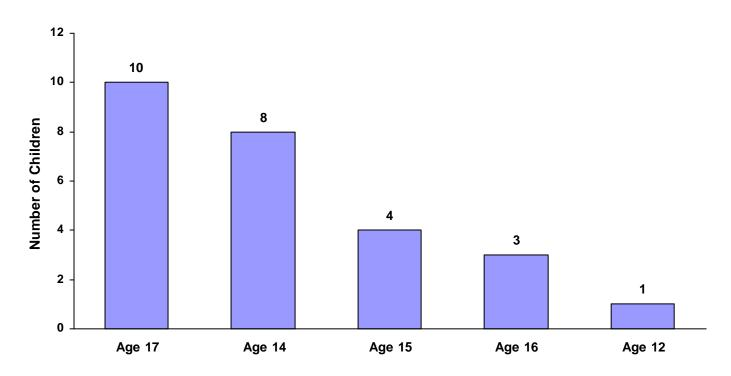
Source of Referrals by Type of Offense, Race and Sex for CY 2008

	White Male	African American Male	Other Race Male	White Female	African American Female	Other Race Female	Unknown Race or Sex	Total
Special Proceedings								
Child & Parent	0	0	0	0	0	0	0	(
Court Staff	0	0	0	0	0	0	0	C
CSA	0	0	0	0	0	0	0	(
DCS	0	0	0	0	0	0	0	(
District Attorney's Office	0	0	0	0	0	0	0	(
Hospital	0	0	0	0	0	0	0	(
Law Enforcement	0	0	0	0	0	0	0	(
Other	0	0	0	0	0	0	0	(
Other Court	0	0	0	0	0	0	0	
Other State Department	0	0	0	0	0	0	0	(
Parents	0	0	0	0	0	0	0	
Relatives	0	0	0	0	0	0	0	(
School	0	0	0	0	0	0	0	
Self	0	0	0	0	0	0	0	
Social Agency	0	0	0	0	0	0	0	
Unknown	0	0	0	0	0	0	0	
Victim	0	0	0	0	0	0	0	
Totals	0	0	0	0	0	0	0	
Other								
Law Enforcement	30	13	2	7	2	0	3	5
Other	2	5	0	0	0	0	0	3
Parents	4	0	0	2	0	0	0	
DCS	0	0	0	1	0	0	0	
Victim	1		0	0		0	0	
Child & Parent	0	0	0	0	0	0	0	
Court Staff				0				
CSA	0	0	0	0	0	0	0	
District Attorney's Office	0	0	0	0	0	0	0	
Hospital	0	0	0	0	0	0	0	
Other Court	0	0	0	0	0	0	0	
Other Court Other State Department	0	0	0	0	0	0	0	
Relatives	0	0	0	0	0	0	0	
School	0	0	0	0	0	0	0	
Self	0	0	0	0	0	0	0	
Social Agency								
	0	0	0	0	0	0	0	
Unknown	0	0	0	0	0	0	0	
Totals	37	18	2	10	2	0	3	7:

Children Referred for Unlawful Carrying/Possession of a Weapon for CY 2008 Total Children = 1,847

	White Male	African American Male	Other Race Male	White Female	African American Female	Other Race Female	Unknown Race or Sex	Total	% of All Children Referred
Age Under 1	0	0	0	0	0	0	0	0	0.00%
Age 1	0	0	0	0	0	0	0	0	0.00%
Age 2	0	0	0	0	0	0	0	0	0.00%
Age 3	0	0	0	0	0	0	0	0	0.00%
Age 4	0	0	0	0	0	0	0	0	0.00%
Age 5	0	0	0	0	0	0	0	0	0.00%
Age 6	0	0	0	0	0	0	0	0	0.00%
Age 7	0	0	0	0	0	0	0	0	0.00%
Age 8	0	0	0	0	0	0	0	0	0.00%
Age 9	0	0	0	0	0	0	0	0	0.00%
Age 10	0	0	0	0	0	0	0	0	0.00%
Age 11	0	0	0	0	0	0	0	0	0.00%
Age 12	0	0	0	1	0	0	0	1	0.05%
Age 13	0	0	0	0	0	0	0	0	0.00%
Age 14	4	4	0	0	0	0	0	8	0.43%
Age 15	3	1	0	0	0	0	0	4	0.22%
Age 16	2	1	0	0	0	0	0	3	0.16%
Age 17	7	3	0	0	0	0	0	10	0.54%
Age 18	0	0	0	0	0	0	0	0	0.00%
Age 19 and Over	0	0	0	0	0	0	0	0	0.00%
Totals	16	9	0	1	0	0	0	26	

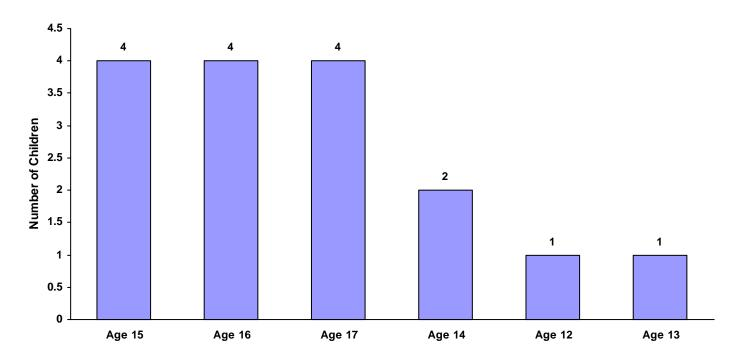
Total Children Referred for Unlawfully Carrying/Possessing Weapons



Children Referred for Carrying Weapons on School Property for CY 2008 Total Children = 1,847

	White Male	African American Male	Other Race Male	White Female	African American Female	Other Race Female	Unknown Race or Sex	Total	% of Children Referred
Age Under 1	0	0	0	0	0	0	0	0	0.00%
Age 1	0	0	0	0	0	0	0	0	0.00%
Age 2	0	0	0	0	0	0	0	0	0.00%
Age 3	0	0	0	0	0	0	0	0	0.00%
Age 4	0	0	0	0	0	0	0	0	0.00%
Age 5	0	0	0	0	0	0	0	0	0.00%
Age 6	0	0	0	0	0	0	0	0	0.00%
Age 7	0	0	0	0	0	0	0	0	0.00%
Age 8	0	0	0	0	0	0	0	0	0.00%
Age 9	0	0	0	0	0	0	0	0	0.00%
Age 10	0	0	0	0	0	0	0	0	0.00%
Age 11	0	0	0	0	0	0	0	0	0.00%
Age 12	0	0	0	1	0	0	0	1	0.05%
Age 13	0	0	0	0	1	0	0	1	0.05%
Age 14	2	0	0	0	0	0	0	2	0.11%
Age 15	2	1	0	0	0	0	1	4	0.22%
Age 16	1	2	0	1	0	0	0	4	0.22%
Age 17	2	1	1	0	0	0	0	4	0.22%
Age 18	0	0	0	0	0	0	0	0	0.00%
Age 19 and Over	0	0	0	0	0	0	0	0	0.00%
T	otals 7	4	1	2	1	0	1	16	

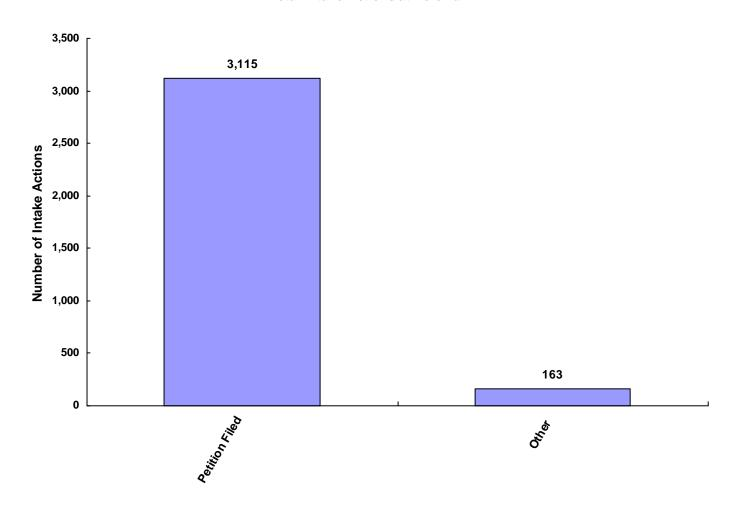
Total Children Referred for Carrying Weapons on School Property



Intake Actions at Referral by Race and Sex for CY 2008

	White Male	African American Male	Other Race Male	White Female	African American Female	Other Race Female	Unknown Race or Sex	Total	% of Total Referrals
Petition Filed	1,484	596	53	601	182	27	172	3,115	95.03%
Motion Filed	0	0	0	0	0	0	0	0	0.00%
Citation Processed	0	0	0	0	0	0	0	0	0.00%
Paternity Processed Notice	0	0	0	0	0	0	0	0	0.00%
Schedule Judicial Review	0	0	0	0	0	0	0	0	0.00%
Schedule Admin Review	0	0	0	0	0	0	0	0	0.00%
Schedule Foster Care Review	0	0	0	0	0	0	0	0	0.00%
Unknown	0	0	0	0	0	0	0	0	0.00%
Does Not Apply	0	0	0	0	0	0	0	0	0.00%
Other	51	3	2	52	8	5	42	163	4.97%
Totals	1,535	599	55	653	190	32	214	3,278	

Total Intake Actions at Referral



Intake Actions of Referrals by Class of Offense, Race and Sex for CY 2008

	White Male	African American Male	Other Race Male	White Female	African American Female	Other Race Female	Unknown Race or Sex	Total
Offenses Against Persons								
Petition Filed	155	98	9	52	19	3	8	344
Other	1	0	0	0	0	0	0	1
Motion Filed	0	0	0	0	0	0	0	0
Citation Processed	0	0	0	0	0	0	0	(
Notification of Paternity Processed	0	0	0	0	0	0	0	(
Scheduling of Judicial Review	0	0	0	0	0	0	0	(
Scheduling of Administrative Review	0	0	0	0	0	0	0	(
Scheduling of Foster Care Review	0	0	0	0	0	0	0	(
Unknown	0	0	0	0	0	0	0	(
Does Not Apply	0	0	0	0	0	0	0	(
Totals	156	98	9	52	19	3	8	345
Petition Filed Other	303 0	112 0	6 0	131 2	40 1	2	32 0	62
				-	-		_	
Motion Filed	0	0	0	0	0	0	0	
Citation Processed	0	0	0	0	0	0	0	(
Notification of Paternity Processed	0	0	0	0	0	0	0	(
Scheduling of Judicial Review	0	0	0	0	0	0	0	(
Scheduling of Administrative Review	0	0	0	0	0	0	0	
Scheduling of Foster Care Review	0	0	0	0	0	0	0	(
Unknown	0	0	0	0	0	0	0	
Does Not Apply	0	0	0	0	0	0	0	(
Totals	303	112	6	133	41	2	32	629
Illegal Conduct						_		
Petition Filed	554	243	13	161	53	2	58	1,084
Other	0	1	0	1	1	0	1	4
Motion Filed	0	0	0	0	0	0	0	
Citation Processed	0	0	0	0	0	0	0	(
Notification of Paternity Processed	0	0	0	0	0	0	0	
Scheduling of Judicial Review	0	0	0	0	0	0	0	(
Scheduling of Administrative Review	0	0	0	0	0	0	0	
Scheduling of Foster Care Review	0	0	0	0	0	0	0	(
Unknown	0	0	0	0	0	0	0	
Does Not Apply	0	0	0	0	0	0	0	
Totals	554	244	13	162	54	2	59	1,088

Intake Actions of Referrals by Class of Offense, Race and Sex for CY 2008

	White Male	African American Male	Other Race Male	White Female	African American Female	Other Race Female	Unknown Race or Sex	Total
Status Offenses								
Petition Filed	435	125	23	247	68	20	71	989
Other	50	2	2	49	6	5	41	155
Motion Filed	0	0	0	0	0	0	0	0
Citation Processed	0	0	0	0	0	0	0	0
Notification of Paternity Processed	0	0	0	0	0	0	0	0
Scheduling of Judicial Review	0	0	0	0	0	0	0	0
Scheduling of Administrative Review	0	0	0	0	0	0	0	0
Scheduling of Foster Care Review	0	0	0	0	0	0	0	0
Unknown	0	0	0	0	0	0	0	0
Does Not Apply	0	0	0	0	0	0	0	0
Totals	485	127	25	296	74	25	112	1,144
Dependency/Neglect Petition Filed Motion Filed	0	0	0	0	0	0	0	(
Motion Filed	0	0	0	0	0	0	0	0
Citation Processed	0	0	0	0	0	0	0	0
Notification of Paternity Processed	0	0	0	0	0	0	0	0
Scheduling of Judicial Review	0	0	0	0	0	0	0	0
Scheduling of Administrative Review	0	0	0	0	0	0	0	0
Scheduling of Foster Care Review	0	0	0	0	0	0	0	0
Unknown	0	0	0	0	0	0	0	C
Does Not Apply	0	0	0	0	0	0	0	C
Other	0	0	0	0	0	0	0	
Totals	0	0	0	0	0	0	0	0
Other Violation Proceedings	0	•			•	•		
Petition Filed	0	0	0	0	0	0	0	C
Motion Filed	0	0	0	0	0	0	0	(
Citation Processed	0	0	0	0	0	0	0	C
Notification of Paternity Processed	0	0	0	0	0	0	0	(
Scheduling of Administrative Region	0	0	0	0	0	0	0	(
Scheduling of Administrative Review	0	0	0	0	0	0	0	(
Scheduling of Foster Care Review	0	0	0	0	0	0	0	(
Unknown	0	0	0	0	0	0	0	(
Does Not Apply	0	0	0	0	0	0	0	(
Other	0	0	0	0	0	0	0	C

Intake Actions of Referrals by Class of Offense, Race and Sex for CY 2008

	White Male	African American Male	Other Race Male	White Female	African American Female	Other Race Female	Unknown Race or Sex	Total
<u>Parentage</u>								
Petition Filed	0	0	0	0	0	0	0	0
Motion Filed	0	0	0	0	0	0	0	0
Citation Processed	0	0	0	0	0	0	0	0
Notification of Paternity Processed	0	0	0	0	0	0	0	C
Scheduling of Judicial Review	0	0	0	0	0	0	0	(
Scheduling of Administrative Review	0	0	0	0	0	0	0	C
Scheduling of Foster Care Review	0	0	0	0	0	0	0	(
Unknown	0	0	0	0	0	0	0	(
Does Not Apply	0	0	0	0	0	0	0	(
Other	0	0	0	0	0	0	0	(
Totals	0	0	0	0	0	0	0	(
Special Proceedings								
Petition Filed	0	0	0	0	0	0	0	(
Motion Filed	0	0	0	0	0	0	0	(
Citation Processed	0	0	0	0	0	0	0	
Notification of Paternity Processed	0	0	0	0	0	0	0	(
Scheduling of Judicial Review	0	0	0	0	0	0	0	
Scheduling of Administrative Review	0	0	0	0	0	0	0	(
Scheduling of Foster Care Review	0	0	0	0	0	0	0	
Unknown	0	0	0	0	0	0	0	(
Does Not Apply	0	0	0	0	0	0	0	
Other	0	0	0	0	0	0	0	(
Totals	0	0	0	0	0	0	0	
<u>Other</u>								
Petition Filed	37	18	2	10	2	0	3	72
Motion Filed	0	0	0	0	0	0	0	
Citation Processed	0	0	0	0	0	0	0	
Notification of Paternity Processed	0	0	0	0	0	0	0	
Scheduling of Judicial Review	0	0	0	0	0	0	0	
Scheduling of Administrative Review	0	0	0	0	0	0	0	(
Scheduling of Foster Care Review	0	0	0	0	0	0	0	(
Unknown	0	0	0	0	0	0	0	(
Does Not Apply	0	0	0	0	0	0	0	
Other	0	0	0	0	0	0	0	(
Totals	37	18	2	10	2	0	3	72
All Intake Action Totals	1,535							

Detention Statistics at Referral by Individual Child by Race and Sex for CY 2008

	White Male	African American Male	Other Race Male	White Female	African American Female	Other Race Female	Unknown Race or Sex	Total	% of Total Children
Unknown	775	295	30	426	137	19	165	1,847	100.00%
Non-Secure Placement	0	0	0	0	0	0	0	0	0.00%
Juvenile Detention Facility	0	0	0	0	0	0	0	0	0.00%
Jail - Complete Separation	0	0	0	0	0	0	0	0	0.00%
Jail - Partial Separation	0	0	0	0	0	0	0	0	0.00%
Jail - No Separation	0	0	0	0	0	0	0	0	0.00%
Psychiatric Hospital	0	0	0	0	0	0	0	0	0.00%
Does Not Apply	0	0	0	0	0	0	0	0	0.00%
Other	0	0	0	0	0	0	0	0	0.00%
Totals	775	295	30	426	137	19	165	1,847	

Detention Statistics at Referral by Individual Case for CY 2008

	Cases	% of Total Cases
Unknown	2,581	100.00%
Non-Secure Placement	0	0.00%
Juvenile Detention Facility	0	0.00%
Jail - Complete Separation	0	0.00%
Jail - Partial Separation	0	0.00%
Jail - No Separation	0	0.00%
Psychiatric Hospital	0	0.00%
Does Not Apply	0	0.00%
Other	0	0.00%
	2,581	100.00%

Detention Statistics above are reported separately by Child and by Case. One child may have multiple cases.

Does Not Apply: Refers to cases not eligible for detention due to the type of Referral or the decision not to detain.

Placement after Secure Detention Hearing by Individual Child by Race and Sex for CY 2008

	White Male	African American Male	Other Race Male	White Female	African American Female	Other Race Female	Unknown Race or Sex	Total	% of Total Children
Unknown	775	295	30	426	137	19	165	1,847	100.00%
Returned to Prior Living Arr	0	0	0	0	0	0	0	0	0.00%
Juvenile Detention Facility	0	0	0	0	0	0	0	0	0.00%
Jail	0	0	0	0	0	0	0	0	0.00%
Shelter / Group Home	0	0	0	0	0	0	0	0	0.00%
Foster Family Home	0	0	0	0	0	0	0	0	0.00%
Psychiatric Hospital	0	0	0	0	0	0	0	0	0.00%
Does Not Apply	0	0	0	0	0	0	0	0	0.00%
Other	0	0	0	0	0	0	0	0	0.00%
Totals	775	295	30	426	137	19	165	1,847	

Placement after Secure Detention Hearing by Individual Case for CY 2008

	Cases	% of Total Cases
Unknown	2,581	100.00%
Returned to Prior Living Arrangement	0	0.00%
Juvenile Detention Facility	0	0.00%
Jail	0	0.00%
Shelter / Group Home	0	0.00%
Foster Family Home	0	0.00%
Psychiatric Hospital	0	0.00%
Does Not Apply	0	0.00%
Other	0	0.00%
	2,581	100.00%

Detention Statistics above are reported separately by Child and by Case. One child may have multiple cases.

Does Not Apply: Refers to cases not eligible for detention due to the type of Referral or the decision not to detain.

Dispositional Procedures for CY 2008

Procedures used to Dispose or Adjust all Referrals

	Number	% of All Referrals
Formally Adjudicated	2,365	72.15%
Informally Adjusted	0	0.00%
Transfer to Adult Court Hearings and Charges Cleared	5	0.15%
Otherwise Handled	908	27.70%
	3,278	100.00%

Referrals Disposed by Formal Adjudicatory Proceedings

	Number	% of All Referrals
Dismissed	1,089	33.22%
Retired / Nolle Prosequi	0	0.00%
Complaint Substantiated Delinquent	723	22.06%
Complaint Substantiated Status Offender	553	16.87%
Complaint Substantiated Dependent/Neglect	0	0.00%
Complaint Substantiated Abused	0	0.00%
Complaint Substantiated Mentally III	0	0.00%
	2.365	72.15%

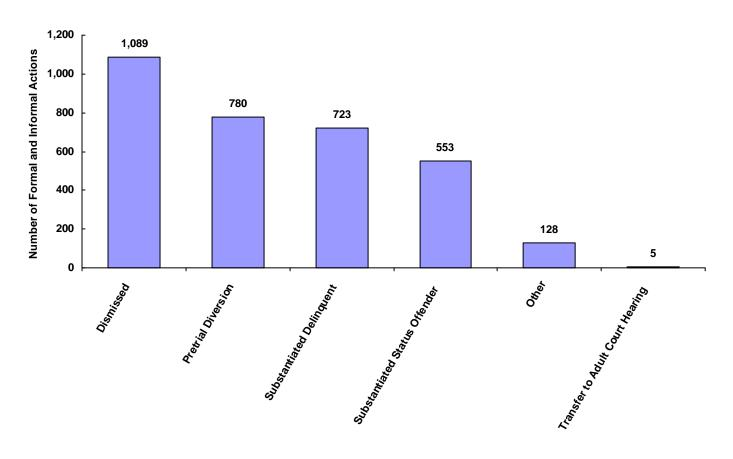
Referrals Disposed by Other Actions

	Number	% of All Referrals
Informal Adjustment	0	0.00%
Transfer to Adult Court Hearing	5	0.15%
Charges Cleared by Transfer to Adult Court	0	0.00%
Pretrial Diversion	780	23.79%
Special Proceeding	0	0.00%
Review Concluded	0	0.00%
Case Held Open	0	0.00%
Other	128	3.90%
Unknown	0	0.00%
	913	27.84%

Formal and Informal Actions by Race and Sex for CY 2008

	White Male	African American Male	Other Race Male	White Female	African American Female	Other Race Female	Unknown Race or Sex	Total	% of Total Referrals
Dismissed	498	200	17	233	73	8	60	1,089	33.22%
Retired / Nolle Prosequi	0	0	0	0	0	0	0	0	0.00%
Substantiated Delinquent	368	220	15	77	29	1	13	723	22.06%
Substantiated Status Offender	246	71	13	130	37	15	41	553	16.87%
Substantiated Dependent/Neglect	0	0	0	0	0	0	0	0	0.00%
Substantiated Abused	0	0	0	0	0	0	0	0	0.00%
Substantiated Mentally III	0	0	0	0	0	0	0	0	0.00%
Informal Adjustment	0	0	0	0	0	0	0	0	0.00%
Pretrial Diversion	381	107	9	174	45	4	60	780	23.79%
Transfer to Adult Court Hearing	5	0	0	0	0	0	0	5	0.15%
Cleared by Transfer to Adult Court	0	0	0	0	0	0	0	0	0.00%
Special Proceeding	0	0	0	0	0	0	0	0	0.00%
Review Concluded	0	0	0	0	0	0	0	0	0.00%
Case Held Open	0	0	0	0	0	0	0	0	0.00%
Unknown	0	0	0	0	0	0	0	0	0.00%
Other	37	1	1	39	6	4	40	128	3.90%
Totals	1,535	599	55	653	190	32	214	3,278	

Total Formal and Informal Actions



Formal and Informal Actions by Type of Offense, Race and Sex for CY 2008

	White Male	African American Male	Other Race Male	White Female	African American Female	Other Race Female	Unknown Race or Sex	Total
<u>Delinquent</u>								
Pretrial Diversion	346	100	9	161	43	3	53	715
Dismissed	324	147	6	116	44	3	33	673
Complaint Substantiated Delinquent	336	207	13	67	26	1	13	663
Other	1	0	0	3	1	0	0	5
Transfer to Adult Court Hearing	4	0	0	0	0	0	0	4
Complaint Substantiated Status Offender	2	0	0	0	0	0	0	2
Retired / Nolle Prosequi	0	0	0	0	0	0	0	0
Complaint Substantiated Dependent/Neglect	0	0	0	0	0	0	0	0
Complaint Substantiated Abused	0	0	0	0	0	0	0	0
Complaint Substantiated Mentally III	0	0	0	0	0	0	0	0
Informal Adjustment	0	0	0	0	0	0	0	0
Charges Cleared by Transfer to Adult Court	0	0	0	0	0	0	0	0
Special Proceeding	0	0	0	0	0	0	0	0
Review Concluded	0	0	0	0	0	0	0	0
Case Held Open	0	0	0	0	0	0	0	0
Unknown	0	0	0	0	0	0	0	0
Totals	1,013	454	28	347	114	7	99	2,062
Totalo	1,010		20	J41				2,002
<u>Status</u>								
Complaint Substantiated Status Offender	241	70	13	127	37	15	41	544
Dismissed	166	48	10	116	29	5	27	401
Other	36	1	1	36	5	4	40	123
Pretrial Diversion	22	4	0	10	2	1	4	43
Complaint Substantiated Delinquent	19	4	1	7	1	0	0	32
Transfer to Adult Court Hearing	1	0	0	0	0	0	0	1
Retired / Nolle Prosequi	0	0	0	0	0	0	0	0
Complaint Substantiated Dependent/Neglect	0	0	0	0	0	0	0	0
Complaint Substantiated Abused	0	0	0	0	0	0	0	0
Complaint Substantiated Mentally III	0	0	0	0	0	0	0	0
Informal Adjustment	0	0	0	0	0	0	0	0
Charges Cleared by Transfer to Adult Court	0	0	0	0	0	0	0	0
Special Proceeding	0	0	0	0	0	0	0	0
Review Concluded	0	0	0	0	0	0	0	0
Neview Coricidaea		0	0	0	0	0	0	0
Case Held Open	0	U	U	U				
	0	0	0	0	0	0	0	0

Formal and Informal Actions by Type of Offense, Race and Sex for CY 2008

	White Male	African American Male	Other Race Male	White Female	African American Female	Other Race Female	Unknown Race or Sex	Total
Dependency and Neglect								
Dismissed	0	0	0	0	0	0	0	0
Retired / Nolle Prosequi	0	0	0	0	0	0	0	0
Complaint Substantiated Delinquent	0	0	0	0	0	0	0	0
Complaint Substantiated Status Offender	0	0	0	0	0	0	0	0
Complaint Substantiated Dependent/Neglect	0	0	0	0	0	0	0	0
Complaint Substantiated Abused	0	0	0	0	0	0	0	0
Complaint Substantiated Mentally III	0	0	0	0	0	0	0	0
Informal Adjustment	0	0	0	0	0	0	0	0
Pretrial Diversion	0	0	0	0	0	0	0	0
Transfer to Adult Court Hearing	0	0	0	0	0	0	0	0
Charges Cleared by Transfer to Adult Court	0	0	0	0	0	0	0	0
Special Proceeding	0	0	0	0	0	0	0	0
Review Concluded	0	0	0	0	0	0	0	0
Case Held Open	0	0	0	0	0	0	0	0
Unknown	0	0	0	0	0	0	0	C
Other	0	0	0	0	0	0	0	0
Totals	0	0	0	0	0	0	0	0
10000								
Other Violations								
Dismissed	0	0	0	0	0	0	0	0
Retired / Nolle Prosequi	0	0	0	0	0	0	0	0
Complaint Substantiated Delinquent	0	0	0	0	0	0	0	Ö
Complaint Substantiated Status Offender	0	0	0	0	0	0	0	Ö
Complaint Substantiated Dependent/Neglect	0	0	0	0	0	0	0	Ö
Complaint Substantiated Abused	0	0	0	0	0	0	0	Č
Complaint Substantiated Mentally III	0	0	0	0	0	0	0	Ċ
Informal Adjustment	0	0	0	0	0	0	0	0
Pretrial Diversion	0	0	0	0	0	0	0	Ö
Transfer to Adult Court Hearing	0	0	0	0	0	0	0	Č
Charges Cleared by Transfer to Adult Court	0	0	0	0	0	0	0	Ċ
,	0	0	0	0	0	0	0	Č
Special Proceeding		0	0	0	0	0	0	Ċ
	0	U	-					
Review Concluded		0	0	0	0	0	0	(
Review Concluded Case Held Open	0 0		0	0	0	0	0	
Special Proceeding Review Concluded Case Held Open Unknown Other	0	0	-		-		-	0

Formal and Informal Actions by Type of Offense, Race and Sex for CY 2008

	White Male	African American Male	Other Race Male	White Female	African American Female	Other Race Female	Unknown Race or Sex	Total
Special Proceedings								
Dismissed	0	0	0	0	0	0	0	0
Retired / Nolle Prosequi	0	0	0	0	0	0	0	0
Complaint Substantiated Delinquent	0	0	0	0	0	0	0	0
Complaint Substantiated Status Offender	0	0	0	0	0	0	0	0
Complaint Substantiated Dependent/Neglect	0	0	0	0	0	0	0	0
Complaint Substantiated Abused	0	0	0	0	0	0	0	0
Complaint Substantiated Mentally III	0	0	0	0	0	0	0	0
Informal Adjustment	0	0	0	0	0	0	0	0
Pretrial Diversion	0	0	0	0	0	0	0	0
Transfer to Adult Court Hearing	0	0	0	0	0	0	0	0
Charges Cleared by Transfer to Adult Court	0	0	0	0	0	0	0	0
Special Proceeding	0	0	0	0	0	0	0	0
Review Concluded	0	0	0	0	0	0	0	0
Case Held Open	0	0	0	0	0	0	0	0
Unknown	0	0	0	0	0	0	0	0
Other	0	0	0	0	0	0	0	0
Totals	0	0	0	0	0	0	0	C
Other Complaint Substantiated Delinquent	13	9	1	3	2	0	0	28
Pretrial Diversion	13	3	0	3	0	0	3	22
Dismissed	8	5	1	1	0	0	0	15
Complaint Substantiated Status Offender	3	1	0	3	0	0	0	7
Retired / Nolle Prosequi	0	0	0	0	0	0	0	0
Complaint Substantiated Dependent/Neglect	0	0	0	0	0	0	0	0
Complaint Substantiated Dependent/Neglect	0	0	0	0	0	0	0	0
Complaint Substantiated Mentally III	0	0	0	0	0	0	0	0
Informal Adjustment	0	0	0	0	0	0	0	0
Transfer to Adult Court Hearing	0	0	0	0	0	0	0	0
Charges Cleared by Transfer to Adult Court	0	0	0	0	0	0	0	0
Special Proceeding	0	0	0	0	0	0	0	0
Review Concluded	0	0	0	0	0	0	0	0
Case Held Open	0	0	0	0	0	0	0	O
Unknown	0	0	0	0	0	0	0	0
Other	0	0	0	0	0	0	0	O
Totals	37	18	2	10	2	0	3	72
All Action Totals	1,535	599	55		190	32	214	3,278

	White Male	African American Male	Other Race Male	White Female	African American Female	Other Race Female	Unknown Race or Sex	Total
Offenses Against Persons								
Dismissed	66	40	3	25	5	1	4	144
Pretrial Diversion	50	21	3	18	6	2	4	104
Complaint Substantiated Delinquent	39	37	3	9	8	0	0	96
Other	1	0	0	0	0	0	0	1
Retired / Nolle Prosequi	0	0	0	0	0	0	0	0
Complaint Substantiated Status Offender	0	0	0	0	0	0	0	0
Complaint Substantiated Dependent/Neglect	0	0	0	0	0	0	0	0
Complaint Substantiated Abused	0	0	0	0	0	0	0	0
Complaint Substantiated Mentally III	0	0	0	0	0	0	0	0
Informal Adjustment	0	0	0	0	0	0	0	0
Transfer to Adult Court Hearing	0	0	0	0	0	0	0	0
Charges Cleared by Transfer to Adult Court	0	0	0	0	0	0	0	0
Special Proceeding	0	0	0	0	0	0	0	0
Review Concluded	0	0	0	0	0	0	0	0
Case Held Open	0	0	0	0	0	0	0	0
Unknown	0	0	0	0	0	0	0	0
Totals	156	98	9	52	19	3	8	345
Offenses Against Property Pretrial Diversion	127	28						
Dismissed	82	35	3 1	81 35	18 15	1 1	17 9	
	82 94							178
Complaint Substantiated Delinquent	_	35	1	35	15	1	9	178 174
Complaint Substantiated Delinquent	94	35 49	1 2	35 15	15 8	1 0	9 6	178 174 2
Complaint Substantiated Delinquent Other	94	35 49 0	1 2 0	35 15 2	15 8 0	1 0 0	9 6 0	178 174 2 0
Complaint Substantiated Delinquent Other Retired / Nolle Prosequi	94 0 0	35 49 0 0	1 2 0 0	35 15 2 0	15 8 0 0	1 0 0 0	9 6 0	178 174 2 0
Complaint Substantiated Delinquent Other Retired / Nolle Prosequi Complaint Substantiated Status Offender	94 0 0 0	35 49 0 0	1 2 0 0 0	35 15 2 0	15 8 0 0	1 0 0 0 0	9 6 0 0	178 174 2 0 0
Complaint Substantiated Delinquent Other Retired / Nolle Prosequi Complaint Substantiated Status Offender Complaint Substantiated Dependent/Neglect Complaint Substantiated Abused	94 0 0 0	35 49 0 0 0	1 2 0 0 0 0	35 15 2 0 0	15 8 0 0 0	1 0 0 0 0	9 6 0 0 0	178 174 2 0 0
Complaint Substantiated Delinquent Other Retired / Nolle Prosequi Complaint Substantiated Status Offender Complaint Substantiated Dependent/Neglect	94 0 0 0 0	35 49 0 0 0 0	1 2 0 0 0 0	35 15 2 0 0 0	15 8 0 0 0 0	1 0 0 0 0 0	9 6 0 0 0 0	178 174 2 0 0 0
Complaint Substantiated Delinquent Other Retired / Nolle Prosequi Complaint Substantiated Status Offender Complaint Substantiated Dependent/Neglect Complaint Substantiated Abused Complaint Substantiated Mentally III Informal Adjustment	94 0 0 0 0 0	35 49 0 0 0 0 0	1 2 0 0 0 0 0	35 15 2 0 0 0 0	15 8 0 0 0 0 0 0	1 0 0 0 0 0 0	9 6 0 0 0 0 0	178 174 2 0 0 0 0
Complaint Substantiated Delinquent Other Retired / Nolle Prosequi Complaint Substantiated Status Offender Complaint Substantiated Dependent/Neglect Complaint Substantiated Abused Complaint Substantiated Mentally III	94 0 0 0 0 0 0	35 49 0 0 0 0 0 0	1 2 0 0 0 0 0 0	35 15 2 0 0 0 0 0	15 8 0 0 0 0 0 0 0	1 0 0 0 0 0 0 0	9 6 0 0 0 0 0 0	178 174 2 0 0 0 0 0
Complaint Substantiated Delinquent Other Retired / Nolle Prosequi Complaint Substantiated Status Offender Complaint Substantiated Dependent/Neglect Complaint Substantiated Abused Complaint Substantiated Mentally III Informal Adjustment Transfer to Adult Court Hearing	94 0 0 0 0 0 0 0	35 49 0 0 0 0 0 0 0	1 2 0 0 0 0 0 0 0	35 15 2 0 0 0 0 0 0	15 8 0 0 0 0 0 0 0	1 0 0 0 0 0 0 0 0	9 6 0 0 0 0 0 0	178 174 2 0 0 0 0 0 0
Complaint Substantiated Delinquent Other Retired / Nolle Prosequi Complaint Substantiated Status Offender Complaint Substantiated Dependent/Neglect Complaint Substantiated Abused Complaint Substantiated Mentally III Informal Adjustment Transfer to Adult Court Hearing Charges Cleared by Transfer to Adult Court Special Proceeding	94 0 0 0 0 0 0 0 0	35 49 0 0 0 0 0 0 0	1 2 0 0 0 0 0 0 0 0	35 15 2 0 0 0 0 0 0 0	15 8 0 0 0 0 0 0 0 0	1 0 0 0 0 0 0 0 0	9 6 0 0 0 0 0 0 0	178 174 2 0 0 0 0 0 0 0
Complaint Substantiated Delinquent Other Retired / Nolle Prosequi Complaint Substantiated Status Offender Complaint Substantiated Dependent/Neglect Complaint Substantiated Abused Complaint Substantiated Mentally III Informal Adjustment Transfer to Adult Court Hearing Charges Cleared by Transfer to Adult Court	94 0 0 0 0 0 0 0 0 0	35 49 0 0 0 0 0 0 0 0	1 2 0 0 0 0 0 0 0 0 0	35 15 2 0 0 0 0 0 0 0 0	15 8 0 0 0 0 0 0 0 0	1 0 0 0 0 0 0 0 0 0	9 6 0 0 0 0 0 0 0	178 174 2 0 0 0 0 0 0 0 0 0 0
Complaint Substantiated Delinquent Other Retired / Nolle Prosequi Complaint Substantiated Status Offender Complaint Substantiated Dependent/Neglect Complaint Substantiated Abused Complaint Substantiated Mentally III Informal Adjustment Transfer to Adult Court Hearing Charges Cleared by Transfer to Adult Court Special Proceeding Review Concluded	94 0 0 0 0 0 0 0 0 0 0	35 49 0 0 0 0 0 0 0 0 0	1 2 0 0 0 0 0 0 0 0 0	35 15 2 0 0 0 0 0 0 0 0 0	15 8 0 0 0 0 0 0 0 0 0	1 0 0 0 0 0 0 0 0 0	9 6 0 0 0 0 0 0 0	275 178 174 2 0 0 0 0 0 0 0 0 0 0 0

	White Male	African American Male	Other Race Male	White Female	African American Female	Other Race Female	Unknown Race or Sex	Total
Illegal Conduct								
Complaint Substantiated Delinquent	203	121	8	43	10	1	7	393
Dismissed	176	72	2	56	24	1	20	351
Pretrial Diversion	169	51	3	62	19	0	32	336
Transfer to Adult Court Hearing	4	0	0	0	0	0	0	4
Complaint Substantiated Status Offender	2	0	0	0	0	0	0	2
Other	0	0	0	1	1	0	0	2
Retired / Nolle Prosequi	0	0	0	0	0	0	0	0
Complaint Substantiated Dependent/Neglect	0	0	0	0	0	0	0	0
Complaint Substantiated Abused	0	0	0	0	0	0	0	0
Complaint Substantiated Mentally III	0	0	0	0	0	0	0	0
Informal Adjustment	0	0	0	0	0	0	0	0
Charges Cleared by Transfer to Adult Court	0	0	0	0	0	0	0	0
Special Proceeding	0	0	0	0	0	0	0	0
Review Concluded	0	0	0	0	0	0	0	0
Case Held Open	0	0	0	0	0	0	0	0
Unknown	0	0	0	0	0	0	0	0
Totals	554	244	13	162	54	2	59	1,088
Status Offenses Complaint Substantiated Status Offender Dismissed	241 166	70 48	13 10	127 116	37 29	15 5	41 27	544 401
Other	36	1	10	36	5	4	40	123
Pretrial Diversion	22	4	0	10	2	1	40	43
Complaint Substantiated Delinquent	19	4	1	7	1	0	0	43
		4	ı	1			U	22
Transfor to Adult Court Hearing		^	Λ	0	Λ		Λ	
Transfer to Adult Court Hearing	1	0	0	0	0	0	0	1
Retired / Nolle Prosequi	0	0	0	0	0	0	0	1 0
Retired / Nolle Prosequi Complaint Substantiated Dependent/Neglect	0	0 0	0 0	0 0	0 0	0	0	1 0 0
Retired / Nolle Prosequi Complaint Substantiated Dependent/Neglect Complaint Substantiated Abused	0 0 0	0 0 0	0 0 0	0 0 0	0 0 0	0 0	0 0	1 0 0
Retired / Nolle Prosequi Complaint Substantiated Dependent/Neglect Complaint Substantiated Abused Complaint Substantiated Mentally III	0 0 0 0	0 0 0 0	0 0 0 0	0 0 0 0	0 0 0 0	0 0 0 0	0 0 0 0	1 0 0 0
Retired / Nolle Prosequi Complaint Substantiated Dependent/Neglect Complaint Substantiated Abused Complaint Substantiated Mentally III Informal Adjustment	0 0 0 0	0 0 0 0	0 0 0 0	0 0 0 0	0 0 0 0	0 0 0 0	0 0 0 0	1 0 0 0 0
Retired / Nolle Prosequi Complaint Substantiated Dependent/Neglect Complaint Substantiated Abused Complaint Substantiated Mentally III Informal Adjustment Charges Cleared by Transfer to Adult Court	0 0 0 0 0	0 0 0 0 0	0 0 0 0 0	0 0 0 0 0	0 0 0 0 0	0 0 0 0 0	0 0 0 0 0	1 0 0 0 0 0
Retired / Nolle Prosequi Complaint Substantiated Dependent/Neglect Complaint Substantiated Abused Complaint Substantiated Mentally III Informal Adjustment Charges Cleared by Transfer to Adult Court Special Proceeding	0 0 0 0 0 0	0 0 0 0 0 0	0 0 0 0 0 0	0 0 0 0 0 0	0 0 0 0 0 0	0 0 0 0 0 0	0 0 0 0 0	1 0 0 0 0 0 0
Retired / Nolle Prosequi Complaint Substantiated Dependent/Neglect Complaint Substantiated Abused Complaint Substantiated Mentally III Informal Adjustment Charges Cleared by Transfer to Adult Court Special Proceeding Review Concluded	0 0 0 0 0 0 0	0 0 0 0 0 0 0	0 0 0 0 0 0	0 0 0 0 0 0	0 0 0 0 0 0 0	0 0 0 0 0 0	0 0 0 0 0 0	1 0 0 0 0 0 0 0
Retired / Nolle Prosequi Complaint Substantiated Dependent/Neglect Complaint Substantiated Abused Complaint Substantiated Mentally III Informal Adjustment Charges Cleared by Transfer to Adult Court Special Proceeding Review Concluded Case Held Open	0 0 0 0 0 0 0	0 0 0 0 0 0 0	0 0 0 0 0 0 0	0 0 0 0 0 0 0	0 0 0 0 0 0 0 0	0 0 0 0 0 0 0	0 0 0 0 0 0 0	32 1 0 0 0 0 0 0 0 0 0
<u> </u>	0 0 0 0 0 0 0	0 0 0 0 0 0 0	0 0 0 0 0 0	0 0 0 0 0 0	0 0 0 0 0 0 0	0 0 0 0 0 0	0 0 0 0 0 0	

	White Male	African American Male	Other Race Male	White Female	African American Female	Other Race Female	Unknown Race or Sex	Total
Dependency/Neglect								
Dismissed	0	0	0	0	0	0	0	0
Retired / Nolle Prosequi	0	0	0	0	0	0	0	0
Complaint Substantiated Delinquent	0	0	0	0	0	0	0	0
Complaint Substantiated Status Offender	0	0	0	0	0	0	0	0
Complaint Substantiated Dependent/Neglect	0	0	0	0	0	0	0	C
Complaint Substantiated Abused	0	0	0	0	0	0	0	0
Complaint Substantiated Mentally III	0	0	0	0	0	0	0	0
Informal Adjustment	0	0	0	0	0	0	0	0
Pretrial Diversion	0	0	0	0	0	0	0	0
Transfer to Adult Court Hearing	0	0	0	0	0	0	0	0
Charges Cleared by Transfer to Adult Court	0	0	0	0	0	0	0	0
Special Proceeding	0	0	0	0	0	0	0	C
Review Concluded	0	0	0	0	0	0	0	C
Case Held Open	0	0	0	0	0	0	0	(
Unknown	0	0	0	0	0	0	0	(
Other	0	0	0	0	0	0	0	0
Totals	0	0	0	0	0	0	0	0
Other Violation Proceedings Dismissed Retired / Nolle Prosequi	0	0	0	0	0	0	0	0
Complaint Substantiated Delinquent	0	0	0	0	0	0	0	C
Complaint Substantiated Status Offender	0	0	0	0	0	0	0	(
Complaint Substantiated Dependent/Neglect	0	0	0	0	0	0	0	(
Complaint Substantiated Abused	0	0	0	0	0	0	0	(
Complaint Substantiated Mentally III	0	0	0	0	0	0	0	0
Informal Adjustment	0	0	0	0	0	0	0	(
	0	0	0	0	0	0	0	0
	-		_	_	_	_	_	
Transfer to Adult Court Hearing	0	0	0	0	0	0	0	0
Transfer to Adult Court Hearing Charges Cleared by Transfer to Adult Court	0	0	0	0	0	0	0	0
Transfer to Adult Court Hearing Charges Cleared by Transfer to Adult Court Special Proceeding	0 0	0 0 0	0 0	0	0 0	0	0 0	0
Transfer to Adult Court Hearing Charges Cleared by Transfer to Adult Court Special Proceeding Review Concluded	0 0 0 0	0 0 0	0 0 0	0 0 0	0 0 0	0 0 0	0 0 0	0
Pretrial Diversion Transfer to Adult Court Hearing Charges Cleared by Transfer to Adult Court Special Proceeding Review Concluded Case Held Open	0 0 0 0	0 0 0 0	0 0 0 0	0 0 0 0	0 0 0 0	0 0 0 0	0 0 0 0	0 0 0 0
Transfer to Adult Court Hearing Charges Cleared by Transfer to Adult Court Special Proceeding Review Concluded Case Held Open Unknown	0 0 0 0 0	0 0 0 0 0	0 0 0 0	0 0 0 0	0 0 0 0	0 0 0 0	0 0 0 0	0 0 0 0
Transfer to Adult Court Hearing Charges Cleared by Transfer to Adult Court Special Proceeding Review Concluded	0 0 0 0	0 0 0 0	0 0 0	0 0 0 0	0 0 0 0	0 0 0 0	0 0 0 0	0 0 0 0 0 0

	White Male	African American Male	Other Race Male	White Female	African American Female	Other Race Female	Unknown Race or Sex	Total
<u>Parentage</u>								
Dismissed	0	0	0	0	0	0	0	0
Retired / Nolle Prosequi	0	0	0	0	0	0	0	0
Complaint Substantiated Delinquent	0	0	0	0	0	0	0	0
Complaint Substantiated Status Offender	0	0	0	0	0	0	0	0
Complaint Substantiated Dependent/Neglect	0	0	0	0	0	0	0	0
Complaint Substantiated Abused	0	0	0	0	0	0	0	0
Complaint Substantiated Mentally III	0	0	0	0	0	0	0	0
Informal Adjustment	0	0	0	0	0	0	0	0
Pretrial Diversion	0	0	0	0	0	0	0	0
Transfer to Adult Court Hearing	0	0	0	0	0	0	0	0
Charges Cleared by Transfer to Adult Court	0	0	0	0	0	0	0	0
Special Proceeding	0	0	0	0	0	0	0	0
Review Concluded	0	0	0	0	0	0	0	0
Case Held Open	0	0	0	0	0	0	0	0
Unknown	0	0	0	0	0	0	0	0
Other	0	0	0	0	0	0	0	0
Totals	0	0	0	0	0	0	0	0
Special Proceedings								
Dismissed Patired / Nolla Prosequi	0	0	0	0	0	0	0	
Retired / Nolle Prosequi	0	0	0	0	0	0	0	0
Retired / Nolle Prosequi Complaint Substantiated Delinquent	0	0 0	0 0	0 0	0 0	0	0 0	0
Retired / Nolle Prosequi Complaint Substantiated Delinquent Complaint Substantiated Status Offender	0 0 0	0 0 0	0 0 0	0 0 0	0 0 0	0 0 0	0 0 0	0 0 0
Retired / Nolle Prosequi Complaint Substantiated Delinquent Complaint Substantiated Status Offender Complaint Substantiated Dependent/Neglect	0 0 0 0	0 0 0 0	0 0 0 0	0 0 0 0	0 0 0 0	0 0 0 0	0 0 0 0	0 0 0
Retired / Nolle Prosequi Complaint Substantiated Delinquent Complaint Substantiated Status Offender Complaint Substantiated Dependent/Neglect Complaint Substantiated Abused	0 0 0 0	0 0 0 0	0 0 0 0	0 0 0 0	0 0 0 0	0 0 0 0	0 0 0 0	0 0 0 0
Retired / Nolle Prosequi Complaint Substantiated Delinquent Complaint Substantiated Status Offender Complaint Substantiated Dependent/Neglect Complaint Substantiated Abused Complaint Substantiated Mentally III	0 0 0 0 0	0 0 0 0 0	0 0 0 0 0	0 0 0 0 0	0 0 0 0 0	0 0 0 0 0	0 0 0 0 0	0 0 0 0
Retired / Nolle Prosequi Complaint Substantiated Delinquent Complaint Substantiated Status Offender Complaint Substantiated Dependent/Neglect Complaint Substantiated Abused Complaint Substantiated Mentally III Informal Adjustment	0 0 0 0 0 0	0 0 0 0 0 0	0 0 0 0 0	0 0 0 0 0 0	0 0 0 0 0 0	0 0 0 0 0 0	0 0 0 0 0 0	0 0 0 0 0
Retired / Nolle Prosequi Complaint Substantiated Delinquent Complaint Substantiated Status Offender Complaint Substantiated Dependent/Neglect Complaint Substantiated Abused Complaint Substantiated Mentally III Informal Adjustment Pretrial Diversion	0 0 0 0 0 0 0	0 0 0 0 0 0 0	0 0 0 0 0 0 0	0 0 0 0 0 0	0 0 0 0 0 0 0	0 0 0 0 0 0	0 0 0 0 0 0 0	0 0 0 0 0 0
Retired / Nolle Prosequi Complaint Substantiated Delinquent Complaint Substantiated Status Offender Complaint Substantiated Dependent/Neglect Complaint Substantiated Abused Complaint Substantiated Mentally III Informal Adjustment Pretrial Diversion Transfer to Adult Court Hearing	0 0 0 0 0 0 0	0 0 0 0 0 0 0	0 0 0 0 0 0 0	0 0 0 0 0 0 0	0 0 0 0 0 0 0	0 0 0 0 0 0 0	0 0 0 0 0 0 0	0 0 0 0 0 0 0
Retired / Nolle Prosequi Complaint Substantiated Delinquent Complaint Substantiated Status Offender Complaint Substantiated Dependent/Neglect Complaint Substantiated Abused Complaint Substantiated Mentally III Informal Adjustment Pretrial Diversion Transfer to Adult Court Hearing Charges Cleared by Transfer to Adult Court	0 0 0 0 0 0 0 0	0 0 0 0 0 0 0 0	0 0 0 0 0 0 0 0	0 0 0 0 0 0 0 0	0 0 0 0 0 0 0 0	0 0 0 0 0 0 0 0	0 0 0 0 0 0 0 0	0 0 0 0 0 0 0
Retired / Nolle Prosequi Complaint Substantiated Delinquent Complaint Substantiated Status Offender Complaint Substantiated Dependent/Neglect Complaint Substantiated Abused Complaint Substantiated Mentally III Informal Adjustment Pretrial Diversion Transfer to Adult Court Hearing Charges Cleared by Transfer to Adult Court Special Proceeding	0 0 0 0 0 0 0 0 0	0 0 0 0 0 0 0 0	0 0 0 0 0 0 0 0	0 0 0 0 0 0 0 0 0	0 0 0 0 0 0 0 0	0 0 0 0 0 0 0 0 0	0 0 0 0 0 0 0 0	0 0 0 0 0 0 0 0
Retired / Nolle Prosequi Complaint Substantiated Delinquent Complaint Substantiated Status Offender Complaint Substantiated Dependent/Neglect Complaint Substantiated Abused Complaint Substantiated Mentally III Informal Adjustment Pretrial Diversion Transfer to Adult Court Hearing Charges Cleared by Transfer to Adult Court Special Proceeding Review Concluded	0 0 0 0 0 0 0 0 0	0 0 0 0 0 0 0 0 0	0 0 0 0 0 0 0 0 0	0 0 0 0 0 0 0 0 0	0 0 0 0 0 0 0 0 0	0 0 0 0 0 0 0 0 0	0 0 0 0 0 0 0 0	0 0 0 0 0 0 0 0 0
Retired / Nolle Prosequi Complaint Substantiated Delinquent Complaint Substantiated Status Offender Complaint Substantiated Dependent/Neglect Complaint Substantiated Abused Complaint Substantiated Mentally III Informal Adjustment Pretrial Diversion Transfer to Adult Court Hearing Charges Cleared by Transfer to Adult Court Special Proceeding Review Concluded Case Held Open	0 0 0 0 0 0 0 0 0 0	0 0 0 0 0 0 0 0 0 0	0 0 0 0 0 0 0 0 0	0 0 0 0 0 0 0 0 0 0	0 0 0 0 0 0 0 0 0 0	0 0 0 0 0 0 0 0 0	0 0 0 0 0 0 0 0 0	0 0 0 0 0 0 0 0 0
Retired / Nolle Prosequi Complaint Substantiated Delinquent Complaint Substantiated Status Offender Complaint Substantiated Dependent/Neglect Complaint Substantiated Abused Complaint Substantiated Mentally III	0 0 0 0 0 0 0 0 0	0 0 0 0 0 0 0 0 0	0 0 0 0 0 0 0 0 0	0 0 0 0 0 0 0 0 0	0 0 0 0 0 0 0 0 0	0 0 0 0 0 0 0 0 0	0 0 0 0 0 0 0 0	0 0 0 0 0 0 0 0 0 0 0 0

	White Male	African American Male	Other Race Male	White Female	African American Female	Other Race Female	Unknown Race or Sex	Total
<u>Other</u>								
Complaint Substantiated Delinquent	13	9	1	3	2	0	0	28
Pretrial Diversion	13	3	0	3	0	0	3	22
Dismissed	8	5	1	1	0	0	0	15
Complaint Substantiated Status Offender	3	1	0	3	0	0	0	7
Retired / Nolle Prosequi	0	0	0	0	0	0	0	0
Complaint Substantiated Dependent/Neglect	0	0	0	0	0	0	0	0
Complaint Substantiated Abused	0	0	0	0	0	0	0	0
Complaint Substantiated Mentally III	0	0	0	0	0	0	0	0
Informal Adjustment	0	0	0	0	0	0	0	0
Transfer to Adult Court Hearing	0	0	0	0	0	0	0	0
Charges Cleared by Transfer to Adult Court	0	0	0	0	0	0	0	0
Special Proceeding	0	0	0	0	0	0	0	0
Review Concluded	0	0	0	0	0	0	0	0
Case Held Open	0	0	0	0	0	0	0	0
Unknown	0	0	0	0	0	0	0	0
Other	0	0	0	0	0	0	0	0
Totals	37	18	2	10	2	0	3	72
All Action Totals	1,535	599	55	653	190	32	214	3,278

Children Transferred to Adult Court by Age at Disposition Date, Race and Sex for CY 2008 Total Children = 1,847

	White Male	African American Male	Other Race Male	White Female	African American Female	Other Race Female	Unknown Race or Sex	Total	% of All Children Referred
Age Under 1	0	0	0	0	0	0	0	0	0.00%
Age 1	0	0	0	0	0	0	0	0	0.00%
Age 2	0	0	0	0	0	0	0	0	0.00%
Age 3	0	0	0	0	0	0	0	0	0.00%
Age 4	0	0	0	0	0	0	0	0	0.00%
Age 5	0	0	0	0	0	0	0	0	0.00%
Age 6	0	0	0	0	0	0	0	0	0.00%
Age 7	0	0	0	0	0	0	0	0	0.00%
Age 8	0	0	0	0	0	0	0	0	0.00%
Age 9	0	0	0	0	0	0	0	0	0.00%
Age 10	0	0	0	0	0	0	0	0	0.00%
Age 11	0	0	0	0	0	0	0	0	0.00%
Age 12	0	0	0	0	0	0	0	0	0.00%
Age 13	0	0	0	0	0	0	0	0	0.00%
Age 14	0	0	0	0	0	0	0	0	0.00%
Age 15	0	0	0	0	0	0	0	0	0.00%
Age 16	0	0	0	0	0	0	0	0	0.00%
Age 17	0	0	0	0	0	0	0	0	0.00%
Age 18	0	0	0	0	0	0	0	0	0.00%
Age 19 and Over	0	0	0	0	0	0	0	0	0.00%
Totals	0	0	0	0	0	0	0	0	

Total Children Transferred to Adult Court


Outcomes by Type Of Disposition, Race and Sex for CY 2008

	White Male	African American Male	Other Race Male	White Female	African American Female	Other Race Female	Unknown Race or Sex	Tota
General Action Codes								
Probation to Parents	706	293	33	314	95	15	95	1,551
Case Dismissed	420	158	18	238	78	11	93	1,010
Held Open For Review	249	86	8	142	41	3	47	57
No Contact Order	136	73	5	108	32	1	26	38
Supervision / Probation to Juvenile Court	177	82	13	45	14	0	7	33
Public Service	75	30	6	63	25	1	19	21
Referral to Another Entity for Superv/Servc	63	10	4	23	7	4	12	12
Referred for Alcohol and Drug Counseling	68	10	2	17	1	0	10	10
Referred to Alternative School	51	15	2	26	3	1	7	10
Restitution	42	21	3	17	9	0	5	9
Referred to Alcohol Safety School	50	10	1	10	2	0	2	7
Fine	28	7	0	15	6	1	3	6
Referred for Mental Health Counseling	19	5	2	12	6	1	0	4
House Arrest	16	17	0	6	0	0	0	3
Court Defined Curfew	0	0	0	2	0	0	0	
Private Mental Health Placement	0	0	0	1	0	0	0	
Case Retired or Nolle Prosequi	0	0	0	0	0	0	0	
Warned / Counseled	0	0	0	0	0	0	0	
Referred to Private Child Agency	0	0	0	0	0	0	0	
Referred to Defensive Driving School	0	0	0	0	0	0	0	
Referral to Juvenile Court Educ-Based Pgm	0	0	0	0	0	0	0	
Driver's License Held Informally	0	0	0	0	0	0	0	
Voluntary Placement with DMHMR	0	0	0	0	0	0	0	
Private MR Placement	0	0	0	0	0	0	0	
Placement with City/Cnty Agcy/Facility	0	0	0	0	0	0	0	
Placement with Relative / Other Individual	0	0	0	0	0	0	0	
Runaway Returned	0	0	0	0	0	0	0	
Injunction Other than No Contact Order	0	0	0	0	0	0	0	
Dismissed from Informal Adjustment	0	0	0	0	0	0	0	
Dismissed from Pretrial Diversion	0	0	0	0	0	0	0	
Released from Probation	0	0	0	0	0	0	0	
Totals	2,100	817	97	1,039	319	38	326	4,73

Outcomes by Type Of Disposition, Race and Sex for CY 2008

210 49 23 11 6 2 0 0 0 0 0 0 0 0 0	24 0 1 0 0 0 0 0 0 0 0 0 0 0 0 2 5	178 10 7 3 3 0 0 0 0 0 0 0	55 2 12 1 0 0 0 0 0 0 0 0	13 0 2 0 0 0 0 0 0 0	46 0 1 1 0 0 0 0 0 0	994 118 69 32 11 4 00
49 23 11 6 2 0 0 0 0 0 0 0	0 1 0 0 0 0 0 0 0 0	10 7 3 3 0 0 0 0 0 0 0	2 12 1 0 0 0 0 0 0 0 0	0 2 0 0 0 0 0 0 0	0 1 1 0 0 0 0 0 0	118 69 32 111 2 0 0
49 23 11 6 2 0 0 0 0 0 0 0	0 1 0 0 0 0 0 0 0 0	10 7 3 3 0 0 0 0 0 0 0	2 12 1 0 0 0 0 0 0 0 0	0 2 0 0 0 0 0 0 0	0 1 1 0 0 0 0 0 0	118 69 32 111 4 0 0
23 11 6 2 0 0 0 0 0 0 0	1 0 0 0 0 0 0 0 0	7 3 3 0 0 0 0 0 0 0	12 1 0 0 0 0 0 0 0 0	2 0 0 0 0 0 0 0	1 1 0 0 0 0 0 0 0	69 32 11 2 () () ()
11 6 2 0 0 0 0 0 0 0	0 0 0 0 0 0 0 0	3 3 0 0 0 0 0 0 0	1 0 0 0 0 0 0 0 0	0 0 0 0 0 0 0	1 0 0 0 0 0 0 0	32 11 2 () () ()
6 2 0 0 0 0 0 0 0 0	0 0 0 0 0 0 0	3 0 0 0 0 0 0 0	0 0 0 0 0 0 0	0 0 0 0 0 0	0 0 0 0 0 0 0	11
2 0 0 0 0 0 0 0 0	0 0 0 0 0 0	0 0 0 0 0 0 0	0 0 0 0 0 0 0	0 0 0 0 0 0	0 0 0 0 0 0	(
0 0 0 0 0 0 0	0 0 0 0 0 0	0 0 0 0 0 0	0 0 0 0 0 0	0 0 0 0 0 0	0 0 0 0 0	
0 0 0 0 0 0	0 0 0 0 0	0 0 0 0 0	0 0 0 0 0	0 0 0 0	0 0 0 0	
0 0 0 0 0 0	0 0 0 0	0 0 0 0	0 0 0 0 0	0 0 0 0	0 0 0 0	
0 0 0 0	0 0 0 0	0 0 0 0	0 0 0	0 0 0	0 0 0	(
0 0	0 0 0	0 0	0 0 0	0	0	
0	0 0	0	0	0	0	
0	0	0	0			
				•	0	(
301	25	201		15	48	1,22
280	37 0	317 0	95 0	15 0	86 0	1,54
						1,540
					_	
		0	0	0	0	
		-				
	0			0	_	
	0			0		
0	0	0	0	0	0	
0	0	0	0	0	0	
	0	0	0	0	0	
0					0	,
0	0	0	0	0	0	
			0 0 0 0 0 0 0 0 0 0 0 0 0 0 0 0 0 0 0	0 0 0 0 0 0 0 0 0 0 0 0 0 0 0 0 0 0 0 0 0 0 0 0 0 0 0 0 0 0 0 0 0 0 0 0 0 0 0 0 0 0 0 0 0 0 0 0 0 0 0 0 0 0 0 0 0 0 0 0 0 0 0 0 0 0 0 0	0 0 0 0 0 0 0 0 0 0 0 0 0 0 0 0 0 0 0 0 0 0 0 0 0 0 0 0 0 0 0 0 0 0 0 0 0 0 0 0 0 0 0 0 0 0 0 0 0 0 0 0 0 0 0 0 0 0 0 0 0 0 0 0 0 0 0 0 0 0 0 0 0 0 0 0 0 0 0 0 0 0 0 0 0 0 0 0 0 0 0 0 0 0 0 0 0 0 <th>0 0</th>	0 0

Breakdown of Referrals by Court Personnel Executing the Action in CY 2008



	Referrals	% of Referrals
Judge	3,278	100.00%
Referee	0	0.00%
YSO	0	0.00%
Other	0	0.00%
Total	3,278	100.00%