

2008

State of Tennessee

Annual Juvenile Court Statistical Report

Scott County Breakdown

TABLE OF CONTENTS

Report Numbers Listed Below are shown at the Bottom of each Report, followed by the Report Page Number

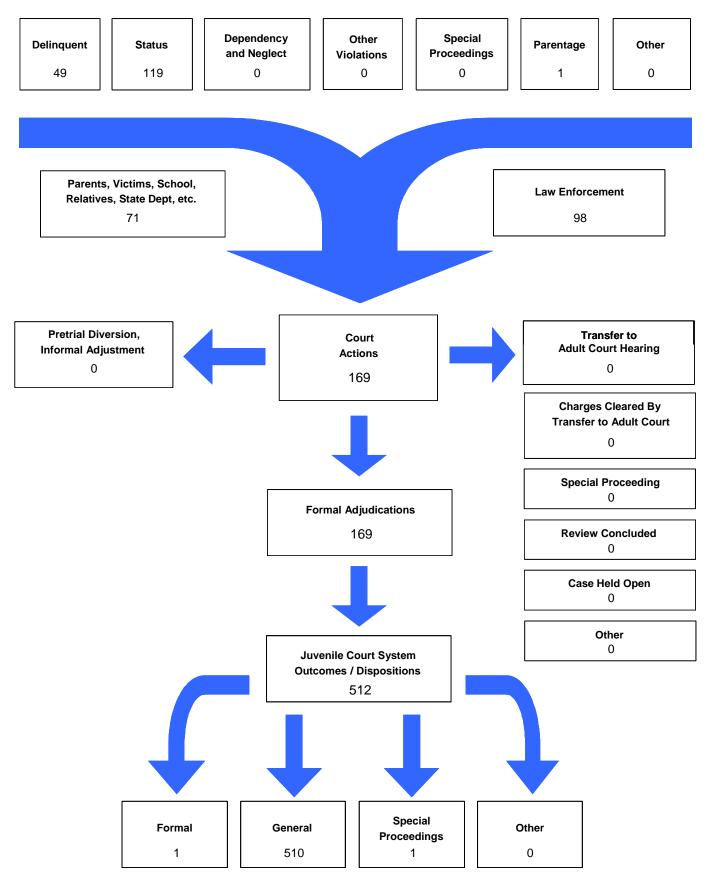
Juvenile Court Referral Process Chart – The Juvenile Court Referral Process Chart – Referrals by Type of Offense Chart – Referrals by Type of Offense Chart – Referrals by Type of Offense Children and Referral Courts by Race and Sax Table – Children with Delinquent Referrals by Race and Sax Table – Children with Delinquent Referrals by Race and Sax Table – Children with Dependency/Neglect/Abuse Allagations by Race and Sax Table – Children with Dependency/Neglect/Abuse Allagations by Race and Sax Table – Referrals Delinquent Referrals by Race and Sax Table – Referrals Delenquent Referrals by Race and Sax Table – Referrals Delenquent Referrals by Race and Sax Table – Referrals Delenquent Referrals by Race and Sax Table – Referrals Delenquent Referrals by Race and Sax Table – Referrals Delenquent Referrals by Race and Sax Table – Referrals Delenquent Referrals by Race and Sax Table – Children Referred by Race and Sax Table/Chart – Children Referred by Race and Sax Table – Referrals by Type of Offense, Age Group, Race and Sax Table/Chart – Children Referred by Race and Sax Table – Children Enrolled in School Table – Referrals by Type of Offense, Race and Sax Table – Children Enrolled in School Table – Children Enrol		Report Number
Chart - Delinquent, Dependent/Neglect/Abuse, and Status/Unruly Referrals 2 Chart - Referrals by Type of Offense 3 Chart - Referrals to Y Status/Unruly Offenses 4 Children and Referral Counts by Race and Sex 5 Table - Children with Dependency/Neglect/Abuse Allegations by Race and Sex 5 Table - Children with Dependency/Neglect/Abuse Allegations by Race and Sex 6 Table - Referrals Delinquent Referrals by Race and Sex 6 Table - Referrals Status/Unruly Referrals by Race and Sex 6 Table - Referrals Dependency/Neglect/Abuse Allegations by Race and Sex 6 Table - Referrals Status/Unruly Referrals by Race and Sex 6 Table/Chart - Children etferred by Age, Race and Sex 7 Table/Chart - Children of Hispanic Origin by Race and Sex 9 Table/Chart - Children of Hispanic Origin by Race and Sex 10 Table/Chart - Children of Hispanic Origin by Race and Sex 10 Table - Referrals by Type of Offense, Age Group, Race and Sex 10 Table - Chart - Living Arrangement at Time of Referral to Juvenile Court 13 Table - Chart - Children etferral by Race and Sex 13 Table - Chart - Envinde in School 13 Table - Children Torolled in School 1	Juvenile Court Referral Process	
Chart - Referrals by Type of Offense3Chart - Referrals for Status/Unruly Offenses4Children and Referral Counts by Race and Sex5Table - Children with Dependency/Neglect/Abuse Allegations by Race and Sex5Table - Children with Dependency/Neglect/Abuse Allegations by Race and Sex6Table - Referrals Status/Unruly Referrals by Race and Sex6Table - Referrals Status/Unruly Referrals by Race and Sex6Table - Referrals Status/Unruly Referrals by Race and Sex6Table - Referrals Dependency/Neglect/Abuse Allegations by Race and Sex6Table/Chart - Referrals by Age Group, Race and Sex7Table/Chart - Children Referred by Age, Race and Sex9Table/Chart - Children Referred by Age, Race and Sex9Table/Chart - Children of Hispanic Origin by Race and Sex9Table/Chart - Living Arrangement at Time of Referral10Table/Chart - Living Arrangement at Time of Referral to Juvenile Court11Uving Arrangement of the Children by Race and Sex13Table/Chart - Children Enrolled in School13Table/Chart - Living Arrangement at Time of Referral/Offense13Table/Chart - Children Enrolled in Special Education13Referral Reasons by Type of Offense, Race and Sex16Table - Referrals by Class and Type of Offense, Race and Sex16Table - Children Enrolled in Special Education13Referral Reasons by Sex and Class of Referral/Offense16Table - Top 4 Referral Reasons by Sex and Race17Table - Top 4 Referral Reasons by Sex, Race a	Chart – The Juvenile Court Referral Process	1
Chart – Referrals for Status/Unruly Offenses 4 Children and Referral Counts by Race and Sex 5 Table – Children with Deinquert Referrals by Race and Sex 5 Table – Children with Deindency/Neglect/Abuse Allegations by Race and Sex 6 Table – Children with Deindency/Neglect/Abuse Allegations by Race and Sex 6 Table – Children with Deindency/Neglect/Abuse Allegations by Race and Sex 6 Table – Children with Deindency/Neglect/Abuse Allegations by Race and Sex 6 Table/Chart – Referrals by Age Group, Race and Sex 6 Table/Chart – Children Referred by Age, Race and Sex 8 Table/Chart – Children Referred by Race and Sex 8 Table/Chart – Children Referred by Race and Sex 9 Table/Chart – Children of Hispanic Origin by Race and Sex 10 Table/Chart – Children of Hispanic Origin by Race and Sex 11 Table/Chart – Living Arrangement at Time of Referral by Lace and Sex 13 Table – Children Enrolled in Special Education 13 Table – Children Enrolled in Special Education 13 Table – Children Enrolled in Special Education 14 Table – Children Enrolled in Special Education 15 Referral Normal by Race and Sex 14	Chart – Delinquent, Dependent/Neglect/Abuse, and Status/Unruly Referrals	2
Children and Referral Counts by Race and Sex 5 Table - Children with Delinquent Referrals by Race and Sex 5 Table - Children with Dependency/Neglect/Abuse Allegations by Race and Sex 6 Table - Referrals Delinquent Referrals by Race and Sex 6 Table - Referrals Dependency/Neglect/Abuse Allegations by Race and Sex 6 Table - Referrals Dependency/Neglect/Abuse Allegations by Race and Sex 6 Table/Chart - Referrals by Race and Sex 7 Table/Chart - Children Referred by Age, Race and Sex 9 Table/Chart - Children Referred by Race and Sex 9 Table/Chart - Children of Hispanic Origin by Race and Sex 9 Table/Chart - Children of Offense, Age Group, Race and Sex 10 Table/Chart - Children of Offense, Age Group, Race and Sex 10 Table - Referrals by Type of Offense, Age Group, Race and Sex 10 Table - Children far Itime of Referral by Race and Sex 13 Table - Children Enrolled in School	Chart – Referrals by Type of Offense	3
Table - Children with Delinquent Referrals by Race and Sex5Table - Children with Status/Unruly Referrals by Race and Sex5Table - Children with Dependency/Neglect/Abuse Allegations by Race and Sex6Table - Referrals Delinquent Referrals by Race and Sex6Table - Referrals Dependency/Neglect/Abuse Allegations by Race and Sex6Table - Referrals Dependency/Neglect/Abuse Allegations by Race and Sex6Table/Chart - Children Referred by Age, Race and Sex7Table/Chart - Children Referred by Age ace and Sex9Table/Chart - Children Referred by Race and Sex9Table/Chart - Children Referred by Race and Sex10Table/Chart - Children Referred by Race and Sex12School Status of Individual Children at Time of Referral by Lace and Sex13Table - Children Enrolled in School13Table - Children Enrolled in School13Table - Children Enrolled in Special Education16Referral Reasons by Type of Offense Race and Sex16Table - Referrals by Race and Sex16Table - Referrals by Race and Sex16Table - Children Enrolled in School13Table - Children Enrolled in Special Education16Referral Reasons by Type of Offense Race and Sex16Table - Referrals by Lace and Sex16Tab	Chart – Referrals for Status/Unruly Offenses	4
Table - Children with Status/Unruly Referrals by Race and Sex5Table - Children with Dependency/Neglect/Abuse Allegations by Race and Sex6Table - Referrals Delinquent Referrals by Race and Sex6Table - Referrals Status/Unruly Referrals by Race and Sex6Table - Referrals Status/Unruly Referrals by Race and Sex6Table/Chart - Referrals Dependency/Neglect/Abuse Allegations by Race and Sex6Table/Chart - Children Referred by Age, Race and Sex7Table/Chart - Children Referred by Race and Sex8Table/Chart - Children Referred by Race and Sex9Table/Chart - Children of Hispanic Origin by Race and Sex10Table/Chart - Children of Hispanic Origin by Race and Sex11Living Arrangement of the Child at Time of Referral to Juvenile Court12School Status of Individual Children at Time of Referral to Juvenile Court13Table - Children Enrolled in School13Table - Children Enrolled in School13Table - Children Enrolled in School13Table - Referrals by Type of Offense, Race and Sex14Table - Children Enrolled in School13Table - Referrals by Type of Offense, Race and Sex14Table - Children Enrolled in School13Table - Referrals by Type of Offense, Race and Sex16Table - Referral Reasons by Type of Offense, Race and Sex16Table - Referral Reasons by Sex, Race and Sex16Table - Top 4 Referral Reasons by Sex, Race and Sex19Table - Source of Referrals by Race and Sex20Table - Sou	Children and Referral Counts by Race and Sex	
Table - Children with Dependency/Neglect/Abuse Allegations by Race and Sex5Table - Referrals Delinquent Referrals by Race and Sex6Table - Referrals Dependency/Neglect/Abuse Allegations by Race and Sex6Table/Chart - Referrals by Age Group, Race and Sex7Table/Chart - Children Referred by Age, Race and Sex8Table/Chart - Children Referred by Race and Sex8Table/Chart - Children Referred by Race and Sex9Table/Chart - Children Referred by Race and Sex9Table/Chart - Children Referred by Race and Sex9Table/Chart - Children Referred by Race and Sex10Living Arrangement of the Child at Time of Referral12School Status of Individual Children at Time of Referral by Race and Sex13Table - Children Enrolled in School13Table - Referral Reasons by Type of Offense, Race and Sex14Table - Referral Reasons by Type of Offense, Race and Sex16Table - Children Enrolled in School16Table - Referral Reasons by Sex, Race and Sex19Table - Referral Reasons by Sex, Race and Sex19Table - Source of Referrals by Race and Sex19Table - Source of Referrals by Race and Sex19Table - Source of Referrals by Race and Sex20Table - Source of Referrals by Sex and Race19Table - Source of Referrals by Race and S	Table – Children with Delinquent Referrals by Race and Sex	5
Table - Referrals Delinquent Referrals by Race and Sex6Table - Referrals Status/Unruly Referrals by Race and Sex6Table - Referrals Dependency/Neglect/Abuse Allegations by Race and Sex6Table/Chart - Referrals by Age Group, Race and Sex7Table/Chart - Children Referred by Age, Race and Sex8Table/Chart - Children Referred by Age, Race and Sex9Table/Chart - Children Referred by Race and Sex9Table/Chart - Children Referred by Race and Sex10Table/Chart - Children Referred by Race and Sex10Table/Chart - Children Referred by Race and Sex11Living Arrangement of the Child at Time of Referral12School Status of Individual Children by Race and Sex13Table - Last Grade Completed by Children by Race and Sex13Table - Children Enrolled in School13Table - Children Enrolled in School14Table - Children Enrolled in School15Referral Information by Race, Sex and Class of Referral/Offense16Table - Children Enrolled in Special Education18Referral Reasons by Type of Offense, Race and Sex16Table - Children Enrolled in Special Education18Referral Reasons by Type of Offense, Race and Sex16Table - Children Referral Sex Class and Type of Offense, Race and Sex16Table - Top 4 Referral Reasons by Sex and Race17Table - Top 4 Referral	Table – Children with Status/Unruly Referrals by Race and Sex	5
Table - Referrals Status/Unuly Referrals by Race and Sex6Table - Referrals Dependency/Neglect/Abuse Allegations by Race and Sex6Table/Chart - Referrals by Age Group, Race and Sex7Table/Chart - Children Referred by Age, Race and Sex9Table/Chart - Children Referred by Race and Sex9Table/Chart - Children Referred by Race and Sex9Table/Chart - Children of Hispanic Origin by Race and Sex10Table/Chart - Children of Hispanic Origin by Race and Sex11Living Arrangement of the Child at Time of Referral12School Status of Individual Children at Time of Referral to Juvenile Court13Table - Children Enrolled in School13Table - Children Enrolled in School13Table - Children Enrolled in School13Table - Children Enrolled in Special Education13Referral Information by Race, Sex and Class of Referral/Offense14Table - Referral so y Class and Type of Offense, Race and Sex16Table - Referral Reasons by Type, Race and Sex16Table - Referral Reasons by Type, Race and Sex16Table - Referral Reasons by Sex, Race and Sex16Table - Source of Referral Reasons by Sex, Race and Sex19Table - Source of Referral Reasons by Source, Race and Sex19Table - Source of Referral Reasons by Source, Race and Sex10Table - Source of Referral Reasons by Source, Race and Sex12Table - Source of Referral Reasons by Source, Race and Sex12Table - Source of Referral Sons Charges12Table - Sour	Table – Children with Dependency/Neglect/Abuse Allegations by Race and Sex	5
Table - Referrals Dependency/Neglect/Abuse Allegations by Race and Sex6Table/Chart - Referrals by Age Group, Race and Sex7Table/Chart - Children Referred by Age, Race and Sex8Table/Chart - Children Referred by Race and Sex9Table/Chart - Children Referred by Race and Sex10Table/Chart - Children Referred by Race and Sex11Living Arrangement of the Child at Time of Referral12School Status of Individual Children at Time of Referral to Juvenile Court13Table - Last Grade Completed by Children by Race and Sex13Table - Children Enrolled in School13Table - Children Enrolled in School13Table - Children Strade Completed by Children by Race and Sex14Table - Children Enrolled in School13Table - Children Enrolled in School13Table - Children Enrolled in Special Education13Referral Reasons by Type, Race and Sex14Table - Referrals by Class and Type of Offense by Race and Sex14Table - Referral Reasons by Type, Race and Sex15Referral Reasons by Type, Race and Sex16Table - Top 4 Referral Reasons by Sex, Race and Sex16Table - Top 4 Referral Reasons by Sex and Race17Table - Source of Referrals by Race and Sex19Table - Source of Referrals by Race and Sex19Table - Source of Referral Reasons by Source, Race and Sex20Table - Source of Referrals by Type of Offense, Race and Sex21Table - Source of Referrals by Type of Offense, Race and Sex21 <t< td=""><td>Table – Referrals Delinquent Referrals by Race and Sex</td><td>6</td></t<>	Table – Referrals Delinquent Referrals by Race and Sex	6
Table/Chart - Referrals by Age Group, Race and Sex7Table/Chart - Children Referred by Age, Race and Sex8Table/Chart - Children Referred by Race and Sex9Table/Chart - Children Referred by Race and Sex10Table - Referrals by Type of Offense, Age Group, Race and Sex11Living Arrangement of the Child at Time of Referral by Race and Sex12School Status of Individual Children at Time of Referral by Race and Sex13Table - Children Enrolled in School13Table - Children Enrolled in School13Table - Children Enrolled in Special Education13Referral Information by Race, Sex and Class of Referral/Offense14Table - Referrals by Class and Type of Offense, Race and Sex16Table - Referral Reasons by Type of Offense, Race and Sex16Table - Referral Reasons by Sex, Race and Sex16Table - Top 4 Referral Reasons by Sex, Race and Sex19Table - Top 4 Referral Reasons by Sex, Race and Sex19Table - Source of Referrals by Race and Sex19Table - Source of Referral Reasons by Sex, Race and Sex19Table - Source of Referral Reasons by Sex, Race and Sex20Table - Source of Referral Reasons by Sex, Race and Sex21Children Referral Reasons by Sex, Race and Sex20Table - Top 4 Referral Reasons by Sex, Race and Sex20Table - Source of Referrals by Race and Sex20Table - Source of Referrals by Tree of Offense, Race and Sex21Table - Source of Referrals by Tree of Offense, Race and Sex22T	Table – Referrals Status/Unruly Referrals by Race and Sex	6
Table/Chart - Children Referred by Age, Race and Sex8Table/Chart - Children Referred by Race and Sex9Table/Chart - Children of Hispanic Origin by Race and Sex10Table - Referrals by Type of Offense, Age Group, Race and Sex11Living Arrangement of the Child at Time of Referral12Table/Chart - Living Arrangement at Time of Referral by Race and Sex12School Status of Individual Children at Time of Referral to Juvenile Court13Table - Children Enrolled in School13Table - Children Enrolled in Special Education13Referral Information by Race, Sex and Class of Referral/Offense14Table - Referrals by Class and Type of Offense by Race and Sex16Table - Referral Reasons by Type, Race and Sex16Table - Top 4 Referral Reasons by Sex, Race and Sex16Table - Top 4 Referral Reasons by Sex, Race and Sex19Table - Source of Referrals by Race and Sex19Table - Source of Referral Reasons by Source, Race and Sex20Table - Source of Referral Reasons by Source, Race and Sex21Children Referred for Unlawful Carrying/Possession of a Weapon by Age, Race and Sex22Table/Chart - Children Referred for Carrying Weapons on School Property23Intable - Children Referred for Carrying Weapons on School Property23Intable - Referral Neferreal Ferral by Race and Sex22Table - Source of Referral So Tarpe for Carrying Weapons on School Property23Intable - Children Referreal for Carrying Weapons on School Property23Intable - Sind Kost Referra	Table – Referrals Dependency/Neglect/Abuse Allegations by Race and Sex	6
Table/Chart - Children Referred by Race and Sex9Table/Chart - Children of Hispanic Origin by Race and Sex10Table - Referrals by Type of Offense, Age Group, Race and Sex11Living Arrangement of the Child at Time of Referral12School Status of Individual Children at Time of Referral by Race and Sex13Table - Last Grade Completed by Children by Race and Sex13Table - Children Enrolled in School13Table - Children Enrolled in School13Referral Information by Race, Sex and Class of Referral/Offense14Table - Referrals by Type of Offense by Race and Sex15Referral Reasons by Type, Race and Sex16Table - Children Enrolled in School13Table - Children Enrolled in Special Education13Referral Information by Race, Sex and Class of Referral/Offense14Table - Children Enrolled in Special Education15Referral Reasons by Type, Race and Sex16Table - Children Enrolled in Special Education16Table - Children Enrolled in Special Education17Table - Children Referral Reasons by Syse, Race and Sex16Table - Children Referral Reasons by Syse, Race and Sex16Table - Top 4 Referral Reasons by Syse, Race and Sex19Table - Source of Referrals by Race and Sex20Table - Source of Referrals by Type of Offense, Race and Sex20Table - Source of Referrals by Type of Offense, Race and Sex20Table - Source of Referrals by Type of Offense, Race and Sex20Table - Source of Referrals by Typ	Table/Chart – Referrals by Age Group, Race and Sex	7
Table/Chart - Children of Hispanic Origin by Race and Sex10Table - Referrals by Type of Offense, Age Group, Race and Sex11Living Arrangement of the Child at Time of Referral12Table/Chart - Living Arrangement at Time of Referral by Race and Sex12School Status of Individual Children at Time of Referral to Juvenile Court13Table - Last Grade Completed by Children by Race and Sex13Table - Children Enrolled in School13Table - Children Enrolled in Special Education13Referral Information by Race, Sex and Class of Referral/Offense14Table - Referrals by Class and Type of Offense by Race and Sex16Rable - Referral Reasons by Type, Race and Sex16Table - Corp 4 Referral Reasons by Sex and Race17Table - Top 4 Referral Reasons by Sex, Race and Sex18Source of Referrals to the Juvenile Court19Table - Source of Referrals by Race and Sex19Table - Source of Referrals Nace and Sex19Table - Source of Referrals Nace and Sex20Table - Source of Referrals Nace and Sex20Table - Source of Referrals Nace and Sex20Table - Source of Referrals Nace and Sex21Table - Source of Referrals Nace and Sex21Table - Source of Referrals Nace and Sex21Table - Source of Referrals Nace and Sex22Table - Source of Referrals Nace and Sex23Table - Source of Referrals Nace and Sex23Table - Source of Referral Reasons Nace and Sex23Table - Source of Referrals	Table/Chart – Children Referred by Age, Race and Sex	8
Table - Referrals by Type of Offense, Age Group, Race and Sex11Living Arrangement of the Child at Time of Referral12Table/Chart - Living Arrangement at Time of Referral by Race and Sex12School Status of Individual Children at Time of Referral to Juvenile Court13Table - Last Grade Completed by Children by Race and Sex13Table - Children Enrolled in School13Table - Children Enrolled in Special Education13Referral Information by Race, Sex and Class of Referral/Offense14Table - Referrals by Class and Type of Offense by Race and Sex15Referral Reasons by Type, Race and Sex16Table - Referral Reasons by Type of Offense, Race and Sex16Table - Top 4 Referral Reasons by Sex, Race and Type of Offense18Source of Referrals to the Juvenile Court19Table - Source of Referral Reasons by Source, Race and Sex20Table - Source of Referrals by Type of Offense, Race and Sex20Table - Source of Referrals to the Juvenile Court21Children Referral Reasons by Type of Offense, Race and Sex20Table - Source of Referrals to the Juvenile Court21Table - Source of Referrals to the Juvenile Court21Children Referral Reasons by Type of Offense, Race and Sex20Table - Source of Referrals by Trequent Referral Reasons by Source, Race and Sex21Table - Source of Referrals to the Juvenile Court21Table - Source of Referrals by Type of Offense, Race and Sex22Table - Source of Referrals by Type of Offense, Race and Sex22 </td <td>Table/Chart – Children Referred by Race and Sex</td> <td>9</td>	Table/Chart – Children Referred by Race and Sex	9
Living Arrangement of the Child at Time of Referral Table/Chart – Living Arrangement at Time of Referral by Race and Sex 12 School Status of Individual Children at Time of Referral to Juvenile Court Table – Last Grade Completed by Children by Race and Sex 13 Table – Children Enrolled in School 13 Table – Children Enrolled in Special Education 13 Referral Information by Race, Sex and Class of Referral/Offense Table/Chart – Class of Referrals by Race and Sex 14 Table – Referrals by Class and Type of Offense by Race and Sex 15 Referral Reasons by Type, Race and Sex 16 Table – Referral Reasons by Type of Offense, Race and Sex 16 Table – Referral Reasons by Sex, and Race 177 Table – Top 4 Referral Reasons by Sex, Race and Sex 16 Table – Top 4 Referral Reasons by Sex, Race and Type of Offense 178 Table – Source of Referrals to the Juvenile Court 178 Table – Source of Referrals by Race and Sex 19 Table – Source of Referrals by Race and Sex 19 Table – Source of Referrals by Race and Sex 19 Table – Source of Referrals by Race and Sex 20 Table – Source of Referrals to the Juvenile Court 20 Table – Source of Referrals to the Juvenile Court 20 Table – Source of Referrals by Type of Offense, Race and Sex 20 Table – Source of Referrals by Type of Offense, Race and Sex 20 Table – Source of Referrals by Type of Offense, Race and Sex 20 Table – Source of Referrals by Type of Offense, Race and Sex 20 Table – Source of Referrals by Type of Offense, Race and Sex 20 Table – Source of Referrals by Type of Offense, Race and Sex 20 Table – Source of Referrals for Unlawful Carrying/Possession of a Weapon by Age, Race and Sex 22 Table/Chart – Children Referred for Carrying Weapons on School Property 23 Intake Actions at Referral Table/Chart – Intake Actions at Referral by Race and Sex 24	Table/Chart – Children of Hispanic Origin by Race and Sex	10
Table/Chart - Living Arrangement at Time of Referral by Race and Sex12School Status of Individual Children at Time of Referral to Juvenile Court13Table - Last Grade Completed by Children by Race and Sex13Table - Children Enrolled in School13Table - Children Enrolled in Special Education13Referral Information by Race, Sex and Class of Referral/Offense14Table - Referrals by Class and Type of Offense by Race and Sex14Table - Referral Reasons by Type, Race and Sex15Referral Reasons by Type, Race and Sex16Table - Top 4 Referral Reasons by Sex, Race and Sex16Table - Top 4 Referral Reasons by Sex, Race and Type of Offense18Source of Referrals to the Juvenile Court19Table - Source of Referrals by Race and Sex19Table - Source of Referrals by Type of Offense, Race and Sex20Table - Source of Referrals by Type of Offense, Race and Sex20Table - Source of Referrals by Race and Sex21Children Referred with Weapons Charges21Table/Chart - Children Referred for Unlawful Carrying/Possession of a Weapon by Age, Race and Sex22Table/Chart - Children Referred for Carrying Weapons on School Property23Intake Actions at Referral24	Table – Referrals by Type of Offense, Age Group, Race and Sex	11
School Status of Individual Children at Time of Referral to Juvenile Court 13 Table - Last Grade Completed by Children by Race and Sex 13 Table - Children Enrolled in School 13 Table - Children Enrolled in Special Education 13 Referral Information by Race, Sex and Class of Referral/Offense 14 Table - Referrals by Class and Type of Offense by Race and Sex 15 Referral Reasons by Type, Race and Sex 15 Table - Referral Reasons by Type of Offense, Race and Sex 16 Table - Top 4 Referral Reasons by Sex and Race 17 Table - Top 4 Referral Reasons by Sex, Race and Type of Offense 18 Source of Referrals to the Juvenile Court 13 Table - Source of Referrals by Race and Sex 19 Table - Source of Referrals by Race and Sex 19 Table - Source of Referrals by Type of Offense, Race and Sex 20 Table - Source of Referrals by Race and Sex 21 Children Referred with Weapons Charges 21 Table/Chart - Children Referred for Unlawful Carrying/Possession of a Weapon by Age, Race and Sex 22 Table/Chart - Children Referred for Carrying Weapons on School Property 23 Intake Actions at Referral 24	Living Arrangement of the Child at Time of Referral	
Table - Last Grade Completed by Children by Race and Sex13Table - Children Enrolled in School13Table - Children Enrolled in Special Education13Referral Information by Race, Sex and Class of Referral/Offense14Table/Chart - Class of Referrals by Race and Sex14Table - Referrals by Class and Type of Offense by Race and Sex15Referral Reasons by Type, Race and Sex16Table - Referral Reasons by Type of Offense, Race and Sex17Table - Top 4 Referral Reasons by Sex and Race17Table - Top 4 Referral Reasons by Sex, Race and Type of Offense18Source of Referrals to the Juvenile Court19Table - Source of Referrals by Race and Sex19Table - Source of Referrals by Race and Sex20Table - Source of Referrals by Type of Offense, Race and Sex21Children Referred Referral Reasons by Source, Race and Sex22Table - Source of Referrals by Race and Sex21Table - Source of Referrals by Type of Offense, Race and Sex21Table - Source of Referrals by Type of Offense, Race and Sex21Table - Source of Referrals by Type of Offense, Race and Sex21Table/Chart - Children Referred for Unlawful Carrying/Possession of a Weapon by Age, Race and Sex22Table/Chart - Children Referred for Carrying Weapons on School Property23Intake Actions at Referral24	Table/Chart – Living Arrangement at Time of Referral by Race and Sex	12
Table - Children Enrolled in School13Table - Children Enrolled in Special Education13Referral Information by Race, Sex and Class of Referral/Offense14Table/Chart - Class of Referrals by Race and Sex14Table - Referrals by Class and Type of Offense by Race and Sex15Referral Reasons by Type, Race and Sex16Table - Referral Reasons by Type of Offense, Race and Sex16Table - Top 4 Referral Reasons by Sex, and Race17Table - Top 4 Referral Reasons by Sex, Race and Type of Offense18Source of Referrals to the Juvenile Court19Table - Source of Referrals by Race and Sex20Table - Source of Referrals by Type of Offense, Race and Sex20Table - Source of Referrals by Type of Offense, Race and Sex20Table - Source of Referrals by Pace and Sex21Children Referred with Weapons Charges21Table/Chart - Children Referred for Unlawful Carrying/Possession of a Weapon by Age, Race and Sex22Table/Chart - Children Referred for Carrying Weapons on School Property23Intake Actions at Referral24	School Status of Individual Children at Time of Referral to Juvenile Court	
Table - Children Enrolled in Special Education13Referral Information by Race, Sex and Class of Referral/Offense14Table/Chart - Class of Referrals by Race and Sex14Table - Referrals by Class and Type of Offense by Race and Sex15Referral Reasons by Type, Race and Sex16Table - Referral Reasons by Type of Offense, Race and Sex16Table - Top 4 Referral Reasons by Sex and Race17Table - Top 4 Referral Reasons by Sex, Race and Type of Offense18Source of Referrals to the Juvenile Court13Table - Source of Referrals by Race and Sex19Table - Source of Referrals by Type of Offense, Race and Sex20Table - Source of Referrals by Type of Offense, Race and Sex20Table - Source of Referrals by Pace and Sex20Table - Source of Referrals by Type of Offense, Race and Sex20Table - Source of Referrals by Type of Offense, Race and Sex20Table - Source of Referrals by Type of Offense, Race and Sex20Table - Source of Referrals by Type of Offense, Race and Sex20Table - Source of Referrals by Type of Offense, Race and Sex20Table - Children Referred for Unlawful Carrying/Possession of a Weapon by Age, Race and Sex22Table/Chart - Children Referred for Carrying Weapons on School Property23Intake Actions at Referral24	Table – Last Grade Completed by Children by Race and Sex	13
Referral Information by Race, Sex and Class of Referral/Offense14Table/Chart - Class of Referrals by Race and Sex14Table - Referrals by Class and Type of Offense by Race and Sex15Referral Reasons by Type, Race and Sex16Table - Referral Reasons by Type of Offense, Race and Sex16Table - Top 4 Referral Reasons by Sex and Race17Table - Top 4 Referral Reasons by Sex, Race and Type of Offense18Source of Referrals to the Juvenile Court18Table - Source of Referrals by Race and Sex19Table - Source of Referrals by Race and Sex20Table - Source of Referrals by Type of Offense, Race and Sex20Table - Source of Referrals by Type of Offense, Race and Sex20Table - Source of Referrals by Tope of Offense, Race and Sex20Table - Source of Referrals by Tope of Offense, Race and Sex20Table - Source of Referrals by Tope of Offense, Race and Sex20Table - Source of Referrals by Tope of Offense, Race and Sex20Table - Source of Referrals by Tope of Offense, Race and Sex20Table - Source of Referrals by Tope of Offense, Race and Sex21Children Referred with Weapons Charges22Table/Chart - Children Referred for Unlawful Carrying/Possession of a Weapon by Age, Race and Sex22Table/Chart - Children Referred for Carrying Weapons on School Property23Intake Actions at Referral24	Table – Children Enrolled in School	13
Table/Chart - Class of Referrals by Race and Sex14Table - Referrals by Class and Type of Offense by Race and Sex15Referral Reasons by Type, Race and Sex16Table - Referral Reasons by Type of Offense, Race and Sex16Table - Top 4 Referral Reasons by Sex and Race17Table - Top 4 Referral Reasons by Sex, Race and Type of Offense18Source of Referrals to the Juvenile Court19Table - Source of Referrals by Race and Sex19Table - Source of Referrals by Race and Sex20Table - Source of Referrals by Type of Offense, Race and Sex20Table - Source of Referrals by Type of Offense, Race and Sex20Table - Source of Referrals by Race and Sex21Children Referred with Weapons Charges21Table/Chart - Children Referred for Unlawful Carrying/Possession of a Weapon by Age, Race and Sex22Table/Chart - Children Referred for Carrying Weapons on School Property23Intake Actions at Referral24	Table – Children Enrolled in Special Education	13
Table - Referrals by Class and Type of Offense by Race and Sex15Referral Reasons by Type, Race and Sex16Table - Referral Reasons by Type of Offense, Race and Sex16Table - Top 4 Referral Reasons by Sex and Race17Table - Top 4 Referral Reasons by Sex, Race and Type of Offense18Source of Referrals to the Juvenile Court19Table - Source of Referrals by Race and Sex19Table - Source of Referrals by Race and Sex20Table - Source of Referrals by Type of Offense, Race and Sex21Children Referred with Weapons Charges21Table/Chart - Children Referred for Unlawful Carrying/Possession of a Weapon by Age, Race and Sex22Table/Chart - Children Referred for Carrying Weapons on School Property23Intake Actions at Referral24	Referral Information by Race, Sex and Class of Referral/Offense	
Table - Referrals by Class and Type of Offense by Race and Sex15Referral Reasons by Type, Race and Sex16Table - Referral Reasons by Type of Offense, Race and Sex16Table - Top 4 Referral Reasons by Sex and Race17Table - Top 4 Referral Reasons by Sex, Race and Type of Offense18Source of Referrals to the Juvenile Court19Table - Source of Referrals by Race and Sex19Table - Source of Referrals by Race and Sex20Table - Source of Referrals by Type of Offense, Race and Sex21Children Referred with Weapons Charges21Table/Chart - Children Referred for Unlawful Carrying/Possession of a Weapon by Age, Race and Sex22Table/Chart - Children Referred for Carrying Weapons on School Property23Intake Actions at Referral24	Table/Chart – Class of Referrals by Race and Sex	14
Table - Referral Reasons by Type of Offense, Race and Sex16Table - Top 4 Referral Reasons by Sex and Race17Table - Top 4 Referral Reasons by Sex, Race and Type of Offense18Source of Referrals to the Juvenile Court19Table - Source of Referrals by Race and Sex19Table - Six Most Frequent Referral Reasons by Source, Race and Sex20Table - Source of Referrals by Type of Offense, Race and Sex21Children Referred with Weapons Charges21Table/Chart - Children Referred for Unlawful Carrying/Possession of a Weapon by Age, Race and Sex22Table/Chart - Children Referred for Carrying Weapons on School Property23Intake Actions at Referral24	Table - Referrals by Class and Type of Offense by Race and Sex	15
Table – Top 4 Referral Reasons by Sex and Race17Table – Top 4 Referral Reasons by Sex, Race and Type of Offense18Source of Referrals to the Juvenile Court19Table – Source of Referrals by Race and Sex19Table – Six Most Frequent Referral Reasons by Source, Race and Sex20Table – Source of Referrals by Type of Offense, Race and Sex21Children Referred with Weapons Charges21Table/Chart – Children Referred for Unlawful Carrying/Possession of a Weapon by Age, Race and Sex22Table/Chart – Children Referred for Carrying Weapons on School Property23Intake Actions at Referral24	Referral Reasons by Type, Race and Sex	
Table – Top 4 Referral Reasons by Sex and Race17Table – Top 4 Referral Reasons by Sex, Race and Type of Offense18Source of Referrals to the Juvenile Court19Table – Source of Referrals by Race and Sex19Table – Six Most Frequent Referral Reasons by Source, Race and Sex20Table – Source of Referrals by Type of Offense, Race and Sex21Children Referred with Weapons Charges21Table/Chart – Children Referred for Unlawful Carrying/Possession of a Weapon by Age, Race and Sex22Table/Chart – Children Referred for Carrying Weapons on School Property23Intake Actions at Referral24	Table – Referral Reasons by Type of Offense, Race and Sex	16
Table – Top 4 Referral Reasons by Sex, Race and Type of Offense18Source of Referrals to the Juvenile Court19Table – Source of Referrals by Race and Sex19Table – Six Most Frequent Referral Reasons by Source, Race and Sex20Table – Source of Referrals by Type of Offense, Race and Sex21Children Referred with Weapons Charges21Table/Chart – Children Referred for Unlawful Carrying/Possession of a Weapon by Age, Race and Sex22Table/Chart – Children Referred for Carrying Weapons on School Property23Intake Actions at Referral24		17
Table – Source of Referrals by Race and Sex19Table – Six Most Frequent Referral Reasons by Source, Race and Sex20Table – Source of Referrals by Type of Offense, Race and Sex21Children Referred with Weapons ChargesTable/Chart – Children Referred for Unlawful Carrying/Possession of a Weapon by Age, Race and Sex22Table/Chart – Children Referred for Carrying Weapons on School Property23Intake Actions at ReferralTable/Chart – Intake Actions at Referral by Race and Sex24		18
Table – Six Most Frequent Referral Reasons by Source, Race and Sex20Table – Source of Referrals by Type of Offense, Race and Sex21Children Referred with Weapons Charges21Table/Chart – Children Referred for Unlawful Carrying/Possession of a Weapon by Age, Race and Sex22Table/Chart – Children Referred for Carrying Weapons on School Property23Intake Actions at Referral24	Source of Referrals to the Juvenile Court	
Table – Six Most Frequent Referral Reasons by Source, Race and Sex20Table – Source of Referrals by Type of Offense, Race and Sex21Children Referred with Weapons Charges21Table/Chart – Children Referred for Unlawful Carrying/Possession of a Weapon by Age, Race and Sex22Table/Chart – Children Referred for Carrying Weapons on School Property23Intake Actions at Referral24	Table – Source of Referrals by Race and Sex	19
Table – Source of Referrals by Type of Offense, Race and Sex21Children Referred with Weapons Charges22Table/Chart – Children Referred for Unlawful Carrying/Possession of a Weapon by Age, Race and Sex22Table/Chart – Children Referred for Carrying Weapons on School Property23Intake Actions at Referral24	-	20
Children Referred with Weapons Charges Table/Chart – Children Referred for Unlawful Carrying/Possession of a Weapon by Age, Race and Sex 22 Table/Chart – Children Referred for Carrying Weapons on School Property 23 Intake Actions at Referral 24		21
Table/Chart – Children Referred for Unlawful Carrying/Possession of a Weapon by Age, Race and Sex22Table/Chart – Children Referred for Carrying Weapons on School Property23Intake Actions at Referral24		
Table/Chart – Children Referred for Carrying Weapons on School Property23Intake Actions at Referral23Table/Chart – Intake Actions at Referral by Race and Sex24		22
Intake Actions at Referral Table/Chart – Intake Actions at Referral by Race and Sex 24		23
Table/Chart – Intake Actions at Referral by Race and Sex 24		
		24
	Table/Chart – Intake Actions of Referrals by Class of Offense, Race and Sex	25

TABLE OF CONTENTS

Report Numbers Listed Below are shown at the Bottom of each Report, followed by the Report Page Number


	Report Number
Detention Statistics at Referral	
Table – Detention Statistics at Referral by Individual Child by Race and Sex	26
Table – Detention Statistics at Referral by Individual Case	26
Table – Placement After Secure Detention Hearing by Individual Child by Race and Sex	27
Table – Placement After Secure Detention Hearing by Individual Case	27
Dispositional Procedures	
Table – Procedures used to Dispose or Adjust All Referrals	28
Table – Referrals Disposed by Formal Adjudicatory Proceedings	28
Table – Referrals Disposed by Other Actions	28
Formal and Informal Actions	
Table/Chart – Formal and Informal Actions by Race and Sex	29
Table – Formal and Informal Actions by Type of Offense, Race and Sex	30
Table – Formal and Informal Actions by Class of Referral, Race and Sex	31
Children Transferred to Adult Court	
Table/Chart – Children Transferred to Adult Court by Age, Race and Sex	32
Outcomes by Type of Disposition	
Table – Outcomes by Type of Disposition, Race and Sex	33
Juvenile Court Referrals Disposed County-Wide Based on Number of Referrals	
Table/Chart – Breakdown of Referrals by Court Personnel Executing the Action	34

The Juvenile Court Referral Process for CY 2008



Report Number 1 - 1

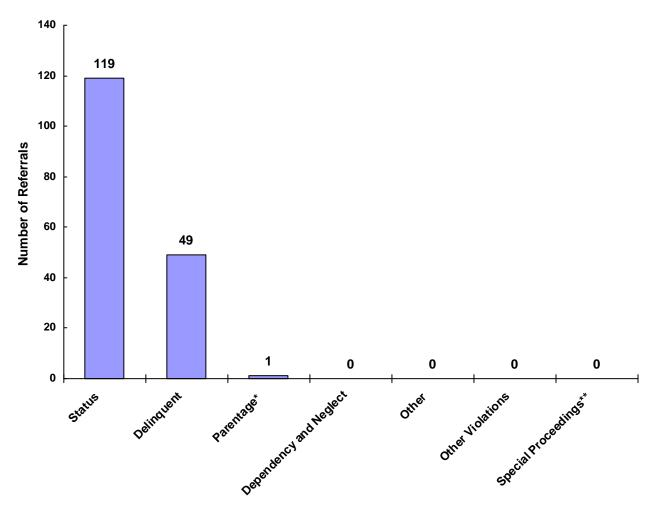
Delinquent, Dependent/Neglect/Abuse, and Status/Unruly Referrals for CY 2008



Total number of individual children for ALL referrals disposed by juvenile courts during CY 2008 equals 168

Children can have referrals in multiple categories. The drawing above shows that in the year 2008 there were 48 referrals to Scott County Juvenile Court for children with only delinquent offenses, 118 for those with only status/unruly behavior, and 0 for children with neglect, dependent or abuse referrals during the calendar year. There were 1 referrals for children that had a delinquent AND a status/unruly referral. There were 0 referrals for children with both delinquent behavior AND a neglect, dependent or abuse allegation. There were 0 referrals for children to rabuse allegation. Also, there were 0 referrals for children that had a delinquent or abuse allegation. Also, there were 0 referrals for children to rabuse allegation. Also, there were 0 referrals for children to rabuse allegation. Also, there were 0 referrals for children to rabuse allegation. Also, there were 0 referrals for children to rabuse allegation.

Referrals by Type of Offense in CY 2008



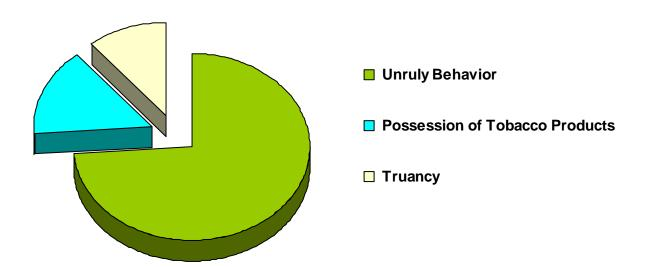
Total Referrals = 169

* Parentage includes: Custody, Visitation, Paternity/Legitimation and Child Support **Special Proceedings include: Judicial Review, Administrative Review, Foster Care Review, Request for Medical Treatment and Consent to Marry

Information from the Juvenile Court represents a total of 168 children and 169 cases that were reported to the TCJFCJ.

A Status offense is an offense committed by a child that if committed by an adult, would not be considered an offense or unlawful act. An example of this is smoking when not legally an adult.





Referral Reason	Count	Percent
Unruly Behavior	88	73.95%
Possession of Tobacco Products	18	15.13%
Truancy	13	10.92%
Violation of Curfew	0	0.00%
Violation of a Valid Court Order	0	0.00%
Out-of-State Runaway	0	0.00%
In-State Runaway	0	0.00%
Total	119	

Children* with Delinquent Referrals by Race and Sex for CY 2008

	White	African American	Native American	Asian	Mixed Race	Unknown Race	Total
Male	35	0	0	0	0	0	35
Female	14	0	0	0	0	0	14
Unknown Sex	0	0	0	0	0	0	
Totals	49	0	0	0	0	0	49

Children* with Status/Unruly Referrals by Race and Sex for CY 2008

	White	African American	Native American	Asian	Mixed Race	Unknown Race	Total
Male	81	1	0	0	0	0	82
Female	37	0	0	0	0	0	37
Unknown Sex	0	0	0	0	0	0	
Totals	118	1	0	0	0	0	119

Children* with Dependency/Neglect/Abuse Allegations by Race and Sex for CY 2008

	White	African American	Native American	Asian	Mixed Race	Unknown Race	Total
Male	0	0	0	0	0	0	
Female	0	0	0	0	0	0	
Unknown Sex	0	0	0	0	0	0	
Totals	0	0	0	0	0	0	

* A child may be counted in more than one category

Delinquent Referrals by Race and Sex for CY 2008

	White	African American	Native American	Asian	Mixed Race	Unknown Race	Total
Male	35	0	0	0	0	0	35
Female	14	0	0	0	0	0	14
Unknown Sex	0	0	0	0	0	0	0
Totals	49	0	0	0	0	0	49

Status/Unruly Referrals by Race and Sex for CY 2008

	White	African American	Native American	Asian	Mixed Race	Unknown Race	Total
Male	81	1	0	0	0	0	82
Female	37	0	0	0	0	0	37
Unknown Sex	0	0	0	0	0	0	0
Totals	118	1	0	0	0	0	119

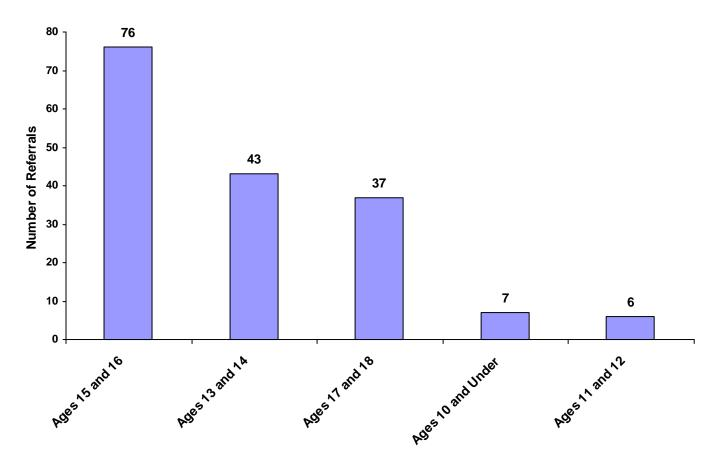
Dependency/Neglect/Abuse Allegations by Race and Sex for CY 2008

	White	African American	Native American	Asian	Mixed Race	Unknown Race	Total
Male	0	0	0	0	0	0	0
Female	0	0	0	0	0	0	0
Unknown Sex	0	0	0	0	0	0	0
Totals	0	0	0	0	0	0	0

	White Male	African American Male	Other Race Male	White Female	African American Female	Other Race Female	Unknown Race or Sex	Total	% of Total Referrals
Birth through Age 10	6	0	0	1	0	0	0	7	4.14%
Ages 11 and 12	5	0	0	1	0	0	0	6	3.55%
Ages 13 and 14	33	0	0	10	0	0	0	43	25.44%
Ages 15 and 16	52	1	0	23	0	0	0	76	44.97%
Ages 17 and 18	20	0	0	17	0	0	0	37	21.89%
Unknown Age	0	0	0	0	0	0	0	0	0.00%
All Age Group Totals	116	1	0	52	0	0	0	169	

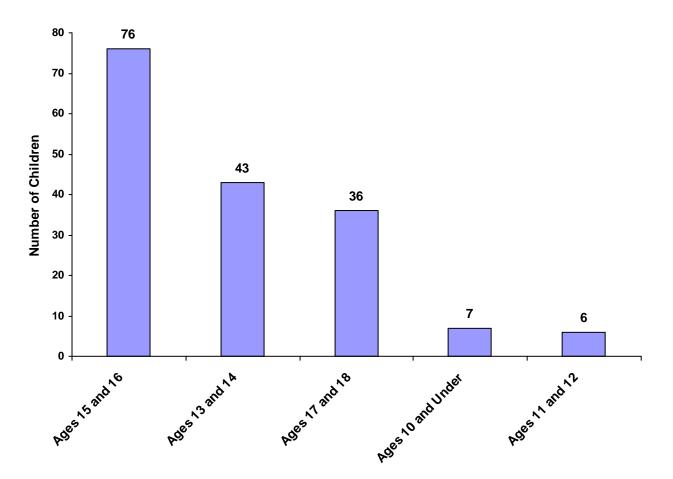
Referrals by Age Group, Race and Sex for CY 2008





	White Male	African American Male	Other Race Male	White Female	African American Female	Other Race Female	Unknown Race or Sex	Total	% of All Children Referred
Ages 10 and Under	6	0	0	1	0	0	0	7	4.17%
Ages 11 through 12	5	0	0	1	0	0	0	6	3.57%
Ages 13 through 14	33	0	0	10	0	0	0	43	25.60%
Ages 15 through 16	52	1	0	23	0	0	0	76	45.24%
Ages 17 through 18	19	0	0	17	0	0	0	36	21.43%
Ages 19 and Over	0	0	0	0	0	0	0	0	0.00%
Total	115	1	0	52	0	0	0	168	

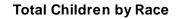
Children Referred by Age Group, Race and Sex for CY 2008

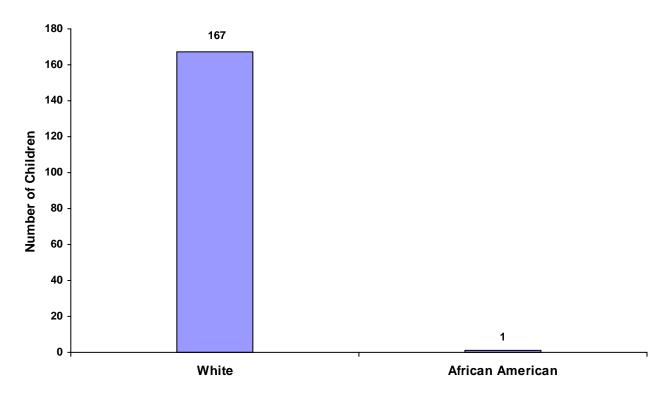


Total Children by Age Group

Children Referred by Race and Sex for CY 2008

Race		Male	Female	Unknown	Total
White		115	52	0	167
African American		1	0	0	1
Native American		0	0	0	0
Asian		0	0	0	0
Mixed		0	0	0	0
Unknown		0	0	0	0
	Total	116	52	0	168

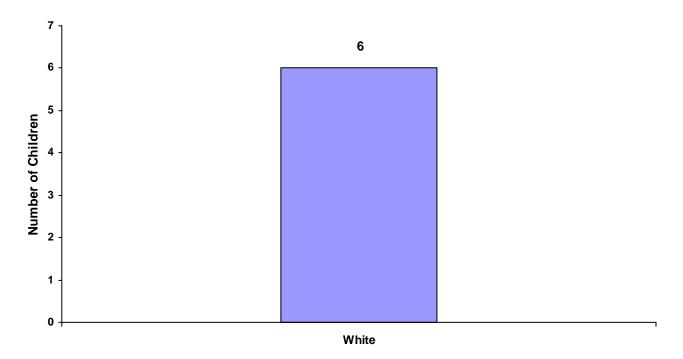




Children of Hispanic Origin by Race and Sex for CY 2008

Race	Male	Female	Unknown	Total
White	1	5	0	6
African American	0	0	0	0
Native American	0	0	0	0
Asian	0	0	0	0
Mixed	0	0	0	0
Unknown	0	0	0	0
Total	1	5	0	6

Total Children of Hispanic Origin by Race



Referrals by Type of Offense, Age Group, Race and Sex for CY 2008

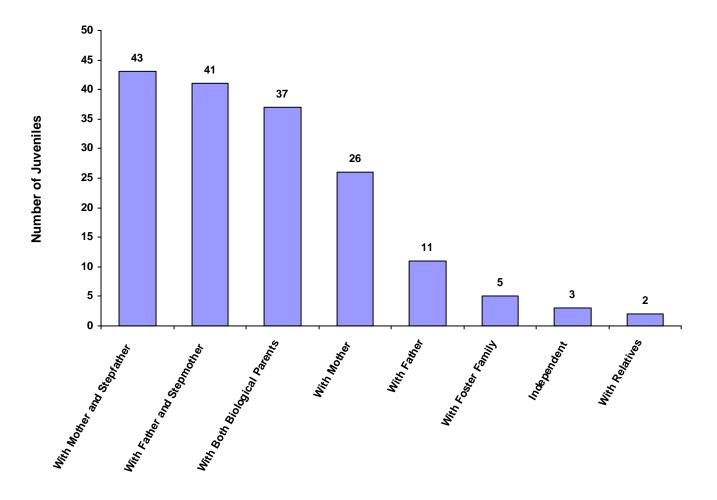
		White Male	African American Male	Other Race Male	White Female	African American Female	Other Race Female	Unknown Race or Sex	Total
Delinquent									
Ages 10 and Under		1	0	0	0	0	0	0	1
Ages 11 through 12		1	0	0	1	0	0	0	2
Ages 13 through 14		11	0	0	2	0	0	0	13
Ages 15 through 16		11	0	0	7	0	0	0	18
Ages 17 through 18		11	0	0	4	0	0	0	15
Ages 19 and Over		0	0	0	0	0	0	0	0
	Total	35	0	0	14	0	0	0	49
Status									
Ages 10 and Under		5	0	0	0	0	0	0	5
Ages 11 through 12		4	0	0	0	0	0	0	4
Ages 13 through 14		22	0	0	8	0	0	0	30
Ages 15 through 16		41	1	0	16	0	0	0	58
Ages 17 through 18		9	0	0	13	0	0	0	22
Ages 19 and Over		0	0	0	0	0	0	0	0
	Total	81	1	0	37	0	0	0	119
Dependency and Negle	ect								
Ages 10 and Under		0	0	0	0	0	0	0	0
Ages 11 through 12		0	0	0	0	0	0	0	0
Ages 13 through 14		0	0	0	0	0	0	0	0
Ages 15 through 16		0	0	0	0	0	0	0	0
Ages 17 through 18		0	0	0	0	0	0	0	0
Ages 19 and Over		0	0	0	0	0	0	0	0
	Total	0	0	0	0	0	0	0	0
Other Violations									
Ages 10 and Under		0	0	0	0	0	0	0	0
Ages 11 through 12		0	0	0	0	0	0	0	0
Ages 13 through 14		0	0	0	0	0	0	0	0
Ages 15 through 16		0	0	0	0	0	0	0	0
Ages 17 through 18		0	0	0	0	0	0	0	0
Ages 19 and Over		0	0	0	0	0	0	0	0
	Total	0	0	0	0	0	0	0	0

			-	-					
		White Male	African American Male	Other Race Male	White Female	African American Female	Other Race Female	Unknown Race or Sex	Total
Special Proceedings	5								
Ages 10 and Under		0	0	0	1	0	0	0	1
Ages 11 through 12		0	0	0	0	0	0	0	0
Ages 13 through 14		0	0	0	0	0	0	0	0
Ages 15 through 16		0	0	0	0	0	0	0	0
Ages 17 through 18		0	0	0	0	0	0	0	0
Ages 19 and Over		0	0	0	0	0	0	0	0
	Total	0	0	0	1	0	0	0	1
Other									
Ages 10 and Under		0	0	0	0	0	0	0	0
Ages 11 through 12		0	0	0	0	0	0	0	0
Ages 13 through 14		0	0	0	0	0	0	0	0
Ages 15 through 16		0	0	0	0	0	0	0	0
Ages 17 through 18		0	0	0	0	0	0	0	0
Ages 19 and Over		0	0	0	0	0	0	0	0
	Total	0	0	0	0	0	0	0	0
	Grand Total	116	1	0	52	0	0	0	169

	White Male	African American Male	Other Race Male	White Female	African American Female	Other Race Female	Unknown Race or Sex	Total	% of All Children Referred
With Both Biological Parents	22	0	0	15	0	0	0	37	22.02%
With Father and Stepmother	31	0	0	10	0	0	0	41	24.40%
With Mother and Stepfather	34	0	0	9	0	0	0	43	25.60%
With Mother	14	0	0	12	0	0	0	26	15.48%
With Father	8	1	0	2	0	0	0	11	6.55%
With Relatives	2	0	0	0	0	0	0	2	1.19%
With Adoptive Parents	0	0	0	0	0	0	0	0	0.00%
With Foster Family	4	0	0	1	0	0	0	5	2.98%
In a Group Home	0	0	0	0	0	0	0	0	0.00%
In a Residential Center	0	0	0	0	0	0	0	0	0.00%
In an Institution	0	0	0	0	0	0	0	0	0.00%
Independent	0	0	0	3	0	0	0	3	1.79%
Unknown	0	0	0	0	0	0	0	0	0.00%
Other	0	0	0	0	0	0	0	0	0.00%
Totals	115	1	0	52	0	0	0	168	

Living Arrangement of Juveniles by Race and Sex for CY 2008

Living Arrangement of Juveniles



	White Male	African American Male	Other Race Male	White Female	African American Female	Other Race Female	Unknown Race or Sex	Total	% of All Children Referred
Too Young for School	0	0	0	0	0	0	0	0	0.00%
Preschool	0	0	0	0	0	0	0	0	0.00%
Kindergarten	0	0	0	0	0	0	0	0	0.00%
1st Grade	0	0	0	1	0	0	0	1	0.60%
2nd Grade	1	0	0	0	0	0	0	1	0.60%
3rd Grade	2	0	0	0	0	0	0	2	1.19%
4th Grade	4	0	0	0	0	0	0	4	2.38%
5th Grade	2	0	0	1	0	0	0	3	1.79%
6th Grade	2	0	0	2	0	0	0	4	2.38%
7th Grade	14	0	0	1	0	0	0	15	8.93%
8th Grade	34	0	0	13	0	0	0	47	27.98%
9th Grade	17	0	0	10	0	0	0	27	16.07%
10th Grade	24	1	0	9	0	0	0	34	20.24%
11th Grade	14	0	0	14	0	0	0	28	16.67%
12th Grade	1	0	0	1	0	0	0	2	1.19%
Non-Graded Special Ed	0	0	0	0	0	0	0	0	0.00%
GED	0	0	0	0	0	0	0	0	0.00%
Graduated	0	0	0	0	0	0	0	0	0.00%
Never Attended School	0	0	0	0	0	0	0	0	0.00%
Unknown	0	0	0	0	0	0	0	0	0.00%
Other	0	0	0	0	0	0	0	0	0.00%
Totals	115	1	0	52	0	0	0	168	

Children Enrolled in School

	Children	% of All Children
Enrolled	160	95.24%
Not Enrolled	8	4.76%
Unknown		
	169	

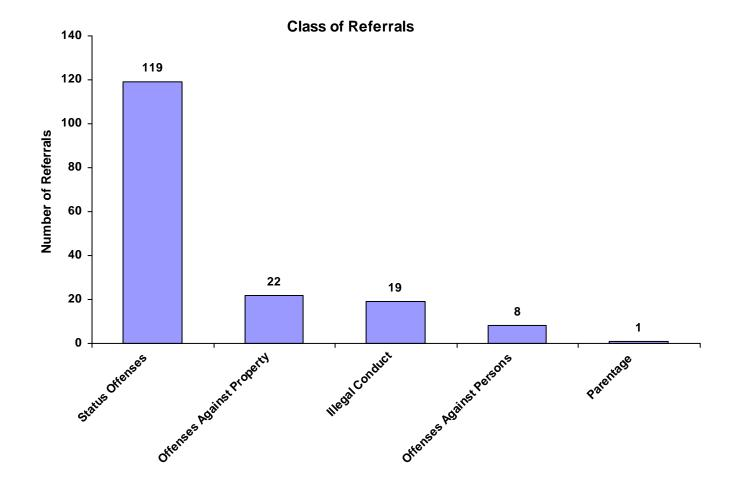
168

Children Enrolled in Special Education

	Children	% of All Children
Enrolled	2	1.19%
Not Enrolled	166	98.81%
Unknown	0	0.00%
	168	

	White Male	African American Male	Other Race Male	White Female	African American Female	Other Race Female	Unknown Race or Sex	Total	% of Total Referrals
Offenses Against Persons	1	0	0	7	0	0	0	8	4.73%
Offenses Against Property	17	0	0	5	0	0	0	22	13.02%
Illegal Conduct	17	0	0	2	0	0	0	19	11.24%
Status Offenses	81	1	0	37	0	0	0	119	70.41%
Dependency/Neglect	0	0	0	0	0	0	0	0	0.00%
Other Violation Proceedings	0	0	0	0	0	0	0	0	0.00%
Parentage	0	0	0	1	0	0	0	1	0.59%
Special Proceedings	0	0	0	0	0	0	0	0	0.00%
Other	0	0	0	0	0	0	0	0	0.00%
Totals	116	1	0	52	0	0	0	169	

Class of Referrals by Race and Sex for CY 2008



Referrals by Class and Type Of Offense by Race and Sex for CY 2008

	White Male	African American Male	Other Race Male	White Female	African American Female	Other Race Female	Unknown Race or Sex	Total
Offenses Against Persons								
Aggravated Assault	1	0	0	3	0	0	0	4
Assault	0	0	0	4	0	0	0	4
Criminal Homicide	0	0	0	0	0	0	0	0
1st Degree Murder	0	0	0	0	0	0	0	0
2nd Degree Murder	0	0	0	0	0	0	0	0
Aggravated Rape	0	0	0	0	0	0	0	0
Rape of a Child	0	0	0	0	0	0	0	0
Aggravated Vehicular Homicide	0	0	0	0	0	0	0	0
Esp. Aggravated Robbery	0	0	0	0	0	0	0	0
Esp. Aggravated Kidnapping	0	0	0	0	0	0	0	0
Aggravated Robbery	0	0	0	0	0	0	0	0
Aggravated Kidnapping	0	0	0	0	0	0	0	0
Aggravated Child Abuse / Neglect	0	0	0	0	0	0	0	0
Aggravated Sexual Battery	0	0	0	0	0	0	0	0
Rape	0	0	0	0	0	0	0	0
Voluntary Manslaughter	0	0	0	0	0	0	0	0
Vehicular Homicide	0	0	0	0	0	0	0	0
Sexual Abuse of a Child	0	0	0	0	0	0	0	0
Other Sexual Offenses	0	0	0	0	0	0	0	0
Robbery	0	0	0	0	0	0	0	0
Criminally Negligent Homicide	0	0	0	0	0	0	0	0
Attempted Crime Against a Person	0	0	0	0	0	0	0	0
Reckless Endangerment	0	0	0	0	0	0	0	0
Totals	1	0	0	7	0	0	0	8
Offenses Against Property								
Theft of Property	8	0	0	2	0	0	0	10
Vandalism	4	0	0	2	0	0	0	6
Illegal Poss/Use of Credit/Debit Cards	2	0	0	0	0	0	0	2
Burglary	1	0	0	1	0	0	0	2
Aggravated Burglary	1	0	0	0	0	0	0	1
Unauthorized Use of a Vehicle	1	0	0	0	0	0	0	1
Aggravated Arson	0	0	0	0	0	0	0	0
Arson	0	0	0	0	0	0	0	0
Forgery	0	0	0	0	0	0	0	0
Worthless Checks	0	0	0	0	0	0	0	0
Cruelty to Animals	0	0	0	0	0	0	0	0
Totals	17	0	0	5	0	0	0	22

Referrals by Class and Type Of Offense by Race and Sex for CY 2008

	White Male	African American Male	Other Race Male	White Female	African American Female	Other Race Female	Unknown Race or Sex	Total
Illegal Conduct								
Possession/Consumption of Alcohol	5	0	0	0	0	0	0	5
Traffic	5	0	0	0	0	0	0	5
Disorderly Conduct	2	0	0	2	0	0	0	4
Possession of Controlled Substances	3	0	0	0	0	0	0	3
Violation of Probation	2	0	0	0	0	0	0	2
Sale of Controlled Substances	0	0	0	0	0	0	0	0
Other Drug Offenses	0	0	0	0	0	0	0	0
Criminal Attempt	0	0	0	0	0	0	0	0
Carrying Weapons on School Property	0	0	0	0	0	0	0	0
Unlawful Carrying / Poss of a Weapon	0	0	0	0	0	0	0	0
Evading Arrest	0	0	0	0	0	0	0	0
Escape	0	0	0	0	0	0	0	0
Driving Under Influence (DUI)	0	0	0	0	0	0	0	0
Resist Stop/Frisk/Halt/Arrest/Search	0	0	0	0	0	0	0	0
Aggravated Criminal Trespass	0	0	0	0	0	0	0	0
Harassment	0	0	0	0	0	0	0	0
Failure to Appear	0	0	0	0	0	0	0	0
Filing a False Police Report	0	0	0	0	0	0	0	0
Criminal Impersonation	0	0	0	0	0	0	0	0
Criminal Trespass	0	0	0	0	0	0	0	0
Public Intoxication	0	0	0	0	0	0	0	0
Gambling	0	0	0	0	0	0	0	0
Local Ordinances	0	0	0	0	0	0	0	0
Violation of Wildlife Regulations	0	0	0	0	0	0	0	0
Contempt of Court	0	0	0	0	0	0	0	0
Violation of Aftercare	0	0	0	0	0	0	0	0
					-			-
Totals	17	0	0	2	0	0	0	19
Status Offenses								
Unruly Behavior	61	1	0	26	0	0	0	88
Possession of Tobacco Products	12	0	0	6	0	0	0	18
Truancy	8	0	0	5	0	0	0	13
In-State Runaway	0	0	0	0	0	0	0	0
Out-of-State Runaway	0	0	0	0	0	0	0	0
Violation of a Valid Court Order	0	0	0	0	0	0	0	0
Violation of Curfew	0	0	0	0	0	0	0	0
Totals	81	1	0	37	0	0	0	119
Dependency/Neglect								
Sexually Abused Child	0	0	0	0	0	0	0	0
Physically Abused Child	0	0	0	0	0	0	0	0
Dependency / Neglect	0	0	0	0	0	0	0	0
Termination of Parental Rights	0	0	0	0	0	0	0	0
Totals	0	0	0	0	0	0	0	0

Referrals by Class and Type Of Offense by Race and Sex for CY 2008

	White Male	African American Male	Other Race Male	White Female	African American Female	Other Race Female	Unknown Race or Sex	Total
Other Violation Proceedings								
Violation of Pretrial Diversion	0	0	0	0	0	0	0	0
Violation of Informal Adjustment	0	0	0	0	0	0	0	0
Totals	0	0	0	0	0	0	0	0
Parentage								
Custody	0	0	0	1	0	0	0	1
Visitation	0	0	0	0	0	0	0	0
Paternity / Legitimation	0	0	0	0	0	0	0	0
Child Support	0	0	0	0	0	0	0	0
Totals	0	0	0	1	0	0	0	1
Special Proceedings								
Judicial Review	0	0	0	0	0	0	0	0
Administrative Review	0	0	0	0	0	0	0	0
Foster Care Review	0	0	0	0	0	0	0	0
Request for Medical Treatment	0	0	0	0	0	0	0	0
Consent to Marry	0	0	0	0	0	0	0	0
Totals	0	0	0	0	0	0	0	0
<u>Other</u>								
Other	0	0	0	0	0	0	0	0
Totals	0	0	0	0	0	0	0	0
All Referral Totals	116	1	0	52	0	0	0	169

Referral Reasons by Type of Offense, Race and Sex for CY 2008

	Male	American Male	Race Male	White Female	American Female	Race Female	Race or Sex	Total
<u>Delinquent</u>								
Theft of Property	8	0	0	2	0	0	0	10
Vandalism	4	0	0	2	0	0	0	6
Possession/Consumption of Alcohol	5	0	0	0	0	0	0	5
Traffic	5	0	0	0	0	0	0	5
Aggravated Assault	1	0	0	3	0	0	0	4
Assault	0	0	0	4	0	0	0	4
Disorderly Conduct	2	0	0	2	0	0	0	4
Possession of Controlled Substances	3	0	0	0	0	0	0	3
Illegal Poss/Use of Credit/Debit Cards	2	0	0	0	0	0	0	2
Burglary	1	0	0	1	0	0	0	2
Violation of Probation	2	0	0	0	0	0	0	2
Aggravated Burglary	1	0	0	0	0	0	0	1
Unauthorized Use of a Vehicle	1	0	0	0	0	0	0	1
Criminal Homicide	0	0	0	0	0	0	0	0
1st Degree Murder	0	0	0	0	0	0	0	0
2nd Degree Murder	0	0	0	0	0	0	0	0
Aggravated Rape	0	0	0	0	0	0	0	0
Rape of a Child	0	0	0	0	0	0	0	0
Aggravated Vehicular Homicide	0	0	0	0	0	0	0	0
Esp. Aggravated Robbery	0	0	0	0	0	0	0	0
Esp. Aggravated Kidnapping	0	0	0	0	0	0	0	0
Aggravated Robbery	0	0	0	0	0	0	0	0
Aggravated Kidnapping	0	0	0	0	0	0	0	0
Aggravated Child Abuse / Neglect	0	0	0	0	0	0	0	0
Aggravated Sexual Battery	0	0	0	0	0	0	0	0
Rape	0	0	0	0	0	0	0	0
Voluntary Manslaughter	0	0	0	0	0	0	0	0
Vehicular Homicide	0	0	0	0	0	0	0	0
Sexual Abuse of a Child	0	0	0	0	0	0	0	0
Other Sexual Offenses	0	0	0	0	0	0	0	0
Robbery	0	0	0	0	0	0	0	0
Criminally Negligent Homicide	0	0	0	0	0	0	0	0
Attempted Crime Against a Person	0	0	0	0	0	0	0	0
Reckless Endangerment	0	0	0	0	0	0	0	0
Aggravated Arson	0	0	0	0	0	0	0	0
Arson	0	0	0	0	0	0	0	0
Forgery	0	0	0	0	0	0	0	0
Worthless Checks	0	0	0	0	0	0	0	0
Cruelty to Animals	0	0	0	0	0	0	0	0
Sale of Controlled Substances	0	0	0	0	0	0	0	0
Other Drug Offenses	0	0	0	0	0	0	0	0
Criminal Attempt	0	0	0	0	0	0	0	0
Carrying Weapons on School Property	0	0	0	0	0	0	0	0
Unlawful Carrying / Poss of a Weapon	0	0	0	0	0	0	0	0
Evading Arrest	0	0	0	0	0	0	0	0
Escape	0	0	0	0	0	0	0	0
Driving Under Influence (DUI)	0	0	0	0	0	0	0	0
Resist Stop/Frisk/Halt/Arrest/Search	0	0	0	0	0	0	0	0
Aggravated Criminal Trespass	0	0	0	0	0	0	0	0
Harassment	0	0	0	0	0	0	0	0
Failure to Appear Filing a False Police Report	0 0	0	0 0	0 0	0 0	0 0	0	0

Referral Reasons by Type of Offense, Race and Sex for CY 2008

		White Male	African American Male	Other Race Male	White Female	African American Female	Other Race Female	Unknown Race or Sex	Total
<u>Delinguent</u>									
Criminal Impersonation		0	0	0	0	0	0	0	C
Criminal Trespass		0	0	0	0	0	0	0	(
Public Intoxication		0	0	0	0	0	0	0	Ċ
Gambling		0	0	0	0	0	0	0	(
Local Ordinances		0	0	0	0	0	0	0	Ċ
Violation of Wildlife Regulations		0	0	0	0	0	0	0	(
Contempt of Court		0	0	0	0	0	0	0	Ċ
Violation of Aftercare		0	0	0	0	0	0	0	Ċ
	Totals	35	0	0	14	0	0	0	49
<u>Status</u>									
Unruly Behavior		61	1	0	26	0	0	0	88
Possession of Tobacco Products		12	0	0	6	0	0	0	18
Truancy		8	0	0	5	0	0	0	13
In-State Runaway		0	0	0	0	0	0	0	0
Out-of-State Runaway		0	0	0	0	0	0	0	0
Violation of a Valid Court Order		0	0	0	0	0	0	0	0
Violation of Curfew		0	0	0	0	0	0	0	0
	Totals	81	1	0	37	0	0	0	119
Dependency and Neglect		01		Ū	07	Ŭ	0	0	
Sexually Abused Child		0	0	0	0	0	0	0	0
Physically Abused Child		0	0	0	0	0	0	0	0
Dependency / Neglect		0	0	0	0	0	0	0	0
Termination of Parental Rights		0	0	0	0	0	0	0	0
	Totals	0	0	0	0	0	0	0	0
Other Violations		Ū.	Ū	C C	Ū	Ū	Ū.	C C	•
Violation of Pretrial Diversion		0	0	0	0	0	0	0	
Violation of Informal Adjustment		0	0	0	0	0	0	0	0
Violation of miormal Aujustment	T i di la	0		0	0	0	0	0	0
	Totals	0	0	0	0	0	0	0	0
Special Proceedings									
Custody		0	0	0	1	0	0	0	1
Judicial Review		0	0	0	0	0	0	0	0
Administrative Review		0	0	0	0	0	0	0	0
Foster Care Review		0	0	0	0	0	0	0	0
Visitation		0	0	0	0	0	0	0	0
Paternity / Legitimation		0	0	0	0	0	0	0	0
Child Support		0	0	0	0	0	0	0	0
Request for Medical Treatment		0	0	0	0	0	0	0	0
Consent to Marry		0	0	0	0	0	0	0	0
	Totals	0	0	0	1	0	0	0	1
<u>Other</u>									
Other		0	0	0	0	0	0	0	0
	Totals	0	0	0	0	0	0	0	0

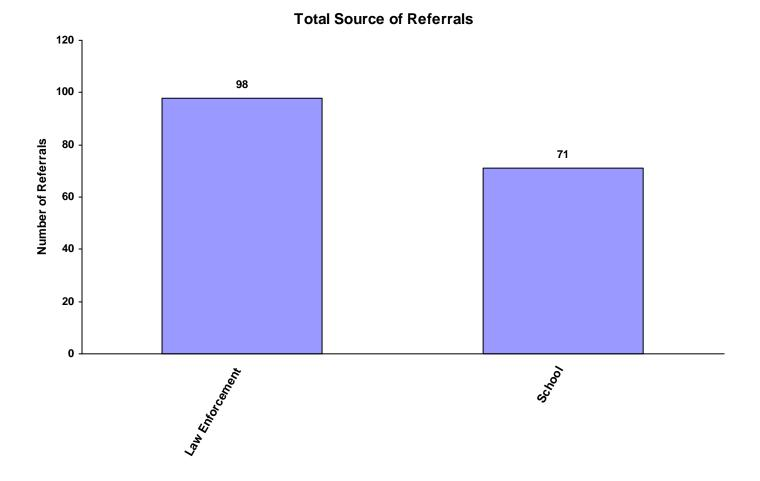
Top 4 Referral Reasons by Race and Sex for CY 2008

Sex	Race	Referral Reason	Total
Male			
	White	1. Unruly Behavior	61
		2. Possession of Tobacco Products	12
		3. Theft of Property	8
		4. Truancy	8
	African American	1. Unruly Behavior	1
emale			
	White	1. Unruly Behavior	26
		2. Possession of Tobacco Products	6
		3. Truancy	5
		4. Assault	4

Sex	Race	Referral Type	Referral Reason	Total
Male	White	Delinquent	1. Theft of Property	8
		·	2. Possession/Consumption of Alcohol	5
			3. Traffic	5
			4. Vandalism	4
		Status	1. Unruly Behavior	61
			2. Possession of Tobacco Products	12
			3. Truancy	8
Male	African American	Status	1. Unruly Behavior	1
Female	White	Delinguent	1. Assault	4
		·	2. Aggravated Assault	3
			3. Disorderly Conduct	2
			4. Theft of Property	2
		Status	1. Unruly Behavior	26
			2. Possession of Tobacco Products	6
			3. Truancy	5
		Special Proceedings	1. Custody	1

	White Male	African American Male	Other Race Male	White Female	African American Female	Other Race Female	Unknown Race or Sex	Total	% of Total Referrals
Law Enforcement	71	0	0	27	0	0	0	98	57.99%
Parents	0	0	0	0	0	0	0	0	0.00%
Relatives	0	0	0	0	0	0	0	0	0.00%
Self	0	0	0	0	0	0	0	0	0.00%
School	45	1	0	25	0	0	0	71	42.01%
CSA	0	0	0	0	0	0	0	0	0.00%
DCS	0	0	0	0	0	0	0	0	0.00%
Other State Department	0	0	0	0	0	0	0	0	0.00%
District Attorney's Office	0	0	0	0	0	0	0	0	0.00%
Court Staff	0	0	0	0	0	0	0	0	0.00%
Social Agency	0	0	0	0	0	0	0	0	0.00%
Other Court	0	0	0	0	0	0	0	0	0.00%
Victim	0	0	0	0	0	0	0	0	0.00%
Child & Parent	0	0	0	0	0	0	0	0	0.00%
Hospital	0	0	0	0	0	0	0	0	0.00%
Unknown	0	0	0	0	0	0	0	0	0.00%
Other	0	0	0	0	0	0	0	0	0.00%
Totals	116	1	0	52	0	0	0	169	

Source of Referrals by Race and Sex for CY 2008



Six Most Frequent Referral Reasons by Source, Race and Sex for CY 2008

	White Male	African American Male	Other Race Male	White Female	African American Female	Other Race Female	Unknown Race or Sex	Tota
Law Enforcement								
1. Unruly Behavior	35	0	0	12	0	0	0	47
2. Theft of Property	8	0	0	2	0	0	0	10
3. Vandalism	4	0	0	2	0	0	0	(
4. Possession / Consumption of Alcohol	5	0	0	0	0	0	0	
5. Traffic	5	0	0	0	0	0	0	ł
6. Assault	0	0	0	4	0	0	0	4
Parents								
1. NO REFERRAL SUBMITTED	0	0	0	0	0	0	0	(
<u>Relatives</u>								
1. NO REFERRAL SUBMITTED	0	0	0	0	0	0	0	(
Self								
1. NO REFERRAL SUBMITTED	0	0	0	0	0	0	0	(
School								
1. Unruly Behavior	26	1	0	14	0	0	0	4
2. Possession of Tobacco Products	11	0	0	6	0	0	0	1
3. Truancy	6	0	0	5	0	0	0	1
 Aggravated Assault 	1	0	0	0	0	0	0	
5. Disorderly Conduct	1	0	0	0	0	0	0	
6. NO REFERRAL SUBMITTED	0	0	0	0	0	0	0	
Community Service Agencies			-					
1. NO REFERRAL SUBMITTED	0	0	0	0	0	0	0	(
Department of Children's Services	i							
1. NO REFERRAL SUBMITTED	0	0	0	0	0	0	0	C
Other State Department								
1. NO REFERRAL SUBMITTED	0	0	0	0	0	0	0	(
District Attorney's Office								
1. NO REFERRAL SUBMITTED	0	0	0	0	0	0	0	(
Court Staff								
1. NO REFERRAL SUBMITTED	0	0	0	0	0	0	0	(
Social Agency								
1. NO REFERRAL SUBMITTED	0	0	0	0	0	0	0	(
Other Court								
1. NO REFERRAL SUBMITTED	0	0	0	0	0	0	0	
Victim								
1. NO REFERRAL SUBMITTED	0	0	0	0	0	0	0	

Six Most Frequent Referral Reasons by Source, Race and Sex for CY 2008

	White Male	African American Male	Other Race Male	White Female	African American Female	Other Race Female	Unknown Race or Sex	Total
		mare	mare		i emaio	- emaile	CON	
Child & Parent								
1. NO REFERRAL SUBMITTED	0	0	0	0	0	0	0	0
<u>Hospital</u>								
1. NO REFERRAL SUBMITTED	0	0	0	0	0	0	0	0
<u>Unknown</u>								
1. NO REFERRAL SUBMITTED	0	0	0	0	0	0	0	0
<u>Other</u>								
1. NO REFERRAL SUBMITTED	0	0	0	0	0	0	0	0

Source of Referrals by Type of Offense, Race and Sex for CY 2008

		White Male	African American Male	Other Race Male	White Female	African American Female	Other Race Female	Unknown Race or Sex	Total
Delinquent									
Law Enforcement		33	0	0	14	0	0	0	47
School		2	0	0	0	0	0	0	2
Child & Parent		0	0	0	0	0	0	0	0
Court Staff		0	0	0	0	0	0	0	0
CSA		0	0	0	0	0	0	0	0
DCS		0	0	0	0	0	0	0	0
District Attorney's Office		0	0	0	0	0	0	0	0
Hospital		0	0	0	0	0	0	0	0
Other		0	0	0	0	0	0	0	0
Other Court		0	0	0	0	0	0	0	0
Other State Department		0	0	0	0	0	0	0	0
Parents		0	0	0	0	0	0	0	0
Relatives		0	0	0	0	0	0	0	0
Self		0	0	0	0	0	0	0	0
Social Agency		0	0	0	0	0	0	0	0
Unknown		0	0	0	0	0	0	0	0
Victim		0	0	0	0	0	0	0	0
	Totals	35	0	0	14	0	0	0	49
Status/Unruly									
School		43	1	0	25	0	0	0	69
Law Enforcement		38	0	0	12	0	0	0	50
Child & Parent		0	0	0	0	0	0	0	0
Court Staff		0	0	0	0	0	0	0	0
CSA		0	0	0	0	0	0	0	0
DCS		0	0	0	0	0	0	0	0
District Attorney's Office		0	0	0	0	0	0	0	0
Hospital		0	0	0	0	0	0	0	0
Other		0	0	0	0	0	0	0	0
Other Court		0	0	0	0	0	0	0	0
Other State Department		0	0	0	0	0	0	0	0
Parents		0	0	0	0	0	0	0	0
Relatives		0	0	0	0	0	0	0	0
Self		0	0	0	0	0	0	0	0
		0	0	0	0	0	0	0	0
				0	0	0	0	0	0
Social Agency				0	0	0	Ο	0	Λ
		0	0	0 0	0 0	0 0	0 0	0 0	0

Source of Referrals by Type of Offense, Race and Sex for CY 2008

	White Male	African American Male	Other Race Male	White Female	African American Female	Other Race Female	Unknown Race or Sex	Total
Dependency and Neglect								
Child & Parent	0	0	0	0	0	0	0	0
Court Staff	0	0	0	0	0	0	0	0
CSA	0	0	0	0	0	0	0	0
DCS	0	0	0	0	0	0	0	0
District Attorney's Office	0	0	0	0	0	0	0	0
Hospital	0	0	0	0	0	0	0	0
Law Enforcement	0	0	0	0	0	0	0	0
Other	0	0	0	0	0	0	0	0
Other Court	0	0	0	0	0	0	0	0
Other State Department	0	0	0	0	0	0	0	0
Parents	0	0	0	0	0	0	0	0
Relatives	0	0	0	0	0	0	0	0
School	0	0	0	0	0	0	0	0
Self	0	0	0	0	0	0	0	0
Social Agency	0	0	0	0	0	0	0	0
Unknown	0	0	0	0	0	0	0	0
Victim	0	0	0	0	0	0	0	0
Totals	0	0	0	0	0	0	0	0
Other Violations								
Child & Parent	0	0	0	0	0	0	0	0
Court Staff	0	0	0	0	0	0	0	0
CSA	0	0	0	0	0	0	0	0
DCS	0	0	0	0	0	0	0	0
District Attorney's Office	0	0	0	0	0	0	0	0
Hospital	0	0	0	0	0	0	0	0
Law Enforcement	0	0	0	0	0	0	0	0
Other	0	0	0	0	0	0	0	0
Other Court	0	0	0	0	0	0	0	0
Other State Department	0	0	0	0	0	0	0	0
Parents	0	0	0	0	0	0	0	0
Relatives	0	0	0	0	0	0	0	0
School	0	0	0	0	0	0	0	0
Self	0	0	0	0	0	0	0	0
Social Agency	0	0	0	0	0	0	0	0
Unknown	0	0	0	0	0	0	0	0
Victim	0	0	0	0	0	0	0	0
Totals	0	0	0	0	0	0	0	0

Source of Referrals by Type of Offense, Race and Sex for CY 2008

	White Male	African American Male	Other Race Male	White Female	African American Female	Other Race Female	Unknown Race or Sex	Total
Special Proceedings								
Law Enforcement	0	0	0	1	0	0	0	1
Child & Parent	0	0	0	0	0	0	0	0
Court Staff	0	0	0	0	0	0	0	0
CSA	0	0	0	0	0	0	0	0
DCS	0	0	0	0	0	0	0	0
District Attorney's Office	0	0	0	0	0	0	0	0
Hospital	0	0	0	0	0	0	0	0
Other	0	0	0	0	0	0	0	0
Other Court	0	0	0	0	0	0	0	0
Other State Department	0	0	0	0	0	0	0	0
Parents	0	0	0	0	0	0	0	0
Relatives	0	0	0	0	0	0	0	0
School	0	0	0	0	0	0	0	0
Self	0	0	0	0	0	0	0	0
Social Agency	0	0	0	0	0	0	0	0
Unknown	0	0	0	0	0	0	0	0
Victim	0	0	0	0	0	0	0	0
Totals	0	0	0	1	0	0	0	1
Other								
Other								
Child & Parent	0	0	0	0	0	0	0	0
Court Staff	0	0	0	0	0	0	0	0
CSA	0	0	0	0	0	0	0	0
DCS	0	0	0	0	0	0	0	0
District Attorney's Office	0	0	0	0	0	0	0	0
Hospital	0	0	0	0	0	0	0	0
Law Enforcement	0	0	0	0	0	0	0	0
Other	0	0	0	0	0	0	0	0
Other Court	0	0	0	0	0	0	0	0
Other State Department	0	0	0	0	0	0	0	0
Parents	0	0	0	0	0	0	0	0
Relatives	0	0	0	0	0	0	0	0
School	0	0	0	0	0	0	0	0
Self	0	0	0	0	0	0	0	0
Social Agency	0	0	0	0	0	0	0	0
Unknown	0	0	0	0	0	0	0	0
Victim	0	0	0	0	0	0	0	0
Totals	0	0	0	0	0	0	0	0
All Referral Source Totals	116	4	0	52	0	0	^	460
All Relend Source rotals	011	1	U	52	U	U	0	169

Children Referred for Unlawful Carrying/Possession of a Weapon for CY 2008 Total Children = 168

	White Male	African American Male	Other Race Male	White Female	African American Female	Other Race Female	Unknown Race or Sex	Total	% of All Children Referred
Age Under 1	0	0	0	0	0	0	0	0	0.00%
Age 1	0	0	0	0	0	0	0	0	0.00%
Age 2	0	0	0	0	0	0	0	0	0.00%
Age 3	0	0	0	0	0	0	0	0	0.00%
Age 4	0	0	0	0	0	0	0	0	0.00%
Age 5	0	0	0	0	0	0	0	0	0.00%
Age 6	0	0	0	0	0	0	0	0	0.00%
Age 7	0	0	0	0	0	0	0	0	0.00%
Age 8	0	0	0	0	0	0	0	0	0.00%
Age 9	0	0	0	0	0	0	0	0	0.00%
Age 10	0	0	0	0	0	0	0	0	0.00%
Age 11	0	0	0	0	0	0	0	0	0.00%
Age 12	0	0	0	0	0	0	0	0	0.00%
Age 13	0	0	0	0	0	0	0	0	0.00%
Age 14	0	0	0	0	0	0	0	0	0.00%
Age 15	0	0	0	0	0	0	0	0	0.00%
Age 16	0	0	0	0	0	0	0	0	0.00%
Age 17	0	0	0	0	0	0	0	0	0.00%
Age 18	0	0	0	0	0	0	0	0	0.00%
Age 19 and Over	0	0	0	0	0	0	0	0	0.00%
Totals	0	0	0	0	0	0	0	0	

Total Children Referred for Unlawfully Carrying/Possessing Weapons

Children Referred for Carrying Weapons on School Property for CY 2008 Total Children = 168

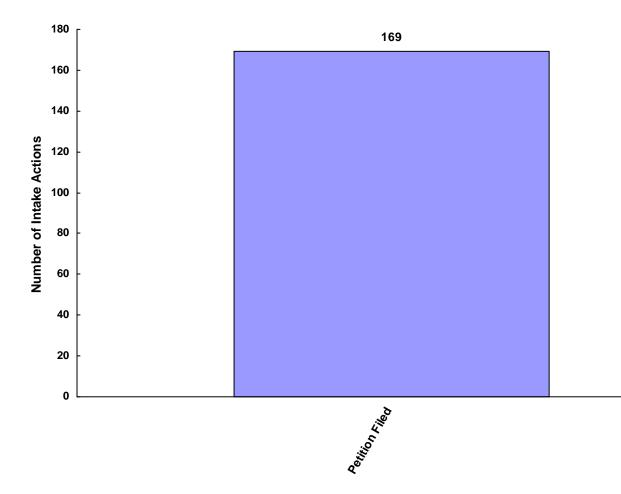
	White Male	African American Male	Other Race Male	White Female	African American Female	Other Race Female	Unknown Race or Sex	Total	% of Children Referred
Age Under 1	0	0	0	0	0	0	0	0	0.00%
Age 1	0	0	0	0	0	0	0	0	0.00%
Age 2	0	0	0	0	0	0	0	0	0.00%
Age 3	0	0	0	0	0	0	0	0	0.00%
Age 4	0	0	0	0	0	0	0	0	0.00%
Age 5	0	0	0	0	0	0	0	0	0.00%
Age 6	0	0	0	0	0	0	0	0	0.00%
Age 7	0	0	0	0	0	0	0	0	0.00%
Age 8	0	0	0	0	0	0	0	0	0.00%
Age 9	0	0	0	0	0	0	0	0	0.00%
Age 10	0	0	0	0	0	0	0	0	0.00%
Age 11	0	0	0	0	0	0	0	0	0.00%
Age 12	0	0	0	0	0	0	0	0	0.00%
Age 13	0	0	0	0	0	0	0	0	0.00%
Age 14	0	0	0	0	0	0	0	0	0.00%
Age 15	0	0	0	0	0	0	0	0	0.00%
Age 16	0	0	0	0	0	0	0	0	0.00%
Age 17	0	0	0	0	0	0	0	0	0.00%
Age 18	0	0	0	0	0	0	0	0	0.00%
Age 19 and Over	0	0	0	0	0	0	0	0	0.00%
То	otals 0	0	0	0	0	0	0	0	

Total Children Referred for Carrying Weapons on School Property

Intake Actions at Referral by Race and Sex for CY 2008

	White Male	African American Male	Other Race Male	White Female	African American Female	Other Race Female	Unknown Race or Sex	Total	% of Total Referrals
Petition Filed	116	1	0	52	0	0	0	169	100.00%
Motion Filed	0	0	0	0	0	0	0	0	0.00%
Citation Processed	0	0	0	0	0	0	0	0	0.00%
Paternity Processed Notice	0	0	0	0	0	0	0	0	0.00%
Schedule Judicial Review	0	0	0	0	0	0	0	0	0.00%
Schedule Admin Review	0	0	0	0	0	0	0	0	0.00%
Schedule Foster Care Review	0	0	0	0	0	0	0	0	0.00%
Unknown	0	0	0	0	0	0	0	0	0.00%
Does Not Apply	0	0	0	0	0	0	0	0	0.00%
Other	0	0	0	0	0	0	0	0	0.00%
Totals	116	1	0	52	0	0	0	169	

Total Intake Actions at Referral



Intake Actions of Referrals by Class of Offense, Race and Sex for CY 2008

	White Male	African American Male	Other Race Male	White Female	African American Female	Other Race Female	Unknown Race or Sex	Total
Offenses Against Persons								
Petition Filed	1	0	0	7	0	0	0	8
Motion Filed	0	0	0	0	0	0	0	0
Citation Processed	0	0	0	0	0	0	0	0
Notification of Paternity Processed	0	0	0	0	0	0	0	0
Scheduling of Judicial Review	0	0	0	0	0	0	0	0
Scheduling of Administrative Review	0	0	0	0	0	0	0	0
Scheduling of Foster Care Review	0	0	0	0	0	0	0	0
Unknown	0	0	0	0	0	0	0	0
Does Not Apply	0	0	0	0	0	0	0	0
Other	0	0	0	0	0	0	0	0
Totals	1	0	0	7	0	0	0	8
Offenses Against Property Petition Filed Motion Filed	17 0	0 0	0 0	5 0	0 0	0 0	0 0	22 0
Citation Processed	0	0	0	0	0	0	0	0
Notification of Paternity Processed	0	0	0	0	0	0	0	0
Scheduling of Judicial Review	0	0	0	0	0	0	0	0
Scheduling of Administrative Review	0	0	0	0	0	0	0	0
Scheduling of Foster Care Review	0	0	0	0	0	0	0	0
Unknown	0	0	0	0	0	0	0	0
Does Not Apply	0	0	0	0	0	0	0	0
Other	0	0	0	0	0	0	0	0
Totals	17	0	0	5	0	0	0	22
Illegal Conduct								
Petition Filed	17	0	0	2	0	0	0	19
Motion Filed	0	0	0	0	0	0	0	0
Citation Processed	0	0	0	0	0	0	0	0
Notification of Paternity Processed	0	0	0	0	0	0	0	0
Scheduling of Judicial Review	0	0	0	0	0	0	0	0
Scheduling of Administrative Review	0	0	0	0	0	0	0	0
Scheduling of Foster Care Review	0	0	0	0	0	0	0	0
Unknown	0	0	0	0	0	0	0	0
Does Not Apply	0	0	0	0	0	0	0	0
Other	0	0	0	0	0	0	0	0
Totals	17	0	0	2	0	0	0	19

Intake Actions of Referrals by Class of Offense, Race and Sex for CY 2008

	White Male	African American Male	Other Race Male	White Female	African American Female	Other Race Female	Unknown Race or Sex	Total
Status Offenses								
Petition Filed	81	1	0	37	0	0	0	119
Motion Filed	0	0	0	0	0	0	0	0
Citation Processed	0	0	0	0	0	0	0	0
Notification of Paternity Processed	0	0	0	0	0	0	0	0
Scheduling of Judicial Review	0	0	0	0	0	0	0	0
Scheduling of Administrative Review	0	0	0	0	0	0	0	0
Scheduling of Foster Care Review	0	0	0	0	0	0	0	0
Unknown	0	0	0	0	0	0	0	0
Does Not Apply	0	0	0	0	0	0	0	0
Other	0	0	0	0	0	0	0	0
Totals	81	1	0	37	0	0	0	119
Dependency/Neglect Petition Filed Motion Filed	0	0	0	0	0	0	0	0
Motion Filed	0	0	0	0	0	0	0	0
Citation Processed	0	0	0	0	0	0	0	0
Notification of Paternity Processed	0	0	0	0	0	0	0	0
Scheduling of Judicial Review	0	0	0	0	0	0	0	0
Scheduling of Administrative Review	0	0	0	0	0	0	0	0
Scheduling of Foster Care Review	0	0	0	0	0	0	0	0
Unknown	0	0	0	0	0	0	0	0
Does Not Apply	0	0	0	0	0	0	0	0
Other	0	0	0	0	0	0	0	0
Totals	0	0	0	0	0	0	0	0
Other Violation Proceedings								
Petition Filed	0	0	0	0	0	0	0	0
Motion Filed	0	0	0	0	0	0	0	0
Citation Processed	0	0	0	0	0	0	0	0
Notification of Paternity Processed	0	0	0	0	0	0	0	0
Scheduling of Judicial Review	0	0	0	0	0	0	0	0
Scheduling of Administrative Review	0	0	0	0	0	0	0	0
Scheduling of Foster Care Review	0	0	0	0	0	0	0	0
Unknown	0	0	0	0	0	0	0	0
Does Not Apply Other	0	0	0	0	0	0	0	0
UTIEL	0	0	0	0	0	0	0	0

Intake Actions of Referrals by Class of Offense, Race and Sex for CY 2008

	White Male	African American Male	Other Race Male	White Female	African American Female	Other Race Female	Unknown Race or Sex	Total
Parentage								
Petition Filed	0	0	0	1	0	0	0	1
Motion Filed	0	0	0	0	0	0	0	0
Citation Processed	0	0	0	0	0	0	0	0
Notification of Paternity Processed	0	0	0	0	0	0	0	0
Scheduling of Judicial Review	0	0	0	0	0	0	0	0
Scheduling of Administrative Review	0	0	0	0	0	0	0	0
Scheduling of Foster Care Review	0	0	0	0	0	0	0	0
Unknown	0	0	0	0	0	0	0	0
Does Not Apply	0	0	0	0	0	0	0	0
Other	0	0	0	0	0	0	0	0
Totals	0	0	0	1	0	0	0	1
Special Proceedings								
Petition Filed	0	0	0	0	0	0	0	0
Motion Filed	0	0	0	0	0	0	0	0
Citation Processed	0	0	0	0	0	0	0	0
Notification of Paternity Processed	0	0	0	0	0	0	0	0
Scheduling of Judicial Review	0	0	0	0	0	0	0	0
Scheduling of Administrative Review	0	0	0	0	0	0	0	0
Scheduling of Foster Care Review	0	0	0	0	0	0	0	0
Unknown	0	0	0	0	0	0	0	0
Does Not Apply	0	0	0	0	0	0	0	0
Other	0	0	0	0	0	0	0	0
Totals	0	0	0	0	0	0	0	0
<u>Other</u>								
Petition Filed	0	0	0	0	0	0	0	0
Motion Filed	0	0	0	0	0	0	0	0
Citation Processed	0	0	0	0	0	0	0	0
Notification of Paternity Processed	0	0	0	0	0	0	0	0
Scheduling of Judicial Review	0	0	0	0	0	0	0	0
Scheduling of Administrative Review	0	0	0	0	0	0	0	0
Scheduling of Foster Care Review	0	0	0	0	0	0	0	0
Unknown	0	0	0	0	0	0	0	0
Does Not Apply	0	0	0	0	0	0	0	0
Other	0	0	0	0	0	0	0	0
Totals	0	0	0	0	0	0	0	0
All Intake Action Totals	116	1	0	52	0	0	0	169

	White Male	African American Male	Other Race Male	White Female	African American Female	Other Race Female	Unknown Race or Sex	Total	% of Total Children
Juvenile Detention Facility	115	1	0	51	0	0	0	167	99.40%
Does Not Apply	0	0	0	1	0	0	0	1	0.60%
Non-Secure Placement	0	0	0	0	0	0	0	0	0.00%
Jail - Complete Separation	0	0	0	0	0	0	0	0	0.00%
Jail - Partial Separation	0	0	0	0	0	0	0	0	0.00%
Jail - No Separation	0	0	0	0	0	0	0	0	0.00%
Psychiatric Hospital	0	0	0	0	0	0	0	0	0.00%
Unknown	0	0	0	0	0	0	0	0	0.00%
Other	0	0	0	0	0	0	0	0	0.00%
Totals	115	1	0	52	0	0	0	168	

Detention Statistics at Referral by Individual Child by Race and Sex for CY 2008

Detention Statistics at Referral by Individual Case for CY 2008

	Cases	% of Total Cases
Juvenile Detention Facility	168	99.41%
Does Not Apply	1	0.59%
Non-Secure Placement	0	0.00%
Jail - Complete Separation	0	0.00%
Jail - Partial Separation	0	0.00%
Jail - No Separation	0	0.00%
Psychiatric Hospital	0	0.00%
Unknown	0	0.00%
Other	0	0.00%
	169	100.00%

Detention Statistics above are reported separately by Child and by Case. One child may have multiple cases.

Does Not Apply: Refers to cases not eligible for detention due to the type of Referral or the decision not to detain.

	White Male	African American Male	Other Race Male	White Female	African American Female	Other Race Female	Unknown Race or Sex	Total	% of Total Children
Returned to Prior Living Arr	114	1	0	51	0	0	0	166	98.81%
Juvenile Detention Facility	1	0	0	0	0	0	0	1	0.60%
Foster Family Home	0	0	0	1	0	0	0	1	0.60%
Jail	0	0	0	0	0	0	0	0	0.00%
Shelter / Group Home	0	0	0	0	0	0	0	0	0.00%
Psychiatric Hospital	0	0	0	0	0	0	0	0	0.00%
Unknown	0	0	0	0	0	0	0	0	0.00%
Does Not Apply	0	0	0	0	0	0	0	0	0.00%
Other	0	0	0	0	0	0	0	0	0.00%
Totals	115	1	0	52	0	0	0	168	

Placement after Secure Detention Hearing by Individual Child by Race and Sex for CY 2008

Placement after Secure Detention Hearing by Individual Case for CY 2008

	Cases	% of Total Cases
Returned to Prior Living Arrangement	167	98.82%
Juvenile Detention Facility	1	0.59%
Foster Family Home	1	0.59%
Jail	0	0.00%
Shelter / Group Home	0	0.00%
Psychiatric Hospital	0	0.00%
Unknown	0	0.00%
Does Not Apply	0	0.00%
Other	0	0.00%
	169	100.00%

Detention Statistics above are reported separately by Child and by Case. One child may have multiple cases.

Does Not Apply: Refers to cases not eligible for detention due to the type of Referral or the decision not to detain.

Dispositional Procedures for CY 2008

Procedures used to Dispose or Adjust all Referrals

	Number	% of All Referrals
Formally Adjudicated	169	100.00%
Informally Adjusted	0	0.00%
Transfer to Adult Court Hearings and Charges Cleared	0	0.00%
Otherwise Handled	0	0.00%
	169	100.00%

Referrals Disposed by Formal Adjudicatory Proceedings

	Number	% of All Referrals
Dismissed	169	100.00%
Retired / Nolle Prosequi	0	0.00%
Complaint Substantiated Delinquent	0	0.00%
Complaint Substantiated Status Offender	0	0.00%
Complaint Substantiated Dependent/Neglect	0	0.00%
Complaint Substantiated Abused	0	0.00%
Complaint Substantiated Mentally III	0	0.00%
	169	100.00%

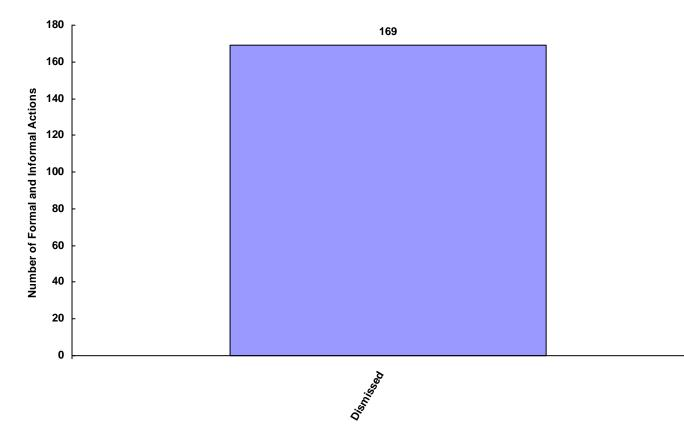
Referrals Disposed by Other Actions

	Number	% of All Referrals
Informal Adjustment	0	0.00%
Transfer to Adult Court Hearing	0	0.00%
Charges Cleared by Transfer to Adult Court	0	0.00%
Pretrial Diversion	0	0.00%
Special Proceeding	0	0.00%
Review Concluded	0	0.00%
Case Held Open	0	0.00%
Other	0	0.00%
Unknown	0	0.00%
	0	0.00%

Formal and Informal Actions by Race and Sex for CY 2008

	White Male	African American Male	Other Race Male	White Female	African American Female	Other Race Female	Unknown Race or Sex	Total	% of Total Referrals
Dismissed	116	1	0	52	0	0	0	169	100.00%
Retired / Nolle Prosequi	0	0	0	0	0	0	0	0	0.00%
Substantiated Delinquent	0	0	0	0	0	0	0	0	0.00%
Substantiated Status Offender	0	0	0	0	0	0	0	0	0.00%
Substantiated Dependent/Neglect	0	0	0	0	0	0	0	0	0.00%
Substantiated Abused	0	0	0	0	0	0	0	0	0.00%
Substantiated Mentally III	0	0	0	0	0	0	0	0	0.00%
Informal Adjustment	0	0	0	0	0	0	0	0	0.00%
Pretrial Diversion	0	0	0	0	0	0	0	0	0.00%
Transfer to Adult Court Hearing	0	0	0	0	0	0	0	0	0.00%
Cleared by Transfer to Adult Court	0	0	0	0	0	0	0	0	0.00%
Special Proceeding	0	0	0	0	0	0	0	0	0.00%
Review Concluded	0	0	0	0	0	0	0	0	0.00%
Case Held Open	0	0	0	0	0	0	0	0	0.00%
Unknown	0	0	0	0	0	0	0	0	0.00%
Other	0	0	0	0	0	0	0	0	0.00%
Totals	116	1	0	52	0	0	0	169	

Total Formal and Informal Actions



Formal and Informal Actions by Type of Offense, Race and Sex for CY 2008

	White Male	African American Male	Other Race Male	White Female	African American Female	Other Race Female	Unknown Race or Sex	Total
<u>Delinquent</u>								
Dismissed	35	0	0	14	0	0	0	49
Retired / Nolle Prosequi	0	0	0	0	0	0	0	0
Complaint Substantiated Delinquent	0	0	0	0	0	0	0	0
Complaint Substantiated Status Offender	0	0	0	0	0	0	0	0
Complaint Substantiated Dependent/Neglect	0	0	0	0	0	0	0	0
Complaint Substantiated Abused	0	0	0	0	0	0	0	0
Complaint Substantiated Mentally III	0	0	0	0	0	0	0	0
Informal Adjustment	0	0	0	0	0	0	0	0
Pretrial Diversion	0	0	0	0	0	0	0	0
Transfer to Adult Court Hearing	0	0	0	0	0	0	0	0
Charges Cleared by Transfer to Adult Court	0	0	0	0	0	0	0	0
Special Proceeding	0	0	0	0	0	0	0	0
Review Concluded	0	0	0	0	0	0	0	0
Case Held Open	0	0	0	0	0	0	0	0
Unknown	0	0	0	0	0	0	0	0
Other	0	0	0	0	0	0	0	0
Totals	35	0	0	14	0	0	0	49
Status								
Dismissed	81	1	0	37	0	0	0	119
Retired / Nolle Prosequi	0	0	0	0	0	0	0	0
Complaint Substantiated Delinguent	0	0	0	0	0	0	0	0
Complaint Substantiated Status Offender	0	0	0	0	0	0	0	0
Complaint Substantiated Dependent/Neglect	0	0	0	0	0	0	0	0
Complaint Substantiated Abused	0	0	0	0	0	0	0	0
Complaint Substantiated Mentally III	0	0	0	0	0	0	0	0
Informal Adjustment	0	0	0	0	0	0	0	0
Pretrial Diversion	0	0	0	0	0	0	0	0
Transfer to Adult Court Hearing	0	0	0	0	0	0	0	0
	0	0	0	0	0	0	0	0
Charges Cleared by Transfer to Adult Court		-		0	0	0	0	0
		0	0					
Charges Cleared by Transfer to Adult Court Special Proceeding Review Concluded	0	0	0		0		0	0
Special Proceeding Review Concluded	0 0	0	0	0	0	0	0	0
Special Proceeding Review Concluded Case Held Open	0 0 0	0	0 0	0 0	0	0 0	0	0
Special Proceeding	0 0	0	0	0	-	0		-

Formal and Informal Actions by Type of Offense, Race and Sex for CY 2008

	White Male	African American Male	Other Race Male	White Female	African American Female	Other Race Female	Unknown Race or Sex	Total
Dependency and Neglect								
Dismissed	0	0	0	0	0	0	0	0
Retired / Nolle Prosequi	0	0	0	0	0	0	0	0
Complaint Substantiated Delinguent	0	0	0	0	0	0	0	0
Complaint Substantiated Status Offender	0	0	0	0	0	0	0	0
Complaint Substantiated Dependent/Neglect	0	0	0	0	0	0	0	0
Complaint Substantiated Abused	0	0	0	0	0	0	0	0
Complaint Substantiated Mentally III	0	0	0	0	0	0	0	0
Informal Adjustment	0	0	0	0	0	0	0	0
Pretrial Diversion	0	0	0	0	0	0	0	0
Transfer to Adult Court Hearing	0	0	0	0	0	0	0	0
Charges Cleared by Transfer to Adult Court	0	0	0	0	0	0	0	0
Special Proceeding	0	0	0	0	0	0	0	0
Review Concluded	0	0	0	0	0	0	0	0
Case Held Open	0	0	0	0	0	0	0	0
Unknown	0	0	0	0	0	0	0	0
Other	0	0	0	0	0	0	0	0
				0	0		0	0
Totals	0	0	0	0	0	0	0	0
Totals				0	0		0	0
Totals Other Violations	0	0	0			0		
Totals Other Violations Dismissed	0	0	0 0	0	0	0	0	0
Totals <u>Other Violations</u> Dismissed Retired / Nolle Prosequi	0 0 0	0 0 0	0 0 0	0	0	0 0 0	0	0
Totals Other Violations Dismissed Retired / Nolle Prosequi Complaint Substantiated Delinquent	0 0 0 0	0 0 0 0	0 0 0 0	0 0 0	0 0 0	0 0 0	0	0 0 0
Totals Other Violations Dismissed Retired / Nolle Prosequi Complaint Substantiated Delinquent Complaint Substantiated Status Offender	0 0 0 0 0 0	0 0 0 0 0 0	0 0 0 0	0 0 0 0	0 0 0 0	0 0 0 0 0	0 0 0 0	0 0 0
Totals Other Violations Dismissed Retired / Nolle Prosequi Complaint Substantiated Delinquent Complaint Substantiated Status Offender Complaint Substantiated Dependent/Neglect	0 0 0 0 0 0 0 0	0 0 0 0 0 0 0	0 0 0 0 0 0	0 0 0 0 0	0 0 0 0 0	0 0 0 0 0 0	0 0 0 0 0	0 0 0 0 0
Totals Other Violations Dismissed Retired / Nolle Prosequi Complaint Substantiated Delinquent Complaint Substantiated Status Offender Complaint Substantiated Dependent/Neglect Complaint Substantiated Abused	0 0 0 0 0 0 0 0 0	0 0 0 0 0 0 0 0 0	0 0 0 0 0 0 0	0 0 0 0 0 0 0	0 0 0 0 0 0	0 0 0 0 0 0 0 0	0 0 0 0 0 0	0 0 0
Totals Other Violations Dismissed Retired / Nolle Prosequi Complaint Substantiated Delinquent Complaint Substantiated Status Offender Complaint Substantiated Dependent/Neglect	0 0 0 0 0 0 0 0 0 0 0	0 0 0 0 0 0 0 0 0 0	0 0 0 0 0 0 0 0 0 0	0 0 0 0 0 0 0 0	0 0 0 0 0 0 0 0	0 0 0 0 0 0 0 0 0 0 0	0 0 0 0 0	0 0 0 0 0
Totals Other Violations Dismissed Retired / Nolle Prosequi Complaint Substantiated Delinquent Complaint Substantiated Status Offender Complaint Substantiated Dependent/Neglect Complaint Substantiated Abused Complaint Substantiated Mentally III	0 0 0 0 0 0 0 0 0	0 0 0 0 0 0 0 0 0 0 0 0 0 0 0	0 0 0 0 0 0 0 0 0 0 0 0	0 0 0 0 0 0 0	0 0 0 0 0 0 0 0 0 0	0 0 0 0 0 0 0 0 0 0 0 0 0	0 0 0 0 0 0 0 0	0 0 0 0 0 0 0 0 0
Totals Other Violations Dismissed Retired / Nolle Prosequi Complaint Substantiated Delinquent Complaint Substantiated Status Offender Complaint Substantiated Dependent/Neglect Complaint Substantiated Abused Complaint Substantiated Mentally III Informal Adjustment	0 0 0 0 0 0 0 0 0 0 0 0 0 0 0	0 0 0 0 0 0 0 0 0 0 0 0 0 0 0 0 0 0	0 0 0 0 0 0 0 0 0 0 0 0 0 0 0	0 0 0 0 0 0 0 0 0 0 0 0 0	0 0 0 0 0 0 0 0	0 0 0 0 0 0 0 0 0 0 0 0 0 0 0 0	0 0 0 0 0 0 0 0 0 0	0 0 0 0 0 0 0
Totals Other Violations Dismissed Retired / Nolle Prosequi Complaint Substantiated Delinquent Complaint Substantiated Status Offender Complaint Substantiated Dependent/Neglect Complaint Substantiated Abused Complaint Substantiated Mentally III Informal Adjustment Pretrial Diversion Transfer to Adult Court Hearing	0 0 0 0 0 0 0 0 0 0 0 0 0 0 0 0 0 0	0 0 0 0 0 0 0 0 0 0 0 0 0 0 0	0 0 0 0 0 0 0 0 0 0 0 0	0 0 0 0 0 0 0 0 0 0	0 0 0 0 0 0 0 0 0 0 0 0 0	0 0 0 0 0 0 0 0 0 0 0 0 0 0 0 0	0 0 0 0 0 0 0 0 0 0 0 0	
Totals Other Violations Dismissed Retired / Nolle Prosequi Complaint Substantiated Delinquent Complaint Substantiated Status Offender Complaint Substantiated Dependent/Neglect Complaint Substantiated Abused Complaint Substantiated Mentally III Informal Adjustment Pretrial Diversion Transfer to Adult Court Hearing Charges Cleared by Transfer to Adult Court	0 0 0 0 0 0 0 0 0 0 0 0 0 0 0 0 0 0 0	0 0 0 0 0 0 0 0 0 0 0 0 0 0 0 0 0 0 0	0 0 0 0 0 0 0 0 0 0 0 0 0 0 0 0 0 0 0	0 0 0 0 0 0 0 0 0 0 0 0 0 0 0	0 0 0 0 0 0 0 0 0 0 0 0 0 0 0	0 0 0 0 0 0 0 0 0 0 0 0 0 0 0 0	0 0 0 0 0 0 0 0 0 0 0 0 0 0 0	
Totals Other Violations Dismissed Retired / Nolle Prosequi Complaint Substantiated Delinquent Complaint Substantiated Status Offender Complaint Substantiated Dependent/Neglect Complaint Substantiated Abused Complaint Substantiated Mentally III Informal Adjustment Pretrial Diversion	0 0 0 0 0 0 0 0 0 0 0 0 0 0 0 0 0 0 0	0 0 0 0 0 0 0 0 0 0 0 0 0 0 0 0 0 0 0	0 0 0 0 0 0 0 0 0 0 0 0 0 0 0 0	0 0 0 0 0 0 0 0 0 0 0 0 0 0 0 0 0 0	0 0 0 0 0 0 0 0 0 0 0 0 0 0 0 0 0	0 0 0 0 0 0 0 0 0 0 0 0 0 0 0 0 0 0 0	0 0 0 0 0 0 0 0 0 0 0 0 0 0 0 0 0 0	
Totals Other Violations Dismissed Retired / Nolle Prosequi Complaint Substantiated Delinquent Complaint Substantiated Dependent/Neglect Complaint Substantiated Abused Complaint Substantiated Mentally III Informal Adjustment Pretrial Diversion Transfer to Adult Court Hearing Charges Cleared by Transfer to Adult Court Special Proceeding Review Concluded	0 0 0 0 0 0 0 0 0 0 0 0 0 0 0 0 0 0 0							
TotalsOther ViolationsDismissedRetired / Nolle ProsequiComplaint Substantiated DelinquentComplaint Substantiated Status OffenderComplaint Substantiated Dependent/NeglectComplaint Substantiated AbusedComplaint Substantiated Mentally IIIInformal AdjustmentPretrial DiversionTransfer to Adult Court HearingCharges Cleared by Transfer to Adult CourtSpecial Proceeding	0 0 0 0 0 0 0 0 0 0 0 0 0 0 0 0 0 0 0							
Totals Other Violations Dismissed Retired / Nolle Prosequi Complaint Substantiated Delinquent Complaint Substantiated Delinquent Complaint Substantiated Status Offender Complaint Substantiated Dependent/Neglect Complaint Substantiated Abused Complaint Substantiated Mentally III Informal Adjustment Pretrial Diversion Transfer to Adult Court Hearing Charges Cleared by Transfer to Adult Court Special Proceeding Review Concluded Case Held Open	0 0 0 0 0 0 0 0 0 0 0 0 0 0 0 0 0 0 0	0 0 0 0 0 0 0 0 0 0 0 0 0 0 0 0 0 0 0	0 0 0 0 0 0 0 0 0 0 0 0 0 0 0 0 0 0 0			0 0 0 0 0 0 0 0 0 0 0 0 0 0 0 0 0 0 0	0 0 0 0 0 0 0 0 0 0 0 0 0 0 0 0 0 0 0	

Formal and Informal Actions by Type of Offense, Race and Sex for CY 2008

	White Male	African American Male	Other Race Male	White Female	African American Female	Other Race Female	Unknown Race or Sex	Total
Special Proceedings								
Dismissed	0	0	0	1	0	0	0	1
Retired / Nolle Prosequi	0	0	0	0	0	0	0	0
Complaint Substantiated Delinquent	0	0	0	0	0	0	0	0
Complaint Substantiated Status Offender	0	0	0	0	0	0	0	0
Complaint Substantiated Dependent/Neglect	0	0	0	0	0	0	0	0
Complaint Substantiated Abused	0	0	0	0	0	0	0	0
Complaint Substantiated Mentally III	0	0	0	0	0	0	0	0
Informal Adjustment	0	0	0	0	0	0	0	0
Pretrial Diversion	0	0	0	0	0	0	0	0
Transfer to Adult Court Hearing	0	0	0	0	0	0	0	0
Charges Cleared by Transfer to Adult Court	0	0	0	0	0	0	0	0
Special Proceeding	0	0	0	0	0	0	0	0
Review Concluded	0	0	0	0	0	0	0	0
Case Held Open	0	0	0	0	0	0	0	0
Unknown	0	0	0	0	0	0	0	0
Other	0	0	0	0	0	0	0	0
Totals	0	0	0	1	0	0	0	1
<u>Other</u>								
Dismissed	0	0	0	0	0	0	0	0
Retired / Nolle Prosequi	0	0	0	0	0	0	0	0
Complaint Substantiated Delinquent	0	0	0	0	0	0	0	0
Complaint Substantiated Status Offender	0	0	0	0	0	0	0	0
Complaint Substantiated Dependent/Neglect	0	0	0	0	0	0	0	0
Complaint Substantiated Abused	0	0	0	0	0	0	0	0
Complaint Substantiated Mentally III	0	0	0	0	0	0	0	0
Informal Adjustment	0	0	0	0	0	0	0	0
Pretrial Diversion	0	0	0	0	0	0	0	0
Transfer to Adult Court Hearing	0	0	0	0	0	0	0	0
Charges Cleared by Transfer to Adult Court	0	0	0	0	0	0	0	0
Special Proceeding	0	0	0	0	0	0	0	0
Review Concluded	0	0	0	0	0	0	0	0
Case Held Open	0	0	0	0	0	0	0	0
Unknown	0	0	0	0	0	0	0	0
Other	0	0	0	0	0	0	0	0
Totals	0	0	0	0	0	0	0	0
All Action Totals	116	1	0	52	0	0	0	169

	White Male	African American Male	Other Race Male	White Female	African American Female	Other Race Female	Unknown Race or Sex	Total
Offenses Against Persons								
Dismissed	1	0	0	7	0	0	0	8
Retired / Nolle Prosequi	0	0	0	0	0	0	0	0
Complaint Substantiated Delinquent	0	0	0	0	0	0	0	0
Complaint Substantiated Status Offender	0	0	0	0	0	0	0	0
Complaint Substantiated Dependent/Neglect	0	0	0	0	0	0	0	0
Complaint Substantiated Abused	0	0	0	0	0	0	0	0
Complaint Substantiated Mentally III	0	0	0	0	0	0	0	0
Informal Adjustment	0	0	0	0	0	0	0	0
Pretrial Diversion	0	0	0	0	0	0	0	0
Transfer to Adult Court Hearing	0	0	0	0	0	0	0	0
Charges Cleared by Transfer to Adult Court	0	0	0	0	0	0	0	0
Special Proceeding	0	0	0	0	0	0	0	0
Review Concluded	0	0	0	0	0	0	0	0
Case Held Open	0	0	0	0	0	0	0	0
Unknown	0	0	0	0	0	0	0	0
Other	0	0	0	0	0	0	0	0
Totals	1	0	0	7	0	0	0	8
Offenses Against Property Dismissed Retired / Nolle Prosequi	17 0	0	0 0	5 0	0	0	0	22
Complaint Substantiated Delinguent	0	0	0	0	0	0	0	0
Complaint Substantiated Status Offender	0	0	0	0	0	0	0	0
Complaint Substantiated Dependent/Neglect	0	0	0	0	0	0	0	0
Complaint Substantiated Abused	0	0	0	0	0	0	0	0
Complaint Substantiated Mentally III	0	0	0	0	0	0	0	0
Informal Adjustment	0	0	0	0	0	0	0	0
Pretrial Diversion	0	0	0	0	0	0	0	0
Transfer to Adult Court Hearing	0	0	0	0	0	0	0	0
Charges Cleared by Transfer to Adult Court	0	0	0	0	0	0	0	0
Special Proceeding	0	0	0	0	0	0	0	0
Review Concluded	0	0	0	0	0	0	0	0
Case Held Open	0	0	0	0	0	0	0	0
Unknown	0	0	0	0	0	0	0	0
Other	0	0	0	0	0	0	0	0
Other	0	0	0	0	0	0	0	v

	White Male	African American Male	Other Race Male	White Female	African American Female	Other Race Female	Unknown Race or Sex	Total
Illegal Conduct								
Dismissed	17	0	0	2	0	0	0	19
Retired / Nolle Prosequi	0	0	0	0	0	0	0	0
Complaint Substantiated Delinquent	0	0	0	0	0	0	0	0
Complaint Substantiated Status Offender	0	0	0	0	0	0	0	0
Complaint Substantiated Dependent/Neglect	0	0	0	0	0	0	0	0
Complaint Substantiated Abused	0	0	0	0	0	0	0	0
Complaint Substantiated Mentally III	0	0	0	0	0	0	0	0
Informal Adjustment	0	0	0	0	0	0	0	0
Pretrial Diversion	0	0	0	0	0	0	0	0
Transfer to Adult Court Hearing	0	0	0	0	0	0	0	0
Charges Cleared by Transfer to Adult Court	0	0	0	0	0	0	0	0
Special Proceeding	0	0	0	0	0	0	0	0
Review Concluded	0	0	0	0	0	0	0	0
Case Held Open	0	0	0	0	0	0	0	0
Unknown	0	0	0	0	0	0	0	0
Other	0	0	0	0	0	0	0	0
Totals	17	0	0	2	0	0	0	19
<u>Status Offenses</u> Dismissed Retired / Nolle Prosequi	81 0	1 0	0	37 0	0 0	0	0	119 0
Complaint Substantiated Delinquent	0	0	0	0	0	0	0	0
Complaint Substantiated Status Offender	0	0	0	0	0	0	0	0
Complaint Substantiated Dependent/Neglect	0	0	0	0	0	0	0	0
Complaint Substantiated Abused	0	0	0	0	0	0	0	0
Complaint Substantiated Mentally III	0	0	0	0	0	0	0	0
Informal Adjustment	0	0	0	0	0	0	0	0
Pretrial Diversion	0	0	0	0	0	0	0	0
Transfer to Adult Court Hearing	0	0	0	0	0	0	0	0
Charges Cleared by Transfer to Adult Court	0	0	0	0	0	0	0	0
Special Proceeding	0	0	0	0	0	0	0	0
Review Concluded	0	0	0	0	0	0	0	0
Case Held Open	0	0	0	0	0	0	0	0
Unknown	0	0	0	0	0	0	0	0
Other	0	0	0	0	0	0	0	0
Totals	81	1	0	37	0	0	0	119

	White Male	African American Male	Other Race Male	White Female	African American Female	Other Race Female	Unknown Race or Sex	Total
Dependency/Neglect								
Dismissed	0	0	0	0	0	0	0	0
Retired / Nolle Prosequi	0	0	0	0	0	0	0	0
Complaint Substantiated Delinquent	0	0	0	0	0	0	0	0
Complaint Substantiated Status Offender	0	0	0	0	0	0	0	0
Complaint Substantiated Dependent/Neglect	0	0	0	0	0	0	0	0
Complaint Substantiated Abused	0	0	0	0	0	0	0	0
Complaint Substantiated Mentally III	0	0	0	0	0	0	0	0
Informal Adjustment	0	0	0	0	0	0	0	0
Pretrial Diversion	0	0	0	0	0	0	0	0
Transfer to Adult Court Hearing	0	0	0	0	0	0	0	0
Charges Cleared by Transfer to Adult Court	0	0	0	0	0	0	0	0
Special Proceeding	0	0	0	0	0	0	0	0
Review Concluded	0	0	0	0	0	0	0	0
Case Held Open	0	0	0	0	0	0	0	0
Unknown	0	0	0	0	0	0	0	0
Other	0	0	0	0	0	0	0	0
Totals	0	0	0	0	0	0	0	0
Other Violation Proceedings Dismissed Retired / Nolle Prosequi	0 0	0	0 0	0 0	0 0	0 0	0 0	0
Complaint Substantiated Delinquent	0	0	0	0	0	0	0	0
Complaint Substantiated Status Offender	0	0	0	0	0	0	0	0
Complaint Substantiated Dependent/Neglect	0	0	0	0	0	0	0	0
Complaint Substantiated Abused	0	0	0	0	0	0	0	0
Complaint Substantiated Montally III	0	0	0	0	0	0	0	0
Complaint Substantiated Mentally III					0	0		-
	0	0	0	0	0	0	0	0
Informal Adjustment	0 0	0 0	0 0	0 0	0	0	0	-
Informal Adjustment		-		-		-	-	0
Informal Adjustment Pretrial Diversion Transfer to Adult Court Hearing	0	0	0	0	0	0	0	0
Informal Adjustment Pretrial Diversion Transfer to Adult Court Hearing	0 0	0	0 0	0	0 0	0	0	0
Informal Adjustment Pretrial Diversion Transfer to Adult Court Hearing Charges Cleared by Transfer to Adult Court	0 0 0	0 0 0	0 0 0	0 0 0	0 0 0	0	0 0 0	000000000000000000000000000000000000000
Informal Adjustment Pretrial Diversion Transfer to Adult Court Hearing Charges Cleared by Transfer to Adult Court Special Proceeding Review Concluded	0 0 0	0 0 0 0	0 0 0	0 0 0 0	0 0 0 0	0 0 0 0	0 0 0 0	0 0 0 0 0
Informal Adjustment Pretrial Diversion Transfer to Adult Court Hearing Charges Cleared by Transfer to Adult Court Special Proceeding	0 0 0 0	0 0 0 0 0	0 0 0 0	0 0 0 0 0	0 0 0 0	0 0 0 0 0	0 0 0 0 0	
Informal Adjustment Pretrial Diversion Transfer to Adult Court Hearing Charges Cleared by Transfer to Adult Court Special Proceeding Review Concluded Case Held Open	0 0 0 0 0	0 0 0 0 0 0	0 0 0 0 0	0 0 0 0 0 0	0 0 0 0 0 0	0 0 0 0 0	0 0 0 0 0 0	

	White Male	African American Male	Other Race Male	White Female	African American Female	Other Race Female	Unknown Race or Sex	Total
Parentage								
Dismissed	0	0	0	1	0	0	0	1
Retired / Nolle Prosequi	0	0	0	0	0	0	0	0
Complaint Substantiated Delinquent	0	0	0	0	0	0	0	0
Complaint Substantiated Status Offender	0	0	0	0	0	0	0	0
Complaint Substantiated Dependent/Neglect	0	0	0	0	0	0	0	0
Complaint Substantiated Abused	0	0	0	0	0	0	0	0
Complaint Substantiated Mentally III	0	0	0	0	0	0	0	0
Informal Adjustment	0	0	0	0	0	0	0	0
Pretrial Diversion	0	0	0	0	0	0	0	0
Transfer to Adult Court Hearing	0	0	0	0	0	0	0	0
Charges Cleared by Transfer to Adult Court	0	0	0	0	0	0	0	0
Special Proceeding	0	0	0	0	0	0	0	0
Review Concluded	0	0	0	0	0	0	0	0
Case Held Open	0	0	0	0	0	0	0	0
Unknown	0	0	0	0	0	0	0	0
Other	0	0	0	0	0	0	0	0
Totals	0	0	0	1	0	0	0	1
Special Proceedings Dismissed	0	0	0	0	0	0	0	0
Retired / Nolle Prosequi	0	0	0	0	0	0	0	0
Complaint Substantiated Delinquent	0	0	0	0	0	0	0	0
Complaint Substantiated Status Offender	0	0	0	0	0	0	0	0
Complaint Substantiated Dependent/Neglect	0	0	0	0	0	0	0	0
Complaint Substantiated Abused	0	0	0	0	0	0	0	0
Complaint Substantiated Mentally III	0	0	0	0	0	0	0	0
Informal Adjustment	0	0	0	0	0	0	0	0
Pretrial Diversion	0	0	0	0	0	0	0	0
Transfer to Adult Court Hearing	0	0	0	0	0	0	0	0
Charges Cleared by Transfer to Adult Court	0	0	0	0	0	0	0	0
Special Proceeding	0	0	0	0	0	0	0	0
Review Concluded	0	0	0	0	0	0	0	0
Case Held Open	0	0	0	0	0	0	0	0
Unknown	0	0	0	0	0	0	0	0
Other	0	0	0	0	0	0	0	0
Totals	0	0	0	0	0	0	0	0

	White Male	African American Male	Other Race Male	White Female	African American Female	Other Race Female	Unknown Race or Sex	Total
Other								
Dismissed	0	0	0	0	0	0	0	0
Retired / Nolle Prosequi	0	0	0	0	0	0	0	0
Complaint Substantiated Delinquent	0	0	0	0	0	0	0	0
Complaint Substantiated Status Offender	0	0	0	0	0	0	0	0
Complaint Substantiated Dependent/Neglect	0	0	0	0	0	0	0	0
Complaint Substantiated Abused	0	0	0	0	0	0	0	0
Complaint Substantiated Mentally III	0	0	0	0	0	0	0	0
Informal Adjustment	0	0	0	0	0	0	0	0
Pretrial Diversion	0	0	0	0	0	0	0	0
Transfer to Adult Court Hearing	0	0	0	0	0	0	0	0
Charges Cleared by Transfer to Adult Court	0	0	0	0	0	0	0	0
Special Proceeding	0	0	0	0	0	0	0	0
Review Concluded	0	0	0	0	0	0	0	0
Case Held Open	0	0	0	0	0	0	0	0
Unknown	0	0	0	0	0	0	0	0
Other	0	0	0	0	0	0	0	0
Totals	0	0	0	0	0	0	0	0
All Action Totals	116	1	0	52	0	0	0	169

Children Transferred to Adult Court by Age at Disposition Date, Race and Sex for CY 2008 Total Children = 168

	White Male	African American Male	Other Race Male	White Female	African American Female	Other Race Female	Unknown Race or Sex	Total	% of All Children Referred
Age Under 1	0	0	0	0	0	0	0	0	0.00%
Age 1	0	0	0	0	0	0	0	0	0.00%
Age 2	0	0	0	0	0	0	0	0	0.00%
Age 3	0	0	0	0	0	0	0	0	0.00%
Age 4	0	0	0	0	0	0	0	0	0.00%
Age 5	0	0	0	0	0	0	0	0	0.00%
Age 6	0	0	0	0	0	0	0	0	0.00%
Age 7	0	0	0	0	0	0	0	0	0.00%
Age 8	0	0	0	0	0	0	0	0	0.00%
Age 9	0	0	0	0	0	0	0	0	0.00%
Age 10	0	0	0	0	0	0	0	0	0.00%
Age 11	0	0	0	0	0	0	0	0	0.00%
Age 12	0	0	0	0	0	0	0	0	0.00%
Age 13	0	0	0	0	0	0	0	0	0.00%
Age 14	0	0	0	0	0	0	0	0	0.00%
Age 15	0	0	0	0	0	0	0	0	0.00%
Age 16	0	0	0	0	0	0	0	0	0.00%
Age 17	0	0	0	0	0	0	0	0	0.00%
Age 18	0	0	0	0	0	0	0	0	0.00%
Age 19 and Over	0	0	0	0	0	0	0	0	0.00%
Totals	0	0	0	0	0	0	0	0	

Total Children Transferred to Adult Court

Outcomes by Type Of Disposition, Race and Sex for CY 2008

	White Male	African American Male	Other Race Male	White Female	African American Female	Other Race Female	Unknown Race or Sex	Total
General Action Codes								
Public Service	116	1	0	51	0	0	0	168
Held Open For Review	111	1	0	49	0	0	0	161
Supervision / Probation to Juvenile Court	36	0	0	16	0	0	0	52
Referred to Alternative School	27	0	0	15	0	0	0	42
Fine	34	0	0	6	0	0	0	40
Referral to Juvenile Court Educ-Based Pgm	8	0	0	10	0	0	0	18
Referred for Alcohol and Drug Counseling	14	0	0	2	0	0	0	16
Referred to Defensive Driving School	7	0	0	0	0	0	0	7
Case Dismissed	2	0	0	1	0	0	0	3
Referral to Another Entity for Superv/Servc	1	0	0	0	0	0	0	1
Referred for Mental Health Counseling	0	0	0	1	0	0	0	-
Referred to Private Child Agency	0	0	0	1	0	0	0	
Case Retired or Nolle Prosequi	0	0	0	0	0	0	0	(
Warned / Counseled	0	0	0	0	0	0	0	(
Probation to Parents	0	0	0	0	0	0	0	(
Referred to Alcohol Safety School	0	0	0	0	0	0	0	(
Driver's License Held Informally	0	0	0	0	0	0	0	(
Voluntary Placement with DMHMR	0	0	0	0	0	0	0	(
Private Mental Health Placement	0	0	0	0	0	0	0	(
Private MR Placement	0	0	0	0	0	0	0	(
Placement with City/Cnty Agcy/Facility	0	0	0	0	0	0	0	(
Placement with Relative / Other Individual	0	0	0	0	0	0	0	(
Restitution	0	0	0	0	0	0	0	(
Runaway Returned	0	0	0	0	0	0	0	(
No Contact Order	0	0	0	0	0	0	0	(
njunction Other than No Contact Order	0	0	0	0	0	0	0	(
House Arrest	0	0	0	0	0	0	0	(
Court Defined Curfew	0	0	0	0	0	0	0	(
Dismissed from Informal Adjustment	0	0	0	0	0	0	0	(
Dismissed from Pretrial Diversion	0	0	0	0	0	0	0	(
Released from Probation	0	0	0	0	0	0	0	(
Totals	356	2	0	152	0	0	0	510

Outcomes by Type Of Disposition, Race and Sex for CY 2008

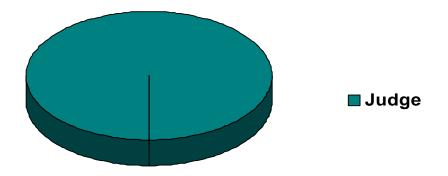
	White Male	African American Male	Other Race Male	White Female	African American Female	Other Race Female	Unknown Race or Sex	Tota
Formal Action Codes								
Supervision by DCS	0	0	0	1	0	0	0	
Transferred to Adult Court	0	0	0	0	0	0	0	(
DMHMR Involuntary Commitment	0	0	0	0	0	0	0	(
DCS Commitment - Determinate	0	0	0	0	0	0	0	(
DCS Commitment - Custody	0	0	0	0	0	0	0	(
DCS Commitment - Suspended	0	0	0	0	0	0	0	
DCS Intensive Probation	0	0	0	0	0	0	0	
Other Intensive Probation	0	0	0	0	0	0	0	
DCS Probation	0	0	0	0	0	0	0	
Placed Under a Valid Court Order	0	0	0	0	0	0	0	
Transfer to Another Juvenile Court for Dispo	0	0	0	0	0	0	0	(
Parental Rights Terminated	0	0	0	0	0	0	0	(
Parental Rights Not Terminated	0	0	0	0	0	0	0	
Totals	0	0	0	1	0	0	0	
Special Proceedings								
Custody Changed	0	0	0	1	0	0	0	
Order of Reference to DCS	0	0	0	0	0	0	0	
Court Costs	0	0	0	0	0	0	0	(
Foster Care Terminated	0	0	0	0	0	0	0	
Foster Care Continued	0	0	0	0	0	0	0	(
Custody Unchanged	0	0	0	0	0	0	0	

Totals	0	0	0	1	0	0	0	1
Consent to Marry Denied	0	0	0	0	0	0	0	0
Consent to Marry Granted	0	0	0	0	0	0	0	0
Request for Medical Treatment Denied	0	0	0	0	0	0	0	0
Request for Medical Treatment Granted	0	0	0	0	0	0	0	0
Child Support Terminated	0	0	0	0	0	0	0	0
Child Support Denied	0	0	0	0	0	0	0	0
Child Support Amended	0	0	0	0	0	0	0	0
Child Support Granted	0	0	0	0	0	0	0	0
Paternity Not Determ/Child Not Legitimated	0	0	0	0	0	0	0	0
Paternity Determined / Child Legitimated	0	0	0	0	0	0	0	0
Voluntary Acknowledgement of Paternity	0	0	0	0	0	0	0	0
Visitation Unchanged	0	0	0	0	0	0	0	0
Visitation Changed	0	0	0	0	0	0	0	0
Custody Unchanged	0	0	0	0	0	0	0	0
Foster Care Continued	0	0	0	0	0	0	0	0
Foster Care Terminated	0	0	0	0	0	0	0	0
Court Costs	0	0	0	0	0	0	0	0
Order of Reference to DCS	0	0	0	0	0	0	0	0
Custody Changed	0	0	0	1	0	0	0	1

Other Outcome Codes

Other		0	0	0	0	0	0	0	0
	Totals	0	0	0	0	0	0	0	0
	Dutcome Totals	356	2	0	154	0	0	0	512

Breakdown of Referrals by Court Personnel Executing the Action in CY 2008



	Referrals	% of Referrals
Judge	169	100.00%
Referee	0	0.00%
YSO	0	0.00%
Other	0	0.00%
Total	169	100.00%