

2008

State of Tennessee

Annual Juvenile Court Statistical Report

Sumner County Breakdown

TABLE OF CONTENTS

Report Numbers Listed Below are shown at the Bottom of each Report, followed by the Report Page Number

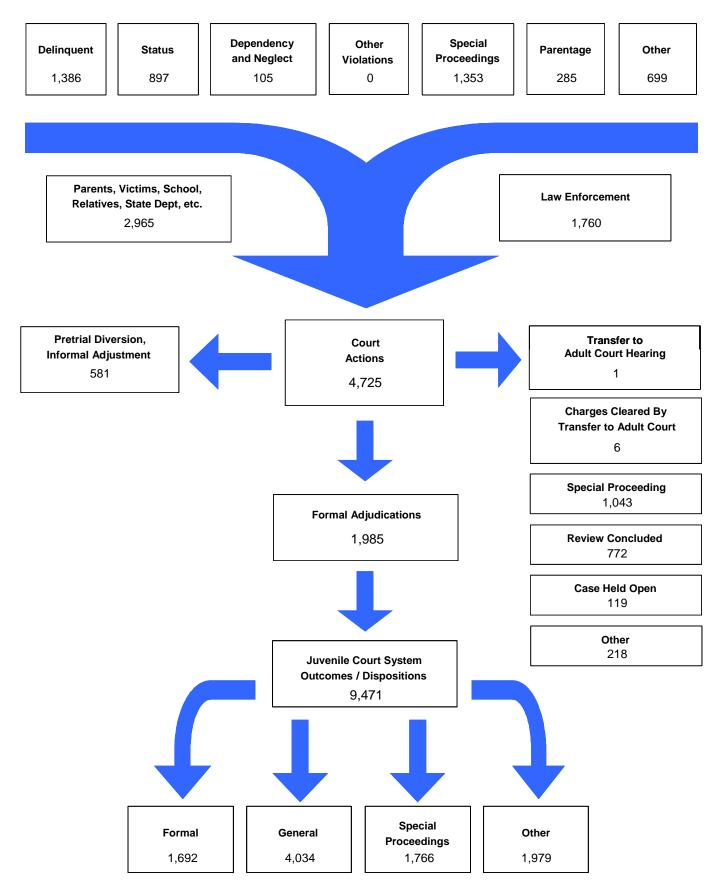
	Number
Juvenile Court Referral Process	
Chart – The Juvenile Court Referral Process	1
Chart – Delinquent, Dependent/Neglect/Abuse, and Status/Unruly Referrals	2
Chart – Referrals by Type of Offense	3
Chart – Referrals for Status/Unruly Offenses	4
Children and Referral Counts by Race and Sex	
Table – Children with Delinquent Referrals by Race and Sex	5
Table - Children with Status/Unruly Referrals by Race and Sex	5
Table – Children with Dependency/Neglect/Abuse Allegations by Race and Sex	5
Table – Referrals Delinquent Referrals by Race and Sex	6
Table – Referrals Status/Unruly Referrals by Race and Sex	6
Table – Referrals Dependency/Neglect/Abuse Allegations by Race and Sex	6
Table/Chart – Referrals by Age Group, Race and Sex	7
Table/Chart - Children Referred by Age, Race and Sex	8
Table/Chart - Children Referred by Race and Sex	9
Table/Chart – Children of Hispanic Origin by Race and Sex	10
Table – Referrals by Type of Offense, Age Group, Race and Sex	11
Living Arrangement of the Child at Time of Referral	
Table/Chart – Living Arrangement at Time of Referral by Race and Sex	12
School Status of Individual Children at Time of Referral to Juvenile Court	
Table – Last Grade Completed by Children by Race and Sex	13
Table – Children Enrolled in School	13
Table – Children Enrolled in Special Education	13
Referral Information by Race, Sex and Class of Referral/Offense	
Table/Chart – Class of Referrals by Race and Sex	14
Table - Referrals by Class and Type of Offense by Race and Sex	15
Referral Reasons by Type, Race and Sex	
Table – Referral Reasons by Type of Offense, Race and Sex	16
Table – Top 4 Referral Reasons by Sex and Race	17
Table – Top 4 Referral Reasons by Sex, Race and Type of Offense	18
Source of Referrals to the Juvenile Court	
Table – Source of Referrals by Race and Sex	19
Table – Six Most Frequent Referral Reasons by Source, Race and Sex	20
Table – Source of Referrals by Type of Offense, Race and Sex	21
Children Referred with Weapons Charges	
Table/Chart - Children Referred for Unlawful Carrying/Possession of a Weapon by Age, Race and Sex	22
Table/Chart – Children Referred for Carrying Weapons on School Property	23
ntake Actions at Referral	
Table/Chart – Intake Actions at Referral by Race and Sex	24
Table/Chart – Intake Actions of Referrals by Class of Offense, Race and Sex	25

TABLE OF CONTENTS

Report Numbers Listed Below are shown at the Bottom of each Report, followed by the Report Page Number

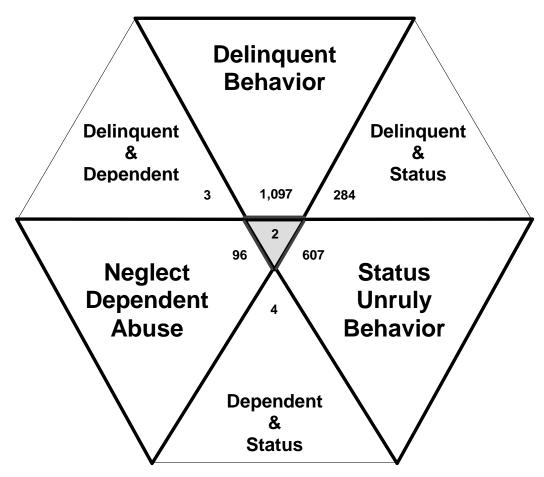
	Report Number
Detention Statistics at Referral	
Table – Detention Statistics at Referral by Individual Child by Race and Sex	26
Table – Detention Statistics at Referral by Individual Case	26
Table – Placement After Secure Detention Hearing by Individual Child by Race and Sex	27
Table – Placement After Secure Detention Hearing by Individual Case	27
Dispositional Procedures	
Table – Procedures used to Dispose or Adjust All Referrals	28
Table – Referrals Disposed by Formal Adjudicatory Proceedings	28
Table – Referrals Disposed by Other Actions	28
Formal and Informal Actions	
Table/Chart – Formal and Informal Actions by Race and Sex	29
Table – Formal and Informal Actions by Type of Offense, Race and Sex	30
Table – Formal and Informal Actions by Class of Referral, Race and Sex	31
Children Transferred to Adult Court	
Table/Chart - Children Transferred to Adult Court by Age, Race and Sex	32
Outcomes by Type of Disposition	
Table – Outcomes by Type of Disposition, Race and Sex	33
Juvenile Court Referrals Disposed County-Wide Based on Number of Referrals	
Table/Chart – Breakdown of Referrals by Court Personnel Executing the Action	34

The Juvenile Court Referral Process for CY 2008



Delinquent, Dependent/Neglect/Abuse, and Status/Unruly Referrals for CY 2008

Total = 2,093



The remaining referrals are for: Custody, Visitation, Paternity/Legitimation, Child Support, Special Procedures and Other Referrals

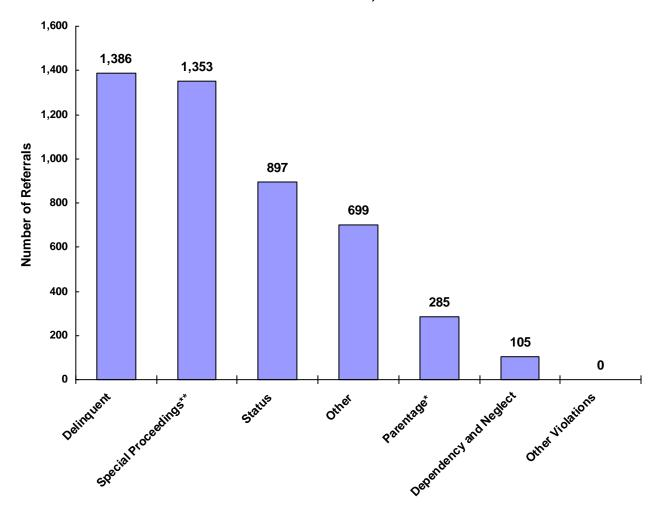
Each child may be counted in more than one category

Total number of individual children for ALL referrals disposed by juvenile courts during CY 2008 equals 2,385

Children can have referrals in multiple categories. The drawing above shows that in the year 2008 there were 1,097 referrals to Sumner County Juvenile Court for children with only delinquent offenses, 607 for those with only status/unruly behavior, and 96 for children with neglect, dependent or abuse referrals during the calendar year. There were 284 referrals for children that had a delinquent AND a status/unruly referral. There were 3 referrals for children with both delinquent behavior AND a neglect, dependent or abuse allegation. There were 4 referrals for children that had both a status/unruly referral AND a neglect, dependent or abuse allegation. Also, there were 2 referrals for children that had a delinquent referral, a status/unruly referral AND a neglect, dependent or abuse allegation.

Referrals by Type of Offense in CY 2008





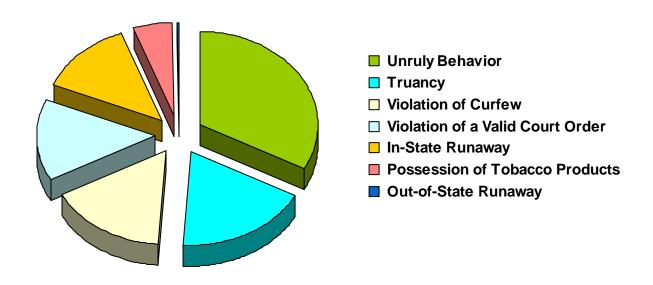
^{*} Parentage includes: Custody, Visitation, Paternity/Legitimation and Child Support

Information from the Juvenile Court represents a total of 2,385 children and 4,094 cases that were reported to the TCJFCJ.

A Status offense is an offense committed by a child that if committed by an adult, would not be considered an offense or unlawful act. An example of this is smoking when not legally an adult.

^{**}Special Proceedings include: Judicial Review, Administrative Review, Foster Care Review, Request for Medical Treatment and Consent to Marry

Referrals for Status/Unruly Offenses in CY 2008 Total Status/Unruly Referrals = 897



Referral Reason	Count	Percent
Unruly Behavior	295	32.89%
Truancy	163	18.17%
Violation of Curfew	144	16.05%
Violation of a Valid Court Order	128	14.27%
In-State Runaway	117	13.04%
Possession of Tobacco Products	47	5.24%
Out-of-State Runaway	3	0.33%
Total	897	

Children* with Delinquent Referrals by Race and Sex for CY 2008

	White	African American	Native American	Asian	Mixed Race	Unknown Race	Total
Male	488	85	1	6	18	11	609
Female	216	44	0	1	3	2	266
Unknown Sex	0	0	0	0	0	0	
Totals	704	129	1	7	21	13	875

Children* with Status/Unruly Referrals by Race and Sex for CY 2008

	White	African American	Native American	Asian	Mixed Race	Unknown Race	Total
Male	336	57	1	1	7	7	409
Female	192	44	0	2	5	6	249
Unknown Sex	0	0	0	0	0	0	
Totals	528	101	1	3	12	13	658

Children* with Dependency/Neglect/Abuse Allegations by Race and Sex for CY 2008

	White	African American	Native American	Asian	Mixed Race	Unknown Race	Total
Male	41	3	0	0	0	1	45
Female	35	4	0	0	6	0	45
Unknown Sex	2	0	0	0	0	0	2
Totals	78	7	0	0	6	1	92

^{*} A child may be counted in more than one category

Delinquent Referrals by Race and Sex for CY 2008

	White	African American	Native American	Asian	Mixed Race	Unknown Race	Total
Male	817	121	4	10	36	16	1,004
Female	299	73	0	2	4	4	382
Unknown Sex	0	0	0	0	0	0	0
Totals	1,116	194	4	12	40	20	1,386

Status/Unruly Referrals by Race and Sex for CY 2008

	White	African American	Native American	Asian	Mixed Race	Unknown Race	Total
Male	454	75	3	1	13	7	553
Female	254	70	0	2	8	10	344
Unknown Sex	0	0	0	0	0	0	0
Totals	708	145	3	3	21	17	897

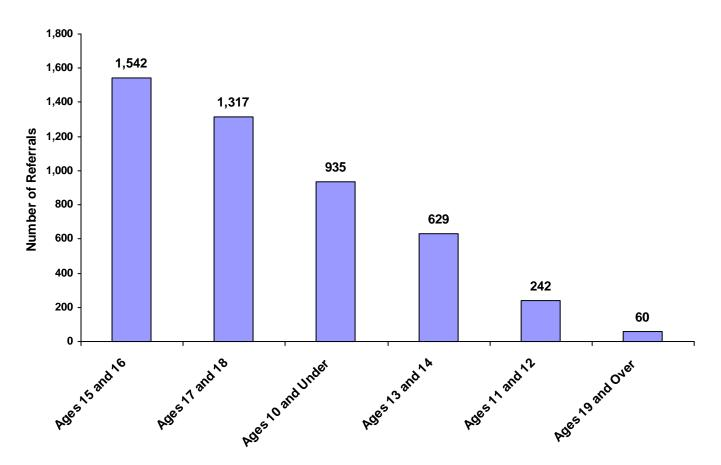
Dependency/Neglect/Abuse Allegations by Race and Sex for CY 2008

	White	African American	Native American	Asian	Mixed Race	Unknown Race	Total
	Wille	Ailleileall	Aillelicali	ASIAII	Nace	Nace	TOLAI
Male	45	3	0	0	0	1	49
Female	42	4	0	0	7	1	54
Unknown Sex	2	0	0	0	0	0	2
Totals	89	7	0	0	7	2	105

Referrals by Age Group, Race and Sex for CY 2008

	White Male	African American Male	Other Race Male	White Female	African American Female	Other Race Female	Unknown Race or Sex	Total	% of Total Referrals
Birth through Age 10	424	38	21	356	35	38	23	935	19.79%
Ages 11 and 12	121	17	0	87	9	4	4	242	5.12%
Ages 13 and 14	293	51	32	215	22	1	15	629	13.31%
Ages 15 and 16	850	124	30	397	96	11	34	1,542	32.63%
Ages 17 and 18	756	118	23	301	83	16	20	1,317	27.87%
Ages 19 and Over	32	15	1	8	1	0	3	60	1.27%
All Age Group Totals	2,476	363	107	1,364	246	70	99	4,725	

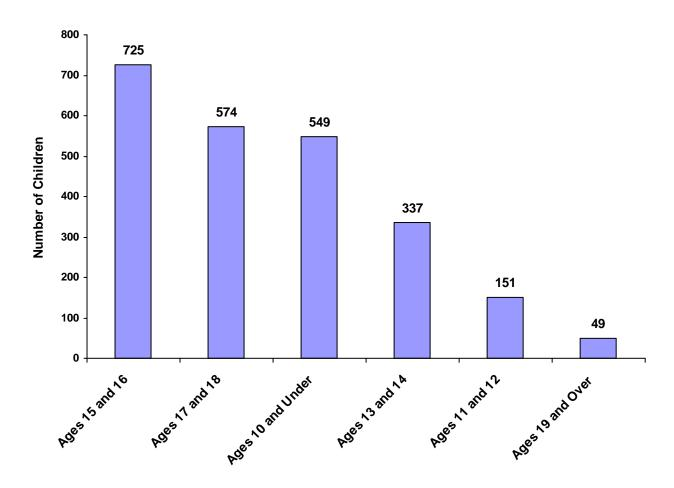
Total Referrals by Age Group



Children Referred by Age Group, Race and Sex for CY 2008

	White Male	African American Male	Other Race Male	White Female	African American Female	Other Race Female	Unknown Race or Sex	Total	% of All Children Referred
Ages 10 and Under	242	25	16	200	23	26	17	549	23.02%
Ages 11 through 12	74	13	0	51	6	3	4	151	6.33%
Ages 13 through 14	157	33	9	119	11	1	7	337	14.13%
Ages 15 through 16	381	60	11	203	44	8	18	725	30.40%
Ages 17 through 18	321	57	10	142	34	3	7	574	24.07%
Ages 19 and Over	26	11	1	8	0	0	3	49	2.05%
Total	1,201	199	47	723	118	41	56	2,385	

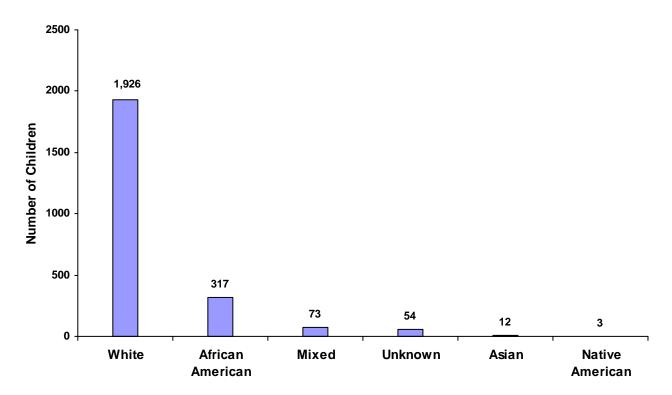
Total Children by Age Group



Children Referred by Race and Sex for CY 2008

Race		Male	Female	Unknown	Total
White		1,201	723	2	1,926
African American		199	118	0	317
Native American		2	1	0	3
Asian		7	5	0	12
Mixed		38	35	0	73
Unknown		34	15	5	54
	Total	1,481	897	7	2,385

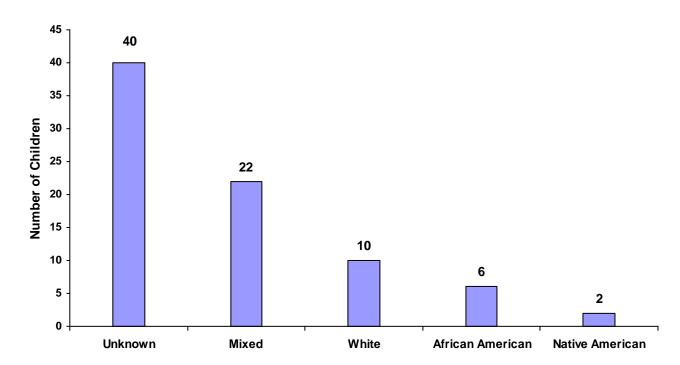
Total Children by Race



Children of Hispanic Origin by Race and Sex for CY 2008

Race	Male	Female	Unknown	Total
White	5	5	0	10
African American	3	3	0	6
Native American	1	1	0	2
Asian	0	0	0	0
Mixed	11	11	0	22
Unknown	31	9	0	40
Total	51	29	0	80

Total Children of Hispanic Origin by Race



Referrals by Type of Offense, Age Group, Race and Sex for CY 2008

		White Male	African American Male	Other Race Male	White Female	African American Female	Other Race Female	Unknown Race or Sex	Tota
Delinquent									
Ages 10 and Under		26	5	2	7	2	0	0	42
Ages 11 through 12		40	8	0	13	0	0	2	63
Ages 13 through 14		126	24	20	52	8	0	4	234
Ages 15 through 16		343	44	14	146	38	3	9	597
Ages 17 through 18		282	38	14	81	24	3	5	447
Ages 19 and Over		0	2	0	0	1	0	0	
	Total	817	121	50	299	73	6	20	1,38
Status									
Ages 10 and Under		40	4	1	37	2	4	2	90
Ages 11 through 12		27	3	0	13	5	0	1	49
Ages 13 through 14		62	12	10	55	7	0	4	15
Ages 15 through 16		200	31	4	81	31	3	8	35
Ages 17 through 18		125	25	2	68	25	3	2	25
Ages 19 and Over		0	0	0	0	0	0	0	
	Total	454	75	17	254	70	10	17	897
Dependency and Negle	ect								
Ages 10 and Under		37	3	0	32	3	4	3	8
Ages 11 through 12		1	0	0	3	1	2	0	
Ages 13 through 14		0	0	0	4	0	0	1	;
Ages 15 through 16		4	0	0	1	0	0	0	
Ages 17 through 18		3	0	0	2	0	1	0	(
Ages 19 and Over		0	0	0	0	0	0	0	
	Total	45	3	0	42	4	7	4	10
Other Violations									
Ages 10 and Under		0	0	0	0	0	0	0	
Ages 11 through 12		0	0	0	0	0	0	0	(
Ages 13 through 14		0	0	0	0	0	0	0	(
Ages 15 through 16		0	0	0	0	0	0	0	
Ages 17 through 18		0	0	0	0	0	0	0	
Ages 19 and Over		0	0	0	0	0	0	0	(
	Total	0	0	0	0	0	0	0	

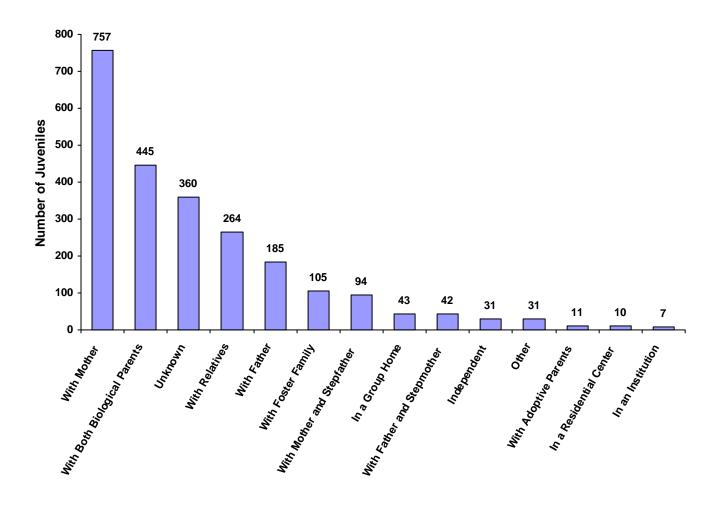
Referrals by Type of Offense, Age Group, Race and Sex for CY 2008

		White Male	African American Male	Other Race Male	White Female	African American Female	Other Race Female	Unknown Race or Sex	Tota
Special Proceeding	s								
Ages 10 and Under		217	19	8	176	16	17	10	463
Ages 11 through 12		38	5	0	39	1	0	1	84
Ages 13 through 14		78	14	2	75	7	0	3	179
Ages 15 through 16		234	38	10	137	21	1	11	452
Ages 17 through 18		256	46	6	107	26	8	7	456
Ages 19 and Over		1	2	0	0	0	0	1	4
	Total	824	124	26	534	71	26	33	1,638
Other									
Ages 10 and Under		104	7	10	104	12	13	8	258
Ages 11 through 12		15	1	0	19	2	2	0	39
Ages 13 through 14		27	1	0	29	0	1	3	61
Ages 15 through 16		69	11	2	32	6	4	6	130
Ages 17 through 18		90	9	1	43	8	1	6	158
Ages 19 and Over		31	11	1	8	0	0	2	53
	Total	336	40	14	235	28	21	25	699
	Grand Total	2,476	363	107	1,364	246	70	99	4,725

Living Arrangement of Juveniles by Race and Sex for CY 2008

	White	African American	Other Race	White	African American	Other Race	Unknown Race or	Total	% of All Children
	Male	Male	Male	Female	Female	Female	Sex		Referred
With Both Biological Parents	264	19	3	144	5	3	7	445	18.66%
With Father and Stepmother	28	2	0	12	0	0	0	42	1.76%
With Mother and Stepfather	54	5	2	24	4	2	3	94	3.94%
With Mother	348	77	21	225	57	12	17	757	31.74%
With Father	104	6	6	60	3	3	3	185	7.76%
With Relatives	118	28	6	90	12	4	6	264	11.07%
With Adoptive Parents	4	1	0	5	1	0	0	11	0.46%
With Foster Family	45	12	2	35	2	6	3	105	4.40%
In a Group Home	13	4	0	12	14	0	0	43	1.80%
In a Residential Center	6	1	2	1	0	0	0	10	0.42%
In an Institution	4	3	0	0	0	0	0	7	0.29%
Independent	19	6	0	6	0	0	0	31	1.30%
Unknown	184	34	5	95	17	8	17	360	15.09%
Other	10	1	0	14	3	3	0	31	1.30%
Totals	1,201	199	47	723	118	41	56	2,385	

Living Arrangement of Juveniles



Last Grade Completed by Children by Race and Sex for CY 2008

	White Male	African American Male	Other Race Male	White Female	African American Female	Other Race Female	Unknown Race or Sex	Total	% of All Children Referred
Too Young for School	98	9	5	69	9	12	4	206	8.64%
Preschool	2	0	0	11	1	2	0	16	0.67%
Kindergarten	24	2	2	18	1	4	2	53	2.22%
1st Grade	19	1	1	15	1	2	1	40	1.68%
2nd Grade	18	0	1	16	3	0	1	39	1.64%
3rd Grade	12	2	0	11	0	0	0	25	1.05%
4th Grade	12	3	1	12	2	1	1	32	1.34%
5th Grade	27	7	1	16	3	0	2	56	2.35%
6th Grade	46	10	0	29	2	0	0	87	3.65%
7th Grade	51	12	3	39	5	0	3	113	4.74%
8th Grade	115	20	3	69	13	0	2	222	9.31%
9th Grade	150	36	6	67	20	0	3	282	11.82%
10th Grade	140	17	5	84	13	5	1	265	11.11%
11th Grade	97	11	1	50	14	1	1	175	7.34%
12th Grade	2	0	0	3	0	0	0	5	0.21%
Non-Graded Special Ed	0	0	0	0	0	0	0	0	0.00%
GED	16	2	2	5	1	0	0	26	1.09%
Graduated	20	3	1	5	0	0	1	30	1.26%
Never Attended School	2	0	1	2	1	0	0	6	0.25%
Unknown	348	64	14	202	29	14	34	705	29.56%
Other	2	0	0	0	0	0	0	2	0.08%
Totals	1,201	199	47	723	118	41	56	2,385	

Children Enrolled in School

	Children	% of All Children
Enrolled	1,621	67.97%
Not Enrolled	356	14.93%
Unknown	408	17.11%

2,385

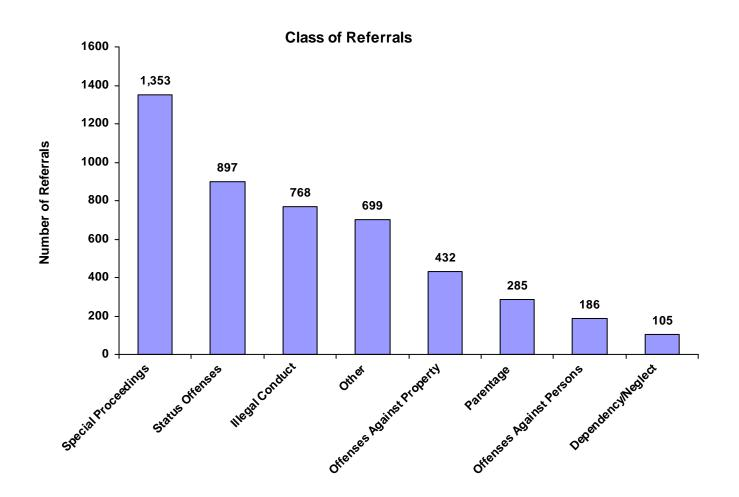
Children Enrolled in Special Education

	Children	% of All Children
Enrolled	218	9.14%
Not Enrolled	1,357	56.90%
Unknown	810	33.96%

2,385

Class of Referrals by Race and Sex for CY 2008

	White Male	African American Male	Other Race Male	White Female	African American Female	Other Race Female	Unknown Race or Sex	Total	% of Total Referrals
Offenses Against Persons	100	22	5	40	14	0	5	186	3.94%
Offenses Against Property	241	42	21	87	36	2	3	432	9.14%
Illegal Conduct	476	57	24	172	23	4	12	768	16.25%
Status Offenses	454	75	17	254	70	10	17	897	18.98%
Dependency/Neglect	45	3	0	42	4	7	4	105	2.22%
Other Violation Proceedings	0	0	0	0	0	0	0	0	0.00%
Parentage	123	13	5	119	10	9	6	285	6.03%
Special Proceedings	701	111	21	415	61	17	27	1,353	28.63%
Other	336	40	14	235	28	21	25	699	14.79%
Totals	2,476	363	107	1,364	246	70	99	4,725	



Referrals by Class and Type Of Offense by Race and Sex for CY 2008

	White Male	African American Male	Other Race Male	White Female	African American Female	Other Race Female	Unknown Race or Sex	Total
Offenses Against Persons								
Assault	63	12	4	36	12	0	3	130
Aggravated Assault	12	5	1	3	2	0	0	23
Other Sexual Offenses	7	3	0	0	0	0	1	11
Rape of a Child	7	0	0	0	0	0	0	7
Reckless Endangerment	4	2	0	0	0	0	0	6
Aggravated Sexual Battery	4	0	0	1	0	0	0	5
Robbery	2	0	0	0	0	0	0	2
Aggravated Robbery	1	0	0	0	0	0	0	1
Rape	0	0	0	0	0	0	1	1
Criminal Homicide	0	0	0	0	0	0	0	0
1st Degree Murder	0	0	0	0	0	0	0	0
2nd Degree Murder	0	0	0	0	0	0	0	0
Aggravated Rape	0	0	0	0	0	0	0	0
Aggravated Vehicular Homicide	0	0	0	0	0	0	0	0
Esp. Aggravated Robbery	0	0	0	0	0	0	0	0
Esp. Aggravated Kidnapping	0	0	0	0	0	0	0	0
Aggravated Kidnapping	0	0	0	0	0	0	0	0
Aggravated Child Abuse / Neglect	0	0	0	0	0	0	0	0
Voluntary Manslaughter	0	0	0	0	0	0	0	0
Vehicular Homicide	0	0	0	0	0	0	0	0
Sexual Abuse of a Child	0	0	0	0	0	0	0	0
Criminally Negligent Homicide	0	0	0	0	0	0	0	0
Attempted Crime Against a Person	0	0	0	0	0	0	0	0
Totals	100	22	5	40	14	0	5	186
Offenses Against Property								
Theft of Property	96	24	7	57	30	1	2	217
Vandalism	76	7	10	21	3	0	1	118
Burglary	44	6	2	2	2	0	0	56
Aggravated Burglary	12	3	1	2	0	0	0	18
Unauthorized Use of a Vehicle	8	2	1	1	1	1	0	14
Cruelty to Animals	3	0	0	0	0	0	0	3
Forgery	0	0	0	2	0	0	0	2
Illegal Poss/Use of Credit/Debit Cards	0	0	0	2	0	0	0	2
Aggravated Arson	1	0	0	0	0	0	0	1
Arson	1	0	0	0	0	0	0	1
Worthless Checks	0	0	0	0	0	0	0	0
Totals	241	42	21	87	36	2	3	432

Referrals by Class and Type Of Offense by Race and Sex for CY 2008

	White Male	African American Male	Other Race Male	White Female	African American Female	Other Race Female	Unknown Race or Sex	Total
Illegal Conduct								
Possession of Controlled Substances	100	3	4	33	3	0	1	144
Possession/Consumption of Alcohol	69	4	5	38	0	1	2	119
Violation of Probation	64	5	2	30	10	1	2	114
Other Drug Offenses	68	1	3	14	1	0	0	87
Traffic	35	5	2	9	2	1	1	55
Criminal Trespass	34	7	3	7	0	0	1	52
Disorderly Conduct	22	6	2	12	4	0	0	46
Failure to Appear	15	7	0	4	0	1	4	31
Resist Stop/Frisk/Halt/Arrest/Search	17	4	0	3	1	0	0	25
Public Intoxication	15	1	1	4	0	0	0	21
Harassment	7	3	1	5	2	0	1	19
Filing a False Police Report	2	3	0	6	0	0	0	11
Unlawful Carrying / Poss of a Weapon	8	1	0	1	0	0	0	10
Evading Arrest	8	1	0	0	0	0	0	9
Criminal Impersonation	2	2	1	1	0	0	0	6
Carrying Weapons on School Property	3	2	0	0	0	0	0	5
Driving Under Influence (DUI)	5	0	0	0	0	0	0	5
Sale of Controlled Substances	1	1	0	2	0	0	0	4
Escape	1	0	0	2	0	0	0	3
Violation of Aftercare	0	1	0	1	0	0	0	2
Criminal Attempt	0	0	0	0	0	0	0	0
Aggravated Criminal Trespass	0	0	0	0	0	0	0	0
Gambling	0	0	0	0	0	0	0	0
Local Ordinances	0	0	0	0	0	0	0	0
Violation of Wildlife Regulations	0	0	0	0	0	0	0	0
Contempt of Court	0	0	0	0	0	0	0	0
Totals	476	57	24	172	23	4	12	768
Status Offenses						_		
Unruly Behavior	130	31	3	86	34	5	6	295
Truancy	81	8	4	57	6	4	3	163
Violation of Curfew	85	14	5	31	6	0	3	144
Violation of a Valid Court Order	73	9	2	36	7	0	1	128
In-State Runaway	47	12	1	36	17	1	3	117
Possession of Tobacco Products	36	0	2	8	0	0	1	47
Out-of-State Runaway	2	1	0	0	0	0	0	3
Totals	454	75	17	254	70	10	17	897
<u>Dependency/Neglect</u>								
Dependency / Neglect	41	3	0	35	4	6	3	92
Termination of Parental Rights	4	0	0	7	0	1	1	13
Sexually Abused Child	0	0	0	0	0	0	0	0
Physically Abused Child	0	0	0	0	0	0	0	0
Totals	45	3	0	42	4	7	4	105

Referrals by Class and Type Of Offense by Race and Sex for CY 2008

	White Male	African American Male	Other Race Male	White Female	African American Female	Other Race Female	Unknown Race or Sex	Total
Other Violation Proceedings								
Violation of Pretrial Diversion	0	0	0	0	0	0	0	0
Violation of Informal Adjustment	0	0	0	0	0	0	0	0
Totals	0	0	0	0	0	0	0	0
<u>Parentage</u>								
Custody	88	9	3	87	7	9	6	209
Visitation	35	4	2	32	3	0	0	76
Paternity / Legitimation	0	0	0	0	0	0	0	0
Child Support	0	0	0	0	0	0	0	0
Totals	123	13	5	119	10	9	6	285
Special Proceedings								
Judicial Review	524	84	14	305	48	6	17	998
Foster Care Review	177	27	7	110	13	11	10	355
Administrative Review	0	0	0	0	0	0	0	C
Request for Medical Treatment	0	0	0	0	0	0	0	0
Consent to Marry	0	0	0	0	0	0	0	0
Totals	701	111	21	415	61	17	27	1,353
<u>Other</u>								
Other	336	40	14	235	28	21	25	699
Totals	336	40	14	235	28	21	25	699
All Referral Totals	2,476	363	107	1,364	246	70	99	4,725

Referral Reasons by Type of Offense, Race and Sex for CY 2008

	White Male	African American Male	Other Race Male	White Female	African American Female	Other Race Female	Unknown Race or Sex	Tota
<u>Delinquent</u>								
Theft of Property	96	24	7	57	30	1	2	217
Possession of Controlled Substances	100	3	4	33	3	0	1	144
Assault	63	12	4	36	12	0	3	130
Possession/Consumption of Alcohol	69	4	5	38	0	1	2	119
Vandalism	76	7	10	21	3	0	1	118
Violation of Probation	64	5	2	30	10	1	2	11
Other Drug Offenses	68	1	3	14	1	0	0	8
Burglary	44	6	2	2	2	0	0	5
Traffic	35	5	2	9	2	1	1	5
Criminal Trespass	34	7	3	7	0	0	1	5
Disorderly Conduct	22	6	2	12	4	0	0	4
Failure to Appear	15	7	0	4	0	1	4	3
Resist Stop/Frisk/Halt/Arrest/Search	17	4	0	3	1	0	0	2
Aggravated Assault	12	5	1	3	2	0	0	2
Public Intoxication	15	1	1	4	0	0	0	2
Harassment	7	3	1	5	2	0	1	1
Aggravated Burglary	12	3	1	2	0	0	0	1
Jnauthorized Use of a Vehicle	8	2	1	1	1	1	0	1
Other Sexual Offenses	7	3	0	0	0	0	1	1
Filing a False Police Report	2	3	0	6	0	0	0	1
Unlawful Carrying / Poss of a Weapon	8	1	0	1	0	0	0	1
Evading Arrest	8	1	0	0	0	0	0	
Rape of a Child	7	0	0	0	0	0	0	
Reckless Endangerment	4	2	0	0	0	0	0	
Criminal Impersonation	2	2	1	1		0		
Aggravated Sexual Battery			0	-	0	_	0	
	4	0		1	0	0	0	
Carrying Weapons on School Property Driving Under Influence (DUI)	3	2	0	0	0	0	0	
Sale of Controlled Substances	5	0	0	0	0	0	0	
	1	1	0	2	0	0	0	
Cruelty to Animals	3	0	0	0	0	0	0	
Escape	1	0	0	2	0	0	0	
Robbery	2	0	0	0	0	0	0	
Forgery	0	0	0	2	0	0	0	
llegal Poss/Use of Credit/Debit Cards	0	0	0	2	0	0	0	
Violation of Aftercare	0	1	0	1	0	0	0	
Aggravated Robbery	1	0	0	0	0	0	0	
Rape	0	0	0	0	0	0	1	
Aggravated Arson	1	0	0	0	0	0	0	
Arson	1	0	0	0	0	0	0	
Criminal Homicide	0	0	0	0	0	0	0	
1st Degree Murder	0	0	0	0	0	0	0	
2nd Degree Murder	0	0	0	0	0	0	0	
Aggravated Rape	0	0	0	0	0	0	0	
Aggravated Vehicular Homicide	0	0	0	0	0	0	0	
Esp. Aggravated Robbery	0	0	0	0	0	0	0	
Esp. Aggravated Kidnapping	0	0	0	0	0	0	0	
Aggravated Kidnapping	0	0	0	0	0	0	0	
Aggravated Child Abuse / Neglect	0	0	0	0	0	0	0	
Voluntary Manslaughter	0	0	0	0	0	0	0	
Vehicular Homicide	0	0	0	0	0	0	0	
Sexual Abuse of a Child	0	0	0	0	0	0	0	
Criminally Negligent Homicide	0	0	0	0	0	0	0	

Referral Reasons by Type of Offense, Race and Sex for CY 2008

Definquent			White Male	African American Male	Other Race Male	White Female	African American Female	Other Race Female	Unknown Race or Sex	Tota
Attempted Crime Against a Person 0 0 0 0 0 0 0 0 0 0 0 0 0 0 0 0 0 0 0	Delinguent									
Worthless Checks	<u> </u>	on	0	0	0	0	0	0	0	(
Criminal Attempt										(
Aggravated Criminal Trespass 0			-	-		-	-	-	-	
Cambling										
Local Ordinances			-	-	_	_	-	-	-	
Violation of Wildlife Regulations 0										
Totals			-	-	_	_	-	_	-	
Status										
Unruly Behavior 130 31 3 86 34 5 6 Truancy 81 8 4 57 6 4 3 Violation of Curfew 85 14 5 31 6 0 3 Violation of Curfew 85 14 5 31 6 0 3 Violation of a Valid Court Order 73 9 2 36 7 0 1 In-State Runaway 47 12 1 36 17 1 3 Out-of-State Runaway 2 1 0 0 0 0 0 0 0 Out-of-State Runaway 2 1 0 0 0 0 0 0 0 Out-of-State Runaway 2 1 0 0 0 0 0 0 0 Out-of-State Runaway 2 1 0 0 0 0 0 0 0 0 Out-of-State Runaway 2 1 0 0 0 0 0 0 0 0 Out-of-State Runaway 3 0 0 35 4 6 3 Out-of-State Runaway 45 75 17 254 70 10 17 Dependency and Neglect Dependency And Neglect 41 3 0 0 35 4 6 3 Out-of-State Runaway 45 4 75 17 254 70 10 17 Dependency and Neglect 41 3 0 0 35 4 6 3 3 Out-of-State Runaway 45 4 7 0 0 0 0 0 0 0 0 0 0 0 0 0 0 0 0 0 0		Totals								1,38
Truancy 81 8 8 4 57 6 4 3 Violation of Curfiew 85 14 5 31 6 0 3 Violation of a Valid Court Order 73 9 2 36 7 0 1 In-State Runaway 47 12 1 36 17 1 3 Possession of Tobacco Products 36 0 2 8 0 0 1 Dut-of-State Runaway 2 1 1 0 0 0 0 0 0 Totals 454 75 17 254 70 10 17 Dependency and Neglect Dependency / Neglect 41 3 0 35 4 6 3 Termination of Parential Rights 4 0 0 7 7 0 1 1 1 Sexually Abused Child 0 0 0 0 0 0 0 0 Physically Abused Child 0 0 0 0 0 0 0 0 0 Physically Abused Child 0 0 0 0 0 0 0 0 0 Totals 45 3 0 42 4 7 4 Determination of Parential Rights 4 0 0 0 0 0 0 0 0 0 0 Physically Abused Child 0 0 0 0 0 0 0 0 0 0 0 Totals 45 3 0 42 4 7 4 Determination of Parential Rights 4 0 0 0 0 0 0 0 0 0 0 0 0 0 0 0 0 0 0	<u>Status</u>									
Violation of Curfew 85	Unruly Behavior		130	31	3	86	34	5	6	29
Violation of a Valid Court Order 73 9 2 36 7 0 1 In-State Runaway 47 12 1 36 17 1 3 Possession of Tobacco Products 36 0 2 8 0 0 1 Out-of-State Runaway 2 1 0 0 0 0 0 Totals 454 75 17 254 70 10 17 Dependency And Neglect Dependency / Neglect 41 3 0 35 4 6 3 Termination of Parental Rights 4 0 0 7 0 1 1 Sexually Abused Child 0	-		81	8	4		6		3	16
An-State Runaway	Violation of Curfew		85	14	5	31	6	0	3	14
Possession of Tobacco Products 36 0 2 8 0 0 1 Out-of-State Runaway 2 1 0 0 0 0 0 0 0 0 Totals 454 75 17 254 70 10 17 Dependency And Neglect Dependency / Neglect 41 3 0 35 4 6 3 Termination of Parental Rights 4 0 0 7 0 1 1 1 Sexually Abused Child 0 0 0 0 0 0 0 0 0 0 0 0 0 0 0 0 0 0 0	Violation of a Valid Court Order		73	9	2	36	7	0	1	12
Out-of-State Runaway 2 1 0 0 0 0 Totals 454 75 17 254 70 10 17 Dependency And Neglect 41 3 0 35 4 6 3 Termination of Parental Rights 4 0 0 7 0 1 1 Sexually Abused Child 0	In-State Runaway		47		1		17	1	3	11
Totals	Possession of Tobacco Products		36	0	2	8	0	0	1	4
Dependency and Neglect 41 3 0 35 4 6 3	Out-of-State Runaway		2	1	0	0	0	0	0	
Dependency / Neglect		Totals	454	75	17	254	70	10	17	89
Termination of Parental Rights	Dependency and Neglect									
Sexually Abused Child 0 0 0 0 0 0 0 0 0	Dependency / Neglect		41	3	0	35	4	6	3	9
Physically Abused Child 0	Termination of Parental Rights		4	0	0	7	0	1	1	1
Totals 45 3 0 42 4 7 4 Other Violations Violation of Pretrial Diversion 0	Sexually Abused Child		0	0	0	0	0	0	0	
Other Violations Violation of Pretrial Diversion 0	Physically Abused Child		0	0	0	0	0	0	0	
Violation of Pretrial Diversion 0 <t< td=""><td></td><td>Totals</td><td>45</td><td>3</td><td>0</td><td>42</td><td>4</td><td>7</td><td>4</td><td>10</td></t<>		Totals	45	3	0	42	4	7	4	10
Violation of Informal Adjustment 0 <	Other Violations									
Totals 0 0 0 0 0 0 0 Special Proceedings Judicial Review 524 84 14 305 48 6 17 Foster Care Review 177 27 7 110 13 11 10 Custody 88 9 3 87 7 9 6 Visitation 35 4 2 32 3 0 0 Administrative Review 0 0 0 0 0 0 0 0 Paternity / Legitimation 0 <t< td=""><td>Violation of Pretrial Diversion</td><td></td><td>0</td><td>0</td><td>0</td><td>0</td><td>0</td><td>0</td><td>0</td><td></td></t<>	Violation of Pretrial Diversion		0	0	0	0	0	0	0	
Special Proceedings Sudicial Review S24 84 14 305 48 6 17	Violation of Informal Adjustment		0	0	0	0	0	0	0	
Judicial Review 524 84 14 305 48 6 17 Foster Care Review 177 27 7 110 13 11 10 Custody 88 9 3 87 7 9 6 Visitation 35 4 2 32 3 0 0 Administrative Review 0 0 0 0 0 0 0 0 Paternity / Legitimation 0 0 0 0 0 0 0 0 0 0 Child Support 0		Totals	0	0	0	0	0	0	0	
Foster Care Review 177 27 7 110 13 11 10 Custody 88 9 3 87 7 9 6 Visitation 35 4 2 32 3 0 0 Administrative Review 0 0 0 0 0 0 0 0 0 0 0 0 0 0 0 0 0 0 0	Special Proceedings									
Custody 88 9 3 87 7 9 6 Visitation 35 4 2 32 3 0 0 Administrative Review 0 0 0 0 0 0 0 0 Paternity / Legitimation 0 0 0 0 0 0 0 0 0 Child Support 0	Judicial Review		524	84	14	305	48	6	17	99
Visitation 35 4 2 32 3 0 0 Administrative Review 0 0 0 0 0 0 0 0 Paternity / Legitimation 0<							13		10	35
Visitation 35 4 2 32 3 0 0 Administrative Review 0				9			7	9	6	20
Paternity / Legitimation 0 0 0 0 0 0 0 0 0 0 0 0 0 0 0 0 0 0 0			35	4	2	32	3	0	0	7
Child Support 0 <			0	0	0	0	0	0	0	
Request for Medical Treatment 0						0	0			
Consent to Marry 0			0	0	0	0	0	0	0	
Totals 824 124 26 534 71 26 33 Other 336 40 14 235 28 21 25			0			0	0	0	0	
Other 336 40 14 235 28 21 25	Consent to Marry		0	0	0	0	0	0	0	
Other 336 40 14 235 28 21 25		Totals	824	124	26	534	71	26	33	1,63
Totals 336 40 14 235 28 21 25	Other		336	40	14	235	28	21	25	69
		Totals	336	40	14	235	28	21	25	69
All Referral Totals 2,476 363 107 1,364 246 70 99	All Referra	l Totals	2 476	363	107	1 364	246	70	gg	4,72

Top 4 Referral Reasons by Race and Sex for CY 2008

Sex	Race	Referral Reason	Total
Male			
	White	Judicial Review	524
		2. Other	336
		Foster Care Review	177
		4. Unruly Behavior	130
	African American	Judicial Review	84
		2. Other	40
		Unruly Behavior	31
		4. Foster Care Review	27
	Other Race	1. Other	14
		2. Judicial Review	14
		3. Vandalism	10
		Foster Care Review	7
Female			
	White	1. Judicial Review	305
		2. Other	235
		Foster Care Review	110
		4. Custody	87
	African American	Judicial Review	48
		2. Unruly Behavior	34
		Theft of Property	30
		4. Other	28
	Other Race	1. Other	21
		Foster Care Review	11
		3. Custody	9
		Judicial Review	6
Unknown			
	Unknown	1. Other	25
		2. Judicial Review	17
		3. Foster Care Review	10
		4. Custody	6

Top 4 Referral Reasons by Race and Sex and by Type of Offense for CY 2008

Sex	Race	Referral Type	Referral Reason	Tota
Male	White	Delinquent	Possession of Controlled Substances	10
		•	2. Theft of Property	9
			3. Vandalism	7
			4. Possession/Consumption of Alcohol	6
		Status	Unruly Behavior	13
			Violation of Curfew	8
			3. Truancy	8
			4. Violation of a Valid Court Order	7
		Dependency and Neglect	Dependency / Neglect	4
		z op omaomo, ama mogreta	Termination of Parental Rights	-
		Special Proceedings	1. Judicial Review	52
		opecial i roccedings	Foster Care Review	17
			3. Custody	8
			4. Visitation	3
		Other	1. Other	33
Male	African American	Delinquent	Theft of Property	2
			2. Assault	1
			Criminal Trespass	
			Failure to Appear	
		Status	Unruly Behavior	3
			Violation of Curfew	1
			In-State Runaway	1
			Violation of a Valid Court Order	
		Dependency and Neglect	 Dependency / Neglect 	
		Special Proceedings	Judicial Review	8
			Foster Care Review	2
			3. Custody	
			4. Visitation	
		Other	1. Other	4
/lale	Other Race	Delinquent	1. Vandalism	1
		1 1	2. Theft of Property	
			Possession/Consumption of Alcohol	
			Possession of Controlled Substances	
		Status	Violation of Curfew	
			2. Truancy	
			3. Unruly Behavior	
			Possession of Tobacco Products	
		Special Proceedings	Judicial Review	1
		opecial r loceedings	Foster Care Review	
			Custody Visitation	
		Other		4
		Other	1. Other	1

Top 4 Referral Reasons by Race and Sex and by Type of Offense for CY 2008

Sex	Race	Referral Type	Referral Reason	Tota
Female	White	Delinquent	Theft of Property	5
		1	Possession/Consumption of Alcohol	3
			3. Assault	3
			4. Possession of Controlled Substances	3
		Status	1. Unruly Behavior	8
			2. Truancy	5
			3. In-State Runaway	3
			Violation of a Valid Court Order	3
		Dependency and Neglect	Dependency / Neglect	3
		Depondency and Hogical	Termination of Parental Rights	_
		Special Proceedings	Judicial Review	30
		Special i roceedings	Foster Care Review	11
			3. Custody	8
			4. Visitation	3
		Other	1. Other	23
emale	African American	Delinquent	Theft of Property	3
			2. Assault	1
			Violation of Probation	1
			Disorderly Conduct	
		Status	 Unruly Behavior 	3
			In-State Runaway	1
			Violation of a Valid Court Order	
			4. Truancy	
		Dependency and Neglect	Dependency / Neglect	
		Special Proceedings	Judicial Review	4
			2. Foster Care Review	1
			3. Custody	
			4. Visitation	
		Other	1. Other	2
emale	Other Race	Delinquent	Failure to Appear	
omaio	Othor reado	Bomiquoni	Possession/Consumption of Alcohol	
			3. Theft of Property	
			4. Traffic	
		Status	Unruly Behavior	
		Olalus	Truancy	
			3. In-State Runaway	
		Dependency and Mariant	,	
		Dependency and Neglect	Dependency / Neglect Termination of Parantal Rights	
		Consid Describers	Termination of Parental Rights Sector Core Positions	
		Special Proceedings	Foster Care Review Outstart:	1
			2. Custody	
			3. Judicial Review	_
		Other	1. Other	2

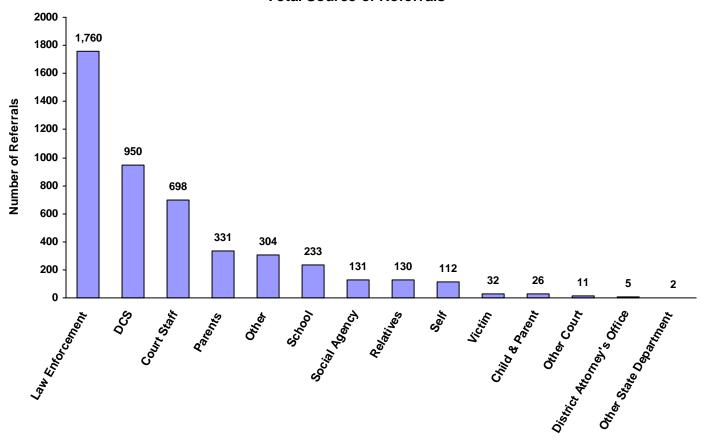
Top 4 Referral Reasons by Race and Sex and by Type of Offense for CY 2008

Sex	Race	Referral Type	Referral Reason	Total
Unknow	n Unknown	Delinquent	Failure to Appear	4
			2. Assault	3
			3. Theft of Property	2
			4. Violation of Probation	2
		Status	1. Unruly Behavior	6
			2. Violation of Curfew	3
			3. Truancy	3
			4. In-State Runaway	3
		Dependency and Neglect	Dependency / Neglect	3
			2. Termination of Parental Rights	1
		Special Proceedings	Judicial Review	17
			2. Foster Care Review	10
			3. Custody	6
		Other	1. Other	25

Source of Referrals by Race and Sex for CY 2008

White Male	African American Male	Other Race Male	White Female	African American Female	Other Race Female	Unknown Race or Sex	Total	% of Total Referrals
1,047	153	55	399	69	10	27	1,760	37.25%
153	16	10	109	28	7	8	331	7.01%
59	11	0	47	8	3	2	130	2.75%
69	12	2	25	2	0	2	112	2.37%
116	9	5	86	7	6	4	233	4.93%
0	0	0	0	0	0	0	0	0.00%
499	83	16	261	38	29	24	950	20.11%
1	0	0	0	0	0	1	2	0.04%
3	2	0	0	0	0	0	5	0.11%
335	45	6	253	39	4	16	698	14.77%
47	4	6	49	14	7	4	131	2.77%
6	0	0	4	1	0	0	11	0.23%
11	1	1	16	1	0	2	32	0.68%
13	3	2	4	4	0	0	26	0.55%
0	0	0	0	0	0	0	0	0.00%
0	0	0	0	0	0	0	0	0.00%
117	24	4	111	35	4	9	304	6.43%
2,476	363	107	1.364	246	70	99	4.725	
	Male 1,047 153 59 69 116 0 499 1 3 335 47 6 11 13 0 0 117	White Male American Male 1,047 153 153 16 59 11 69 12 116 9 0 0 499 83 1 0 3 2 335 45 47 4 6 0 11 1 13 3 0 0 0 0 117 24	White Male American Male Race Male 1,047 153 55 153 16 10 59 11 0 69 12 2 116 9 5 0 0 0 499 83 16 1 0 0 3 2 0 335 45 6 47 4 6 6 0 0 11 1 1 13 3 2 0 0 0 0 0 0 117 24 4	White Male American Male Race Male White Female 1,047 153 55 399 153 16 10 109 59 11 0 47 69 12 2 25 116 9 5 86 0 0 0 0 499 83 16 261 1 0 0 0 3 2 0 0 335 45 6 253 47 4 6 49 6 0 0 4 11 1 1 16 13 3 2 4 0 0 0 0 0 0 0 0 117 24 4 111	White Male American Male Race Male White Female American Female 1,047 153 55 399 69 153 16 10 109 28 59 11 0 47 8 69 12 2 25 2 116 9 5 86 7 0 0 0 0 0 499 83 16 261 38 1 0 0 0 0 3 2 0 0 0 335 45 6 253 39 47 4 6 49 14 6 0 0 4 1 11 1 16 1 13 3 2 4 4 0 0 0 0 0 0 0 0 0 0 0 <td>White Male American Male Race Male White Female American Female Race Female 1,047 153 55 399 69 10 153 16 10 109 28 7 59 11 0 47 8 3 69 12 2 25 2 0 116 9 5 86 7 6 0 0 0 0 0 0 499 83 16 261 38 29 1 0 0 0 0 0 335 45 6 253 39 4 47 4 6 49 14 7 6 0 0 4 1 0 11 1 1 16 1 0 13 3 2 4 4 0 0 0 0</td> <td>White Male American Male Race Male White Female American Female Race Female Race Female Race or Sex 1,047 153 55 399 69 10 27 153 16 10 109 28 7 8 59 11 0 47 8 3 2 69 12 2 25 2 0 2 116 9 5 86 7 6 4 0 0 0 0 0 0 499 83 16 261 38 29 24 1 0 0 0 0 0 0 335 45 6 253 39 4 16 47 4 6 49 14 7 4 6 0 0 4 1 0 0 11 1 1 16</td> <td>White Male American Male Race Male White Female American Female Race Female Total 1,047 153 55 399 69 10 27 1,760 153 16 10 109 28 7 8 331 59 11 0 47 8 3 2 130 69 12 2 25 2 0 2 112 116 9 5 86 7 6 4 233 0 0 0 0 0 0 0 0 499 83 16 261 38 29 24 950 1 0 0 0 0 0 0 1 2 335 45 6 253</td>	White Male American Male Race Male White Female American Female Race Female 1,047 153 55 399 69 10 153 16 10 109 28 7 59 11 0 47 8 3 69 12 2 25 2 0 116 9 5 86 7 6 0 0 0 0 0 0 499 83 16 261 38 29 1 0 0 0 0 0 335 45 6 253 39 4 47 4 6 49 14 7 6 0 0 4 1 0 11 1 1 16 1 0 13 3 2 4 4 0 0 0 0	White Male American Male Race Male White Female American Female Race Female Race Female Race or Sex 1,047 153 55 399 69 10 27 153 16 10 109 28 7 8 59 11 0 47 8 3 2 69 12 2 25 2 0 2 116 9 5 86 7 6 4 0 0 0 0 0 0 499 83 16 261 38 29 24 1 0 0 0 0 0 0 335 45 6 253 39 4 16 47 4 6 49 14 7 4 6 0 0 4 1 0 0 11 1 1 16	White Male American Male Race Male White Female American Female Race Female Total 1,047 153 55 399 69 10 27 1,760 153 16 10 109 28 7 8 331 59 11 0 47 8 3 2 130 69 12 2 25 2 0 2 112 116 9 5 86 7 6 4 233 0 0 0 0 0 0 0 0 499 83 16 261 38 29 24 950 1 0 0 0 0 0 0 1 2 335 45 6 253

Total Source of Referrals



Six Most Frequent Referral Reasons by Source, Race and Sex for CY 2008

	White Male	African American Male	Other Race Male	White Female	African American Female	Other Race Female	Unknown Race or Sex	Tota
Law Enforcement								
1 . Judicial Review	137	18	2	62	7	0	2	228
2. Unruly Behavior	93	20	1	62	15	4	3	198
3 . Possession of Controlled Substances	96	2	4	33	3	0	1	139
4. Theft of Property	61	19	5	24	17	1	1	128
5 . Possession / Consumption of Alcohol	69	4	5	38	0	1	2	119
6. Violation of Curfew	60	10	4	27	6	0	3	11
<u>Parents</u>								
1 . Custody	40	4	3	41	1	4	2	9
2 . Unruly Behavior	31	4	2	19	11	1	2	7
3. Visitation	24	1	2	20	3	0	0	5
4. Other	18	2	2	11	1	2	1	3
5 . In-State Runaway	5	2	0	10	5	0	1	2
6 . Judicial Review	5	1	0	5	1	0	0	1:
Relatives								
1 . Custody	42	5	0	37	6	3	2	9
2. Other	5	0	0	1	1	0	0	
3. Visitation	1	1	0	4	0	0	0	
4 . Judicial Review	2	1	0	2	0	0	0	;
5 . Unruly Behavior	3	0	0	1	0	0	0	
6 . In-State Runaway	0	2	0	0	1	0	0	;
<u>Self</u>								
1. Other	68	12	2	25	2	0	1	110
2 . Dependency / Neglect	1	0	0	0	0	0	0	•
3. Unruly Behavior	0	0	0	0	0	0	1	•
4. NO REFERRAL SUBMITTED	0	0	0	0	0	0	0	
<u>School</u>								
1 . Truancy	79	8	3	52	5	4	3	15
2 . Judicial Review	15	1	1	24	2	2	1	4
3 . Violation of a Valid Court Order	15	0	1	8	0	0	0	2
4. Violation of Probation	4	0	0	0	0	0	0	
5. Other	1	0	0	1	0	0	0	:
6 . Assault	0	0	0	1	0	0	0	
Community Service Agencies								
1. NO REFERRAL SUBMITTED	0	0	0	0	0	0	0	
Department of Children's Services								
1 . Foster Care Review	173	27	7	100	13	11	10	34
2 . Judicial Review	186	44	8	70	16	3	7	33
3. Other	50	3	1	45	2	8	3	11:
4 . Dependency / Neglect	37	3	0	33	4	6	3	8
5. Violation of Probation	20	3	0	1	0	0	0	2
6. In-State Runaway	11	0	0	3	3	0	0	1

Six Most Frequent Referral Reasons by Source, Race and Sex for CY 2008

	White Male	African American Male	Other Race Male	White Female	African American Female	Other Race Female	Unknown Race or Sex	Total
Other State Department								
1. Other	1	0	0	0	0	0	0	1
2. Violation of Probation	0	0	0	0	0	0	1	1
3. NO REFERRAL SUBMITTED	0	0	0	0	0	0	0	0
District Attorney's Office								
1. Other	2	2	0	0	0	0	0	4
2. Assault	1	0	0	0	0	0	0	1
3. NO REFERRAL SUBMITTED	0	0	0	0	0	0	0	0
Court Staff								
1 . Judicial Review	171	18	3	132	21	1	5	351
2. Other	93	13	2	51	12	3	10	184
3. Violation of a Valid Court Order	16	7	0	26	3	0	0	52
4. Violation of Probation	12	0	0	27	3	0	0	42
5. Violation of Curfew	25	4	1	4	0	0	0	34
6 . Foster Care Review	2	0	0	10	0	0	0	12
Social Agency								
1. Other	35	4	6	45	7	6	3	106
2 . In-State Runaway	2	0	0	3	2	0	1	8
3. Violation of Probation	5	0	0	0	0	1	0	6
4 . Judicial Review	3	0	0	1	0	0	0	4
5. Unruly Behavior	0	0	0	0	4	0	0	4
6 . Violation of a Valid Court Order	2	0	0	0	0	0	0	2
Other Court								
1. Other	1	0	0	3	1	0	0	5
2 . Aggravated Assault	1	0	0	0	0	0	0	1
3 . Possession of Controlled Substances	1	0	0	0	0	0	0	1
4 . Resisting Stop, Frisk, Halt, Arrest or Se	1	0	0	0	0	0	0	1
5. Traffic	0	0	0	1	0	0	0	1
6 . Unlawful Carrying / Possession of a We	1	0	0	0	0	0	0	1
<u>Victim</u>								
1 . Assault	3	1	0	4	1	0	0	Ş
2 . Theft of Property	4	0	0	5	0	0	0	9
3. Other	1	0	0	4	0	0	0	5
4. Judicial Review	0	0	0	2	0	0	2	4
5 . Criminal Trespass	2	0	0	1	0	0	0	3
6. Harassment	1	0	0	0	0	0	0	1

Six Most Frequent Referral Reasons by Source, Race and Sex for CY 2008

	White Male	African American Male	Other Race Male	White Female	African American Female	Other Race Female	Unknown Race or Sex	Tota
Child & Parent								
1. Assault	7	1	1	3	2	0	0	14
2 . Harassment	3	2	1	0	2	0	0	1
3. Unruly Behavior	2	0	0	0	0	0	0	2
4 . Judicial Review	0	0	0	1	0	0	0	•
5 . Vandalism	1	0	0	0	0	0	0	•
6. NO REFERRAL SUBMITTED	0	0	0	0	0	0	0	(
<u>Hospital</u>								
1 . NO REFERRAL SUBMITTED	0	0	0	0	0	0	0	-
<u>Unknown</u>								
1. NO REFERRAL SUBMITTED	0	0	0	0	0	0	0	
<u>Other</u>								
1. Other	45	1	0	45	2	1	6	10
2. Theft of Property	28	5	2	27	10	0	1	7
3 . In-State Runaway	7	3	0	5	3	1	0	1
4. Visitation	9	2	0	8	0	0	0	1
5. Custody	6	0	0	8	0	2	2	1
6. Unruly Behavior	0	7	0	4	4	0	0	1:

Source of Referrals by Type of Offense, Race and Sex for CY 2008

		White Male	African American Male	Other Race Male	White Female	African American Female	Other Race Female	Unknown Race or Sex	Total
<u>Delinquent</u>									
Law Enforcement		679	97	43	217	37	5	17	1,095
Other		38	10	4	33	22	0	1	108
Court Staff		19	3	0	29	3	0	0	54
DCS		22	4	0	2	0	0	0	28
Parents		17	2	0	2	5	0	1	27
Child & Parent		11	3	2	3	4	0	0	23
Victim		10	1	1	10	1	0	0	23
School		6	0	0	1	0	0	0	7
Social Agency		5	0	0	0	1	1	0	7
Other Court		5	0	0	1	0	0	0	6
Relatives		4	1	0	1	0	0	0	6
District Attorney's Office		1	0	0	0	0	0	0	1
Other State Department		0	0	0	0	0	0	1	1
CSA		0	0	0	0	0	0	0	0
Hospital		0	0	0	0	0	0	0	0
Self		0	0	0	0	0	0	0	0
Unknown		0	0	0	0	0	0	0	0
	Totals	817	121	50	299	73	6	20	1,386
									1,000
Status/Unruly		215							
Law Enforcement		215	35	9	116	25	4	7	411
Law Enforcement School		94	35 8	9	116 60	25 5	4	7 3	411 178
Law Enforcement School Parents		94 47	35 8 6	9 4 3	116 60 30	25 5 17	4 4 1	7 3 4	411 178 108
Law Enforcement School Parents Court Staff		94 47 49	35 8 6 11	9 4 3 1	116 60 30 30	25 5 17 3	4 4 1 0	7 3 4 1	411 178 108 95
Law Enforcement School Parents Court Staff Other		94 47 49 11	35 8 6 11	9 4 3 1	116 60 30 30 10	25 5 17 3 10	4 4 1 0	7 3 4 1 0	411 178 108 95 42
Law Enforcement School Parents Court Staff Other DCS		94 47 49 11 27	35 8 6 11 10 2	9 4 3 1 0	116 60 30 30 10 4	25 5 17 3 10 3	4 4 1 0 1	7 3 4 1 0	411 178 108 95 42
Law Enforcement School Parents Court Staff Other DCS Social Agency		94 47 49 11 27	35 8 6 11 10 2	9 4 3 1 0 0	116 60 30 30 10 4	25 5 17 3 10 3 6	4 4 1 0 1 0	7 3 4 1 0 0	411 178 108 95 42 36
Law Enforcement School Parents Court Staff Other DCS Social Agency Relatives		94 47 49 11 27 4 5	35 8 6 11 10 2 0 3	9 4 3 1 0 0 0	116 60 30 30 10 4 3	25 5 17 3 10 3 6	4 4 1 0 1 0 0	7 3 4 1 0 0 1	411 178 108 95 42 36 14
Law Enforcement School Parents Court Staff Other DCS Social Agency Relatives Child & Parent		94 47 49 11 27 4 5	35 8 6 11 10 2 0 3	9 4 3 1 0 0 0	116 60 30 30 10 4 3 1	25 5 17 3 10 3 6 1	4 4 1 0 1 0 0 0 0	7 3 4 1 0 0 1 0	411 178 108 95 42 36 14 10
Law Enforcement School Parents Court Staff Other DCS Social Agency Relatives Child & Parent Self		94 47 49 11 27 4 5 2	35 8 6 11 10 2 0 3 0	9 4 3 1 0 0 0 0	116 60 30 30 10 4 3 1 0	25 5 17 3 10 3 6 1 0	4 4 1 0 1 0 0 0 0	7 3 4 1 0 0 1 0 0	411 178 108 95 42 36 14 10 2
Law Enforcement School Parents Court Staff Other DCS Social Agency Relatives Child & Parent Self CSA		94 47 49 11 27 4 5 2 0	35 8 6 11 10 2 0 3 0 0	9 4 3 1 0 0 0 0 0	116 60 30 30 10 4 3 1 0 0	25 5 17 3 10 3 6 1 0 0	4 4 1 0 1 0 0 0 0 0	7 3 4 1 0 0 1 0 0 1	411 178 108 95 42 36 14 10 2
Law Enforcement School Parents Court Staff Other DCS Social Agency Relatives Child & Parent Self CSA District Attorney's Office		94 47 49 11 27 4 5 2 0 0	35 8 6 11 10 2 0 3 0 0	9 4 3 1 0 0 0 0 0 0	116 60 30 30 10 4 3 1 0 0	25 5 17 3 10 3 6 1 0 0	4 4 1 0 1 0 0 0 0 0 0	7 3 4 1 0 0 1 0 0 1 0	411 178 108 95 42 36 14 10 2
Law Enforcement School Parents Court Staff Other DCS Social Agency Relatives Child & Parent Self CSA District Attorney's Office Hospital		94 47 49 11 27 4 5 2 0 0 0	35 8 6 11 10 2 0 3 0 0 0	9 4 3 1 0 0 0 0 0 0 0	116 60 30 30 10 4 3 1 0 0	25 5 17 3 10 3 6 1 0 0	4 4 1 0 1 0 0 0 0 0 0 0	7 3 4 1 0 0 0 1 0 0 1 0 0	411 178 108 95 42 36 14 10 2 1
Law Enforcement School Parents Court Staff Other DCS Social Agency Relatives Child & Parent Self CSA District Attorney's Office Hospital Other Court		94 47 49 11 27 4 5 2 0 0 0 0	35 8 6 11 10 2 0 3 0 0 0 0	9 4 3 1 0 0 0 0 0 0 0 0	116 60 30 30 10 4 3 1 0 0 0	25 5 17 3 10 3 6 1 0 0 0	4 4 1 0 1 0 0 0 0 0 0 0 0	7 3 4 1 0 0 0 1 0 0 1 0 0 0	411 178 108 95 42 36 14 10 2 1 0 0
Law Enforcement School Parents Court Staff Other DCS Social Agency Relatives Child & Parent Self CSA District Attorney's Office Hospital Other Court Other State Department		94 47 49 11 27 4 5 2 0 0 0 0	35 8 6 11 10 2 0 3 0 0 0 0 0	9 4 3 1 0 0 0 0 0 0 0 0	116 60 30 30 10 4 3 1 0 0 0 0	25 5 17 3 10 3 6 1 0 0 0 0	4 4 1 0 1 0 0 0 0 0 0 0 0	7 3 4 1 0 0 1 0 0 1 0 0 0 1 0 0	411 178 108 95 42 36 14 10 2 1 0 0 0
Law Enforcement School Parents Court Staff Other DCS Social Agency Relatives Child & Parent Self CSA		94 47 49 11 27 4 5 2 0 0 0 0	35 8 6 11 10 2 0 3 0 0 0 0	9 4 3 1 0 0 0 0 0 0 0 0	116 60 30 30 10 4 3 1 0 0 0	25 5 17 3 10 3 6 1 0 0 0	4 4 1 0 1 0 0 0 0 0 0 0 0	7 3 4 1 0 0 0 1 0 0 1 0 0 0	411 178 108 95 42 36 14 10

Source of Referrals by Type of Offense, Race and Sex for CY 2008

	White Male	African American Male	Other Race Male	White Female	African American Female	Other Race Female	Unknown Race or Sex	Total
Dependency and Neglect								
DCS	40	3	0	40	4	7	4	98
Other	1	0	0	1	0	0	0	2
Parents	2	0	0	0	0	0	0	2
Court Staff	1	0	0	0	0	0	0	1
Relatives	0	0	0	1	0	0	0	1
Self	1	0	0	0	0	0	0	1
Child & Parent	0	0	0	0	0	0	0	0
CSA	0	0	0	0	0	0	0	0
District Attorney's Office	0	0	0	0	0	0	0	0
Hospital	0	0	0	0	0	0	0	0
Law Enforcement	0	0	0	0	0	0	0	0
Other Court	0	0	0	0	0	0	0	0
Other State Department	0	0	0	0	0	0	0	0
School	0	0	0	0	0	0	0	0
Social Agency	0	0	0	0	0	0	0	0
Unknown	0	0	0	0	0	0	0	0
Victim	0	0	0	0	0	0	0	0
Totals	45	3	0	42	4	7	4	105
Other Violations								
Child & Parent	0	0	0	0	0	0	0	0
Court Staff	0	0	0	0	0	0	0	0
CSA	0	0	0	0	0	0	0	0
DCS	0	0	0	0	0	0	0	0
District Attorney's Office	0	0	0	0	0	0	0	0
Hospital	0	0	0	0	0	0	0	0
Law Enforcement	0	0	0	0	0	0	0	0
Other	0	0	0	0	0	0	0	0
Other Court	0	0	0	0	0	0	0	0
Other State Department	0	0	0	0	0	0	0	0
Parents	0	0	0	0	0	0	0	0
Relatives	0	0	0	0	0	0	0	0
School	0	0	0	0	0	0	0	0
Self	0	0	0	0	0	0	0	0
Social Agency	0	0	0	0	0	0	0	0
Unknown	0	0	0	0	0	0	0	0
Victim	0	0	0	0	0	0	0	0
Totals	0	0	0	0	0	0	0	0

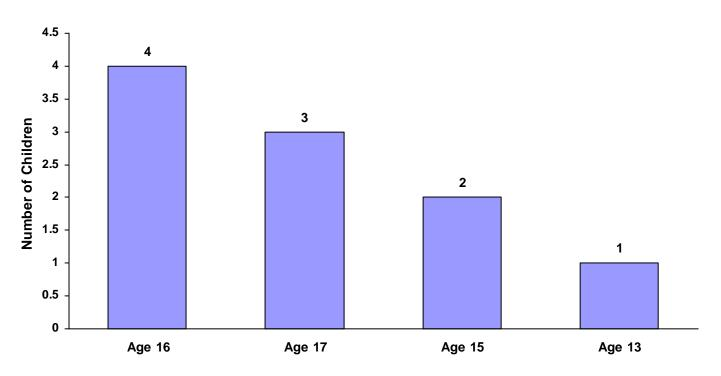
Source of Referrals by Type of Offense, Race and Sex for CY 2008

	White Male	African American Male	Other Race Male	White Female	African American Female	Other Race Female	Unknown Race or Sex	Total
Special Proceedings								
DCS	360	71	15	170	29	14	17	676
Court Staff	173	18	3	143	21	1	5	364
Law Enforcement	137	18	2	62	7	0	2	228
Parents	69	6	5	66	5	4	2	157
Relatives	45	7	0	43	6	3	2	106
Other	22	3	0	22	1	2	2	52
School	15	1	1	24	2	2	1	46
Social Agency	3	0	0	1	0	0	0	4
Victim	0	0	0	2	0	0	2	4
Child & Parent	0	0	0	1	0	0	0	1
CSA	0	0	0	0	0	0	0	0
District Attorney's Office	0	0	0	0	0	0	0	0
Hospital	0	0	0	0	0	0	0	0
Other Court	0	0	0	0	0	0	0	0
Other State Department	0	0	0	0	0	0	0	0
Self	0	0	0	0	0	0	0	0
Unknown	0	0	0	0	0	0	0	0
Totals	824	124	26	534	71	26	33	1,638
Other Court Staff	93	13	2	51	12	3	10	184
DCS	50	3	1	45	2	8	3	112
Self	68	12	2	25	2	0	1	110
Social Agency	35	4	6	45	7	6	3	106
Other	45	1	0	45	2	1	6	100
Parents	18	2	2	11	1	2	1	37
Law Enforcement	16	3	1	4	0	1	1	26
Relatives	5	0	0	1	1	0	0	7
Other Court	1	0	0	3	1	0	0	5
Victim	1	0	0	4	0	0	0	5
District Attorney's Office	2	2	0	0	0	0	0	4
School	1	0	0	1	0	0	0	2
Other State Department	1	0	0	0	0	0	0	1
Child & Parent	0	0	0	0	0	0	0	0
CSA	0	0	0	0	0	0	0	0
Hospital	0	0	0	0	0	0	0	0
Unknown	0	0	0	0	0	0	0	0
Totals	336	40	14	235	28	21	25	699
All Referral Source Totals	2,476	363	107	1,364	246	70	99	4,725

Children Referred for Unlawful Carrying/Possession of a Weapon for CY 2008 Total Children = 2,385

	White Male	African American Male	Other Race Male	White Female	African American Female	Other Race Female	Unknown Race or Sex	Total	% of All Children Referred
Age Under 1	0	0	0	0	0	0	0	0	0.00%
Age 1	0	0	0	0	0	0	0	0	0.00%
Age 2	0	0	0	0	0	0	0	0	0.00%
Age 3	0	0	0	0	0	0	0	0	0.00%
Age 4	0	0	0	0	0	0	0	0	0.00%
Age 5	0	0	0	0	0	0	0	0	0.00%
Age 6	0	0	0	0	0	0	0	0	0.00%
Age 7	0	0	0	0	0	0	0	0	0.00%
Age 8	0	0	0	0	0	0	0	0	0.00%
Age 9	0	0	0	0	0	0	0	0	0.00%
Age 10	0	0	0	0	0	0	0	0	0.00%
Age 11	0	0	0	0	0	0	0	0	0.00%
Age 12	0	0	0	0	0	0	0	0	0.00%
Age 13	1	0	0	0	0	0	0	1	0.04%
Age 14	0	0	0	0	0	0	0	0	0.00%
Age 15	2	0	0	0	0	0	0	2	0.08%
Age 16	4	0	0	0	0	0	0	4	0.17%
Age 17	1	1	0	1	0	0	0	3	0.13%
Age 18	0	0	0	0	0	0	0	0	0.00%
Age 19 and Over	0	0	0	0	0	0	0	0	0.00%
Totals	8	1	0	1	0	0	0	10	

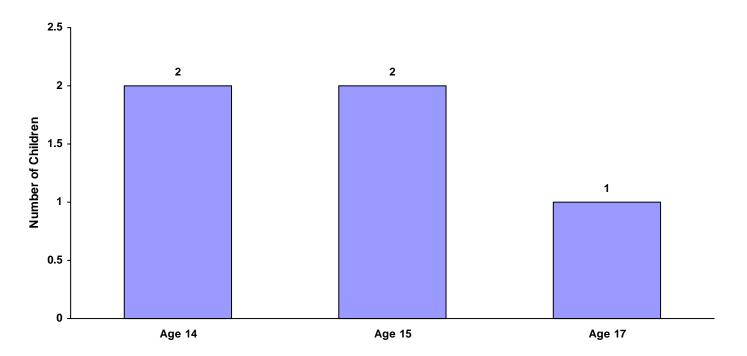
Total Children Referred for Unlawfully Carrying/Possessing Weapons



Children Referred for Carrying Weapons on School Property for CY 2008 Total Children = 2,385

	White Male	African American Male	Other Race Male	White Female	African American Female	Other Race Female	Unknown Race or Sex	Total	% of Children Referred
Age Under 1	0	0	0	0	0	0	0	0	0.00%
Age 1	0	0	0	0	0	0	0	0	0.00%
Age 2	0	0	0	0	0	0	0	0	0.00%
Age 3	0	0	0	0	0	0	0	0	0.00%
Age 4	0	0	0	0	0	0	0	0	0.00%
Age 5	0	0	0	0	0	0	0	0	0.00%
Age 6	0	0	0	0	0	0	0	0	0.00%
Age 7	0	0	0	0	0	0	0	0	0.00%
Age 8	0	0	0	0	0	0	0	0	0.00%
Age 9	0	0	0	0	0	0	0	0	0.00%
Age 10	0	0	0	0	0	0	0	0	0.00%
Age 11	0	0	0	0	0	0	0	0	0.00%
Age 12	0	0	0	0	0	0	0	0	0.00%
Age 13	0	0	0	0	0	0	0	0	0.00%
Age 14	0	2	0	0	0	0	0	2	0.08%
Age 15	2	0	0	0	0	0	0	2	0.08%
Age 16	0	0	0	0	0	0	0	0	0.00%
Age 17	1	0	0	0	0	0	0	1	0.04%
Age 18	0	0	0	0	0	0	0	0	0.00%
Age 19 and Over	0	0	0	0	0	0	0	0	0.00%
To	otals 3	2	0	0	0	0	0	5	

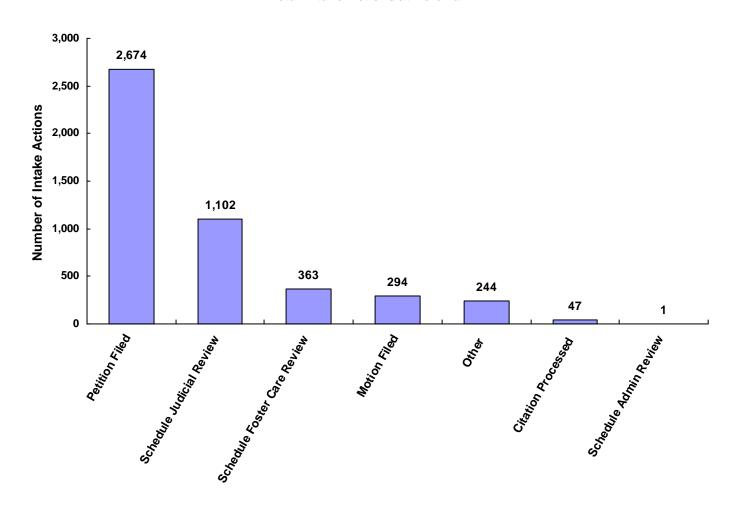
Total Children Referred for Carrying Weapons on School Property



Intake Actions at Referral by Race and Sex for CY 2008

	White Male	African American Male	Other Race Male	White Female	African American Female	Other Race Female	Unknown Race or Sex	Total	% of Total Referrals
Petition Filed	1,434	210	73	717	162	32	46	2,674	56.59%
Motion Filed	166	20	4	87	6	5	6	294	6.22%
Citation Processed	31	4	0	10	1	0	1	47	0.99%
Paternity Processed Notice	0	0	0	0	0	0	0	0	0.00%
Schedule Judicial Review	550	87	16	360	53	11	25	1,102	23.32%
Schedule Admin Review	1	0	0	0	0	0	0	1	0.02%
Schedule Foster Care Review	179	28	7	115	13	11	10	363	7.68%
Unknown	0	0	0	0	0	0	0	0	0.00%
Does Not Apply	0	0	0	0	0	0	0	0	0.00%
Other	115	14	7	75	11	11	11	244	5.16%
Totals	2,476	363	107	1,364	246	70	99	4,725	

Total Intake Actions at Referral



Intake Actions of Referrals by Class of Offense, Race and Sex for CY 2008

	Male	American Male	Race Male	White Female	American Female	Race Female	Race or Sex	Total
Offenses Against Persons								
Petition Filed	100	22	5	40	14	0	5	186
Motion Filed	0	0	0	0	0	0	0	(
Citation Processed	0	0	0	0	0	0	0	(
Notification of Paternity Processed	0	0	0	0	0	0	0	(
Scheduling of Judicial Review	0	0	0	0	0	0	0	
Scheduling of Administrative Review	0	0	0	0	0	0	0	(
Scheduling of Foster Care Review	0	0	0	0	0	0	0	
Unknown	0	0	0	0	0	0	0	(
Does Not Apply	0	0	0	0	0	0	0	(
Other	0	0	0	0	0	0	0	
Totals	100	22	5	40	14	0	5	180
Offenses Against Property Petition Filed Motion Filed	241	41	21	87	36	2	3	43
Motion Filed	0	1	0	0	0	0	0	70
Citation Processed	0	0	0	0	0	0	0	
Notification of Paternity Processed	0	0	0	0	0	0	0	
Scheduling of Judicial Review	0	0	0	0	0	0	0	
Scheduling of Administrative Review	0	0	0	0	0	0	0	
Scheduling of Foster Care Review	0	0	0	0	0	0	0	
Unknown	0	0	0	0	0	0	0	
Does Not Apply	0	0	0	0	0	0	0	
Other	0	0	0	0	0	0	0	
Totals	241	42	21	87	36	2	3	43
Illegal Conduct						_		
Petition Filed	469	55	24	171	23	3	12	75
Other	4	0	0	0	0	1	0	
Scheduling of Judicial Review	2	1	0	1	0	0	0	
Motion Filed	1	1	0	0	0	0	0	
Citation Processed	0	0	0	0	0	0	0	
Notification of Paternity Processed	0	0	0	0	0	0	0	-
Scheduling of Administrative Review	0	0	0	0	0	0	0	
Scheduling of Foster Care Review	0	0	0	0	0	0	0	
Unknown	0	0	0	0	0	0	0	
Does Not Apply Totals	476	0 57	0 24	0 172	23	4	0 12	76

Intake Actions of Referrals by Class of Offense, Race and Sex for CY 2008

	White Male	African American Male	Other Race Male	White Female	African American Female	Other Race Female	Unknown Race or Sex	Tota
Status Offenses								
Petition Filed	419	70	17	241	69	10	16	842
Citation Processed	31	4	0	10	1	0	1	47
Scheduling of Judicial Review	4	1	0	3	0	0	0	8
Motion Filed	0	0	0	0	0	0	0	
Notification of Paternity Processed	0	0	0	0	0	0	0	
Scheduling of Administrative Review	0	0	0	0	0	0	0	(
Scheduling of Foster Care Review	0	0	0	0	0	0	0	(
Unknown	0	0	0	0	0	0	0	(
Does Not Apply	0	0	0	0	0	0	0	(
Other	0	0	0	0	0	0	0	
Totals	454	75	17	254	70	10	17	89
Petition Filed Scheduling of Judicial Review	42 2	3 0	0	40 0	4 0	7 0	2 2	9
<u>Dependency/Neglect</u>								
								J
Motion Filed	1	0	0	2	0	0	0	
Citation Processed	0	0	0	0	0	0	0	
Notification of Paternity Processed	0	0	0	0	0	0	0	
Scheduling of Administrative Review	0	0	0	0	0	0	0	
Scheduling of Foster Care Review	0	0	0	0	0	0	0	
Unknown	0	0	0	0	0	0	0	
Does Not Apply	0	0	0	0	0	0	0	
Other	0	0	0	0	0	0	0	
Totals	45	3	0	42	4	7	4	10
Other Violation Proceedings Petition Filed	0	0	0	0	0	0	0	
Motion Filed	0	0	0	0	0	0	0	
Citation Processed	0	0	0	0	0	0	0	
Notification of Paternity Processed	0	0	0	0	0	0	0	
Scheduling of Judicial Review	0	0	0	0	0	0	0	
Scheduling of Administrative Review	0	0	0	0	0	0	0	
Scheduling of Administrative Review Scheduling of Foster Care Review							0	
Unknown	0	0	0	0	0	0		
Does Not Apply	0	0	0	0	0		0	
Other	0	0	0	0	0 0	0	0	
Othor	U	U	U	U	U	U	U	

Intake Actions of Referrals by Class of Offense, Race and Sex for CY 2008

	White Male	African American Male	Other Race Male	White Female	African American Female	Other Race Female	Unknown Race or Sex	Total
<u>Parentage</u>								
Petition Filed	110	10	5	109	10	9	4	257
Motion Filed	11	2	0	9	0	0	0	22
Scheduling of Judicial Review	0	1	0	1	0	0	2	4
Scheduling of Foster Care Review	1	0	0	0	0	0	0	1
Other	1	0	0	0	0	0	0	1
Citation Processed	0	0	0	0	0	0	0	(
Notification of Paternity Processed	0	0	0	0	0	0	0	C
Scheduling of Administrative Review	0	0	0	0	0	0	0	(
Unknown	0	0	0	0	0	0	0	(
Does Not Apply	0	0	0	0	0	0	0	(
Totals	123	13	5	119	10	9	6	285
Special Proceedings								
Scheduling of Judicial Review	489	78	14	280	43	5	17	926
Scheduling of Foster Care Review	174	28	7	106	13	11	10	349
Petition Filed	17	5	0	15	2	0	0	3
Motion Filed	20	0	0	12	3	1	0	30
Other	1	0	0	2	0	0	0	;
Citation Processed	0	0	0	0	0	0	0	(
Notification of Paternity Processed	0	0	0	0	0	0	0	(
Scheduling of Administrative Review	0	0	0	0	0	0	0	(
Unknown	0	0	0	0	0	0	0	(
Does Not Apply	0	0	0	0	0	0	0	(
Totals	701	111	21	415	61	17	27	1,35
<u>Other</u>								
Other	109	14	7	73	11	10	11	23
Motion Filed	133	16	4	64	3	4	6	23
Scheduling of Judicial Review	53	6	2	75	10	6	4	15
Petition Filed	36	4	1	14	4	1	4	6
Scheduling of Foster Care Review	4	0	0	9	0	0	0	1:
Scheduling of Administrative Review	1	0	0	0	0	0	0	
Citation Processed	0	0	0	0	0	0	0	
Notification of Paternity Processed	0	0	0	0	0	0	0	(
Unknown	0	0	0	0	0	0	0	(
Does Not Apply	0	0	0	0	0	0	0	(
Totals	336	40	14	235	28	21	25	699
All Intake Action Totals	2,476	363	107	1,364	246	70	99	4,72

Detention Statistics at Referral by Individual Child by Race and Sex for CY 2008

	White Male	African American Male	Other Race Male	White Female	African American Female	Other Race Female	Unknown Race or Sex	Total	% of Total Children
Does Not Apply	1,057	151	41	660	93	39	51	2,092	87.71%
Juvenile Detention Facility	139	41	6	55	23	1	4	269	11.28%
Non-Secure Placement	4	3	0	8	2	1	1	19	0.80%
Unknown	1	4	0	0	0	0	0	5	0.21%
Jail - Complete Separation	0	0	0	0	0	0	0	0	0.00%
Jail - Partial Separation	0	0	0	0	0	0	0	0	0.00%
Jail - No Separation	0	0	0	0	0	0	0	0	0.00%
Psychiatric Hospital	0	0	0	0	0	0	0	0	0.00%
Other	0	0	0	0	0	0	0	0	0.00%
Totals	1,201	199	47	723	118	41	56	2,385	

Detention Statistics at Referral by Individual Case for CY 2008

	Cases	% of Total Cases
Does Not Apply	3,507	85.66%
Juvenile Detention Facility	524	12.80%
Non-Secure Placement	52	1.27%
Unknown	9	0.22%
Jail - No Separation	1	0.02%
Psychiatric Hospital	1	0.02%
Jail - Complete Separation	0	0.00%
Jail - Partial Separation	0	0.00%
Other	0	0.00%
	4,094	100.00%

Detention Statistics above are reported separately by Child and by Case. One child may have multiple cases.

Does Not Apply: Refers to cases not eligible for detention due to the type of Referral or the decision not to detain.

Placement after Secure Detention Hearing by Individual Child by Race and Sex for CY 2008

	White Male	African American Male	Other Race Male	White Female	African American Female	Other Race Female	Unknown Race or Sex	Total	% of Total Children
Does Not Apply	1,127	176	43	698	105	39	52	2,240	93.92%
Returned to Prior Living Arr	49	15	4	20	12	2	3	105	4.40%
Juvenile Detention Facility	12	5	0	3	1	0	1	22	0.92%
Unknown	8	3	0	1	0	0	0	12	0.50%
Foster Family Home	2	0	0	0	0	0	0	2	0.08%
Psychiatric Hospital	2	0	0	0	0	0	0	2	0.08%
Shelter / Group Home	1	0	0	0	0	0	0	1	0.04%
Other	0	0	0	1	0	0	0	1	0.04%
Jail	0	0	0	0	0	0	0	0	0.00%
Totals	1,201	199	47	723	118	41	56	2,385	

Placement after Secure Detention Hearing by Individual Case for CY 2008

	Cases	% of Total Cases
Does Not Apply	3,777	92.26%
Returned to Prior Living Arrangement	200	4.89%
Juvenile Detention Facility	76	1.86%
Unknown	29	0.71%
Psychiatric Hospital	5	0.12%
Other	3	0.07%
Foster Family Home	2	0.05%
Jail	1	0.02%
Shelter / Group Home	1	0.02%
	4,094	100.00%

Detention Statistics above are reported separately by Child and by Case. One child may have multiple cases.

Does Not Apply: Refers to cases not eligible for detention due to the type of Referral or the decision not to detain.

Dispositional Procedures for CY 2008

Procedures used to Dispose or Adjust all Referrals

	Number	% of All Referrals
Formally Adjudicated	1,985	42.01%
Informally Adjusted	45	0.95%
Transfer to Adult Court Hearings and Charges Cleared	7	0.15%
Otherwise Handled	2,688	56.89%
	4,725	100.00%

Referrals Disposed by Formal Adjudicatory Proceedings

	Number	% of All Referrals
Dismissed	516	10.92%
Retired / Nolle Prosequi	196	4.15%
Complaint Substantiated Delinquent	773	16.36%
Complaint Substantiated Status Offender	427	9.04%
Complaint Substantiated Dependent/Neglect	71	1.50%
Complaint Substantiated Abused	2	0.04%
Complaint Substantiated Mentally III	0	0.00%
	1,985	42.01%

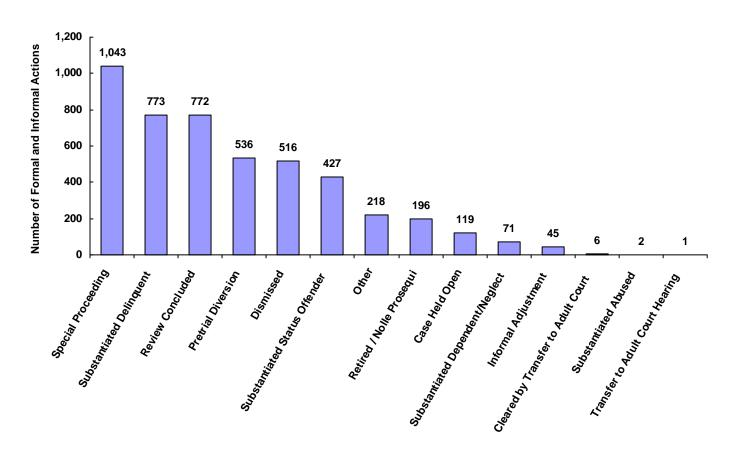
Referrals Disposed by Other Actions

	Number	% of All Referrals
Informal Adjustment	45	0.95%
Transfer to Adult Court Hearing	1	0.02%
Charges Cleared by Transfer to Adult Court	6	0.13%
Pretrial Diversion	536	11.34%
Special Proceeding	1,043	22.07%
Review Concluded	772	16.34%
Case Held Open	119	2.52%
Other	218	4.61%
Unknown	0	0.00%
	2.740	57.98%

Formal and Informal Actions by Race and Sex for CY 2008

	White Male	African American Male	Other Race Male	White Female	African American Female	Other Race Female	Unknown Race or Sex	Total	% of Total Referrals
Dismissed	244	51	12	163	28	4	14	516	10.92%
Retired / Nolle Prosequi	110	16	8	42	11	2	7	196	4.15%
Substantiated Delinquent	497	64	21	136	41	3	11	773	16.36%
Substantiated Status Offender	202	33	12	131	40	3	6	427	9.04%
Substantiated Dependent/Neglect	33	2	0	27	3	4	2	71	1.50%
Substantiated Abused	1	0	0	1	0	0	0	2	0.04%
Substantiated Mentally III	0	0	0	0	0	0	0	0	0.00%
Informal Adjustment	30	4	0	9	1	0	1	45	0.95%
Pretrial Diversion	291	40	17	148	28	7	5	536	11.34%
Transfer to Adult Court Hearing	1	0	0	0	0	0	0	1	0.02%
Cleared by Transfer to Adult Court	5	1	0	0	0	0	0	6	0.13%
Special Proceeding	505	77	15	352	35	30	29	1,043	22.07%
Review Concluded	409	53	9	235	44	8	14	772	16.34%
Case Held Open	55	8	7	44	4	1	0	119	2.52%
Unknown	0	0	0	0	0	0	0	0	0.00%
Other	93	14	6	76	11	8	10	218	4.61%
Totals	2,476	363	107	1,364	246	70	99	4,725	

Total Formal and Informal Actions



Formal and Informal Actions by Type of Offense, Race and Sex for CY 2008

	White Male	African American Male	Other Race Male	White Female	African American Female	Other Race Female	Unknown Race or Sex	Total
<u>Delinquent</u>								
Complaint Substantiated Delinquent	436	61	19	115	39	2	9	681
Pretrial Diversion	206	29	13	88	11	2	1	350
Dismissed	73	17	3	44	14	1	5	157
Retired / Nolle Prosequi	59	6	5	14	2	0	5	91
Case Held Open	32	7	7	21	4	0	0	71
Complaint Substantiated Status Offender	7	0	3	17	3	1	0	31
Charges Cleared by Transfer to Adult Court	4	1	0	0	0	0	0	5
Complaint Substantiated Dependent/Neglect	0	0	0	0	0	0	0	0
Complaint Substantiated Abused	0	0	0	0	0	0	0	0
Complaint Substantiated Mentally III	0	0	0	0	0	0	0	0
Informal Adjustment	0	0	0	0	0	0	0	0
Transfer to Adult Court Hearing	0	0	0	0	0	0	0	0
Special Proceeding	0	0	0	0	0	0	0	0
Review Concluded	0	0	0	0	0	0	0	0
Unknown	0	0	0	0	0	0	0	0
Other	0	0	0	0	0	0	0	0
Totals	817	121	50	299	73	6	20	1,386
<u>Status</u>								
Complaint Substantiated Status Offender	194	33	9	114	37	2	6	395
Pretrial Diversion	84	10	-		17			
Dismissed	_		4	59	17	5	4	183
Didifficoca	45	15		59 26	8			
Retired / Nolle Prosequi	45 47		0			1	3	
		15		26	8			98 97
Retired / Nolle Prosequi	47	15 10	0 3	26 27	8 6	1 2	3 2	98 97
Retired / Nolle Prosequi Complaint Substantiated Delinquent	47 45	15 10 2	0 3 1	26 27 13	8 6 1	1 2 0	3 2 1	98 97 63 45
Retired / Nolle Prosequi Complaint Substantiated Delinquent Informal Adjustment	47 45 30	15 10 2 4	0 3 1 0	26 27 13 9	8 6 1 1	1 2 0 0	3 2 1 1	98 97 63 45
Retired / Nolle Prosequi Complaint Substantiated Delinquent Informal Adjustment Case Held Open Special Proceeding	47 45 30 8	15 10 2 4 1	0 3 1 0	26 27 13 9 6	8 6 1 1 0	1 2 0 0	3 2 1 1 0	98 97 63 45 15
Retired / Nolle Prosequi Complaint Substantiated Delinquent Informal Adjustment Case Held Open Special Proceeding	47 45 30 8 1	15 10 2 4 1	0 3 1 0 0	26 27 13 9 6	8 6 1 1 0 0	1 2 0 0 0	3 2 1 1 0	98 97 63 45 15 1
Retired / Nolle Prosequi Complaint Substantiated Delinquent Informal Adjustment Case Held Open Special Proceeding Complaint Substantiated Dependent/Neglect	47 45 30 8 1	15 10 2 4 1 0	0 3 1 0 0 0	26 27 13 9 6 0	8 6 1 1 0 0	1 2 0 0 0 0	3 2 1 1 0 0	98 97 63 45 15 1 0
Retired / Nolle Prosequi Complaint Substantiated Delinquent Informal Adjustment Case Held Open Special Proceeding Complaint Substantiated Dependent/Neglect Complaint Substantiated Abused	47 45 30 8 1 0	15 10 2 4 1 0 0	0 3 1 0 0 0	26 27 13 9 6 0 0	8 6 1 1 0 0 0	1 2 0 0 0 0 0 0	3 2 1 1 0 0 0	98 97 63 45 15 1 0
Retired / Nolle Prosequi Complaint Substantiated Delinquent Informal Adjustment Case Held Open Special Proceeding Complaint Substantiated Dependent/Neglect Complaint Substantiated Abused Complaint Substantiated Mentally III	47 45 30 8 1 0 0	15 10 2 4 1 0 0 0	0 3 1 0 0 0 0	26 27 13 9 6 0 0	8 6 1 1 0 0 0 0	1 2 0 0 0 0 0	3 2 1 1 0 0 0 0	98 97 63 45 15 1 0 0
Retired / Nolle Prosequi Complaint Substantiated Delinquent Informal Adjustment Case Held Open Special Proceeding Complaint Substantiated Dependent/Neglect Complaint Substantiated Abused Complaint Substantiated Mentally III Transfer to Adult Court Hearing	47 45 30 8 1 0 0	15 10 2 4 1 0 0 0 0	0 3 1 0 0 0 0 0	26 27 13 9 6 0 0	8 6 1 1 0 0 0 0 0	1 2 0 0 0 0 0 0 0	3 2 1 1 0 0 0 0 0	98 97 63 45 15 1 0 0
Retired / Nolle Prosequi Complaint Substantiated Delinquent Informal Adjustment Case Held Open Special Proceeding Complaint Substantiated Dependent/Neglect Complaint Substantiated Abused Complaint Substantiated Mentally III Transfer to Adult Court Hearing Charges Cleared by Transfer to Adult Court	47 45 30 8 1 0 0 0	15 10 2 4 1 0 0 0 0	0 3 1 0 0 0 0 0 0	26 27 13 9 6 0 0 0 0	8 6 1 1 0 0 0 0 0 0	1 2 0 0 0 0 0 0 0 0	3 2 1 1 0 0 0 0 0 0	98 97 63 45 15 1 0 0 0
Retired / Nolle Prosequi Complaint Substantiated Delinquent Informal Adjustment Case Held Open Special Proceeding Complaint Substantiated Dependent/Neglect Complaint Substantiated Abused Complaint Substantiated Mentally III Transfer to Adult Court Hearing Charges Cleared by Transfer to Adult Court Review Concluded	47 45 30 8 1 0 0 0 0 0	15 10 2 4 1 0 0 0 0 0	0 3 1 0 0 0 0 0 0 0	26 27 13 9 6 0 0 0 0	8 6 1 1 0 0 0 0 0 0 0	1 2 0 0 0 0 0 0 0 0 0	3 2 1 1 0 0 0 0 0 0 0	63 45 15 1 0 0 0

Formal and Informal Actions by Type of Offense, Race and Sex for CY 2008

	White Male	African American Male	Other Race Male	White Female	African American Female	Other Race Female	Unknown Race or Sex	Total
Dependency and Neglect								
Special Proceeding	39	3	0	35	4	7	4	92
Dismissed	3	0	0	3	0	0	0	6
Complaint Substantiated Dependent/Neglect	2	0	0	2	0	0	0	4
Case Held Open	1	0	0	2	0	0	0	3
Retired / Nolle Prosequi	0	0	0	0	0	0	0	0
Complaint Substantiated Delinquent	0	0	0	0	0	0	0	0
Complaint Substantiated Status Offender	0	0	0	0	0	0	0	0
Complaint Substantiated Abused	0	0	0	0	0	0	0	0
Complaint Substantiated Mentally III	0	0	0	0	0	0	0	0
Informal Adjustment	0	0	0	0	0	0	0	0
Pretrial Diversion	0	0	0	0	0	0	0	0
Transfer to Adult Court Hearing	0	0	0	0	0	0	0	0
Charges Cleared by Transfer to Adult Court	0	0	0	0	0	0	0	0
Review Concluded	0	0	0	0	0	0	0	0
Unknown	0	0	0	0	0	0	0	0
Other	0	0	0	0	0	0	0	0
								405
Totals	45	3	0	42	4	7	4	105
Other Violations								
Dismissed	0	0	0	0	0	0	0	0
Retired / Nolle Prosequi	0	0	0	0	0	0	0	0
Complaint Substantiated Delinquent	0	0	0	0	0	0	0	Ö
Complaint Substantiated Status Offender	0	0	0	0	0	0	0	0
Complaint Substantiated Dependent/Neglect	0	0	0	0	0	0	0	0
Complaint Substantiated Abused	0	0	0	0	0	0	0	0
Complaint Substantiated Mentally III	0	0	0	0	0	0	0	0
Informal Adjustment	0	0	0	0	0	0	0	0
Pretrial Diversion	0	0	0	0	0	0	0	0
Transfer to Adult Court Hearing	0	0	0	0	0	0	0	Ö
Charges Cleared by Transfer to Adult Court	0	0	0	0	0	0	0	0
Special Proceeding	0	0	0	0	0	0	0	0
Review Concluded	0	0	0	0	0	0	0	0
Case Held Open	0	0	0	0	0	0	0	0
Unknown	0	0	0	0	0	0	0	0
Other	0	0	0	0	0	0	0	0
	9	•	-	9		-	•	•
Totals	0	0	0	0	0	0	0	0

Formal and Informal Actions by Type of Offense, Race and Sex for CY 2008

	White Male	African American Male	Other Race Male	White Female	African American Female	Other Race Female	Unknown Race or Sex	Total
Special Proceedings								
Review Concluded	376	52	8	209	38	5	13	701
Special Proceeding	314	59	11	225	27	18	17	671
Dismissed	89	10	7	66	2	1	3	178
Complaint Substantiated Dependent/Neglect	18	1	0	10	3	1	0	33
Case Held Open	12	0	0	14	0	1	0	27
Other	10	2	0	5	1	0	0	18
Complaint Substantiated Delinquent	3	0	0	4	0	0	0	7
Retired / Nolle Prosequi	2	0	0	1	0	0	0	3
Complaint Substantiated Status Offender	0	0	0	0	0	0	0	0
Complaint Substantiated Abused	0	0	0	0	0	0	0	Ö
Complaint Substantiated Mentally III	0	0	0	0	0	0	0	0
Informal Adjustment	0	0	0	0	0	0	0	Ö
Pretrial Diversion	0	0	0	0	0	0	0	0
Transfer to Adult Court Hearing	0	0	0	0	0	0	0	Ö
Charges Cleared by Transfer to Adult Court	0	0	0	0	0	0	0	Ö
Unknown	0	0	0	0	0	0	0	Ö
Totals	824	124	26	534	71	26	33	1,638
<u>Other</u>								
Special Proceeding	151	15	4	92	4	5	8	279
Other	83	12	6	71	10	8	10	200
Dismissed	34	9	2	24	4	1	3	77
Review Concluded	33	1	1	26	6	3	1	71
Complaint Substantiated Dependent/Neglect	13	1	0	15	0	3	2	34
Complaint Substantiated Delinquent	13	1	1	4	1	1	1	22
Retired / Nolle Prosequi	2	0	0	0	3	0	0	5
Pretrial Diversion	1	1	0	1	0	0	0	3
Case Held Open	2	0	0	1	0	0	0	3
Complaint Substantiated Abused	1	0	0	1	0	0	0	2
Complaint Substantiated Status Offender	1	0	0	0	0	0	0	1
Transfer to Adult Court Hearing	1	0	0	0	0	0	0	1
Charges Cleared by Transfer to Adult Court	1	0	0	0	0	0	0	1
Complaint Substantiated Mentally III	0	0	0	0	0	0	0	O
Informal Adjustment	0	0	0	0	0	0	0	Ō
Unknown	0	0	0	0	0	0	0	0
Totals	336	40	14	235	28	21	25	699
All Action Totals	2,476	363	107	1,364	246	70	99	4,725

	White Male	African American Male	Other Race Male	White Female	African American Female	Other Race Female	Unknown Race or Sex	Total
Offenses Against Persons								
Complaint Substantiated Delinquent	59	14	1	16	6	0	3	99
Pretrial Diversion	21	4	1	6	3	0	0	35
Dismissed	7	4	2	12	3	0	2	30
Retired / Nolle Prosequi	9	0	1	1	0	0	0	11
Case Held Open	1	0	0	5	2	0	0	8
Charges Cleared by Transfer to Adult Court	3	0	0	0	0	0	0	3
Complaint Substantiated Status Offender	0	0	0	0	0	0	0	0
Complaint Substantiated Dependent/Neglect	0	0	0	0	0	0	0	0
Complaint Substantiated Abused	0	0	0	0	0	0	0	0
Complaint Substantiated Mentally III	0	0	0	0	0	0	0	0
Informal Adjustment	0	0	0	0	0	0	0	0
Transfer to Adult Court Hearing	0	0	0	0	0	0	0	0
Special Proceeding	0	0	0	0	0	0	0	0
Review Concluded	0	0	0	0	0	0	0	0
Unknown	0	0	0	0	0	0	0	0
Other	0	0	0	0	0	0	0	0
Totals	100	22	5	40	14	0	5	186
Complaint Substantiated Delinquent	132 68	17 13	10 8	44 32	23 5	1 1	1 1	
Complaint Substantiated Delinquent Pretrial Diversion	68	13	8	32	5	1	1	128
Complaint Substantiated Delinquent Pretrial Diversion Dismissed	68 19	13 3	8 0		5 7	1 0		128 35
Complaint Substantiated Delinquent Pretrial Diversion Dismissed Retired / Nolle Prosequi	68	13	8	32 6	5	1	1 0	128 35 30
Offenses Against Property Complaint Substantiated Delinquent Pretrial Diversion Dismissed Retired / Nolle Prosequi Case Held Open Complaint Substantiated Status Offender	68 19 20	13 3 2	8 0 2	32 6 4	5 7 1	1 0 0	1 0 1	128 35 30 8
Complaint Substantiated Delinquent Pretrial Diversion Dismissed Retired / Nolle Prosequi Case Held Open	68 19 20 1	13 3 2 6	8 0 2 0	32 6 4 1	5 7 1 0	1 0 0 0	1 0 1 0	128 35 30 8
Complaint Substantiated Delinquent Pretrial Diversion Dismissed Retired / Nolle Prosequi Case Held Open Complaint Substantiated Status Offender	68 19 20 1	13 3 2 6 0	8 0 2 0 1	32 6 4 1 0	5 7 1 0	1 0 0 0 0	1 0 1 0	128 35 30 8 2
Complaint Substantiated Delinquent Pretrial Diversion Dismissed Retired / Nolle Prosequi Case Held Open Complaint Substantiated Status Offender Charges Cleared by Transfer to Adult Court Complaint Substantiated Dependent/Neglect	68 19 20 1 1	13 3 2 6 0	8 0 2 0 1	32 6 4 1 0	5 7 1 0 0	1 0 0 0 0	1 0 1 0 0	128 35 30 8 2 1
Pretrial Diversion Dismissed Retired / Nolle Prosequi Case Held Open Complaint Substantiated Status Offender Charges Cleared by Transfer to Adult Court	68 19 20 1 1 0	13 3 2 6 0 1	8 0 2 0 1 0	32 6 4 1 0 0	5 7 1 0 0 0	1 0 0 0 0 0 0	1 0 1 0 0 0	228 128 35 30 8 2 1 0 0
Complaint Substantiated Delinquent Pretrial Diversion Dismissed Retired / Nolle Prosequi Case Held Open Complaint Substantiated Status Offender Charges Cleared by Transfer to Adult Court Complaint Substantiated Dependent/Neglect Complaint Substantiated Abused	68 19 20 1 1 0 0	13 3 2 6 0 1 0	8 0 2 0 1 0 0	32 6 4 1 0 0 0	5 7 1 0 0 0 0	1 0 0 0 0 0 0	1 0 1 0 0 0 0	128 35 30 8 2 1 0 0
Complaint Substantiated Delinquent Pretrial Diversion Dismissed Retired / Nolle Prosequi Case Held Open Complaint Substantiated Status Offender Charges Cleared by Transfer to Adult Court Complaint Substantiated Dependent/Neglect Complaint Substantiated Abused Complaint Substantiated Mentally III	68 19 20 1 1 0 0	13 3 2 6 0 1 0 0	8 0 2 0 1 0 0 0	32 6 4 1 0 0 0 0	5 7 1 0 0 0 0 0 0	1 0 0 0 0 0 0 0	1 0 1 0 0 0 0 0	128 35 30 8 2 1 0 0
Complaint Substantiated Delinquent Pretrial Diversion Dismissed Retired / Nolle Prosequi Case Held Open Complaint Substantiated Status Offender Charges Cleared by Transfer to Adult Court Complaint Substantiated Dependent/Neglect Complaint Substantiated Abused Complaint Substantiated Mentally III Informal Adjustment	68 19 20 1 1 0 0 0	13 3 2 6 0 1 0 0 0	8 0 2 0 1 0 0 0 0	32 6 4 1 0 0 0 0 0	5 7 1 0 0 0 0 0 0 0	1 0 0 0 0 0 0 0 0	1 0 1 0 0 0 0 0 0	128 35 30 8 2 1 0 0 0
Complaint Substantiated Delinquent Pretrial Diversion Dismissed Retired / Nolle Prosequi Case Held Open Complaint Substantiated Status Offender Charges Cleared by Transfer to Adult Court Complaint Substantiated Dependent/Neglect Complaint Substantiated Abused Complaint Substantiated Mentally III Informal Adjustment Transfer to Adult Court Hearing	68 19 20 1 1 0 0 0 0 0	13 3 2 6 0 1 0 0 0 0	8 0 2 0 1 0 0 0 0	32 6 4 1 0 0 0 0 0 0	5 7 1 0 0 0 0 0 0 0	1 0 0 0 0 0 0 0 0	1 0 1 0 0 0 0 0 0 0	128 35 30 8 2 1 0 0 0 0
Complaint Substantiated Delinquent Pretrial Diversion Dismissed Retired / Nolle Prosequi Case Held Open Complaint Substantiated Status Offender Charges Cleared by Transfer to Adult Court Complaint Substantiated Dependent/Neglect Complaint Substantiated Abused Complaint Substantiated Mentally III Informal Adjustment Transfer to Adult Court Hearing Special Proceeding Review Concluded	68 19 20 1 1 0 0 0 0 0	13 3 2 6 0 1 0 0 0 0	8 0 2 0 1 0 0 0 0 0	32 6 4 1 0 0 0 0 0 0 0	5 7 1 0 0 0 0 0 0 0 0	1 0 0 0 0 0 0 0 0 0	1 0 1 0 0 0 0 0 0 0	128 35 30 8 2 1 1 0 0 0 0 0
Complaint Substantiated Delinquent Pretrial Diversion Dismissed Retired / Nolle Prosequi Case Held Open Complaint Substantiated Status Offender Charges Cleared by Transfer to Adult Court Complaint Substantiated Dependent/Neglect Complaint Substantiated Abused Complaint Substantiated Mentally III Informal Adjustment Transfer to Adult Court Hearing Special Proceeding	68 19 20 1 1 1 0 0 0 0 0 0	13 3 2 6 0 1 0 0 0 0 0	8 0 2 0 1 0 0 0 0 0 0	32 6 4 1 0 0 0 0 0 0 0 0	5 7 1 0 0 0 0 0 0 0 0 0	1 0 0 0 0 0 0 0 0 0	1 0 1 0 0 0 0 0 0 0	128 35 30 8 2 1 0

	White Male	African American Male	Other Race Male	White Female	African American Female	Other Race Female	Unknown Race or Sex	Total
Illegal Conduct								
Complaint Substantiated Delinquent	245	30	8	55	10	1	5	354
Pretrial Diversion	117	12	4	50	3	1	0	187
Dismissed	47	10	1	26	4	1	3	92
Case Held Open	30	1	7	15	2	0	0	55
Retired / Nolle Prosequi	30	4	2	9	1	0	4	50
Complaint Substantiated Status Offender	6	0	2	17	3	1	0	29
Charges Cleared by Transfer to Adult Court	1	0	0	0	0	0	0	1
Complaint Substantiated Dependent/Neglect	0	0	0	0	0	0	0	0
Complaint Substantiated Abused	0	0	0	0	0	0	0	0
Complaint Substantiated Mentally III	0	0	0	0	0	0	0	0
Informal Adjustment	0	0	0	0	0	0	0	0
Transfer to Adult Court Hearing	0	0	0	0	0	0	0	0
Special Proceeding	0	0	0	0	0	0	0	0
Review Concluded	0	0	0	0	0	0	0	0
Unknown	0	0	0	0	0	0	0	0
Other	0	0	0	0	0	0	0	0
Totals	476	57	24	172	23	4	12	768
Status Offenses Complaint Substantiated Status Offender Pretrial Diversion	194 84	33 10	9	114 59	37 17	2 5	6 4	
Complaint Substantiated Status Offender	-							183
Complaint Substantiated Status Offender Pretrial Diversion Dismissed	84	10	4	59	17	5	4	183 98
Complaint Substantiated Status Offender Pretrial Diversion Dismissed	84 45	10 15	4 0	59 26	17 8	5 1	4 3	183 98 97
Complaint Substantiated Status Offender Pretrial Diversion Dismissed Retired / Nolle Prosequi Complaint Substantiated Delinquent	84 45 47	10 15 10	4 0 3	59 26 27	17 8 6	5 1 2	4 3 2	183 98 97
Complaint Substantiated Status Offender Pretrial Diversion Dismissed Retired / Nolle Prosequi Complaint Substantiated Delinquent	84 45 47 45	10 15 10 2	4 0 3 1	59 26 27 13	17 8 6 1	5 1 2 0	4 3 2 1	183 98 97 63 45
Complaint Substantiated Status Offender Pretrial Diversion Dismissed Retired / Nolle Prosequi Complaint Substantiated Delinquent Informal Adjustment	84 45 47 45 30	10 15 10 2 4	4 0 3 1 0	59 26 27 13 9	17 8 6 1 1	5 1 2 0 0	4 3 2 1 1	183 98 97 63 45
Complaint Substantiated Status Offender Pretrial Diversion Dismissed Retired / Nolle Prosequi Complaint Substantiated Delinquent Informal Adjustment Case Held Open	84 45 47 45 30 8	10 15 10 2 4 1	4 0 3 1 0	59 26 27 13 9 6	17 8 6 1 1	5 1 2 0 0	4 3 2 1 1 0	183 98 97 63 45 15
Complaint Substantiated Status Offender Pretrial Diversion Dismissed Retired / Nolle Prosequi Complaint Substantiated Delinquent Informal Adjustment Case Held Open Special Proceeding	84 45 47 45 30 8	10 15 10 2 4 1	4 0 3 1 0 0	59 26 27 13 9 6	17 8 6 1 1 0	5 1 2 0 0 0	4 3 2 1 1 0	183 98 97 63 45 15
Complaint Substantiated Status Offender Pretrial Diversion Dismissed Retired / Nolle Prosequi Complaint Substantiated Delinquent Informal Adjustment Case Held Open Special Proceeding Complaint Substantiated Dependent/Neglect Complaint Substantiated Abused	84 45 47 45 30 8 1	10 15 10 2 4 1 0	4 0 3 1 0 0 0	59 26 27 13 9 6 0	17 8 6 1 1 0 0	5 1 2 0 0 0 0	4 3 2 1 1 0 0	183 98 97 63 45 15 1
Complaint Substantiated Status Offender Pretrial Diversion Dismissed Retired / Nolle Prosequi Complaint Substantiated Delinquent Informal Adjustment Case Held Open Special Proceeding Complaint Substantiated Dependent/Neglect Complaint Substantiated Abused Complaint Substantiated Mentally III	84 45 47 45 30 8 1 0	10 15 10 2 4 1 0 0	4 0 3 1 0 0 0 0	59 26 27 13 9 6 0	17 8 6 1 1 0 0 0	5 1 2 0 0 0 0 0	4 3 2 1 1 0 0 0	183 98 97 63 45 15 1 0
Complaint Substantiated Status Offender Pretrial Diversion Dismissed Retired / Nolle Prosequi Complaint Substantiated Delinquent Informal Adjustment Case Held Open Special Proceeding Complaint Substantiated Dependent/Neglect Complaint Substantiated Abused Complaint Substantiated Mentally III Transfer to Adult Court Hearing	84 45 47 45 30 8 1 0 0	10 15 10 2 4 1 0 0	4 0 3 1 0 0 0 0 0	59 26 27 13 9 6 0 0	17 8 6 1 1 0 0 0	5 1 2 0 0 0 0 0 0	4 3 2 1 1 0 0 0 0	183 98 97 63 45 15 1 0 0
Complaint Substantiated Status Offender Pretrial Diversion Dismissed Retired / Nolle Prosequi Complaint Substantiated Delinquent Informal Adjustment Case Held Open Special Proceeding Complaint Substantiated Dependent/Neglect Complaint Substantiated Abused Complaint Substantiated Mentally III Transfer to Adult Court Hearing Charges Cleared by Transfer to Adult Court	84 45 47 45 30 8 1 0 0	10 15 10 2 4 1 0 0 0	4 0 3 1 0 0 0 0 0 0	59 26 27 13 9 6 0 0 0	17 8 6 1 1 0 0 0 0	5 1 2 0 0 0 0 0 0 0	4 3 2 1 1 0 0 0 0 0	183 98 97 63 45 15 1 0 0
Complaint Substantiated Status Offender Pretrial Diversion Dismissed Retired / Nolle Prosequi Complaint Substantiated Delinquent Informal Adjustment Case Held Open Special Proceeding Complaint Substantiated Dependent/Neglect Complaint Substantiated Dependent/Neglect Complaint Substantiated Abused Complaint Substantiated Mentally III Transfer to Adult Court Hearing Charges Cleared by Transfer to Adult Court Review Concluded	84 45 47 45 30 8 1 0 0 0	10 15 10 2 4 1 0 0 0 0	4 0 3 1 0 0 0 0 0 0	59 26 27 13 9 6 0 0 0	17 8 6 1 1 0 0 0 0 0	5 1 2 0 0 0 0 0 0 0 0	4 3 2 1 1 0 0 0 0 0 0	183 98 97 63 45 15 1 0 0 0
Complaint Substantiated Status Offender Pretrial Diversion Dismissed Retired / Nolle Prosequi Complaint Substantiated Delinquent Informal Adjustment Case Held Open Special Proceeding Complaint Substantiated Dependent/Neglect	84 45 47 45 30 8 1 0 0 0 0	10 15 10 2 4 1 0 0 0 0 0	4 0 3 1 0 0 0 0 0 0 0	59 26 27 13 9 6 0 0 0 0	17 8 6 1 1 0 0 0 0 0 0	5 1 2 0 0 0 0 0 0 0 0 0	4 3 2 1 1 0 0 0 0 0 0 0	63 45 15

	White Male	African American Male	Other Race Male	White Female	African American Female	Other Race Female	Unknown Race or Sex	Total
Dependency/Neglect								
Special Proceeding	39	3	0	35	4	7	4	92
Dismissed	3	0	0	3	0	0	0	6
Complaint Substantiated Dependent/Neglect	2	0	0	2	0	0	0	4
Case Held Open	1	0	0	2	0	0	0	3
Retired / Nolle Prosequi	0	0	0	0	0	0	0	0
Complaint Substantiated Delinquent	0	0	0	0	0	0	0	0
Complaint Substantiated Status Offender	0	0	0	0	0	0	0	0
Complaint Substantiated Abused	0	0	0	0	0	0	0	0
Complaint Substantiated Mentally III	0	0	0	0	0	0	0	0
Informal Adjustment	0	0	0	0	0	0	0	0
Pretrial Diversion	0	0	0	0	0	0	0	0
Transfer to Adult Court Hearing	0	0	0	0	0	0	0	0
Charges Cleared by Transfer to Adult Court	0	0	0	0	0	0	0	0
Review Concluded	0	0	0	0	0	0	0	0
Unknown	0	0	0	0	0	0	0	0
Other	0	0	0	0	0	0	0	0
Totals	45	3	0	42	4	7	4	105
Other Violation Proceedings Dismissed								
	0	0 0	0	0	0	0	0	
Retired / Nolle Prosequi								0
Retired / Nolle Prosequi Complaint Substantiated Delinquent	0	0	0	0	0	0	0	0
Retired / Nolle Prosequi Complaint Substantiated Delinquent Complaint Substantiated Status Offender	0	0 0	0 0	0 0	0 0	0	0 0	0
Retired / Nolle Prosequi Complaint Substantiated Delinquent Complaint Substantiated Status Offender Complaint Substantiated Dependent/Neglect	0 0 0	0 0 0	0 0 0	0 0 0	0 0 0	0 0 0	0 0 0	0 0 0
Retired / Nolle Prosequi Complaint Substantiated Delinquent Complaint Substantiated Status Offender Complaint Substantiated Dependent/Neglect Complaint Substantiated Abused	0 0 0 0	0 0 0 0	0 0 0 0	0 0 0 0	0 0 0 0	0 0 0 0	0 0 0 0	0 0 0 0
Retired / Nolle Prosequi Complaint Substantiated Delinquent Complaint Substantiated Status Offender Complaint Substantiated Dependent/Neglect Complaint Substantiated Abused	0 0 0 0	0 0 0 0	0 0 0 0	0 0 0 0	0 0 0 0	0 0 0 0	0 0 0 0	000000000000000000000000000000000000000
Retired / Nolle Prosequi Complaint Substantiated Delinquent Complaint Substantiated Status Offender Complaint Substantiated Dependent/Neglect Complaint Substantiated Abused Complaint Substantiated Mentally III	0 0 0 0 0	0 0 0 0 0	0 0 0 0 0	0 0 0 0 0	0 0 0 0 0	0 0 0 0 0	0 0 0 0 0	0 0 0 0 0
Retired / Nolle Prosequi Complaint Substantiated Delinquent Complaint Substantiated Status Offender Complaint Substantiated Dependent/Neglect Complaint Substantiated Abused Complaint Substantiated Mentally III Informal Adjustment Pretrial Diversion	0 0 0 0 0 0	0 0 0 0 0 0	0 0 0 0 0	0 0 0 0 0 0	0 0 0 0 0 0	0 0 0 0 0	0 0 0 0 0 0	000000000000000000000000000000000000000
Retired / Nolle Prosequi Complaint Substantiated Delinquent Complaint Substantiated Status Offender Complaint Substantiated Dependent/Neglect Complaint Substantiated Abused Complaint Substantiated Mentally III Informal Adjustment	0 0 0 0 0 0 0	0 0 0 0 0 0	0 0 0 0 0 0	0 0 0 0 0 0	0 0 0 0 0 0 0	0 0 0 0 0 0	0 0 0 0 0 0	0 0 0 0 0 0
Retired / Nolle Prosequi Complaint Substantiated Delinquent Complaint Substantiated Status Offender Complaint Substantiated Dependent/Neglect Complaint Substantiated Abused Complaint Substantiated Mentally III Informal Adjustment Pretrial Diversion Transfer to Adult Court Hearing	0 0 0 0 0 0 0	0 0 0 0 0 0 0	0 0 0 0 0 0 0	0 0 0 0 0 0 0	0 0 0 0 0 0 0 0	0 0 0 0 0 0 0	0 0 0 0 0 0 0	0 0 0 0 0 0
Retired / Nolle Prosequi Complaint Substantiated Delinquent Complaint Substantiated Status Offender Complaint Substantiated Dependent/Neglect Complaint Substantiated Abused Complaint Substantiated Mentally III Informal Adjustment Pretrial Diversion Transfer to Adult Court Hearing Charges Cleared by Transfer to Adult Court Special Proceeding	0 0 0 0 0 0 0 0	0 0 0 0 0 0 0 0	0 0 0 0 0 0 0 0	0 0 0 0 0 0 0 0	0 0 0 0 0 0 0 0	0 0 0 0 0 0 0 0	0 0 0 0 0 0 0	
Retired / Nolle Prosequi Complaint Substantiated Delinquent Complaint Substantiated Status Offender Complaint Substantiated Dependent/Neglect Complaint Substantiated Abused Complaint Substantiated Mentally III Informal Adjustment Pretrial Diversion Transfer to Adult Court Hearing Charges Cleared by Transfer to Adult Court Special Proceeding Review Concluded	0 0 0 0 0 0 0 0 0	0 0 0 0 0 0 0 0	0 0 0 0 0 0 0 0	0 0 0 0 0 0 0 0 0	0 0 0 0 0 0 0 0 0	0 0 0 0 0 0 0 0	0 0 0 0 0 0 0 0	000000000000000000000000000000000000000
Retired / Nolle Prosequi Complaint Substantiated Delinquent Complaint Substantiated Status Offender Complaint Substantiated Dependent/Neglect Complaint Substantiated Abused Complaint Substantiated Mentally III Informal Adjustment Pretrial Diversion Transfer to Adult Court Hearing Charges Cleared by Transfer to Adult Court Special Proceeding Review Concluded Case Held Open	0 0 0 0 0 0 0 0 0	0 0 0 0 0 0 0 0 0	0 0 0 0 0 0 0 0 0	0 0 0 0 0 0 0 0 0	0 0 0 0 0 0 0 0 0	0 0 0 0 0 0 0 0 0	0 0 0 0 0 0 0 0 0	000000000000000000000000000000000000000
Retired / Nolle Prosequi Complaint Substantiated Delinquent Complaint Substantiated Status Offender Complaint Substantiated Dependent/Neglect Complaint Substantiated Abused Complaint Substantiated Mentally III Informal Adjustment Pretrial Diversion Transfer to Adult Court Hearing Charges Cleared by Transfer to Adult Court Special Proceeding	0 0 0 0 0 0 0 0 0 0	0 0 0 0 0 0 0 0 0	0 0 0 0 0 0 0 0 0	0 0 0 0 0 0 0 0 0 0	0 0 0 0 0 0 0 0 0 0	0 0 0 0 0 0 0 0 0	0 0 0 0 0 0 0 0 0	0 0 0 0 0 0 0 0 0 0 0

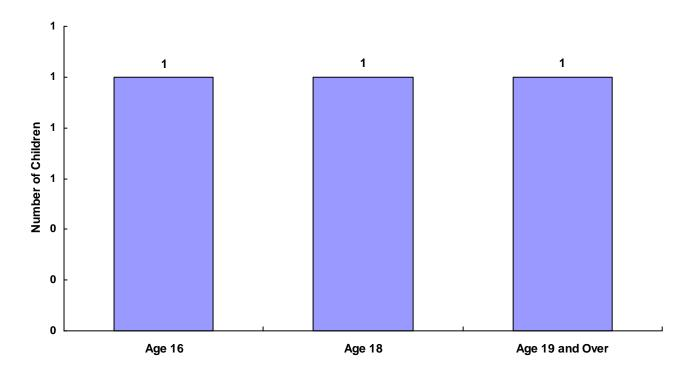
	White Male	African American Male	Other Race Male	White Female	African American Female	Other Race Female	Unknown Race or Sex	Total
<u>Parentage</u>								
Special Proceeding	82	9	1	84	9	7	4	196
Dismissed	27	4	4	23	1	1	2	62
Case Held Open	12	0	0	10	0	1	0	23
Retired / Nolle Prosequi	1	0	0	0	0	0	0	1
Complaint Substantiated Dependent/Neglect	1	0	0	0	0	0	0	1
Review Concluded	0	0	0	1	0	0	0	1
Other	0	0	0	1	0	0	0	1
Complaint Substantiated Delinquent	0	0	0	0	0	0	0	0
Complaint Substantiated Status Offender	0	0	0	0	0	0	0	0
Complaint Substantiated Abused	0	0	0	0	0	0	0	0
Complaint Substantiated Mentally III	0	0	0	0	0	0	0	0
Informal Adjustment	0	0	0	0	0	0	0	0
Pretrial Diversion	0	0	0	0	0	0	0	0
Transfer to Adult Court Hearing	0	0	0	0	0	0	0	0
Charges Cleared by Transfer to Adult Court	0	0	0	0	0	0	0	0
Unknown	0	0	0	0	0	0	0	0
Totals	123	13	5	119	10	9	6	285
Special Proceedings Review Concluded Special Proceeding	376 232	52 50	8 10	208 141	38 18	5 11	13 13	
Review Concluded	232	50	10	208 141 43	38 18 1	11	13 13 1	475
Review Concluded Special Proceeding Dismissed	232 62			141 43	18 1		13	475 116
Review Concluded Special Proceeding Dismissed	232 62 17	50 6	10 3	141	18	11 0	13 1	475 116 32
Review Concluded Special Proceeding Dismissed Complaint Substantiated Dependent/Neglect Other	232 62 17 10	50 6 1 2	10 3 0 0	141 43 10	18 1 3	11 0 1 0	13 1 0	475 116 32 17
Review Concluded Special Proceeding Dismissed Complaint Substantiated Dependent/Neglect	232 62 17	50 6 1	10 3 0	141 43 10 4	18 1 3 1 0	11 0 1 0	13 1 0 0	475 116 32 17 7
Review Concluded Special Proceeding Dismissed Complaint Substantiated Dependent/Neglect Other Complaint Substantiated Delinquent	232 62 17 10 3	50 6 1 2 0	10 3 0 0	141 43 10 4	18 1 3 1	11 0 1 0	13 1 0 0	475 116 32 17 7
Review Concluded Special Proceeding Dismissed Complaint Substantiated Dependent/Neglect Other Complaint Substantiated Delinquent Case Held Open	232 62 17 10 3	50 6 1 2 0	10 3 0 0 0	141 43 10 4 4	18 1 3 1 0	11 0 1 0 0	13 1 0 0 0	475 116 32 17 7 4
Review Concluded Special Proceeding Dismissed Complaint Substantiated Dependent/Neglect Other Complaint Substantiated Delinquent Case Held Open Retired / Nolle Prosequi	232 62 17 10 3 0	50 6 1 2 0 0	10 3 0 0 0 0	141 43 10 4 4 4	18 1 3 1 0 0	11 0 1 0 0 0	13 1 0 0 0 0 0	475 116 32 17 7 4 2
Review Concluded Special Proceeding Dismissed Complaint Substantiated Dependent/Neglect Other Complaint Substantiated Delinquent Case Held Open Retired / Nolle Prosequi Complaint Substantiated Status Offender	232 62 17 10 3 0 1	50 6 1 2 0 0 0	10 3 0 0 0 0 0	141 43 10 4 4 4 1	18 1 3 1 0 0 0	11 0 1 0 0 0 0	13 1 0 0 0 0 0 0	475 116 32 17 7 4 2 0
Review Concluded Special Proceeding Dismissed Complaint Substantiated Dependent/Neglect Other Complaint Substantiated Delinquent Case Held Open Retired / Nolle Prosequi Complaint Substantiated Status Offender Complaint Substantiated Abused	232 62 17 10 3 0 1	50 6 1 2 0 0 0 0	10 3 0 0 0 0 0 0	141 43 10 4 4 4 1 0	18 1 3 1 0 0 0 0	11 0 1 0 0 0 0 0	13 1 0 0 0 0 0 0 0	475 116 32 17 7 4 2 0
Review Concluded Special Proceeding Dismissed Complaint Substantiated Dependent/Neglect Other Complaint Substantiated Delinquent Case Held Open Retired / Nolle Prosequi Complaint Substantiated Status Offender Complaint Substantiated Abused Complaint Substantiated Mentally III	232 62 17 10 3 0 1 0 0	50 6 1 2 0 0 0 0 0	10 3 0 0 0 0 0 0	141 43 10 4 4 4 1 0 0	18 1 3 1 0 0 0 0 0	11 0 1 0 0 0 0 0 0	13 1 0 0 0 0 0 0 0	475 116 32 17 7 4 2 0 0
Review Concluded Special Proceeding Dismissed Complaint Substantiated Dependent/Neglect Other Complaint Substantiated Delinquent Case Held Open Retired / Nolle Prosequi Complaint Substantiated Status Offender Complaint Substantiated Abused Complaint Substantiated Mentally III Informal Adjustment Pretrial Diversion	232 62 17 10 3 0 1 0 0	50 6 1 2 0 0 0 0 0	10 3 0 0 0 0 0 0 0	141 43 10 4 4 4 1 0 0 0	18 1 3 1 0 0 0 0 0	11 0 1 0 0 0 0 0 0 0	13 1 0 0 0 0 0 0 0 0	475 116 32 17 7 4 2 0 0 0
Review Concluded Special Proceeding Dismissed Complaint Substantiated Dependent/Neglect Other Complaint Substantiated Delinquent Case Held Open Retired / Nolle Prosequi Complaint Substantiated Status Offender Complaint Substantiated Abused Complaint Substantiated Mentally III Informal Adjustment Pretrial Diversion Transfer to Adult Court Hearing	232 62 17 10 3 0 1 0 0 0 0	50 6 1 2 0 0 0 0 0 0	10 3 0 0 0 0 0 0 0 0	141 43 10 4 4 4 1 0 0 0	18 1 3 1 0 0 0 0 0 0 0	11 0 1 0 0 0 0 0 0 0	13 1 0 0 0 0 0 0 0 0	475 116 32 17 7 4 2 0 0 0 0
Review Concluded Special Proceeding Dismissed Complaint Substantiated Dependent/Neglect Other Complaint Substantiated Delinquent Case Held Open Retired / Nolle Prosequi Complaint Substantiated Status Offender Complaint Substantiated Abused Complaint Substantiated Mentally III Informal Adjustment	232 62 17 10 3 0 1 0 0 0 0 0	50 6 1 2 0 0 0 0 0 0 0	10 3 0 0 0 0 0 0 0 0	141 43 10 4 4 4 1 0 0 0 0 0	18 1 3 1 0 0 0 0 0 0 0 0	11 0 1 0 0 0 0 0 0 0 0	13 1 0 0 0 0 0 0 0 0 0	700 475 116 32 17 7 4 2 0 0 0 0 0 0

	White Male	African American Male	Other Race Male	White Female	African American Female	Other Race Female	Unknown Race or Sex	Total
<u>Other</u>								
Special Proceeding	151	15	4	92	4	5	8	279
Other	83	12	6	71	10	8	10	200
Dismissed	34	9	2	24	4	1	3	77
Review Concluded	33	1	1	26	6	3	1	71
Complaint Substantiated Dependent/Neglect	13	1	0	15	0	3	2	34
Complaint Substantiated Delinquent	13	1	1	4	1	1	1	22
Retired / Nolle Prosequi	2	0	0	0	3	0	0	5
Pretrial Diversion	1	1	0	1	0	0	0	3
Case Held Open	2	0	0	1	0	0	0	3
Complaint Substantiated Abused	1	0	0	1	0	0	0	2
Complaint Substantiated Status Offender	1	0	0	0	0	0	0	1
Transfer to Adult Court Hearing	1	0	0	0	0	0	0	1
Charges Cleared by Transfer to Adult Court	1	0	0	0	0	0	0	1
Complaint Substantiated Mentally III	0	0	0	0	0	0	0	0
Informal Adjustment	0	0	0	0	0	0	0	0
Unknown	0	0	0	0	0	0	0	0
Totals	336	40	14	235	28	21	25	699
All Action Totals	2,476	363	107	1,364	246	70	99	4,725

Children Transferred to Adult Court by Age at Disposition Date, Race and Sex for CY 2008 Total Children = 2,385

	White Male	African American Male	Other Race Male	White Female	African American Female	Other Race Female	Unknown Race or Sex	Total	% of All Children Referred
Age Under 1	0	0	0	0	0	0	0	0	0.00%
Age 1	0	0	0	0	0	0	0	0	0.00%
Age 2	0	0	0	0	0	0	0	0	0.00%
Age 3	0	0	0	0	0	0	0	0	0.00%
Age 4	0	0	0	0	0	0	0	0	0.00%
Age 5	0	0	0	0	0	0	0	0	0.00%
Age 6	0	0	0	0	0	0	0	0	0.00%
Age 7	0	0	0	0	0	0	0	0	0.00%
Age 8	0	0	0	0	0	0	0	0	0.00%
Age 9	0	0	0	0	0	0	0	0	0.00%
Age 10	0	0	0	0	0	0	0	0	0.00%
Age 11	0	0	0	0	0	0	0	0	0.00%
Age 12	0	0	0	0	0	0	0	0	0.00%
Age 13	0	0	0	0	0	0	0	0	0.00%
Age 14	0	0	0	0	0	0	0	0	0.00%
Age 15	0	0	0	0	0	0	0	0	0.00%
Age 16	0	1	0	0	0	0	0	1	0.04%
Age 17	0	0	0	0	0	0	0	0	0.00%
Age 18	1	0	0	0	0	0	0	1	0.04%
Age 19 and Over	1	0	0	0	0	0	0	1	0.04%
Totals	2	1	0	0	0	0	0	3	

Total Children Transferred to Adult Court




Outcomes by Type Of Disposition, Race and Sex for CY 2008

	White Male	African American Male	Other Race Male	White Female	African American Female	Other Race Female	Unknown Race or Sex	Tota
General Action Codes								
Warned / Counseled	418	67	23	218	45	6	15	792
Case Dismissed	173	41	10	109	22	4	11	37
Public Service	175	28	9	104	36	4	4	36
Dismissed from Pretrial Diversion	176	20	3	121	14	3	9	34
No Contact Order	163	27	6	80	16	3	7	30
Fine	171	22	3	80	13	3	1	29
Released from Probation	143	32	3	83	19	3	6	28
Case Retired or Nolle Prosequi	89	15	7	37	10	2	7	16
Supervision / Probation to Juvenile Court	91	12	0	41	11	2	1	15
Injunction Other than No Contact Order	65	14	6	53	10	1	3	15
Placement with Relative / Other Individual	62	17	3	38	12	3	3	13
Referred to Alcohol Safety School	77	5	1	41	1	1	0	12
Held Open For Review	47	2	1	37	4	5	3	9
Restitution	48	8	5	27	4	0	1	9
Referred for Alcohol and Drug Counseling	60	6	4	18	3	0	0	9
Referred for Mental Health Counseling	43	3	0	29	5	2	0	8
Referral to Juvenile Court Educ-Based Pgm	42	5	1	22	6	2	1	7
Referral to Another Entity for Superv/Servc	29	1	0	16	0	0	2	4
House Arrest	17	3	2	7	1	0	0	3
Court Defined Curfew	11	0	0	3	0	0	1	1
Driver's License Held Informally	1	0	0	2	0	0	0	
Voluntary Placement with DMHMR	1	0	0	0	0	0	0	
Probation to Parents	0	0	0	0	0	0	0	
Referred to Alternative School	0	0	0	0	0	0	0	
Referred to Private Child Agency	0	0	0	0	0	0	0	
Referred to Defensive Driving School	0	0	0	0	0	0	0	
Private Mental Health Placement	0	0	0	0	0	0	0	
Private MR Placement	0	0	0	0	0	0	0	
Placement with City/Cnty Agcy/Facility	0	0	0	0	0	0	0	
Runaway Returned	0	0	0	0	0	0	0	
Dismissed from Informal Adjustment	0	0	0	0	0	0	0	
Totals	2,102	328	87	1.166	232	44	75	4.03

Outcomes by Type Of Disposition, Race and Sex for CY 2008

564 107 85 60 65 19 5 6 4	93 8 14 11 10 3 2 0	29 2 5 1 3 2 1 0	296 44 19 46 19 3 4	68 10 6 7 2 0 3	10 5 0 0 1 1	12 8 3 2 2 0	1,072 184 132 127 102 28
107 85 60 65 19 5 5 6	8 14 11 10 3 2 0	2 5 1 3 2 1	44 19 46 19 3 4	10 6 7 2 0 3	5 0 0 1 1 0	8 3 2 2 0	184 132 127 102 28
85 60 65 19 5 5 6	8 14 11 10 3 2 0	2 5 1 3 2 1	19 46 19 3 4	10 6 7 2 0 3	5 0 0 1 1 0	8 3 2 2 0	184 132 127 102 28
85 60 65 19 5 5 6	14 11 10 3 2 0	5 1 3 2 1 0	19 46 19 3 4	6 7 2 0 3	0 0 1 1 0	3 2 2 0	132 127 102 28
60 65 19 5 5 6 4	11 10 3 2 0	1 3 2 1 0	46 19 3 4	7 2 0 3	0 1 1 0	2 2 0	12 ¹ 10 ² 28
65 19 5 5 6 4	10 3 2 0	3 2 1 0	19 3 4	2 0 3	1 1 0	2 0	10: 28
19 5 5 6 4	3 2 0 0	2 1 0	3 4	0 3	1 0	0	28
5 5 6 4	2 0 0	1 0	4			2	4-
5 6 4	0 0	0					
6 4	0		•		1	1	1
4			3	0	0	0	
	I	0	0	0	0	0	
	0	0	1	0	0	0	
0	0	0	0	0	0	0	
0	0	0	0	0	0	0	
							1,69
479 197	65 30	19 8	258 125	45 15	12 13	7 14	88 40
							40
							193
	5						16
							72
				0	0	0	20
8	0	0	6	0	0	1	1
1	0	0	3	0	1	0	
3	0	0	1	0	0	0	
1	0	0	2	0	0	0	:
2	0	0	0	0	0	0	:
1	0	0	0	0	0	0	
1	0	0	0	0	0	0	
0	0	0	0	0	0	0	
0	0	0	0	0	0	0	
				_		0	
0	0	0	0	0	0	0	
0	0 0	0	0	0	0	0	
0	0	0	0	0	0	0	(
	920 479 197 80 77 30 11 8 1 2 1 1 0	920 142 479 65 197 30 80 7 77 5 30 8 11 0 8 0 1 0 3 0 1 0 2 0 1 0 1 0 0 0	920 142 43 479 65 19 197 30 8 80 7 3 77 5 2 30 8 3 11 0 0 8 0 0 1 0 0 3 0 0 1 0 0 2 0 0 1 0 0 1 0 0 1 0 0 0 0 0	920 142 43 443 479 65 19 258 197 30 8 125 80 7 3 79 77 5 2 70 30 8 3 23 11 0 0 9 8 0 0 6 1 0 0 3 3 0 0 1 1 0 0 2 2 0 0 0 1 0 0 0 1 0 0 0 1 0 0 0 0 0 0 0	920 142 43 443 96 479 65 19 258 45 197 30 8 125 15 80 7 3 79 11 77 5 2 70 5 30 8 3 23 2 11 0 0 9 0 8 0 0 6 0 1 0 0 3 0 1 0 0 3 0 1 0 0 2 0 2 0 0 0 0 1 0 0 0 0 1 0 0 0 0 2 0 0 0 0 1 0 0 0 0 1 0 0 0 0 1 0 0 0 0 1 0 0 0 0 1	920 142 43 443 96 18 479 65 19 258 45 12 197 30 8 125 15 13 80 7 3 79 11 11 77 5 2 70 5 2 30 8 3 23 2 4 11 0 0 9 0 0 8 0 0 6 0 0 1 0 0 3 0 1 3 0 0 1 0 0 1 0 0 2 0 0 1 0 0 0 0 0 1 0 0 0 0 0 2 0 0 0 0 0 1 0 0 0 0 0 1 0 0 0 0 0 2 0 0	920 142 43 443 96 18 30 479 65 19 258 45 12 7 197 30 8 125 15 13 14 80 7 3 79 11 11 2 77 5 2 70 5 2 2 30 8 3 23 2 4 2 11 0 0 9 0 0 0 8 0 0 6 0 0 1 1 0 0 3 0 1 0 3 0 0 1 0 0 1 0 0 2 0 0 0 1 0 0 0 0 0 2 0 0 0 0 0 1 0 0 0 0 0 2 0 0 0 0 0 1 0 0 0 0 0 1 0 0 0 0 0 0 0 0 0 <td< th=""></td<>

Breakdown of Referrals by Court Personnel Executing the Action in CY 2008



	Referrals	% of Referrals
Judge	3,096	65.52%
Referee	1,586	33.57%
YSO	42	0.89%
Other	1	0.02%
Total	4,725	100.00%